# Elliott State Research Forest: Opportunity, Challenges, and Next Steps

Thomas H. DeLuca, College of Forestry Dean




Joint Committee on Ways and Means Natural Resources Subcommittee

February 19, 2024


#### Research Forest Vision

- State Land Board direction (2017)
- Unique potential to create a worldclass research forest
- Commitment to conservation, education, public access, Tribal cultural values, local economies
- Long-term field-based research building understanding of complex systems advancing resiliency, policy & decision-making



#### Where We Are


- Multi-year process of collaboration, engagement, and compromise
- \$221M state investment
- OSU-led development of ESRF Research Proposal (April 2021), December 2023 ESRF Management Plan (120 contributors) in alignment with DSL-led Habitat Conservation Plan
- Layering of additional requirements and constraints ——— challenges



#### Where We Are

- Concerns raised by OSU, CTCLUSI, and others with requests for a pause and further discussion
  - November 13, 2023 letter from OSU President Murthy with an open door for dialogue
- OSU continues to support the vision for an Elliott State Research Forest

 Considering involvement as research partner based on further details of DSL's updated plans



# Key Issues




CTCLUSI CONCERNS AND REQUEST FOR PAUSE



ANNUAL HARVEST VOLUME
RESTRICTIONS IN ADDITION TO
EXISTING CONSERVATION MEASURES



START-UP FUNDS AND LONG-TERM FINANCIAL SELF-SUFFICIENCY



**CARBON OFFSET PROJECT** 

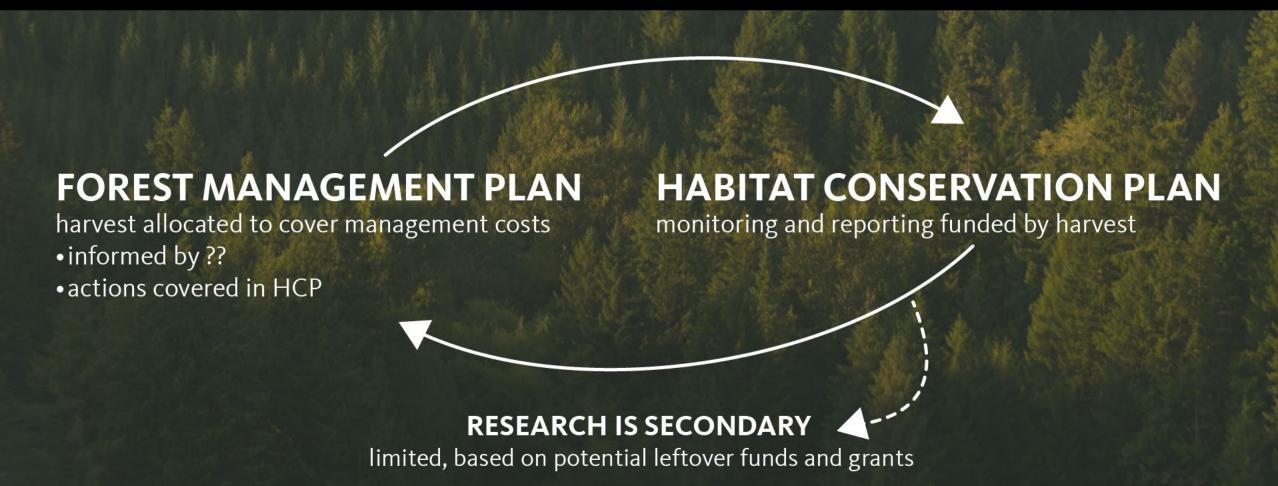
## **RESEARCH FOREST:**

holistic, designed to build knowledge



## FOREST WHERE YOU CAN DO RESEARCH:

ad hoc, opportunistic, circular



## Creating a Successful Research Forest



**Commitment and trust** built on integrity and mutual respect



**Research funding and support** with a clear plan and consistent budget



Representative board that includes research scientists



**Engagement with Tribes** that provides adequate time and effort



Minimal political influence to support unbiased, long-term research

- OSU continues to support the ESRF vision
- Currently assisting with technical expertise as requested
- Will assess OSU's potential research lead based on understanding the details of DSL's plans



## Key Questions from OSU

What is the budget for research?

What are the scope and objectives of the research program as envisioned by DSL?

What are the conditions, management strategies and operational guidance set in the FMP that will affect research?

How are the concerns raised by the Tribe(s) being addressed?

What is the board oversight process and involvement in research as envisioned by DSL?

# Thank You Oregon State University