# Corporate Activity Tax Orientation

Senate Committee on Finance and Revenue



#### **Orientation Topics**

- Which businesses owe Corporate Activity Tax (CAT)
- Overview of CAT Calculation
- Statistics for Tax Year 2020

Note that tax return data throughout this presentation comes from Dept. of Revenue, Research Section (<a href="www.Oregon.gov/DOR/Stats">www.Oregon.gov/DOR/Stats</a>)





### Corporate Activity Tax

- Applies to all business types (Corporations, Partnerships, Proprietors, etc.)
- Based on <u>Commercial Activity</u> in Oregon

"The total amount realized by a person arising from transactions and activity in the regular course of the person's trade or business, without deduction for expenses incurred by the trade or business"

- Does not apply to exports (commercial activity outside Oregon)
- Threshold of \$1 million for filing and paying tax
- Allows 35% subtraction for Labor Costs or Cost of Goods Sold





#### **Nexus** (ors 317A.116)

- Broad nexus standard with the following examples.
   A business has nexus if it
  - Owns or uses capital in Oregon
  - Has a certificate from Secretary of State authorizing it to do business in Oregon
  - Has \$50,000 of property or payroll in Oregon including
    - Employees in Oregon
    - Contractors in Oregon acting on behalf of business
  - Has \$750,000 of Commercial Activity in Oregon
  - Has 25% of its property, payroll, or Commercial Activity in Oregon
  - Has Oregon domicile
- CAT is not subject to Public Law 86-272






### Combined Reporting

- A Unitary Group pays as a single taxpayer
  - Unitary means the members share some flow of value between them, like common management, administration, or goods
  - Excludes transactions among members
- Commercial Activity from all group members counts toward \$1 million threshold





#### CAT Calculation







#### Excluded Entities

- The CAT has both Excluded Entities and Excluded Activity
  - There is overlap between exclusions.
- Excluded entities (examples)
  - Nonprofit organizations
  - Farmers cooperatives exempt from federal tax
  - Hospitals and long-term care facilities subject to medical provider taxes



#### **Excluded Activities**

- Commercial Activity does not include (a few examples)
  - Funds raised for charity
  - Tax refunds
  - Taxes collected for various programs (e.g. 911 tax, transient lodging tax)
  - Tips at restaurants that are passed on to employees
  - Motor vehicle fuel
  - Groceries for home consumption eligible for purchase with SNAP benefits (wholesale or retail sale)
  - Farmer sales to agricultural co-op
  - Milk sold by dairy farmers that are not members of agricultural co-op
- 15% of subcontractor labor costs for single-family residential construction





#### 35% Cost Subtraction

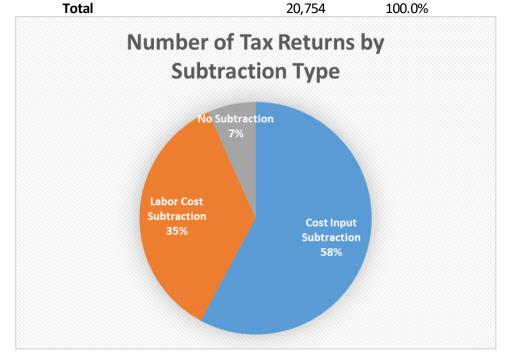
- Labor Costs
  - Compensation paid to employees up to \$500,000 for a single employee
  - Excludes payroll taxes
  - Does not include independent contractors (non-employees)
- Costs of Goods Sold (Cost inputs)
  - Generally from federal tax return
  - Direct cost of purchasing or producing products
    - Might include labor (e.g. manufacturing)



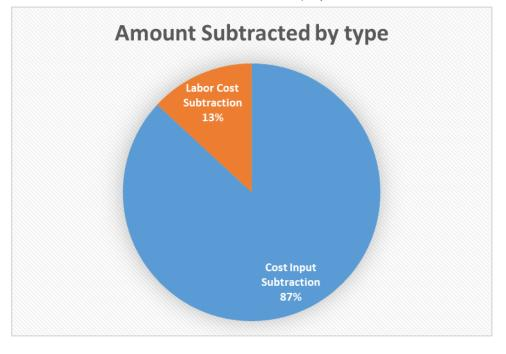


### Subtraction

	Number of Returns	Percent
<b>Cost Input Subtraction</b>	12,001	57.8%
<b>Labor Cost Subtraction</b>	7,362	35.5%
No Subtraction	1,391	6.7%
_		



## Subtraction Amount (\$ million) Percent Cost Input Subtraction \$45,602 86.9% Labor Cost Subtraction \$6,878 13.1% Total \$52,480 100.0%





#### **CAT Tax Liability by Industry, Tax Year 2020** (\$ millions) \$165.5 Retail Trade Manufacturing \$125.0 Management of Companies and Enterprises \$120.4 Wholesale Trade \$105.2 \$94.7 Construction \$78.2 Finance and Insurance \$73.5 Information \$42.2 Real Estate, Rental, and Leasing Professional, Scientific, and Technical Services \$39.2 \$29.1 Health Care and Social Assistance \$107.7 All Others \$980.5 **Total**





### Concentration in Tax Liability

#### **CAT Tax Liability by Oregon Commercial Activity, TY 2020**

Oregon Commercial		% of Total	Net Tax	% of Total
Activity	# of Returns	_	(\$ millions)	Net Tax
Less than \$1 million	1,339	6.5%	\$0.0	0.0%
\$1 million to \$1.5 million	4,658	22.4%	\$2.6	0.3%
\$1.5 million to \$2 million	2,883	13.9%	\$7.5	0.8%
\$2 million to \$3 million	3,203	15.4%	\$18.5	1.9%
\$3 million to \$5 million	2,871	13.8%	\$34.8	3.5%
\$5 million to \$7 million	1,341	6.5%	\$28.9	2.9%
\$7 million to \$10 million	1,149	5.5%	\$37.0	3.8%
\$10 million to \$15 million	958	4.6%	\$47.5	4.8%
\$15 million to \$25 million	847	4.1%	\$68.4	7.0%
\$25 million to \$50 million	771	3.7%	\$115.0	11.7%
\$50 million to \$100 million	379	1.8%	\$116.3	11.9%
Over \$100 million	355	1.7%	\$504.1	51.4%
Total	20,754	100%	\$980.5	100%

# For More Information

- LEGISLATIVE REVENUE OFFICE
- 0 503-986-1266
- https://www.oregonlegislature.gov/lro