

Oregon Department of Transportation Funding Follow-Up

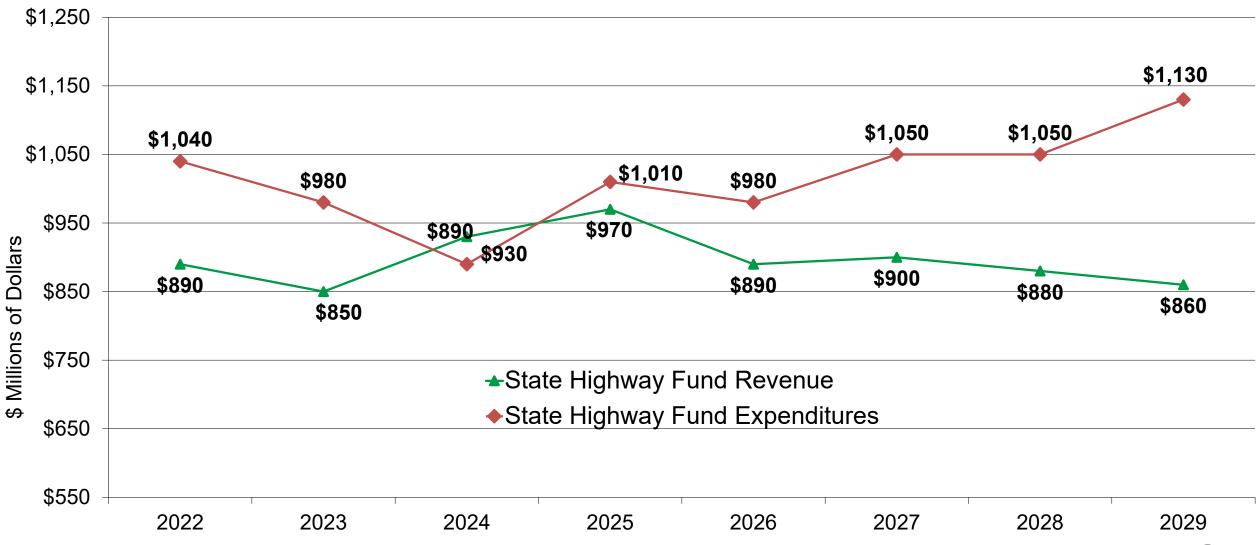
Joint Committee on Transportation

Travis Brouwer, Assistant Director for Revenue, Finance and Compliance March 28, 2023

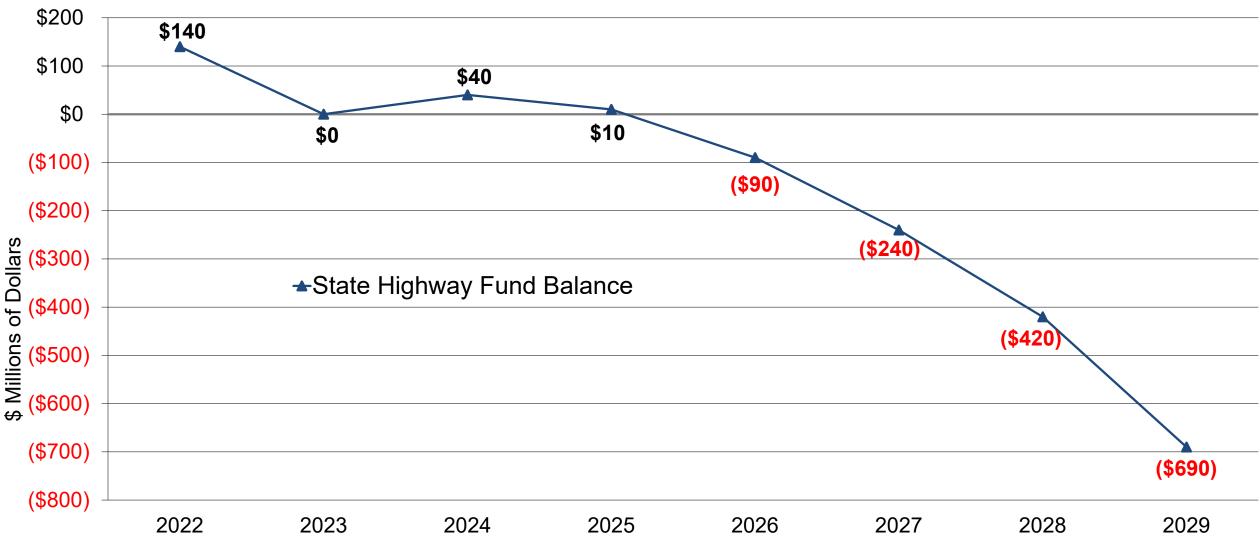
Continuation from March 7 Presentation



State Highway Fund Revenue and Expenditures





State Highway Fund Cash Balance



Proactive Efforts

- Continue shifting O&M costs to dedicated state and federal resources where we can
- Develop additional 10% reduction in O&M budget in FY '24-'27 (on top of 5% already cut from budget)
- Further modifications to local government fund exchange
- Explore new revenue sources and additional revenue





Future Service Levels

- Fewer maintenance workers to plow snow, respond to incidents, maintain roads
 - Extended closures following major events
 - Increased safety challenges
 - Pavement on Oregon's highways will deteriorate
- Reductions to DMV customer service
- Reduced service levels in Commerce & Compliance will impact trucking industry
- Reduced agency capabilities

Options for Legislative Consideration

- General revenue increases
 - Increase/inflation index fuel tax
 - Increase registration/title fees on all vehicles
- Revenue from efficient vehicles
 - Charge by the mile
 - Increase supplemental registration fee for hybrids & EVs
- Short term/transitional funding solutions
 - Increase amount of HB 2017 funds going to maintenance
 - Increase DMV driver fees to cover cost of service



Addressing Questions from March 7



FUNDING OPTIONS

TRACT TIRES ALLOWED UNDER 10000



Options Used In Other States

MT

-lena

Vehicle sales tax revenue

UT

- Local/regional sales taxes
- Oil/gas revenues

WA

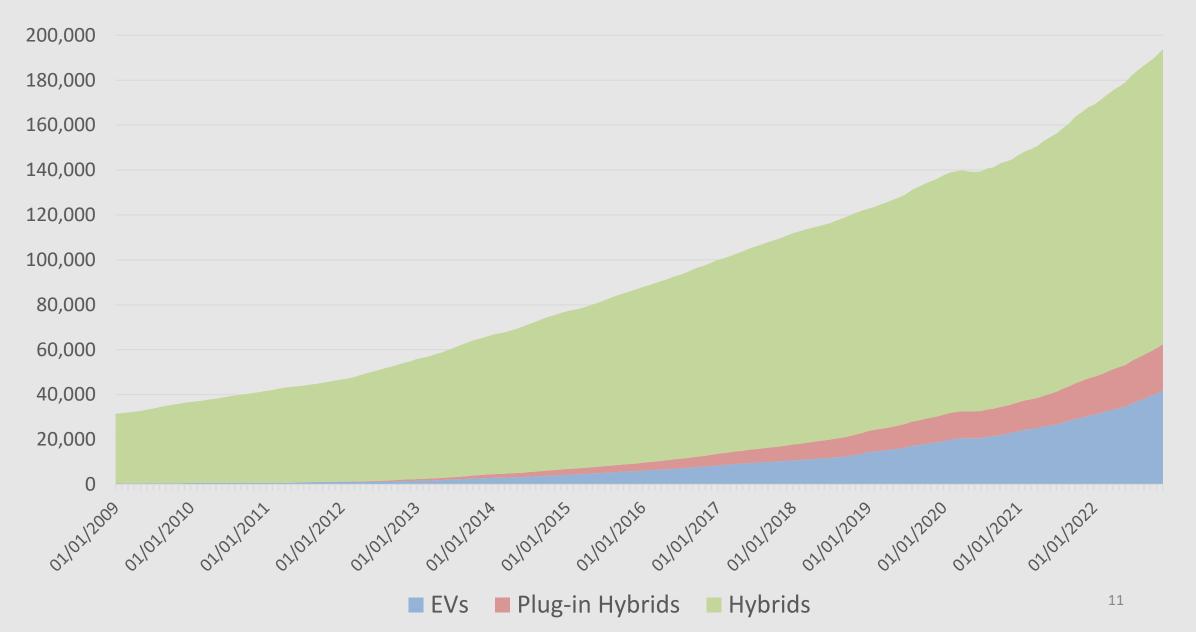
Olympia

Salem

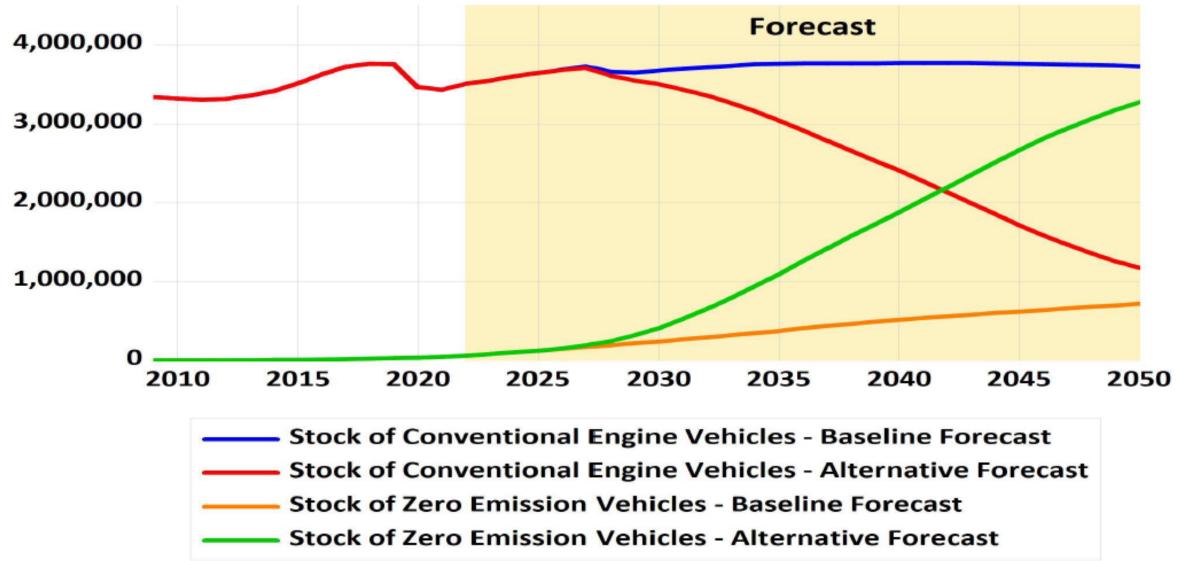
- General fund revenue
- Tax electricity used for charging EVs at public stations
- Tolling



Oregon Highly Efficient Vehicle Growth



Zero Emission Vehicle Adoption Scenarios



Charge by the Mile

- Would prevent road revenue from falling off substantially as vehicles become fuel efficient
- Rate tied to fuel tax rate, so combining RUC with fuel tax rate increase would provide more sufficient revenue
- Would ensure all vehicles pay their fair share for use of the roads
- HB 3297 would require all new vehicles over 30 mpg starting July 1, 2027 to pay a RUC rather than supplemental registration fee

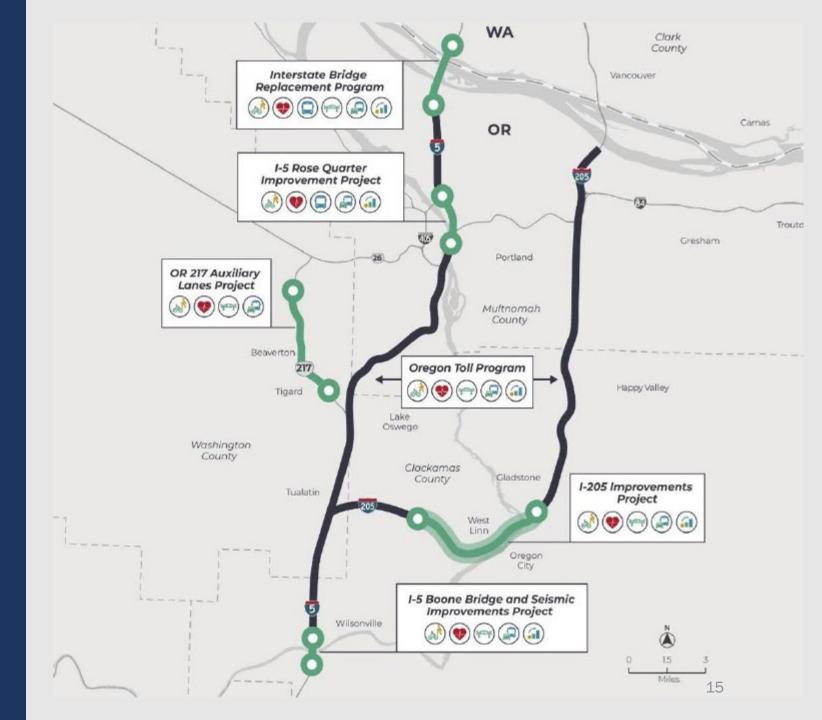


TRAVEL TIME TO: 3 181ST VIA 3 181ST VIA 3 5 MIN

URBAN MOBILITY STRATEGY



ODOT Led UMS Projects



URBAN MOBILITY STRATEGY - CORE PORTLAND METROPOLITAN AREA PROJECTS

		2020	2021	2022	2023	2024	2025	2026	2027	2028
I-205 Abernethy and Seismic Improvement Project	Phase 1: Abernethy Bridge from OR-213 to 10th St									
	Phase 2: I-205 Improvements from 10th St to Stafford Rd								_	
I-205 Toll Project)
Regional Mobility Pricing	9 Project (RMPP))
Interstate Bridge Replacement (IBR) Program*		~////				////.	11	////.)
I-5 Rose Quarter Improvement Project**					//.					

Legend

Planning and NEPA Phase

Design Phase

Construction Phase



Design / Construction Phase (Alternative Delivery)

Design, Build, Test, and Implement Phase



Design, Build, Test, and Implement Phase / Federal Approval Process



Toll Operations Phase

* IBR Program construction ends in year 2030

** I-5 Rose Quarter Improvement Project construction ends in year 2029

UMS Funding Sources

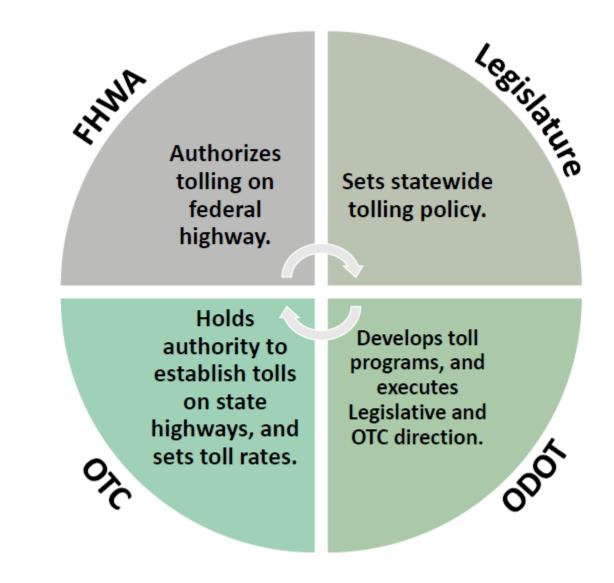
Guaranteed Revenue

- HB 2017 (cash and bonding)
- Federal formula funds
- Other State funding sources
- Local contributions

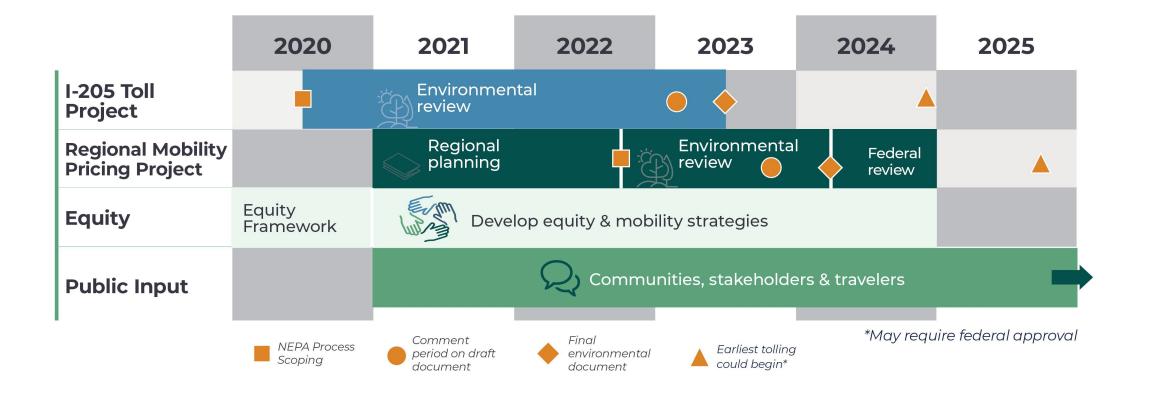
Prospective Funding

- Tolling revenue
- Federal discretionary grants

TOLLING ROLES & RESPONSIBILITIES



Oregon Toll Program Timeline



ODOT BUDGET



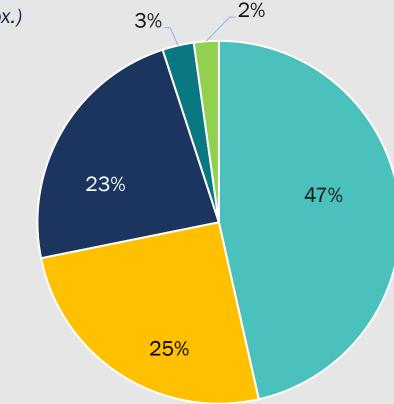
Maintenance and Operations: Spending Overview






Statewide Expenditures to date – 2021-23 Biennium Excludes 2020 wildfire clean-up

Spent to-date: \$620M (approx.)



- \$288M Responding to Incidents (Crashes, Emergency & Weather Events)
- \$157M Road, Bridge & Traffic Services
- ~ \$144M Fleet, Fuel, Materials & Supplies
- ~ \$17M Camp & Graffiti Cleanup
- \$14M Other: Utilities, Permits, Roadside Cameras

Figures are approximate and shown in millions. Data through 02/15/23.



Staffing Issues

 Overall vacancy rate (as of 3/14/2023): 12.8% (4,302 of 4,933 budgeted positions filled)

• In Maintenance:

- Current: Of 1,307 FTE, 1,200 positions are filled and 138 are vacant (103 permanent and 35 seasonal), for an 11% vacancy rate
- Past year average: 140 vacant permanent positions and 47 vacant seasonal, for an average 14% vacancy rate

Summary of ODOT's long-term vacancy data

- Long-term vacancies total approximately 1% of positions and exist primarily in Delivery and Operations, DMV and CCD.
- Unemployment is low and the labor market is very challenging.
- The vacant positions generally do not offer competitive pay.

Division	Positions	FTE	Personal Services
Delivery & Operations	36	32.38	\$5,892,316
Public Transportation	1	1.00	\$233,914
Policy, Data & Analysis	1	1.00	\$165,317
Finance & Budget	3	3.00	\$649,683
Commerce & Compliance	11	11.00	\$1,819,715
Driver & Motor Vehicle Services	12	11.00	\$1,638,724
ODOT Administrative Services	9	8.50	\$2,099,897
Total	73	67.88	\$12,499,566

*Positions vacant 12 months or more, as of 12/31/2022



DMV Fees

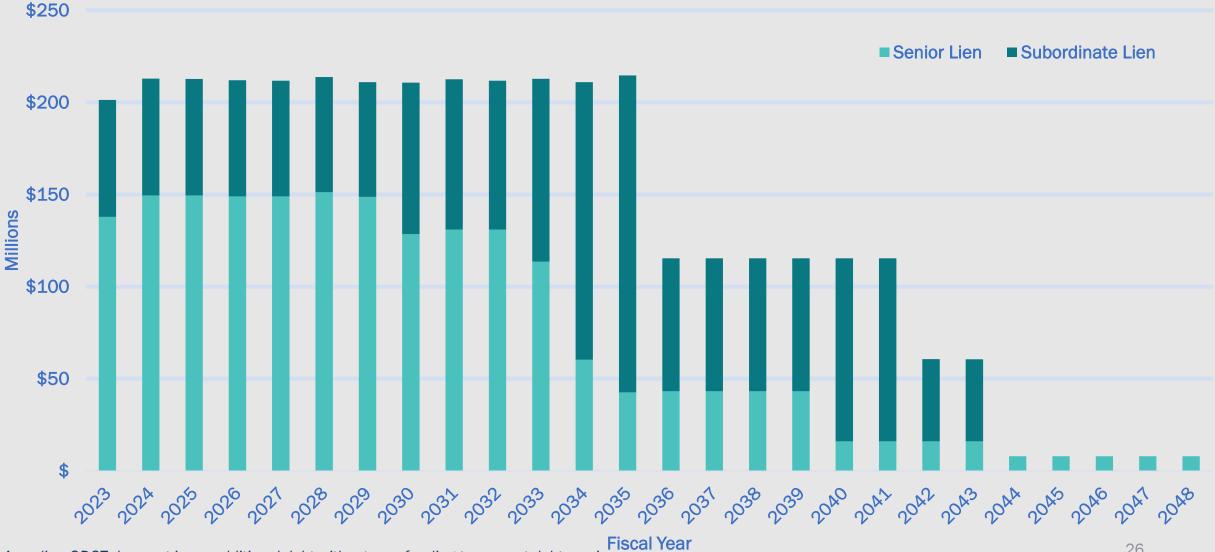
Service	Customer Fee	DMV Retains	Last Raised	Inflation Adjusted Fee	
Driver License Renewal	\$40	\$34	2010	\$55.53	
Driver Skills Test	\$9	\$0	2004	\$14.62	
Driver Knowledge Test	\$5	\$0	2004	\$8.12	
License Plate Transfer	\$6	\$6	1985	\$17.11	

Debt Service

- Per our bond covenants, ODOT must maintain a minimum level of coverage for debt service obligations.
- Our debt service paid with SHF currently is about 25% of pledged revenues and projected to reach about 26% by 2030.

Debt Service as % of Pledge Revenues						
Fiscal Year End	2022	2023	2024	2025	2026	2027
Total Pledged Revenues	\$823,987,000	\$836,244,000	\$843,689,000	\$846,612,000	\$848,673,000	\$852,708,000
Net SHF Debt Service	\$200,267,250	\$204,616,250	\$216,121,250	\$215,919,500	\$216,446,500	\$219,317,000
Debt Service as % of Pledge Revenues	24.30%	24.47%	25.62%	25.50%	25.50%	25.72%

Annual Highway User Tax Debt Service



*As policy, ODOT does not incur additional debt without new funding to support debt service.

Questions?