Oregon Department of Corrections

Public Safety Subcommittee 2023-25

Heidi Steward, Acting Director

OREGON

AGENCY PRESENTATION SCHEDULE

Monday, March 13, 2023

Heidi Steward, Acting Director Agency Overview

Rob Persson, Assistant Director Operations Division

Tuesday, March 14, 2023

Joe Bugher, Assistant Director Health Services Division

Larry Bennett, Assistant Director Correctional Services Division

Wednesday, March 15, 2023

Thom Martin, Acting Assistant Director Administrative Services Division

Jeremiah Stromberg, Assistant Director Community Corrections Division

Thursday, March 16, 2023

Public Testimony

TABLE OF CONTENTS

Slide 004 Agency Overview

Slide 040 Operations

Slide 055 Health Services

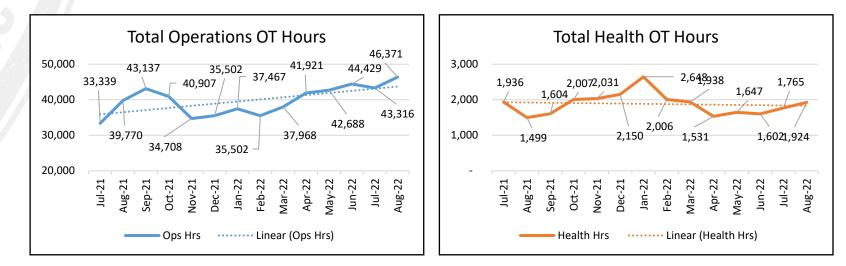
Slide 074 Correctional Services

Slide 092 Administrative Services

Slide 103 Community Corrections

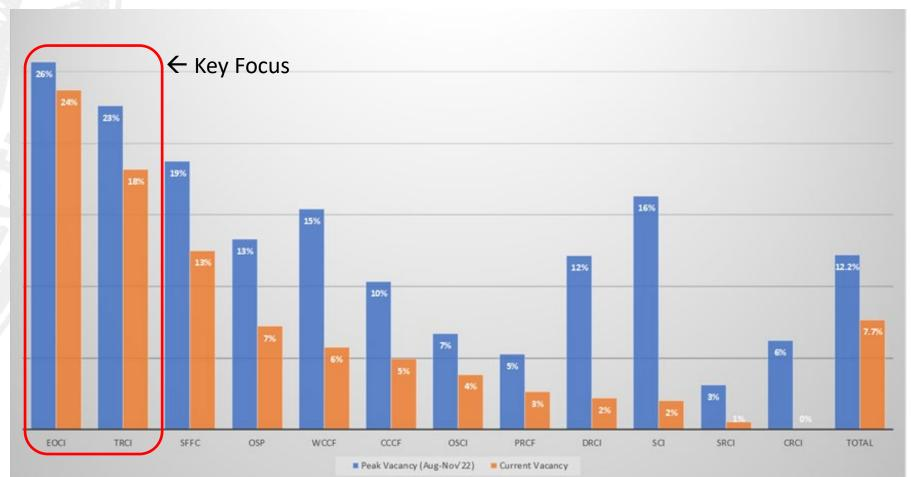
HB 5004 (2021) BUDGET NOTE

Overtime Usage: Over the last several biennia, the Department of Corrections has incurred a consistent deficit in its overtime budget of about \$20 million per biennium. Package 805 provides \$21.6 million and 107 positions intended to alleviate the need for overtime usage. To evaluate the effect of this increased staffing on overtime expense, the department is directed to report its overtime expenditures in the prisons and in Health Services at each meeting of the Interim Joint Committee on Ways and Means and Emergency Board, and once to the Public Safety Subcommittee of the Joint Committee on Ways and Means during the 2022 legislative session.



HIRING STATS

Correctional Officers Vacancies Then vs. Now



MISSION

The mission of Oregon Department of Corrections is to promote public safety by holding offenders accountable for their actions and reducing the risk of future criminal behavior.

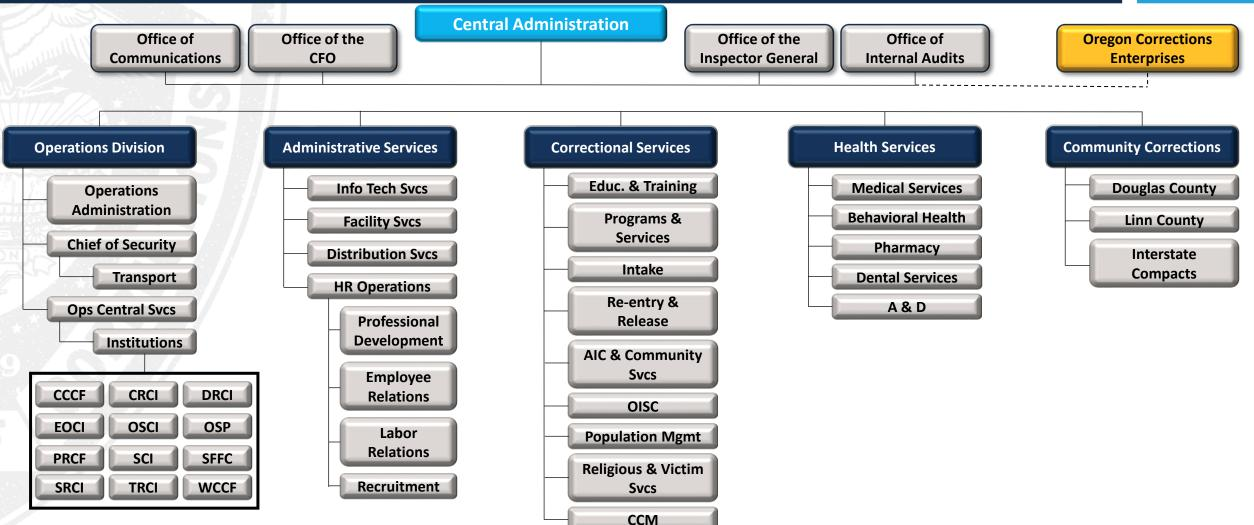
THE OREGON WAY

At its foundation, the Oregon Way is about prioritizing employee health and wellbeing by normalizing the correctional environment and, in turn, improving outcomes for incarcerated people.





AGENCY ORGANIZATION STRUCTURE



AGENCY SCOPE

12,259 adults in custody in 12 prisons

8,856 intakes processed and 9,843 individuals released last biennium

1,724 adults on supervision in two counties

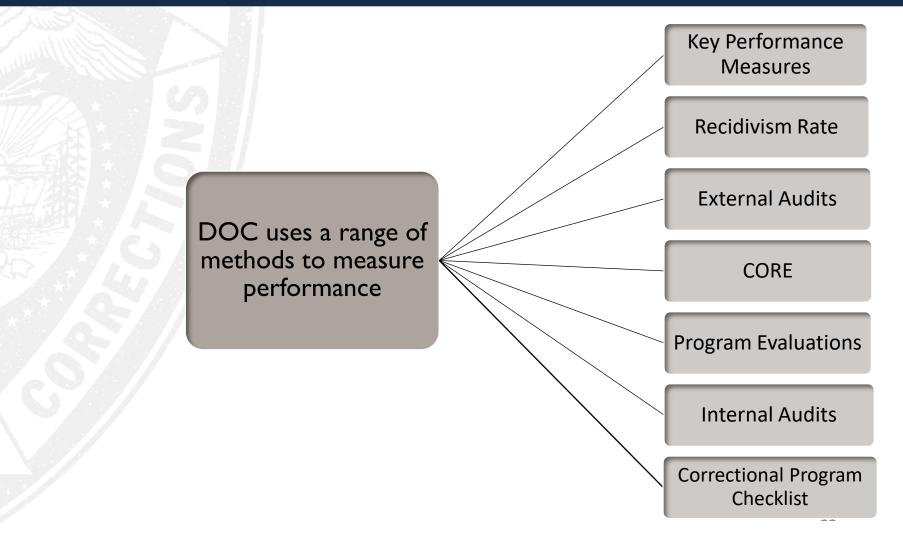
20,000+ individuals on felony and misdemeanor probation, parole, and post-prison supervision in **34 counties**

AGENCY LEGISLATION

SB 211 – Removes DPSST sunset language.

HB 3275 – Community Corrections funding.

MANAGING PERFORMANCE



KEY PERFORMANCE MEASURES

DOC Key Performance Measures						
КРМ	Target	Actual	Performance Summary			
Measure 17 Compliance	80%	71%				
Recidivism - Arrest (New Crime)	40%	55.70%				
Recidivism - Convicted (New Misdemeanor)	30%	41.50%				
Recidivism - Incarcerated (New Felony)	10%	14.80%				
Staff Assaults	80	61				
Walk a Ways	0	5				
Reduce Energy Usage	141.39kBtu/Sq Ft	116.98kBtu/Sq				
		Ft				
AIC Misconducts	1,300	699				
Secure Custody Escapes	0	0				
Unarmed Perimeter Escapes	0	0				
Leave Programs	85%	86.63%				
Customer Service - AIC Visiting	80% Overall Score	75.54%				
Offsite Medical Healthcare	1%	1.15%				
OSHA Recordable Rate	6.5	3.40%				

PERFORMANCE MANAGEMENT

			RANGE			STATUS					
Measure No. Measu	Measure Name	re Name Measure Description	Red	Yellow	Green	Target	4th Quarter 2021	1st Quarter 2022	2nd Quarter 2022	3rd Quarter 2022	4th Quarter 2022
OP2: Prepariı	DP2: Preparing for Successful Release/Re-Entry (Breyman)										
AGY_OP_2a	Education	Percent of released AICs needing a GED who complete a GED.	≤29%	30% - 36%	≥37%	40%	41.75%	39.59%	44.83%	35.94%	39.80%
SP1: Managir	ng Our Workforce (Le	evario)				I					
AGY_SP_1f	Recruiting Correctional Officers	Average # of days to fill vacant Correctional Officer positions	<u>></u> 136 Days	126-135 Days	<u><</u> 126 Days	<u><</u> 120 Days	135 days	168 days	118 days	100 days	113 days
AGY_SP_1g	security Staff	Average # of days to fill vacant standard non- security staff positions	<u>></u> 56 Days	51-55 Days	45-50 Days	45 Days	75 days	64 days	57 days	77 days	67 days
OM10: Public	OM10: Public Safety (Persson)										
AGY_OM_10c*		The percentage of AICs who complete transitional leave and non-prison leave (AIP)	≤ 70%	70 - 80.99%	≥ 81%	85%	84.88%	86.95%	89.63%	89.67%	84.32%



DESTINATION 2026

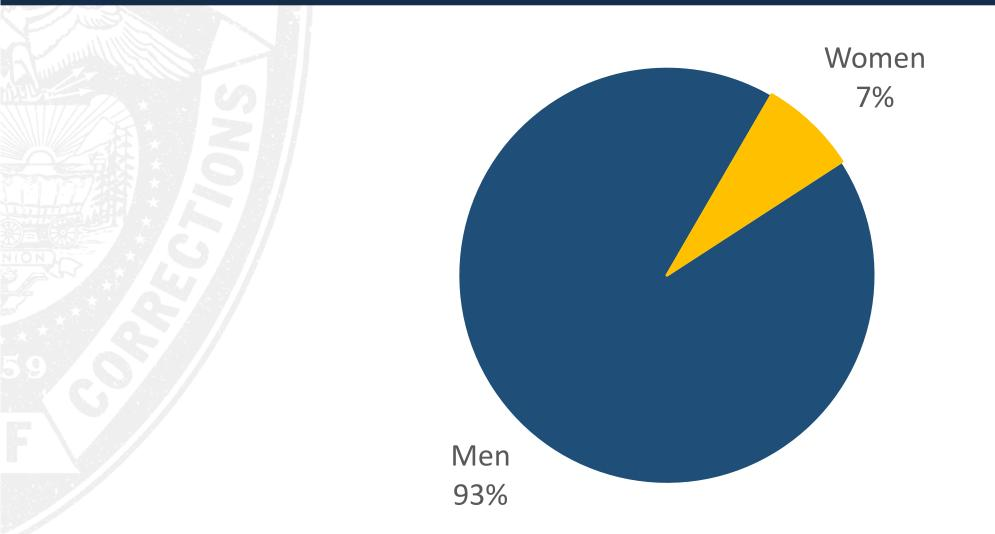
We create and support a resilient and humane correctional environment

that transforms lives through a diverse workforce of engaged and

innovative employees.



GENDER DEMOGRAPHICS



15

OREGON'S AGING POPULATION

<u>THEN</u>

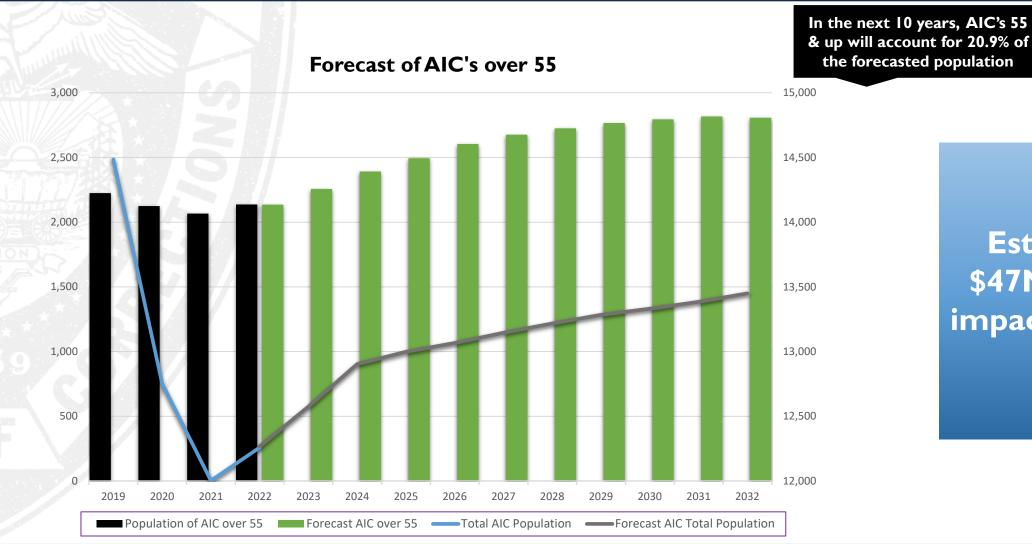
NOW

In the 2015 PEW study, Oregon ranked the fourth highest of aging population in the nation with 12.6% of AICs being 55 and older • As of January 2023, AICs who are over 55 account for 17.4% of the total AIC populations.

12.6%



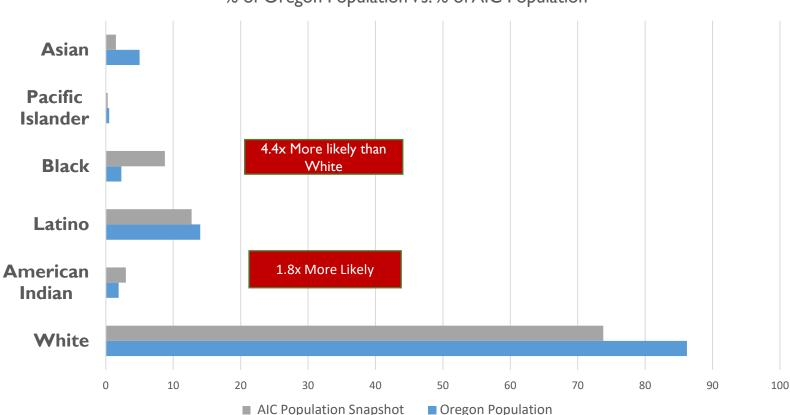
AGING POPULATION FORECAST



Estimated \$47M annual impact by 2032

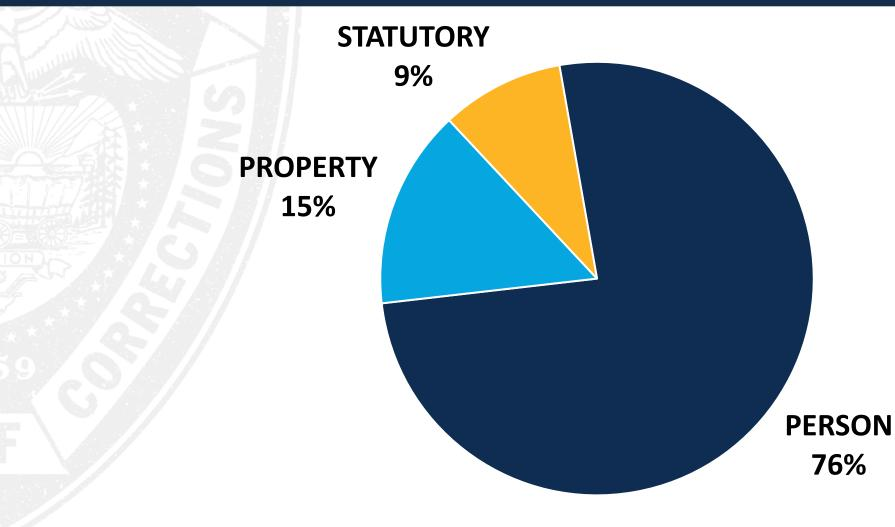
RACE DEMOGRAPHICS

- The majority of Oregonians are white and the majority of incarcerated population is white, yet the composition is slightly lower than in the community.
- Black Oregonians are represented 4x higher while incarcerated than community. They are 4.4x more likely to be incarcerated than white AICs.



% of Oregon Population Vs. % of AIC Population

CRIME TYPE DEMOGRAPHICS

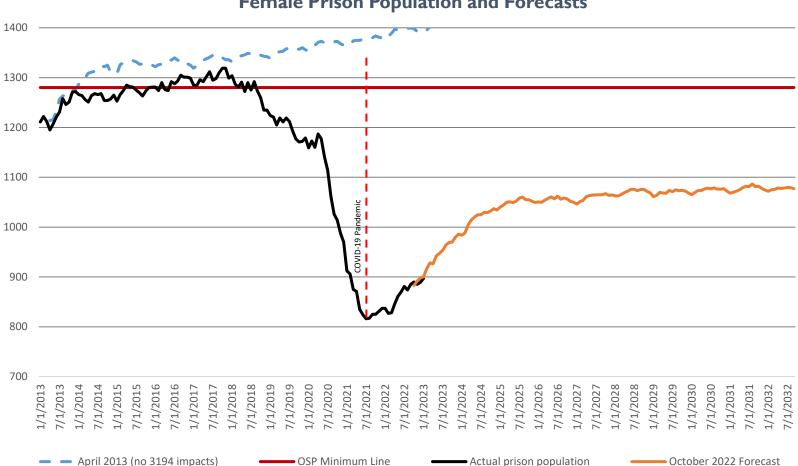


PRISON POPULATION MALES

15000 - --14500 14000 13500 13000 emic 12500 Pai D-19 12000 g 11500 11000 10500 1/1/2014 1/1/2016 7/1/2016 7/1/2018 1/1/2019 1/1/2026 7/1/2026 1/1/2030 7/1/2030 1/1/2013 7/1/2013 7/1/2014 1/1/2015 7/1/2015 1/1/2017 7/1/2017 1/1/2018 7/1/2019 1/1/2020 7/1/2020 1/1/2021 7/1/2021 1/1/2022 7/1/2022 1/1/2023 7/1/2023 1/1/2024 7/1/2024 1/1/2025 7/1/2025 1/1/2027 7/1/2027 1/1/2028 7/1/2028 1/1/2029 7/1/2029 1/1/2031 7/1/2031 1/1/2032 7/1/2032 3194 Junction City Line April 2013 Forecast (no 3194 impacts) Actual prison population October 2022 Forecast

Male Prison Population and Forecasts

PRISON POPULATION FEMALES



Female Prison Population and Forecasts

Source: Chart provided by the Criminal Justice Commission

MAJOR BUDGET DRIVERS

Salaries, benefits, and retirement

Aging facilities and infrastructure

Costs of healthcare, overtime, utilities, and food

Debt Service

Legal Costs associated with litigation

MAJOR BUDGET CHALLENGES

Rise in healthcare, food, fuel, supplies, and services

Unfunded collective bargaining

Infrastructure repairs and renewals

Population forecast (men)

BUDGET CHALLENGES



2021-23 UNRESOLVED ISSUES



More

= \$16M Early Session Bill (WIP)

POLICY OPTION PACKAGES

POP 204: Electronic Health Records (EHR)

POP 210: SUD Pilot Programs

POP 214: Institution Security Cameras

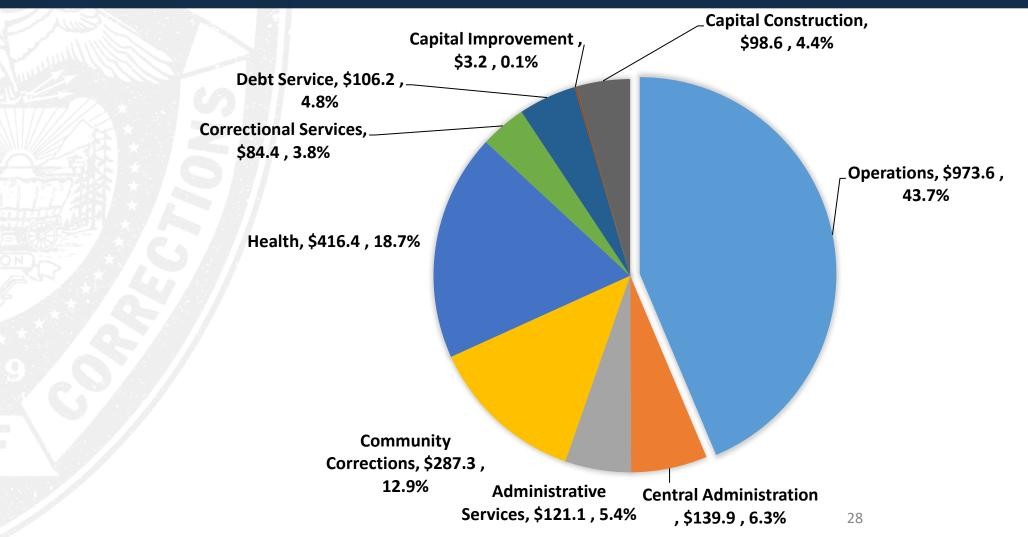
POP 226: Wireless Communication System

POP 228: Transportation Building

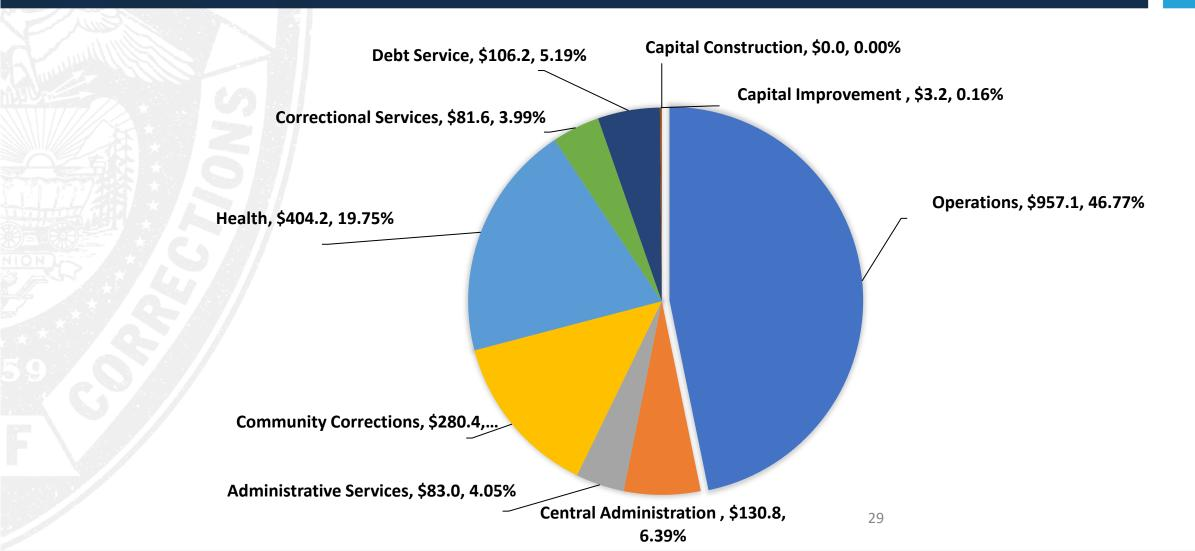
2023-25 GOVERNOR'S BUDGET

Division	Total Funds (Millions)	Positions	FTE
Operations	\$976,6	3,366	3,332
Health Services	\$416.4	683	663
Community Corrections	\$287.3	76	76
Central Administration	\$139.9	175	174
Administrative Services	\$121.1	269	268
Debt Services	\$106.2	0	0
Capital Construction	\$98.6	0	0
Correctional Services	\$84.4	237	236
Capital Construction	\$98.6	0	0
Total	\$2,230.1	4,806	4,748

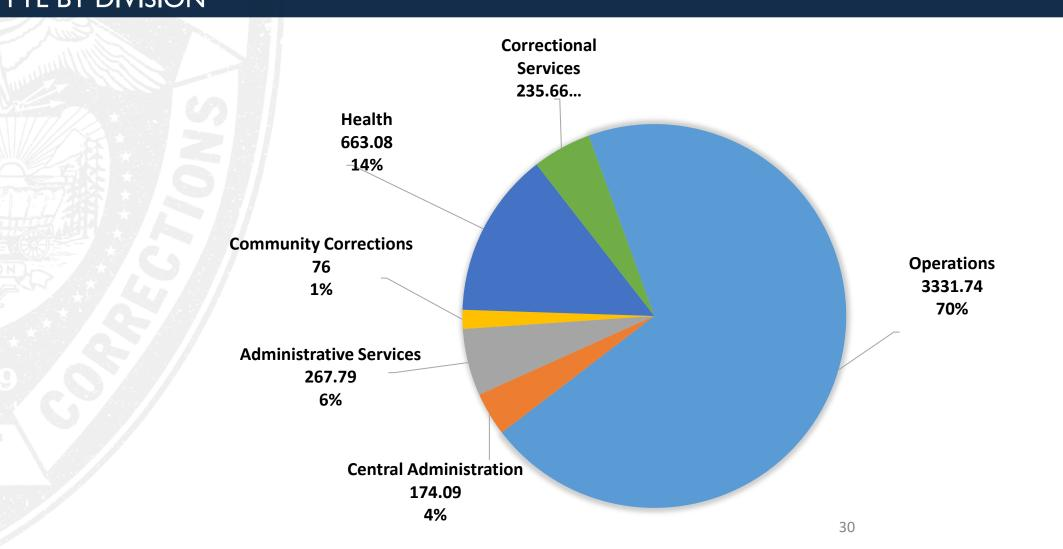
2023-25 GOVERNOR'S BUDGET TOTAL FUNDS



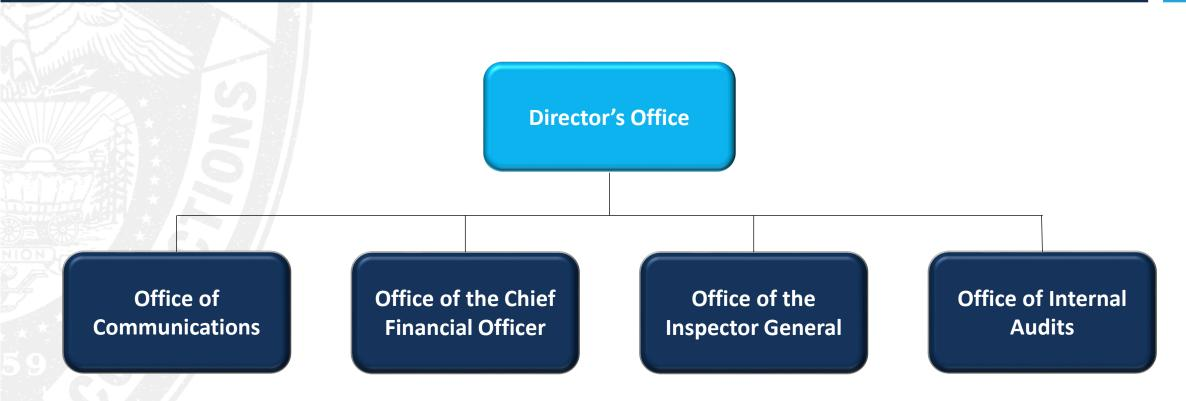
2023-25 GOVERNOR'S BUDGET GENERAL FUND



2023-25 GOVERNOR'S BUDGET FTE BY DIVISION



CENTRAL ADMINISTRATION ORGANIZATION CHART



CENTRAL ADMINISTRATION

Office of the Inspector General

Employee Services

Office of Internal Audits

Oregon Corrections Enterprises

Office of the Chief Financial Officer

Office of Communications

OFFICE OF INSPECTOR GENERAL

Inspector General

Special Investigations Unit

Special Programs Unit

Hearings Unit

Security Threat Management / Intelligence Unit(s)

EMPLOYEE SERVICES

Recruitment

Payroll and Benefits

Employee Relations

Labor Relations

Investigations

Professional Development

Wellness and Equity Programs

INTERNAL AUDITS

South Fork Action Plan Implementation

State Agency Procurement of OCE Products

Community Work Crews

AIC Group Activities

Use of Force – Community Corrections

OREGON CORRECTIONS ENTERPRISES (OCE)



The mission of Oregon Corrections Enterprises, in partnership with the Department of Corrections, is to promote public safety by providing adults in custody with work and training opportunities in a self-sustaining organization.

- OCE is not part of the DOC budget
- OCE does not receive any appropriated funds and is supported entirely by sales of goods and services



OFFICE OF THE CHIEF FINANCIAL OFFICER

Budget Office

* Budgeting

* Forecasting

* Analysis

Financial Operations

* Accounting (17 consecutive gold stars) * Procurement * Business Information Systems Accurate, Effective, and Efficient **Financial Services Financial Support** * Grants

- * Business Services
- * Financial Programs

* Financial Recovery

OFFICE OF COMMUNICATIONS



Legislative and Government Relations

Media Relations

Internal and External Communications

Strategic Planning

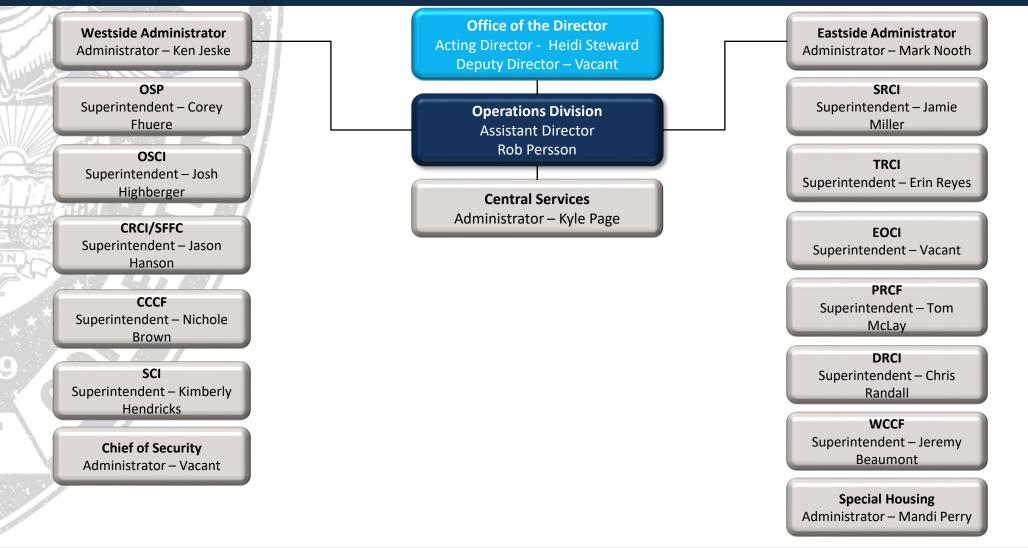
Performance Management

OPERATIONS DIVISION

OREGON

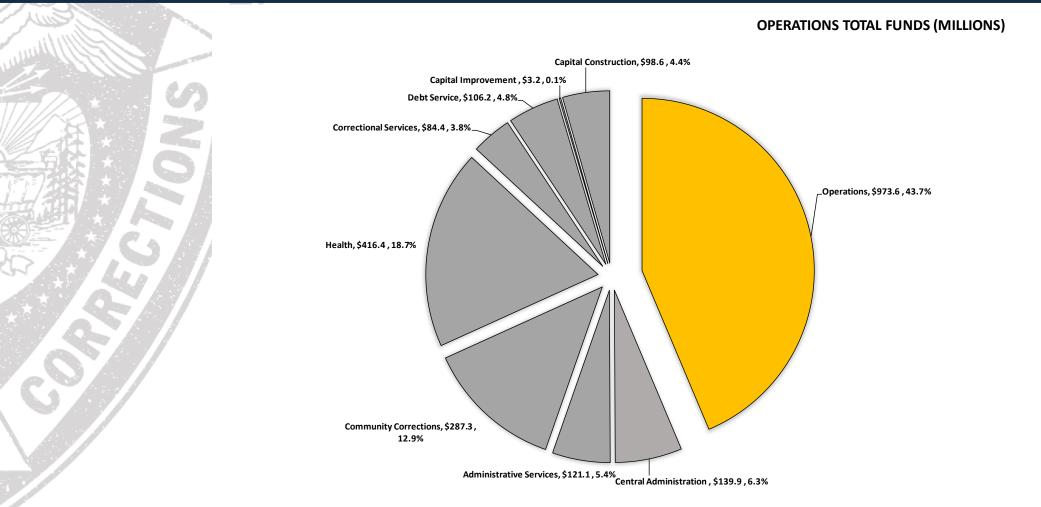
ROB PERSSON, ASSISTANT DIRECTOR

OPERATIONS DIVISION ORGANIZATION STRUCTURE

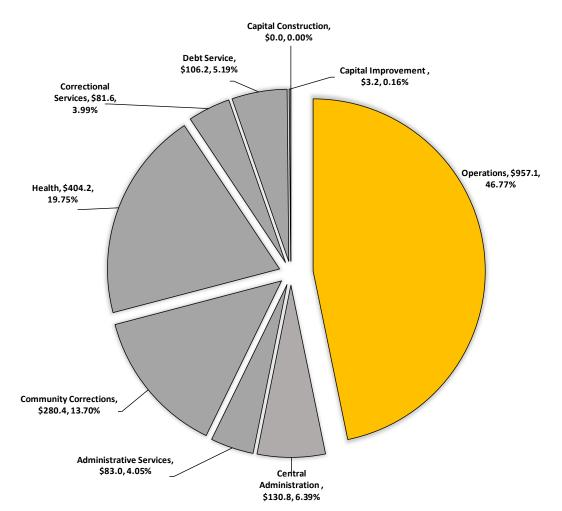


Total FTE 3,383.09 FTE

2023-25 GOVERNOR'S BUDGET TOTAL FUNDS



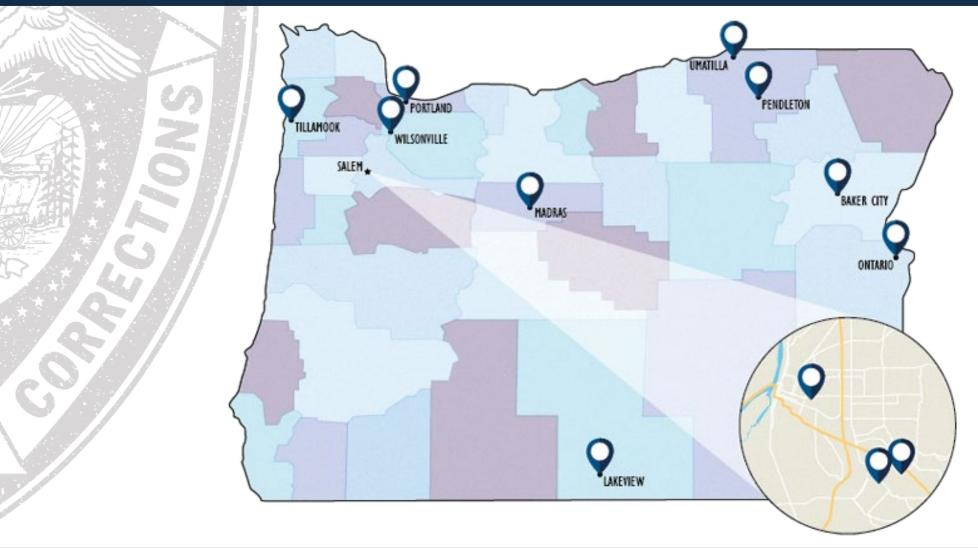
2023-25 GOVERNOR'S BUDGET GENERAL FUND



OPERATIONS GENERAL FUND BUDGET (MILLIONS)

PRISON LOCATIONS

F



SECURITY AND HOUSING

- Provides for the daily needs and safe environment for all adults in custody (AIC)
- Manages all aspects of AIC housing at each institution
- Provides all aspects of security, including staffing
- Manages high-risk, chronic rule violators

TRANSPORT



KEY INITIATIVES

A

Staffing

Special Housing

Mailroom Security

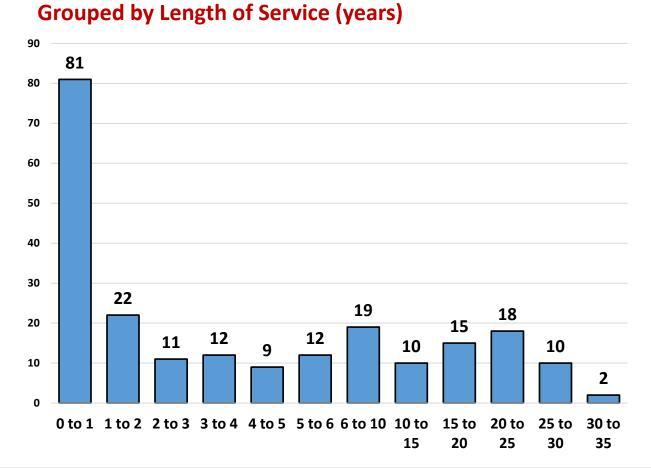
Food and Utilities

STAFFING RECRUITMENT TO RETENTION

Based on the Workday exit data, the prevailing reasons for staff resigning in the last year are:

- Private sector opportunities
- Overtime
- Work/Life Balance
- COVID impacts

All Correctional Officer Separations since 1/1/2022



SPECIAL HOUSING UNITS

Administrative Segregation (ASU)

Disciplinary Segregation (DSU)

Intensive Management Unit (IMU)

Mental Health Infirmary (MHI)

Behavioral Health Unit (BHU)

Immediate Care Housing

SPECIAL HOUSING RESOURCE TEAMS



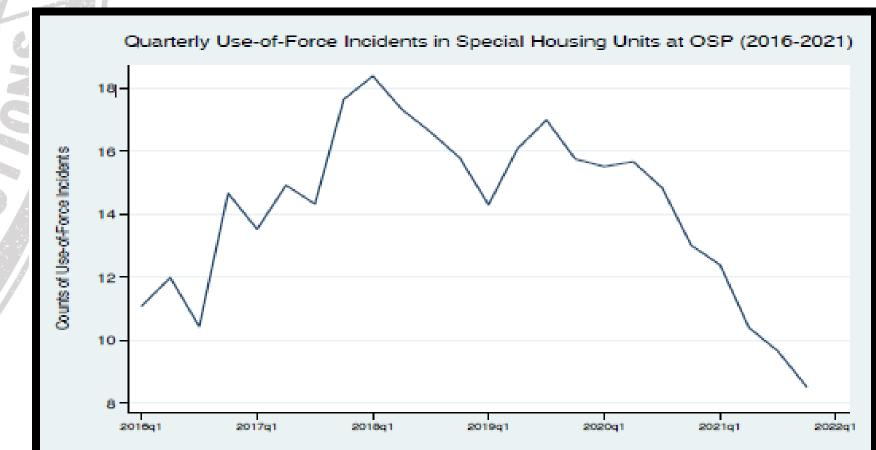
SPECIAL HOUSING PEER MENTORS





SPECIAL HOUSING USE-OF-FORCE

Use-of-Force




MITIGATING CONTRABAND IN THE MAIL





1.6 million pieces of incoming mail in 2022

FOOD AND UTILITIES



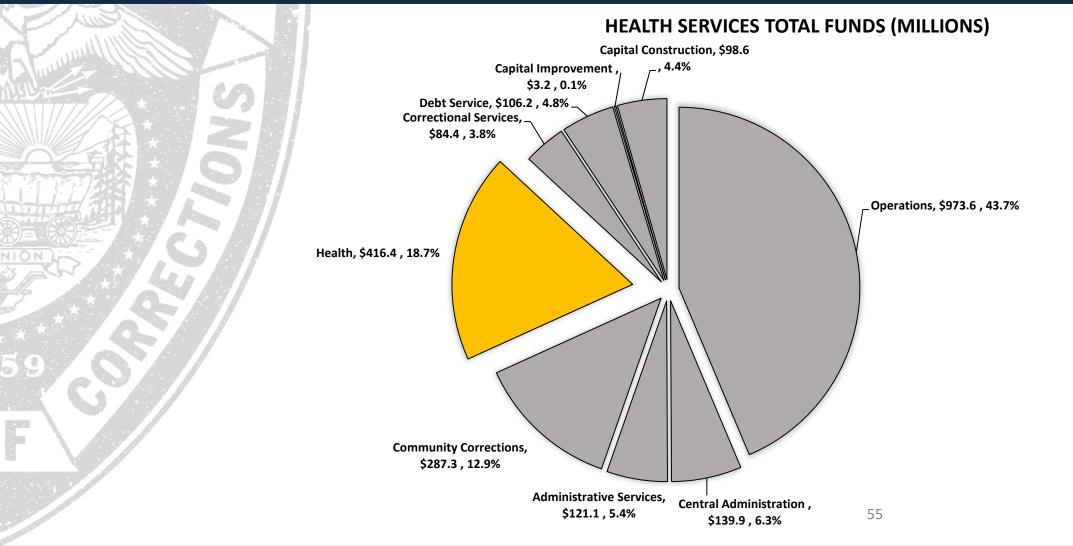
JOE BUGHER, ASSISTANT DIRECTOR

HEALTH SERVICES

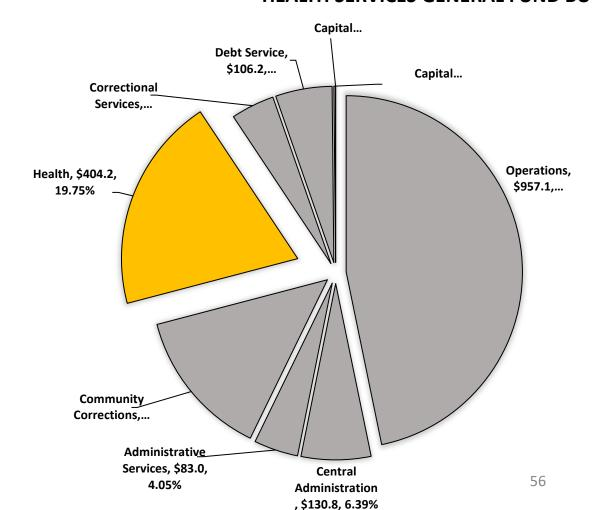
OREGON

C.C.

2023-25 GOVERNOR'S BUDGET TOTAL FUNDS

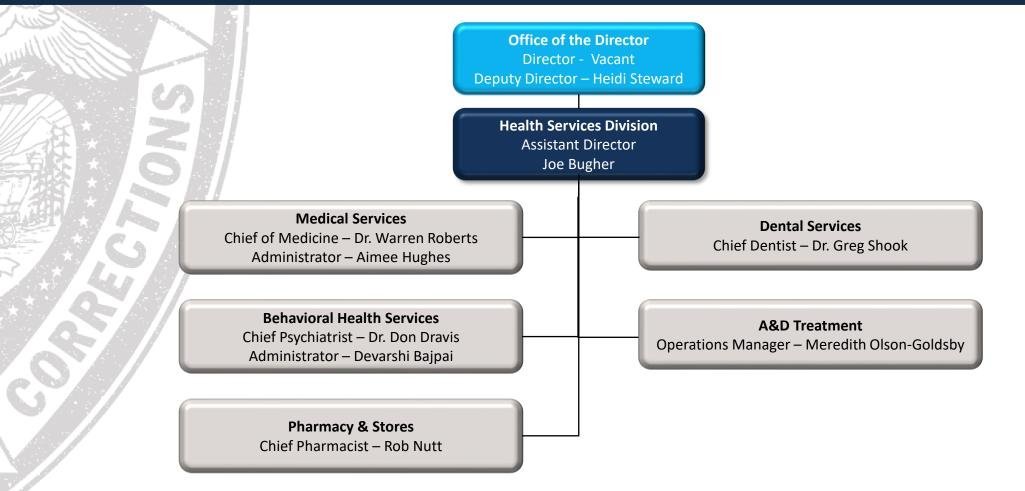


2023-25 GOVERNOR'S BUDGET GENERAL FUND



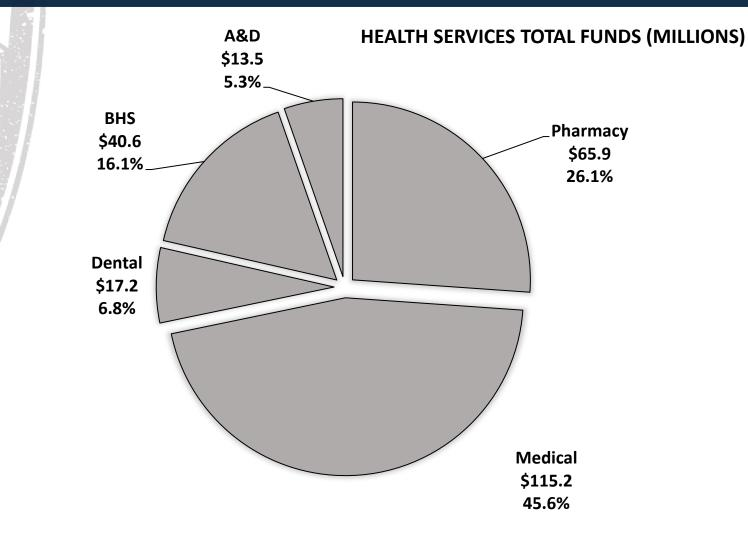
HEALTH SERVICES GENERAL FUND BUDGET (MILLIONS)

HEALTH SERVICES ORGANIZATION STRUCTURE



HEALTH SERVICES SECTIONS

S.



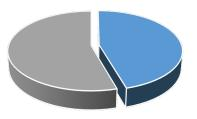
MEDICAL SERVICES

• On-site primary care services

- Infirmary services for acute needs
- Chronic disease management
- Off-site and specialty care



BUDGET



MEDICAL SERVICES - ACUITY

A Man A			
Acuity	% of Male	% of Female	
M5	2.46%	0.37%	
M4	5.50%	3.72%	
M3	14.09%	11.66%	
M2	30.68%	30.27%	
M1	47.27%	53.97%	
Numbers as of January 20, 2023			



OSP E Block General Population

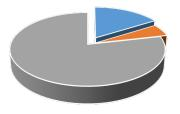
BEHAVIORAL HEALTH SERVICES



- Assessment and evaluation
- Case management and treatment plan
- Psychopharmacology

BUDGET

 Substance use disorder treatment



BEHAVIORAL HEALTH SERVICES

Mental Health	% of	% of
Diagnosis	Male	Female
Highest Need: MH3	9.65%	20.55%
Severe Need: MH2	17.7%	49.23%
Moderate Need: MHR	14.4%	14.51%
Benefit from Treatment: MH1	18.86%	5.38%
Total Diagnosed	60.6%	89.67%
		(



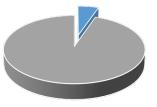
Numbers as of January 20, 2023

SUBSTANCE USE DISORDER TREATMENT SERVICES

SUD Treatment Programs Within DOC

Program	Duration	Location	# of Beds	Туре
SMART AIP	6 months	CCCM	54	Intensive Outpatient
New Foundations Co-Occurring Disorder	9-12 months	CRCI	50	Inpatient
Turning Point	6 months	CRCI	61	Inpatient
New Directions	6 months	PRCF	128	Inpatient
Freedom & Recovery	6 months	OSCI	24	Outpatient

Budget



DENTISTRY

- Oral health maintenance and preventative care
- X-ray imaging
- Exams and dental procedures



Specialty care



PHARMACY AND PHARMACY STORES

- Pharmaceuticals
- Equipment, instruments and devices
- Supplies and durable medical goods



BUDGET



ELECTRONIC HEALTH RECORDS (EHR)

- Benefits
- Status Update
- Infrastructure
- Stage Gate 3

Health Information Exchange



EHR INTEROPERABILITY

- Five networks addressed
- Access to records from other states
- Modern framework with an API



Emergency Department Information Exchange (EDiE)





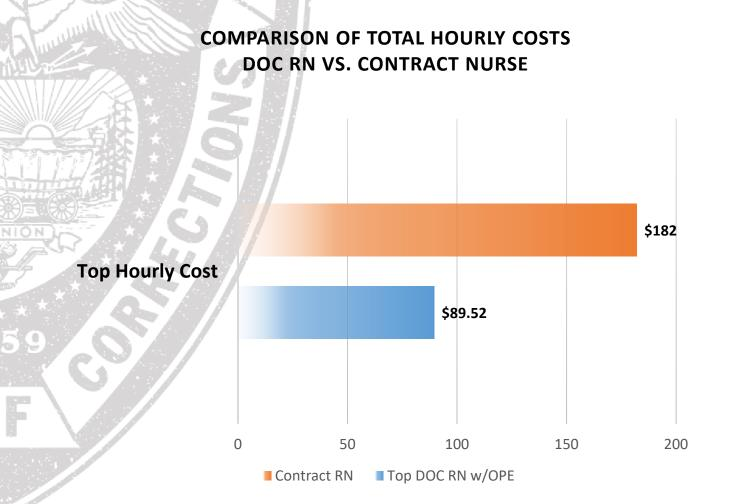
Prescription Drug Monitoring Program (PDMP)

VARIABLE BUDGET DRIVERS

Off-site Care Staff

> Medication Expenses

CLINICAL STAFF



Medical Contracts

19-21 Biennium

- \$10,268,494
- 21-23 Projected
- \$16,170,000
 (57% increase)

OFF-SITE CARE

SNO

Contraction of the second seco

TARGET	KPM #12 Off-Site Medical Care	2022 ACTUAL
1%		1.15%
Top 5 Diagnosis by Cost for 7/1/2017-6/30/2022 (5 Years)		Total Paid
Diseases of the heart	\$14.5 Million	
Coagulation and hemorrhagic disorders (Factor VIII)		\$6.4 Million
Maintenance chemotherap	y/radiotherapy	\$5.7 Million
Spondylosis; intervertebral	\$5.5 Million	
Fractures		\$5 Million

MEDICATION EXPENSES

Top 10 Medications by Dollars Spent (07/2021 - 12/2022)

- Reflects 45% of pharmaceutical spending
- Provided to 9% of our AIC patient population

Use of the Drug	# of Drugs in Top 10	Dollars Spent
Hepatitis C	2	\$3.45M
Long-Acting Injectable Anti-Psychotic	2	\$2.29M
Multiple Use (e.g., Rheumatoid Arthritis, Plaque Psoriasis, Immunosuppressant)	3	\$2.05M
HIV	2	\$1.53M
Diabetes	1	\$452K

IMPROVEMENTS IN CARE

- Medication Assisted Treatments (MAT)
- Durable Medical Equipment
- Medicaid Waiver
- Substance Abuse Treatment

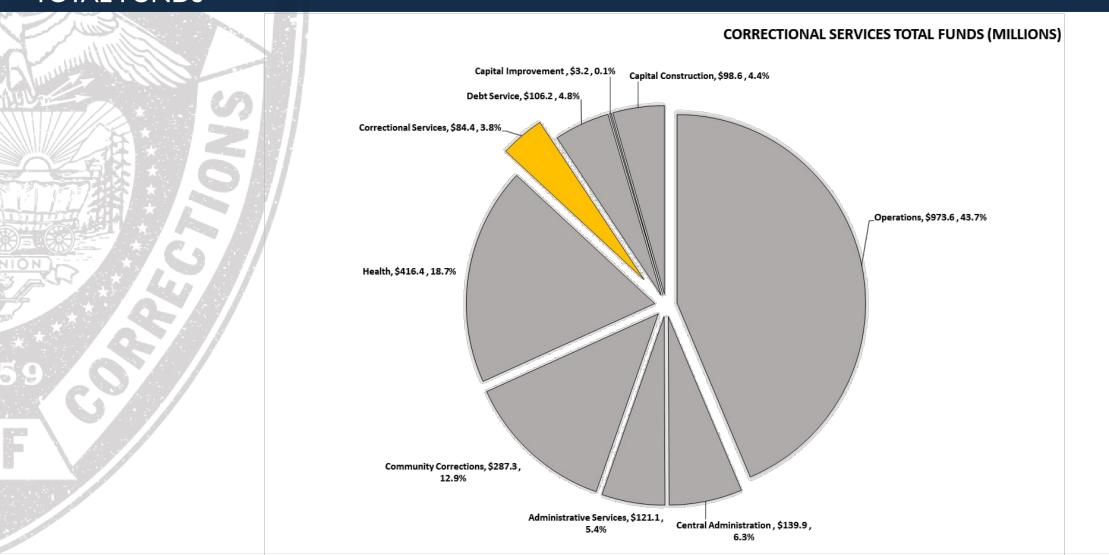


CORRECTIONAL SERVICES DIVISION

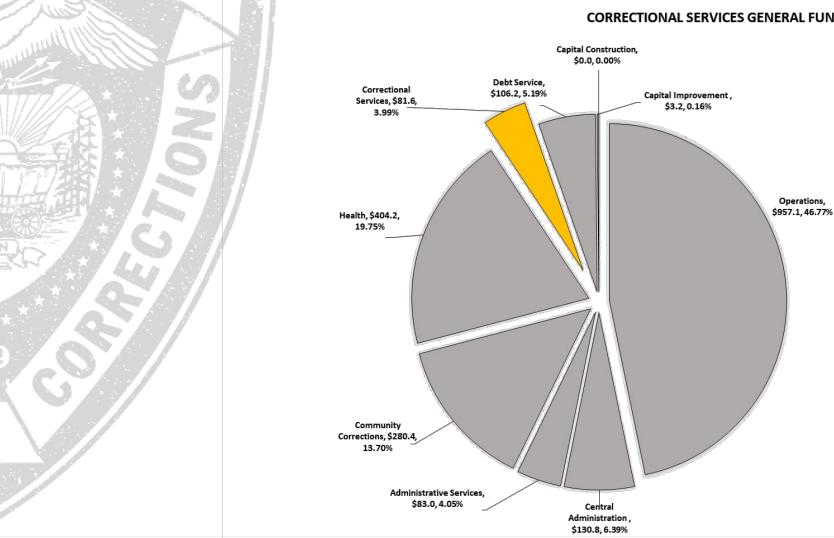
OREGON

LARRY BENNETT, ASSISTANT DIRECTOR

2023-25 GOVERNOR'S BUDGET TOTAL FUNDS

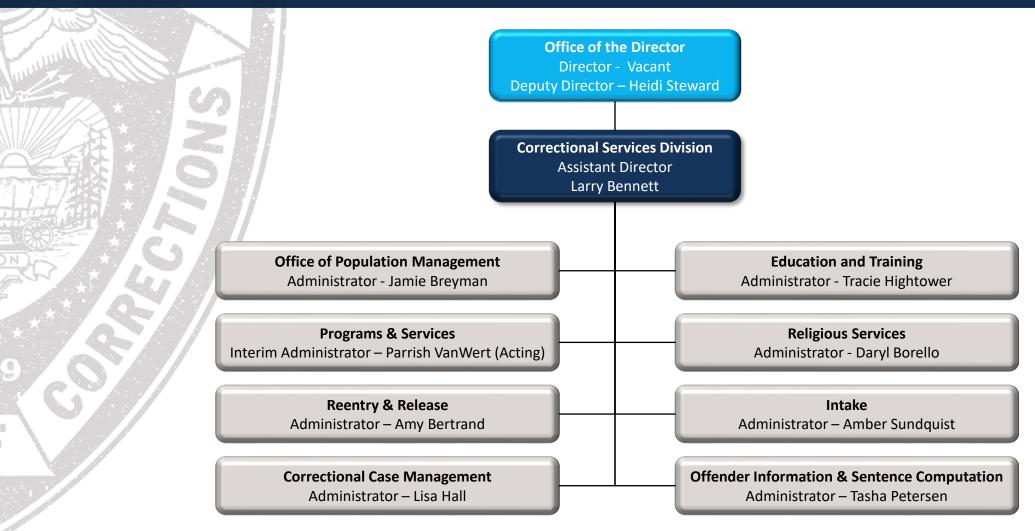


2023-25 GOVERNOR'S BUDGET **GENERAL FUND**



CORRECTIONAL SERVICES GENERAL FUND BUDGET (MILLIONS)

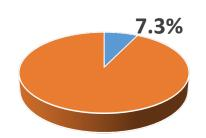
CORRECTIONAL SERVICES DIVISION ORGANIZATION STRUCTURE



INTAKE AND SENTENCE COMPUTATION

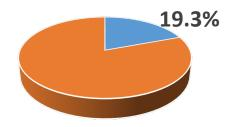
Intake and Assessment

- Over 4,200 intakes/year
- First 30-45 days
- Risk and needs assessments
- Case plan development



Information and Sentence Computation (OISC)

- Interpret judgment orders
- Create and manage records statewide
- Calculate projected release date
- Program eligibility
- Public records requests

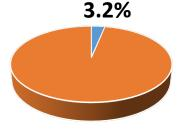


AIC PLACEMENT & MOVEMENT



Population Management

- Oversee AIC movement
- Manage transition from OYA to DOC
- Transgender and Intersex Committee (TAIC)



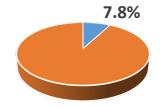
AIC CASE MANAGEMENT



Individual appointment with Correctional Counselor

Correctional Case Management

- Training and skills management
- Case management standards
- Multi-disciplinary approach
- Target limited resources on highest risk AICs
- Effective cognitive programming



COGNITIVE & PARENTING PROGRAMS

Cognitive

Program	Facility	AICs Served	
Moving On	CCCF, CCCM	522	
Free Your Mind - Core	CRCI, DRCI, EOCI, OSCI, OSP, SCI, SRCI, TRCI	1,305	
Free Your Mind - Prevention	SRCI	192	
Free Your Mind - IMU	SRCI	90	

Parenting

Program	Facility	AICs Served
Parenting Inside Out (PIO)	CCCF, CCCM, CRCI, DRCI, EOCI, OSCI, OSP, SCI, SRCI, TRCI	1,091



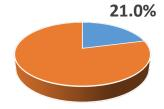
ABE & GED (LEGISLATIVELY FUNDED)



Education & Training

\$10.8M contract with the Higher Education Coordinating Commission (HECC contracts with the 5 community college providers)

- ABE online programming
- GED preparation and testing
- English as a Second Language (ESL)
- Special Education services for 18 to 21 years old
- 2021-2022 Program Year
 - 2,039 students served
 - $\odot~470~\text{GEDs}$ earned



WORK-BASED EDUCATION

(LEGISLATIVELY FUNDED)

Certifications

\$3.7M contracts with 4 community colleges

- Paraoptometric and Cosmetology CCCF / Portland Community College
- Welding certification DRCI / Central Oregon Community College
- Automotive certification
 OSP / Chemeketa Community College
- Building Construction Trades
 - SRCI / Treasure Valley Community College

AICs completing vocational training have **28%** higher job placement post-release. (2013 RAND study)

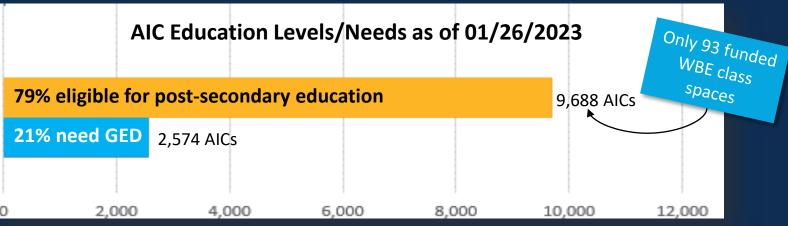
ONLINE EDUCATION

(LEGISLATIVELY FUNDED)



Pilot Online Education Program

- Funded by SB 1522 (2022)
- Begins September 2023
- Located at SRCI and CCCF
 - Adult Basic Education (ABE)
 - Professional and technical education
 - College education



NON-LEGISLATIVELY FUNDED PROGRAMS

College Grant & Donor-Funded Education

○ PSU, PCC, Corban, CCC, TVCC, U of O

Vocational Training

o Custodial

- Limited Building Maintenance Electrician
- Culinary Structural Welding
- Food Handlers Heavy Equipment Operation (federal grant)

Apprenticeships

- Cabinetmaking Limited Energy Class B (Electrician)
- HVAC/R Limited Maintenance Electrician
- Painting Limited Manufacturing Plant Electrician
- Boiler Operator Plumbing



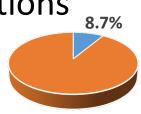


AIC FAITH GROUPS



Religious Services

- Recurring services and studies
- Supervision of volunteers
- Annual special faith events
- Religious libraries, property, diets, and accommodations



PARTNER SERVICES

Programs & Services

- Volunteers and Contractors
 - o 1,300 volunteers
 - 993 contractors
 - 235 other agency partners

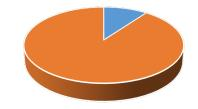
Visiting Services

- AIC Visiting Applications
 - 11,710 in 2020
 - 12,498 in 2021
- 39,500+ approved visitors

- Legal Library
 - o 37,930 AIC Legal library appointments
 - $\odot\,$ 22,360 AIC Legal calls

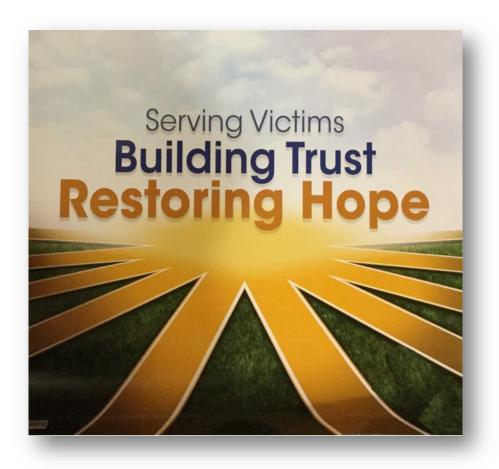


10.1%



VICTIM PROGRAMS & SERVICES

- Facilitated Dialogue
 - 42 cases completed
- Responsibility Letter Bank
 - o 97 letters
- Victim Notification
 - o 157,060 crime victims registered
 - o 705,595 inquiries made
 - 294,040 notifications made

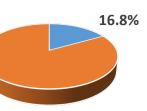


RETURN TO OUR COMMUNITY

Reentry & Release Unit

- Transition preparation courses Road to Success
- Release planning
- Interagency partnerships
- Medicaid waiver
- Transition fund dollars





DOC – WORKSOURCE REENTRY PARTNERSHIP

- Employment pilot program inside institutions
 - DRCI and WCCF
- Partnerships
 - Oregon WorkSource Partnership (OWP)
 - East Cascade Works
 - Oregon Employment Department
- **Resource alignment for returning citizens**



DIVISION CHALLENGES & OPPORTUNITIES

Challenges

- Ongoing COVID protocols
- Release housing
- Transition Coordinators not at every institution
- Education expansion

Opportunities

- Pell grants for AICs
- Online education pilot (SRCI and CCCF)
- Braille Transcription Training Program Grant
- "Big Machines, Big Opportunities" heavy-equipment academy
- ODOT/DMV/BTI/DOC public transportation CDL program
- WorkSource employment services inside institutions
- Gender-Informed Practice Assessment (GIPA)

ADMINISTRATIVE SERVICES

OREGON

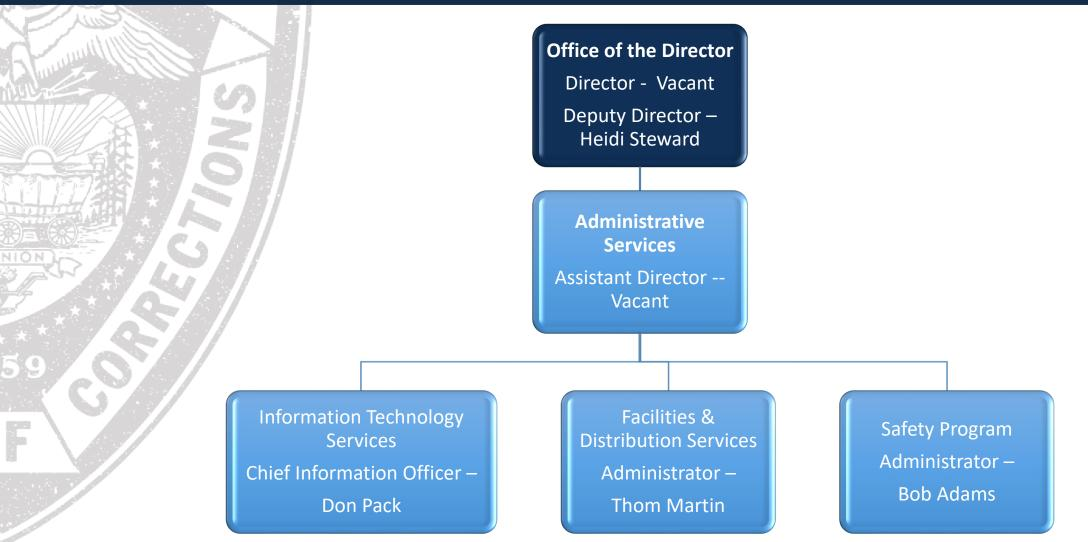
THOM MARTIN, ACTING ASSISTANT DIRECTOR

FACILITIES & DISTRIBUTION SERVICES

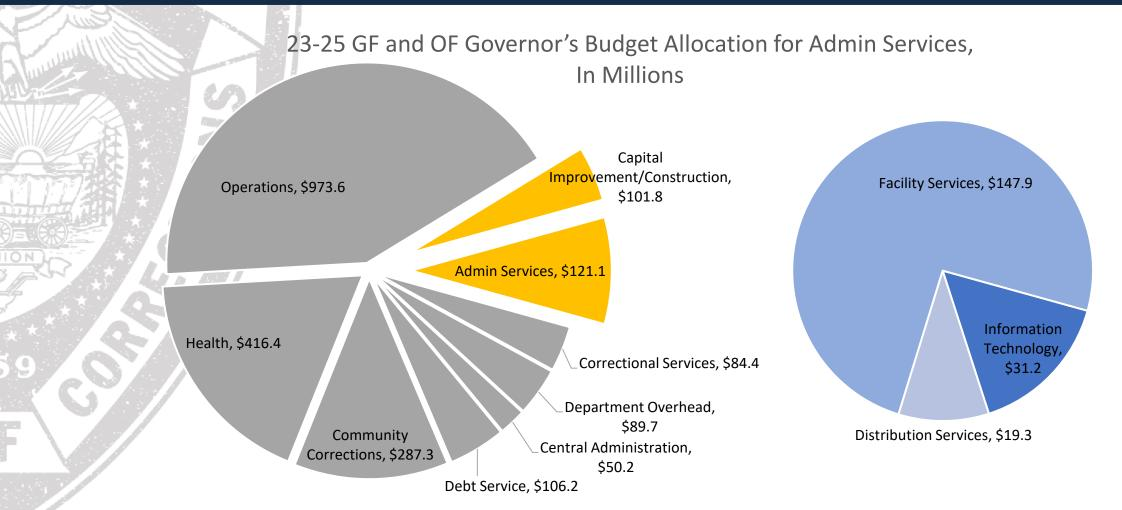
INFORMATION TECHNOLOGY SERVICES

SAFETY PROGRAM

ADMINISTRATIVE SERVICES ORGANIZATION STRUCTURE



ADMINISTRATIVE SERVICES RECOMMENDED BUDGET 23-25

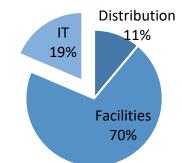


INFORMATION TECHNOLOGY



Supporting all technology needs for DOC 4,200 agency staff 1,300 Community Corrections county staff 12,000 AICs

- Information Systems
- Agency-wide Service Desk
- Support and maintenance
- Application Services
- Project Management Office
- Risk Assurance
- AIC computing support



IT INFRASTRUCTURE



Selection

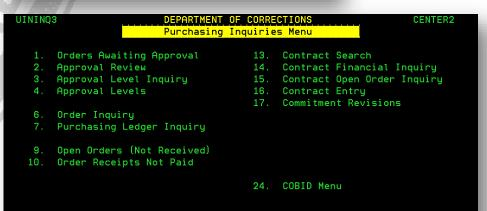
Aging Critical Systems Infrastructure

Current & Future Modernization Efforts

EHR from paper to a modern SaaS system

Replacement of Oracle JD Edwards accounting system by the State financial system

Replacement of key systems such as the CIS green screen



Governance


- IT Strategic Plan
- IT Governance Council (ITGC)
- Project Management Office

CENTRAL DISTRIBUTION

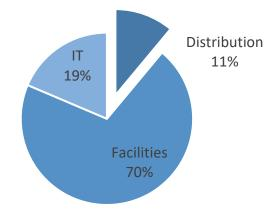
Distribution

- Stocking, maintaining, and coordinating the distribution of supplies and surplus
- Operating state-wide trucking/distribution network to all institutions and DOC locations
- Logistical and delivery support for other agencies during states of emergency
- Training, mentoring, and work opportunities for AICs









COMMISSARY

- 5 commissaries throughout the state
 - 3 storefront
 - 2 bagging/distribution
- 1,600 items
- 200 AICs employed annually





FACILITIES

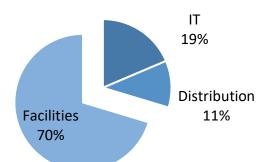


OSCI Bathrooms

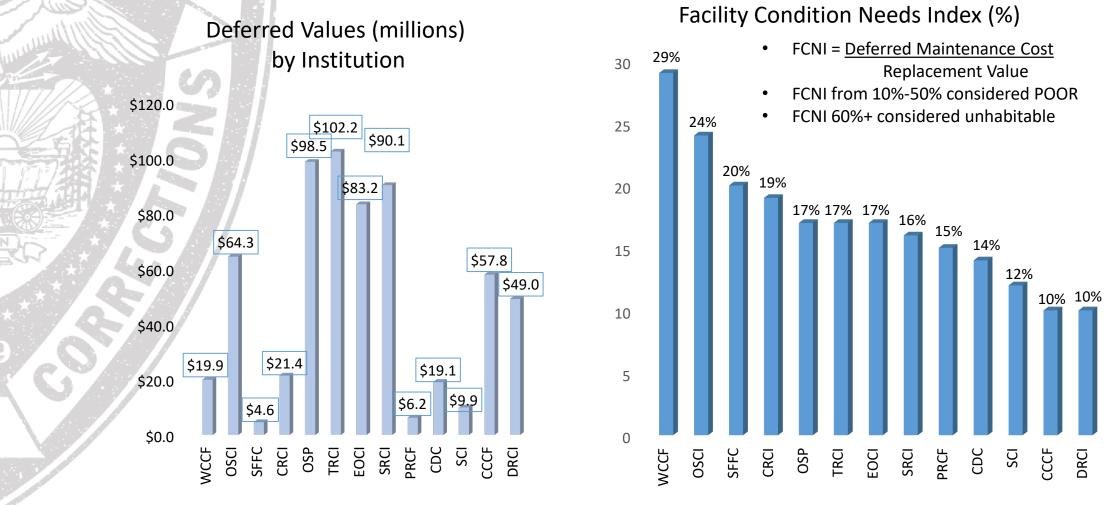




- Maintains 12 prisons and related facilities across the state, with a replacement value of \$2.68 billion
- Manages ~3,400ac of land (5.34 sqmi), 52 leases, and 27 surface and ground-water rights



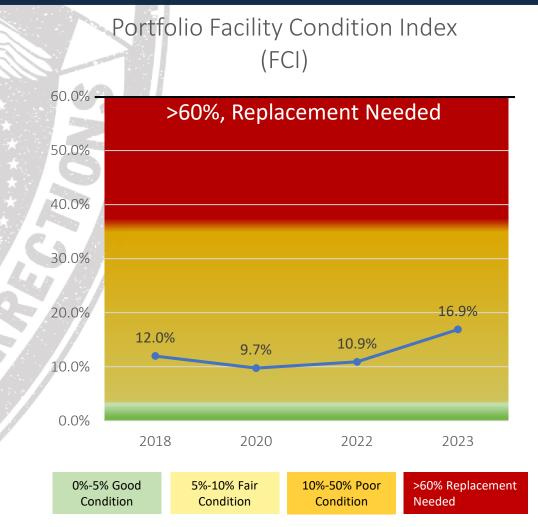
FACILITIES DEFERRED MAINTENANCE



Deferred Values

FCNI

FACILITY CONDITION INDEX



- Critical impending nature of ODOC's deferred maintenance concerns
- \$626 million Priority 1 items need to be addressed
- Values and FCNI amounts could triple in scope by 2029
- Aging Population care

ADMINISTRATIVE SERVICES

OREGON

FACILITIES & DISTRIBUTION SERVICES INFORMATION TECHNOLOGY SERVICES SAFETY PROGRAM

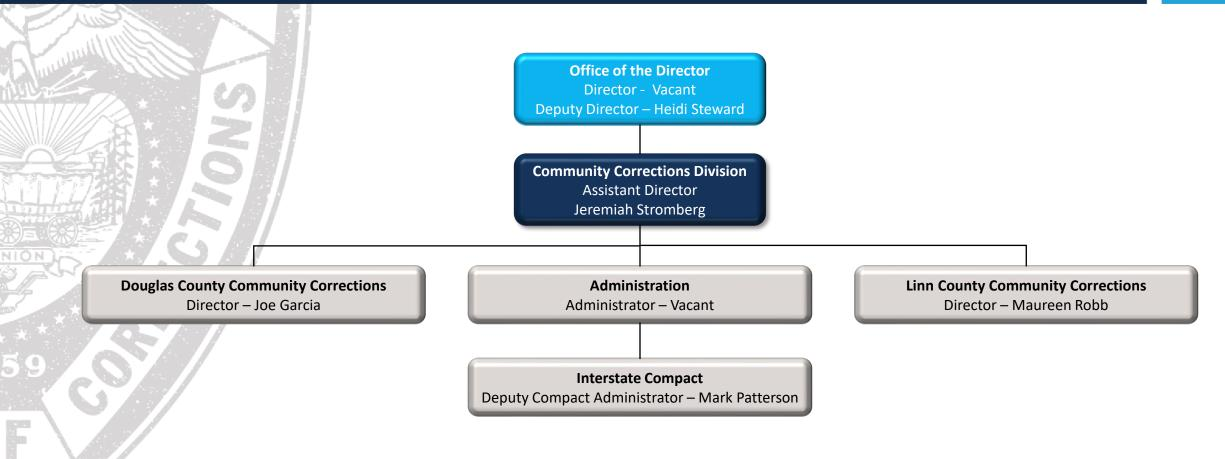
COMMUNITY CORRECTIONS

JEREMIAH STROMBERG, ASSISTANT DIRECTOR

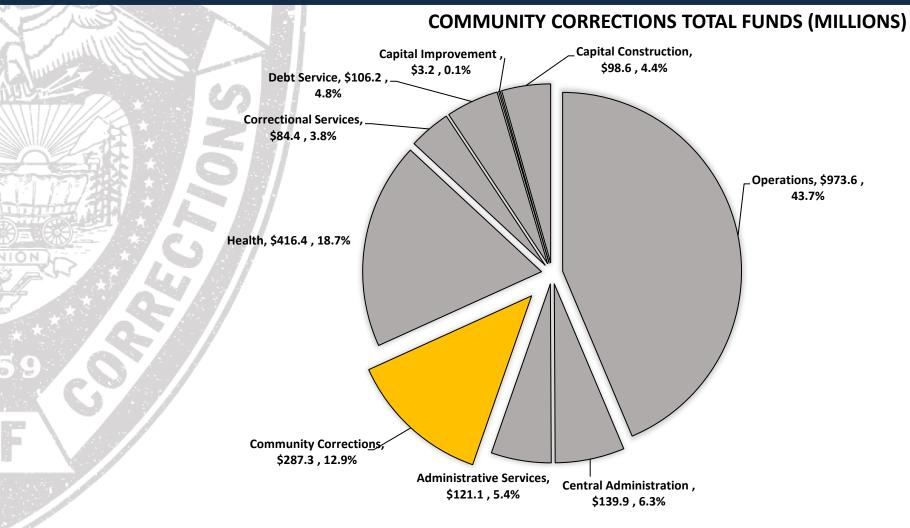
OREGON

SUPERVISION, SANCTIONS, AND SERVICES

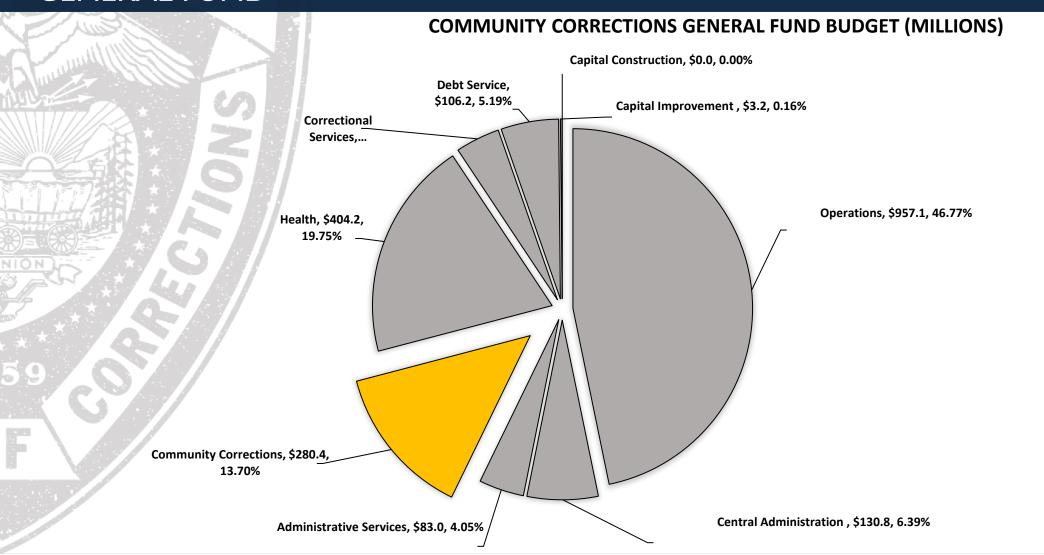
COMMUNITY CORRECTIONS DIVISION ORGANIZATION STRUCTURE



2023-25 GOVERNOR'S BUDGET TOTAL FUNDS



2023-25 GOVERNOR'S BUDGET GENERAL FUND



COMMUNITY CORRECTIONS FUNDING FORMULA




2023-2025 CAPITATED RATE

Type of case	%	Cases	2023-2025 Daily Rates	Cost per Day
Local Control	0.9%	208	175.010	36,459.85
New	7.7%	1,828	16.967	31,010.55
High	15.8%	3,755	28.680	107,683.99
Medium	27.8%	6,624	20.873	138,259.66
Low	47.8%	11,384	1.389	15,816.63
TOTAL	100.0%	23,799		\$ 329,230.68
Capitated Rate				\$ 13.834

COMMUNITY CORRECTIONS POPULATION TRENDS



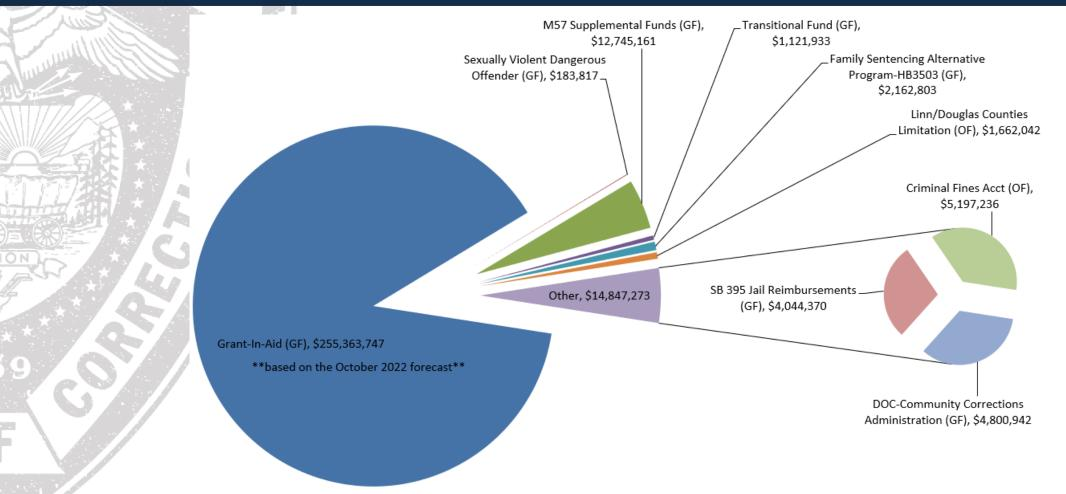
BIENNIAL BUDGET COMPARISONS



Budget	Total Forecast Caseload	Total GF Budget
21-23 LAB	26,680	\$ 277,121,294
23-25 ARB	24,153	\$ 235,986,713
23-25 GBB	26,230	\$ 255,363,747

Grant in aid only

2023-25 GOVERNOR'S BALANCED BUDGET



COUNTY GRANT ADMINISTRATION

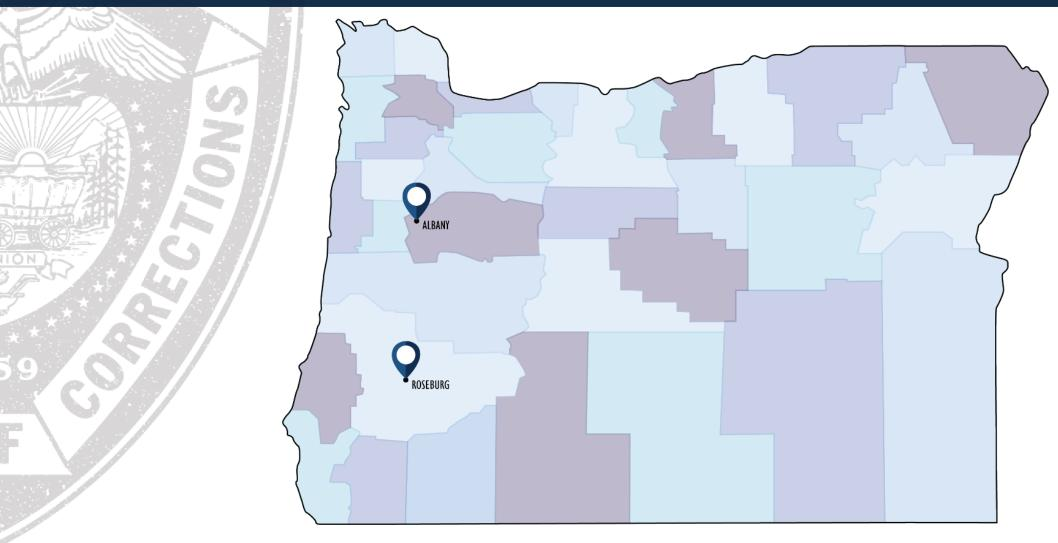
- Responsible for 21,560 adults on supervision – Local Control: 264

 - Parole/Post-Prison

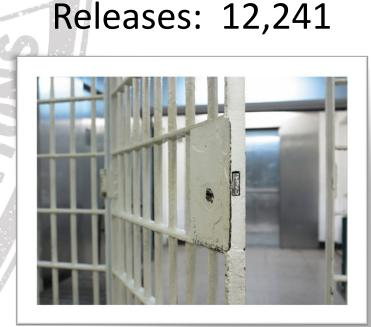
 - Supervision: 10,407 Probation: 10,546 Transitional Leave: 343
- Supervision and community-based sanctions and services are provided by counties through intergovernmental agreements



DOUGLAS AND LINN COUNTY



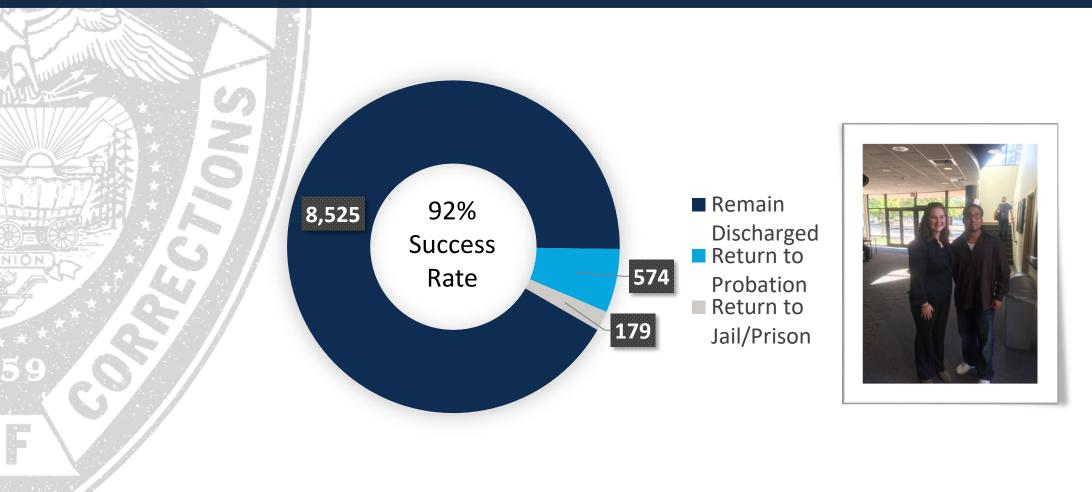
SHORT TERM TRANSITIONAL LEAVE – THE LAST 10 YEARS



91% Success Rate



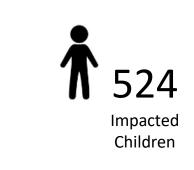
EARNED DISCHARGE – THE LAST 10 YEARS



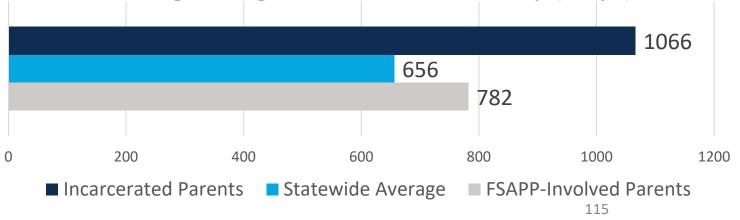
FAMILY SENTENCING ALTERNATIVE PILOT PROGRAM







Average Length of Foster Care Stay (Days)



INTERSTATE COMPACT FOR ADULT OFFENDER SUPERVISION

S

the States Supervised in Oregon for Other States Supervised in Oregon for Other States Supervised in Other States Supervised in Other States Supervised in Other States

TECHNICAL ASSISTANCE AND EVALUATION

Jail Inspections

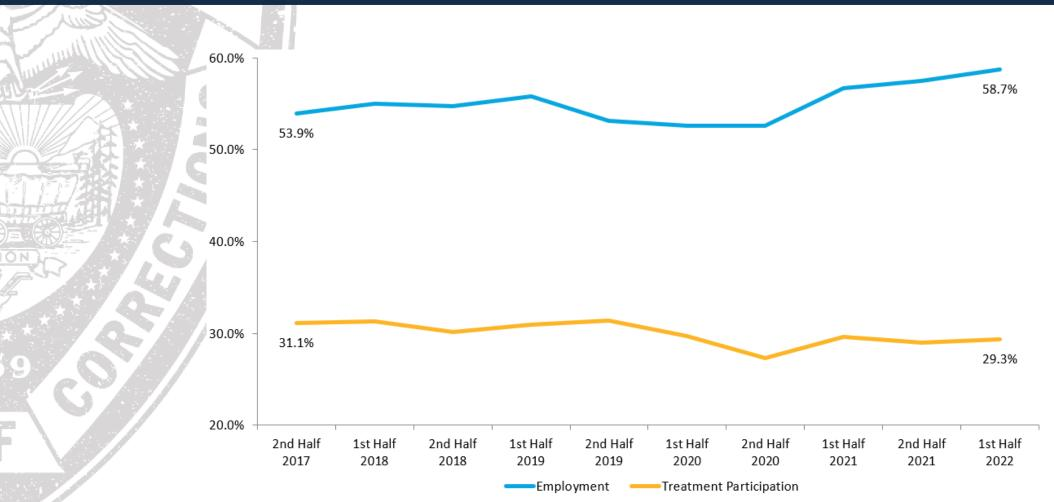
Compliance Reviews

Program Evaluations

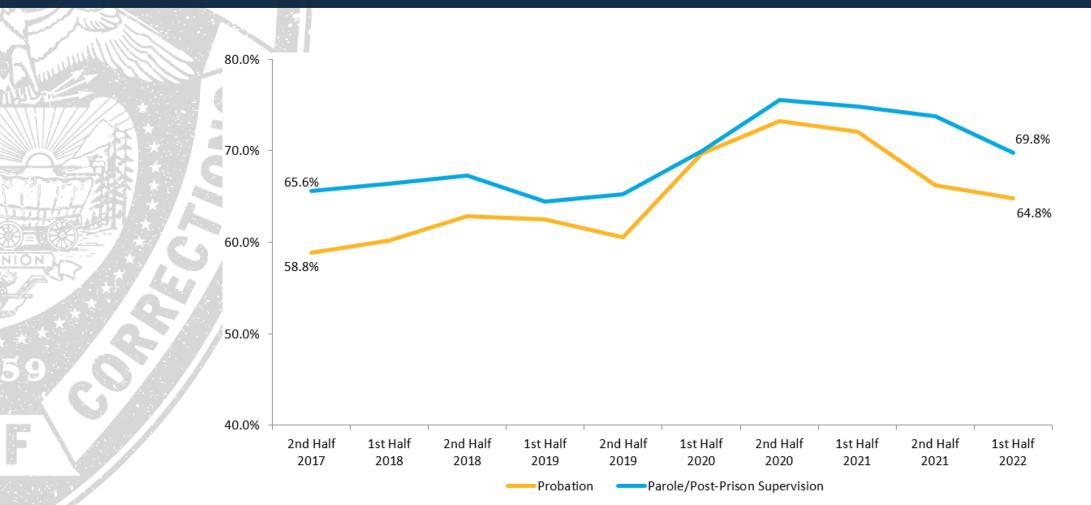
Training and Technical Assistance

PROMOTE BEHAVIOR CHANGE

TREATMENT PARTICIPATION & EMPLOYMENT

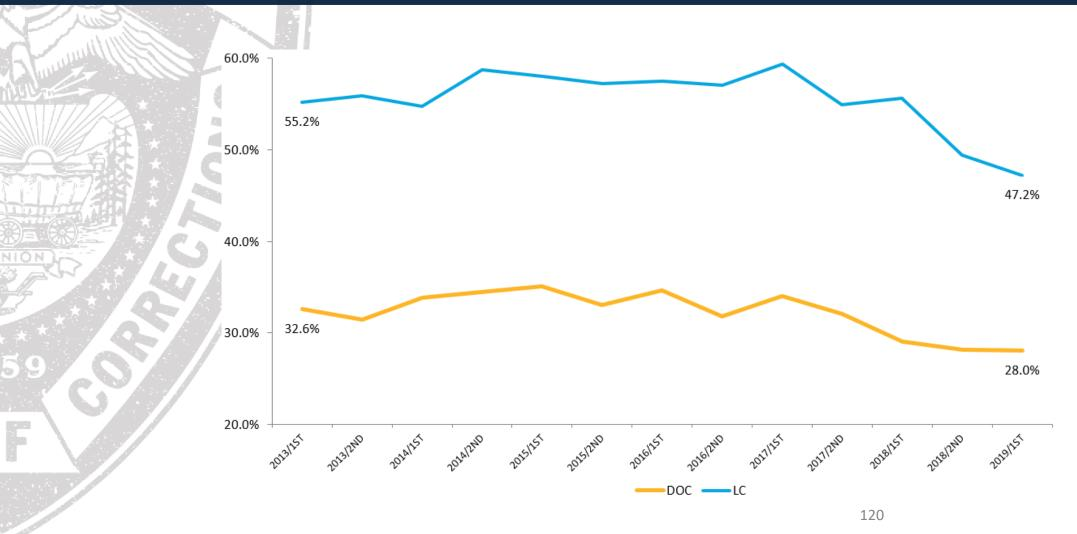


SUCCESSFUL COMPLETION OF SUPERVISION



REDUCE RECIDIVISM

3-YEAR CONVICTION RATES, LC AND DOC RELEASES



GOALS FOR THE 23-25 BIENNIUM

- Racial Disparity in Sanctioning Practices
- Increase Cultural/Gender/Trauma Informed Programs and Services
- Housing/Education/Employment Access
- Continued Quality Assurance and Improvements