Employment Trends and Difficulty Finding Workers

Senate Committee on Labor and Business February 21, 2023



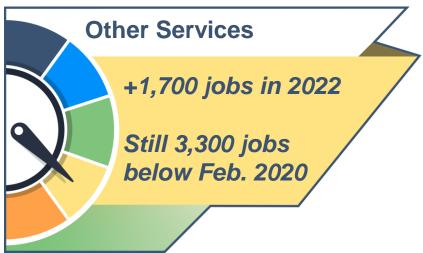
Leading and Lagging Sectors of the Economy





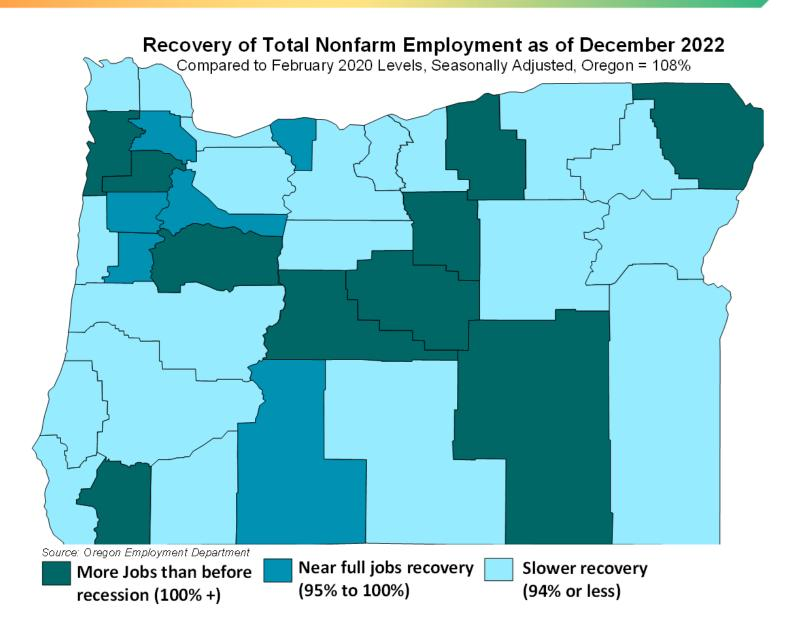








Employment Trends Differ Across the State



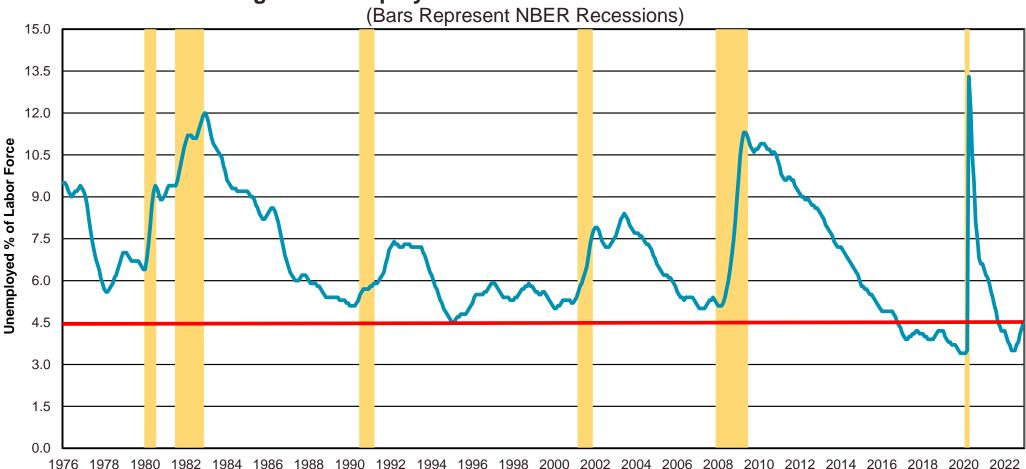
Ten counties have gained back all of the jobs lost in the pandemic recession:

- Crook
- Deschutes
- Harney
- Josephine
- Linn
- Morrow
- Tillamook
- Wallowa
- Wheeler
- Yamhill



Oregon's Unemployment Rate is Near a Record Low

Oregon's Unemployment Rate Was 4.5% in December 2022

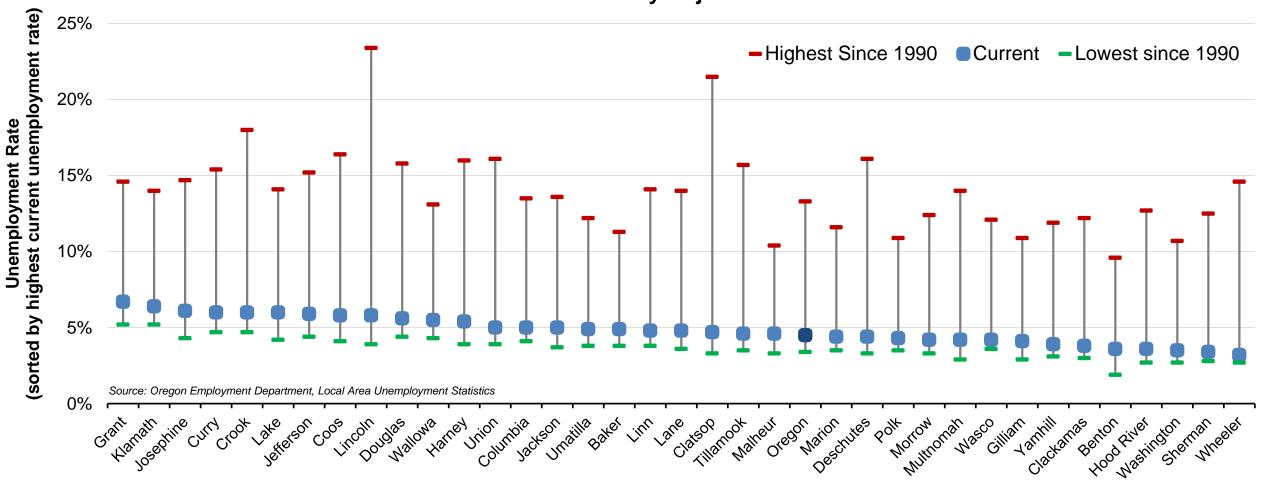


1976 1978 1980 1982 1984 1986 1988 1990 1992 1994 1996 1998 2000 2002 2004 2006 2008 2010 2012 2014 2016 2018 2020 20 Source: Oregon Employment Department and National Bureau of Economic Research



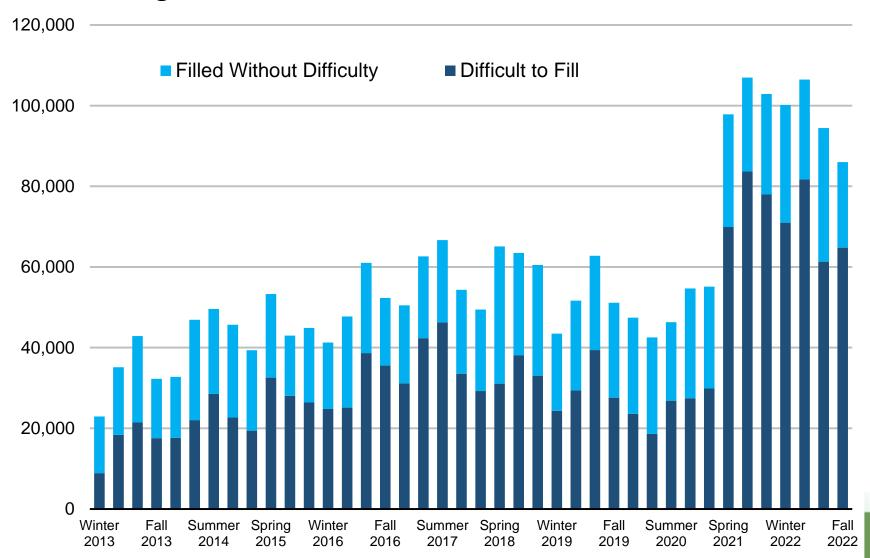
Unemployment Rates by County in December 2022

Current Rate (December 2022), Record High, and Record Low for Each County, Seasonally Adjusted



Difficulty Finding Workers

Oregon Job Vacancies Reached Record Levels in 2022



Difficulty Finding Workers

Occupations with the Most Job Vacancies Construction, Fall 2022

		Difficult to	% Difficult
Occupation	Vacancies	Fill	to Fill
Total Construction Vacancies	6,264	5,917	94%
Carpenters	1,111	1,111	100%
Roofers	894	628	70%
Heating, Air Conditioning, and Refrigeration Mechanics and Installers	660	660	100%
Construction Managers	492	492	100%
Heavy and Tractor-Trailer Truck Drivers	473	434	92%
Construction Laborers	393	393	100%

Occupations with the Most Vacancies Health Care and Social Assistance, Fall 2022

		Difficult	% Difficult
Occupation	Vacancies	to Fill	to Fill
All Health Care and Social Assistance	21,004	16,315	78%
Personal Care Aides	3,318	2,932	88%
Nursing Assistants	2,058	1,806	88%
Registered Nurses	1,423	1,246	88%
Dental Assistants	1,290	848	66%
Childcare Workers	1,202	958	80%
Medical Assistants	1,162	1,003	86%

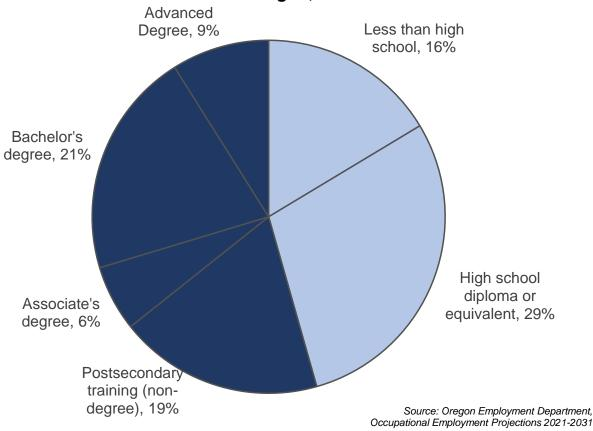
Source: Oregon Employment Department, Quarterly Job Vacancy Survey

- The construction sector typically among those with the highest share of job openings identified by employers as hard to fill.
- Private health care and social assistance typically has the most job vacancies of any sector.

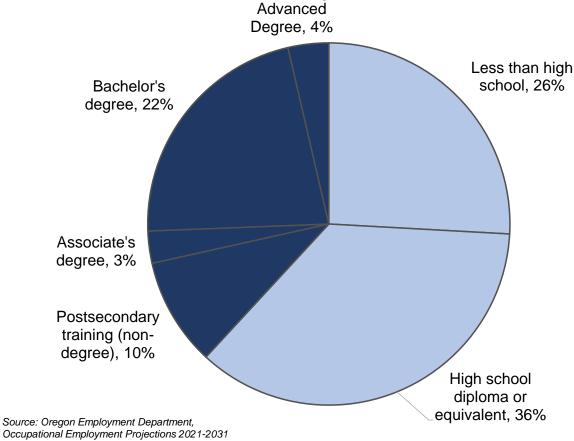


Health Care Jobs More Likely to Require Higher Education

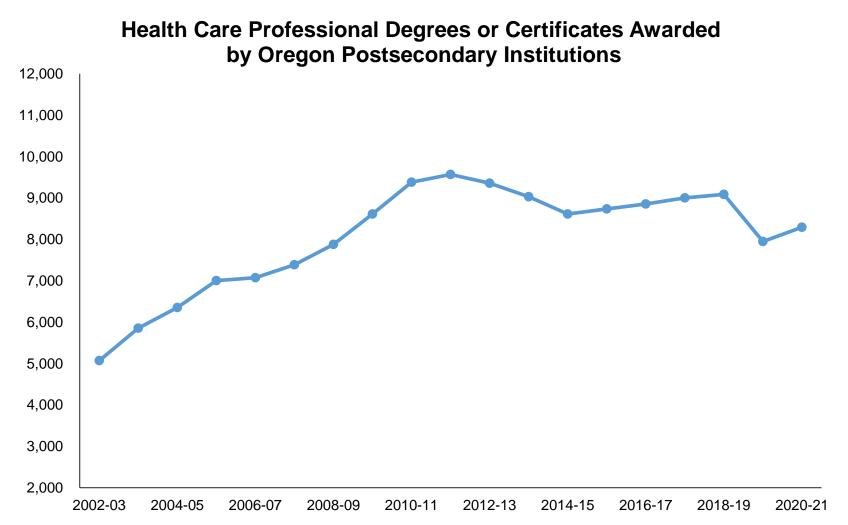
Typical Entry-Level Education Requirements for Health Care Jobs in Oregon, 2021



Typical Entry-Level Education Requirements for All Jobs in Oregon, 2021



Key Performance Measures and Outcomes for 2022



Health care and social assistance also had nearly 70,000 job holders ages 55+ in Oregon in 2021, who may be looking towards retirement over the next decade.

Source: US Department of Education, National Center for Education Statistics



Gail Krumenauer

State Employment Economist

Gail.K.Krumenauer@employ.oregon.gov

Get our latest workforce and economic research at:

QualityInfo.org

@OED_Research