SB 129

Opportunity Grant Contributions Auctioned Income Tax Credit

Senate Committee on Education LRO | 2/9/2023



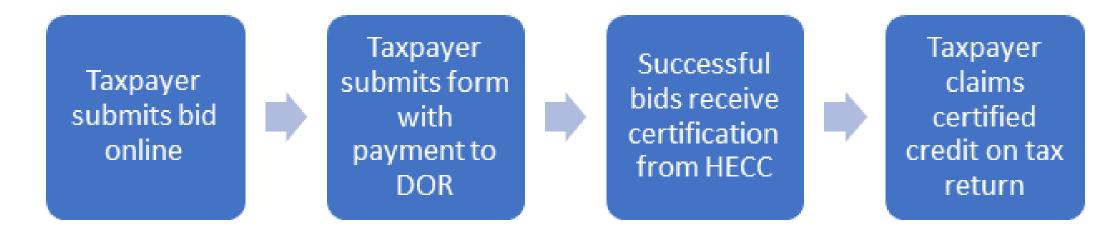
Opportunity Grant Auctioned Credit

- Oregon Opportunity Grant: Oregon's largest state-funded need-based grant program for college students https://www.oregon.gov/highered/research/Pages/state-financial-aid-data.aspx
- *Purpose of Credit*: Establish an additional funding source for Opportunity Grant program, resulting in net increase in funding
 - Secondary purpose: work around SALT limitations
- Taxpayers purchase tax credits sold at auction held by Department of Revenue
- Proceeds of tax credit auction deposited into Opportunity Grant Fund
- Tax credits sold in \$500 increments, minimum auction bid price of \$450 (90% of credit face value)
- Maximum \$14 million in credits sold at auction per fiscal year



Opportunity Grant Auctioned Credit

Tax Credit Auction Process

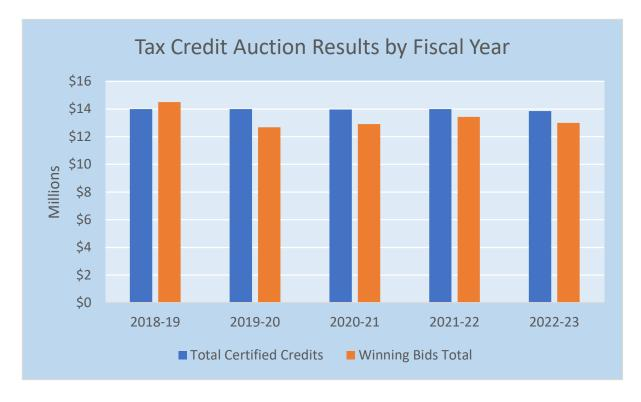




Auction Results

Opportunity Grant Tax Credit Auction Results, by Fiscal Year (\$'s in Millions)									
		Auctions Post IRS Rule Modification							
	2018-19	2019-20	2020-21	2021-22	2022-23				
Total Certified Credits	\$14.0	\$14.0	\$14.0	\$14.0	\$13.8				
Winning Bids Total	\$14.6	\$12.7	\$13.0	\$13.5	\$13.1				
Admin. Costs	\$0.1	\$0.1	\$0.1	\$0.1	\$0.1				
Net Auction Proceeds	\$14.5	\$12.7	\$12.9	\$13.4	\$13.0				
Proceeds per \$ of Credit Cert.	\$1.04	<i>\$0.91</i>	\$0.92	\$0.96	<i>\$0.94</i>				

- December auction did not sell full \$14M in credits available for FY 2022-23
- \$154,500 credits remaining to be auctioned by Department of Revenue Feb. 13th through the 15th



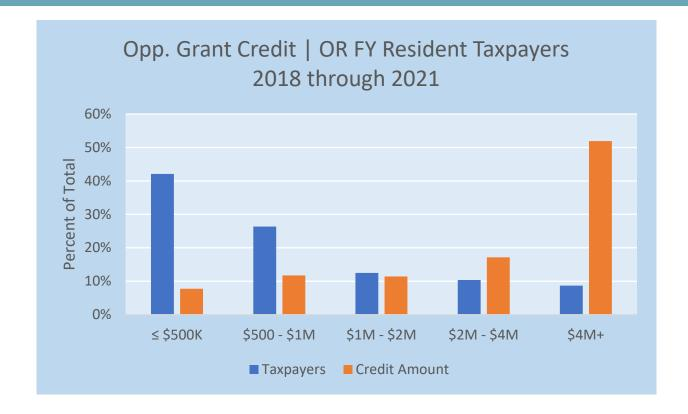




Taxpayers Claiming the Credit


Opp. Grant OR FY Resident Personal Inc. Taxpayers TYs 2018 - 2021									
	Тахра	yers	Credit Amount						
AGI		Pct. of	\$'s in	Pct. of	Avg.				
	Number	Total	Millions	Total	Claimed				
≤ \$500K	276	42%	\$4.0	8%	\$14,458				
\$500 - \$1M	173	26%	\$6.0	12%	\$34,856				
\$1M - \$2M	82	13%	\$5.9	11%	\$71,350				
\$2M - \$4M	68	10%	\$8.8	17%	\$129,568				
\$4M+	57	9%	\$26.6	52%	\$467,203				
Total	656	100%	\$51.3	100%	\$78,220				

Note: Includes preliminary tax year 2021 data





Legislative Revenue Office https://www.oregonlegislature.gov/lro 503-986-1266



LEGISLATIVE REVENUE OFFICE

