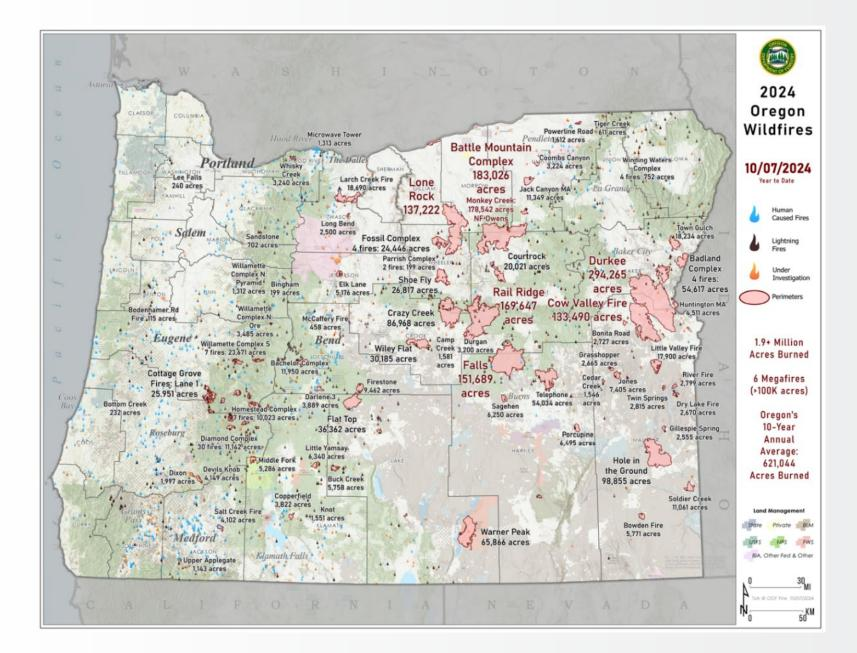
# **2024 Wildfire Season**

**Presentation to the Joint Interim Subcommittee on Public Safety** 

Kyle Williams, ODF Deputy Director of Fire Operations James Short, ODF Chief Financial Officer







#### Statewide Fires Map

#### **11 FEMA FMAGs**:

Darlene 3, Larch Creek, Lone Rock, Falls, Battle Mountain Complex, Durkee, MM 132, Elk Lane, Lee Falls, Copperfield, Rail Ridge

### **ODF Fire Statistics**

*Oct. 28, 2024* 

2024 Year To Date		
	Fires	Acres
Lightning	238	212,915
Human (and UI)	767	93,101
Total	1,005	306,016
10-Year Average (2014-2023 Year To Date)		
Lightning	234	42,096
Human	762	68,793
Total	996	110,889



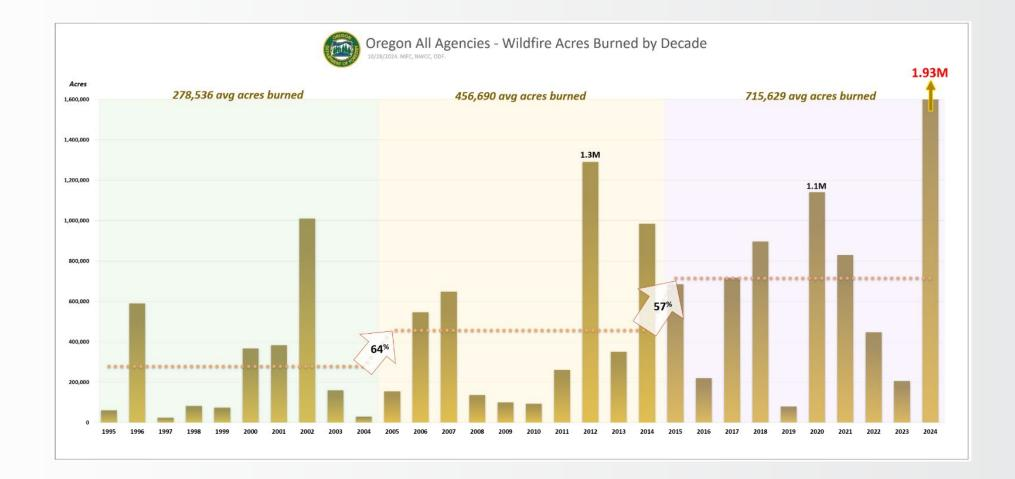
#### **94%**

fires kept at 10 acres or less to date in 2024

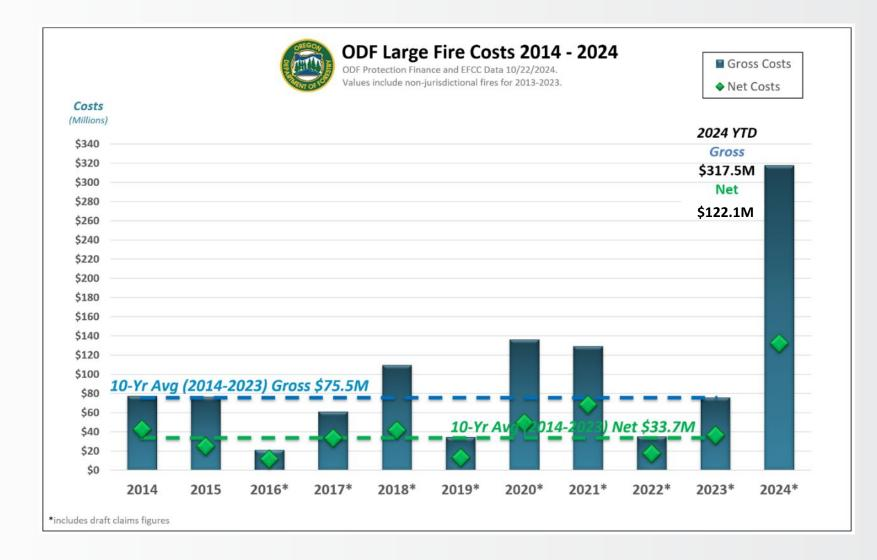
2024 vs 2023 YTD: 306,016 vs 17,398 acres **17x greater than 2023** 

2024 vs 10-year average YTD: 306,016 vs 110,889 acres **3x greater than 10-year average** 













## **E-Board Request**

- **\$82.1 million** of General Fund for remainder of state's portion of net large fire costs
- **\$17 million** of Other Funds limitation to continue processing 2024 fire season payments

# **Questions?**

