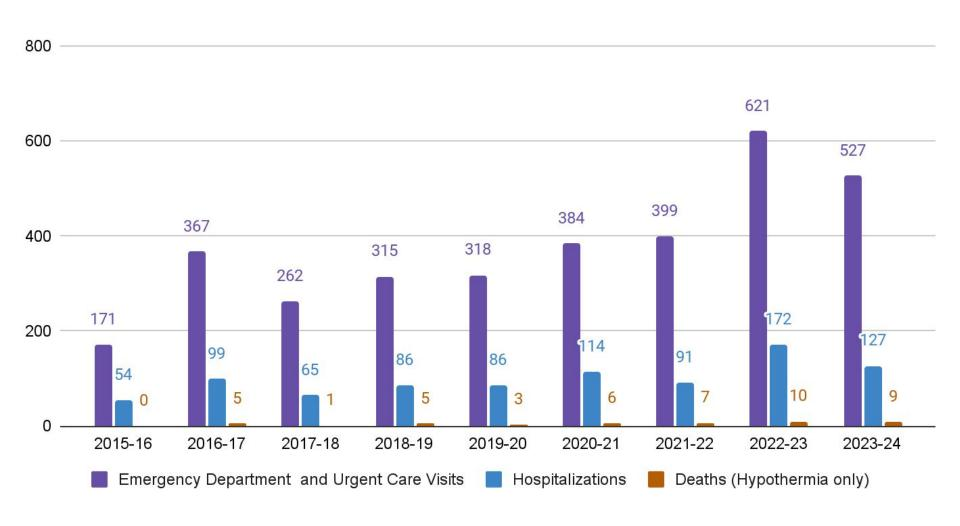


Multnomah County // Hypothermia Risk

Cold Related Illness by year



January Shelter operation - Multnomah County

// By the Numbers

12 - Number of Total Shelters Opened (Peak)

3,586 Total Shifts

7,650 - Number of Meals Served

404 - Rides Coordinated by the County

1060 - Resource Requests Completed

1,356 - Shelter Capacity (Peak)

144 - Hotel Rooms Occupied

260 - Pallets of Supplies

50% Increase

211% Increase

163% Increase

157% Increase

203% Increase

Record

Record

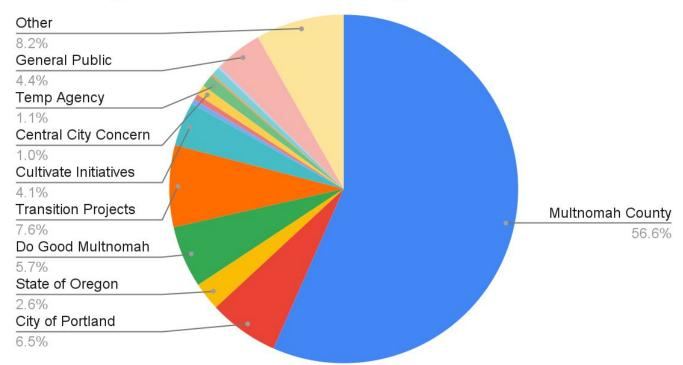
Record



Multnomah County // Staffing Shifts

3,586 Shelter / Shelter Support shifts completed by 1,274
people (EOC, shelter staff, logistics roles, and transportation
unit)



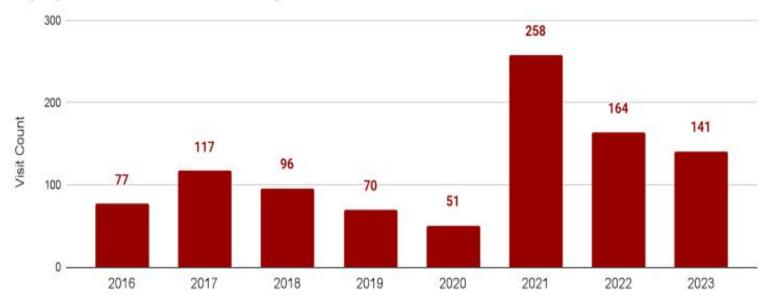


Multnomah County // Shelter Program - Summer

Heat Related Illness Visits

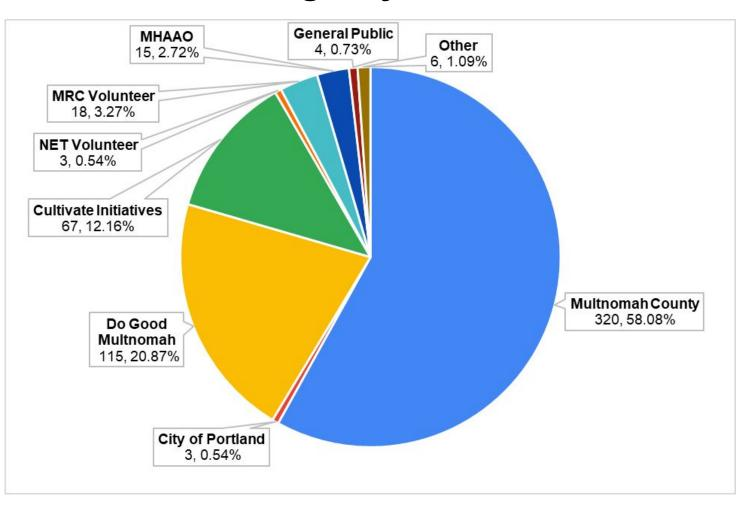
Heat-Related Illness Visits

May-September 2016-2023, Multnomah County, ESSENCE



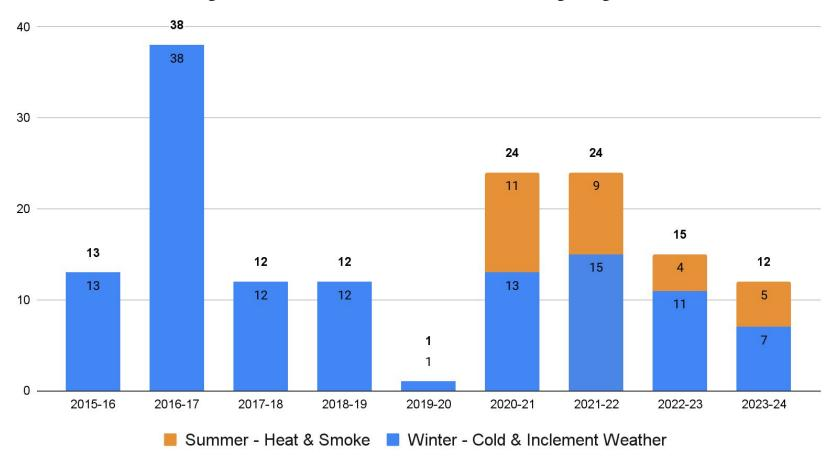
Multnomah County // Shelter Program

Shifts During July 2024 Activation

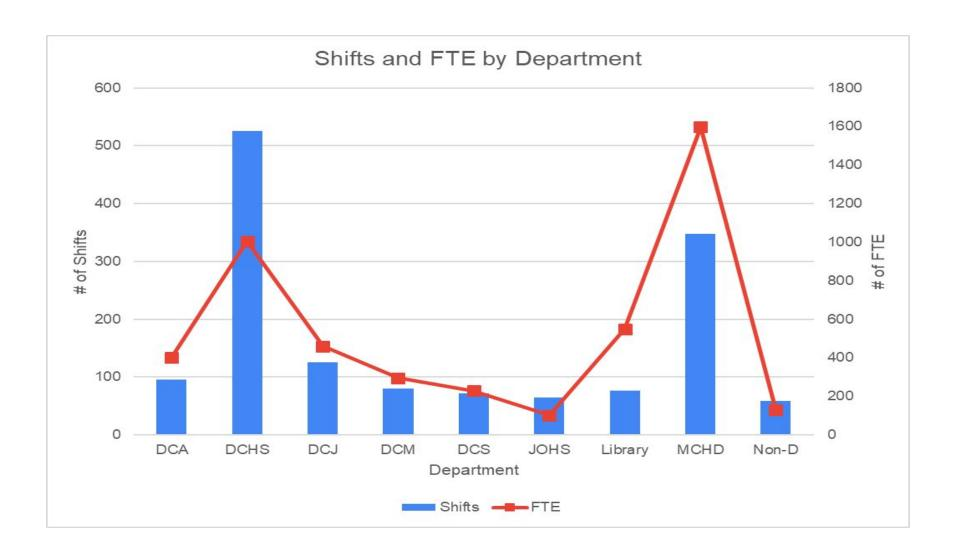


Disaster Resource Center Days by year

DRC Days in Multnomah County by Season



Multnomah County // Staffing Allocation by Department for Shelter Operation



Three Types of Volunteers

- Trained volunteers who are part of a specific group or team such as medical reserve corps or Net
- Community volunteers who sign up for an event and receive Just-In-Time instruction
 - CA Disaster Service Worker
 - Disaster service worker volunteer includes public employees, performing disaster work outside their regular employment without pay, and also includes any unregistered person impressed into service during a state of war emergency, a state of emergency, or a local emergency by a person having authority to command the aid of citizens in the execution of his or her duties
- Other Governmental Employees-
 - We have a numerous government and special taxing districts we would need to leverage to support activities after a catastrophic event.





Multnomah County // Shelter Program

Thank You



