

# HB 2093: State Financial Aid Redesign

BEN CANNON, EXECUTIVE DIRECTOR, HECC JUAN BAEZ-AREVALO, DIRECTOR, OSAC

MARCH 25, 2021

## HB 2093: Redesigning Student Financial Aid Programs- Background

	Oregon Opportunity Grant (OOG)	Oregon Promise Grant (OPG)
2019-21 Budget	\$164 M	\$40 M
Students served (2019-20)	32,527	11,625
Eligibility*	Oregon residents Traditional and adult-age students Lowest-income students only Community colleges, public/private universities	Oregon residents Recent high school/GED graduates only Few/no income restrictions Community colleges only
Maximum Award (2021-22 full-time student)	\$2,778 (comm. colleges) \$3,600 (public/private universities)	\$3,981**
Award design	Flat award amount Prorated based on partial/full-time attendance	"Last dollar" award (calculated to cover most tuition costs after other state/federal aid is taken into account) Prorated based on partial/full-time attendance

\*This represents a partial list of eligibility criteria. For complete program details, see <u>www.oregonstudentaid.gov</u> \*\*After the required \$50/term co-pay is subtracted.



# HB 2093: Redesigning Student Financial Aid Programs – problem statement

- In 2008, the Oregon Opportunity Grant covered 81% of tuition and fees at colleges and 53% at public universities. Today it covers 53% and 48%, respectively.
- The OOG serves fewer than 40% of low-income, Pell-eligible students.
- Low and middle-income students continue to face enormous affordability barriers.
- The Oregon Promise Grant sends a significant share of resources to individuals without need.
- Awards are restricted to degree-granting programs, and lack adult friendly features.
- Award structures are not simple and predictable enough.



## HB 2093: Redesigning Student Financial Aid Programs Proposed Solution

EQUITY:	Provide the most resources to those that need them the most	
SCALABILITY:	Have award amounts gradually increase/decrease by income, not jump sharply from bracket to bracket	
CREDENTIAL SUPPORT:	Create a structure that helps working adults pursue short-term credentials or gain new skills	
DEDICATED RESOURCES:	Protect pipeline students from the impact of adult learners returning to schools during economic downturns	
FLEXIBILITY:	Eliminate barriers that prevent pipeline and adult students from qualifying for state financial funds	
SUSTAINED SUPPORT:	Make benefit eligibility windows four years, regardless of prior credits	



# **OPG: Student Eligibility Requirements**



## Earn High School Degree or Equivalent

Graduate from an Oregon high school with a 2.5+ GPA
Or pass the GED<sup>®</sup> test



## Enroll in Community College

Attend college within 6 months of your HS/GED<sup>®</sup> graduation
And enroll in at least 6 college credits



## **OPG: Awarding System**

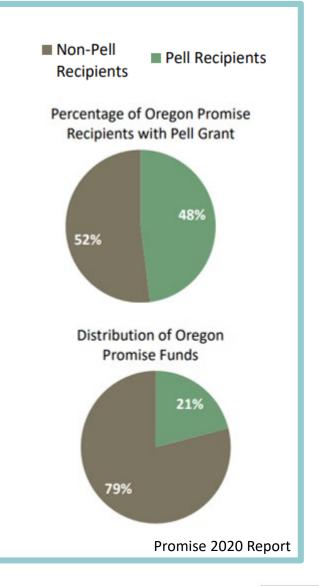
#### Grant funds distributed after other federal and state aid

The award amount depends on student's <u>remaining</u> financial need to cover the average cost of tuition

- If a student's tuition is covered in-full by other public grants, the student receives the minimum award (\$850).
- When combined with the OOG, Promise students from the lowestincome families receive a total of \$3,628 from these two State grants.
- Meanwhile, Promise students from middle and higher-income families receive \$3,855.

\*All award numbers above are after co-pay.

More than 50% of recipients are low income, but nearly 80% of the program dollars go to higher income students.





Source: HECC-R&D, December 2020, "Senate Bill 81 (2015): The Oregon Promise – Report from Year 5" https://www.oregon.gov/highered/research/Documents/Reports/HECC-report-341.522-Oregon-Promise-2020.pdf

## Improving the Equity Impacts of the Oregon Promise

Striving to serve the students with the highest need

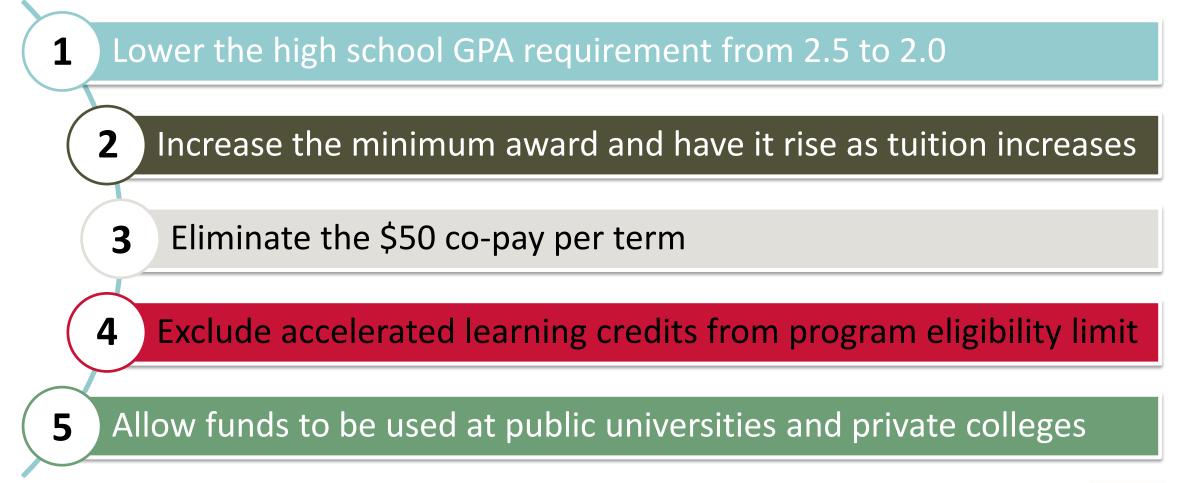
### Oregon Promise helps recent HS and GED<sup>®</sup> graduates pay their college tuition A number of barriers prevent the program from advancing equity:

- 1. Low-income students may have personal life stressors that affect their high school grades; the current GPA requirement prevents them from advancing their education and future
- 2. The co-pay creates an unnecessary financial burden on already low-income students
- 3. The inclusion of accelerated learning credits in the program's 90-credit limit disadvantages students with high school academic success
- 4. Students have a limited choice in colleges and must go through the transfer process if they want to pursue a bachelor's degree
- 5. The current minimum award structure puts a cap on how much low-income students receive and disproportionally benefits middle-to-high income students



# Improving the Equity Impacts of the Oregon Promise

Recommended steps to increasing student access, equity, and success





# Cost Estimates for Oregon Promise Program Structure

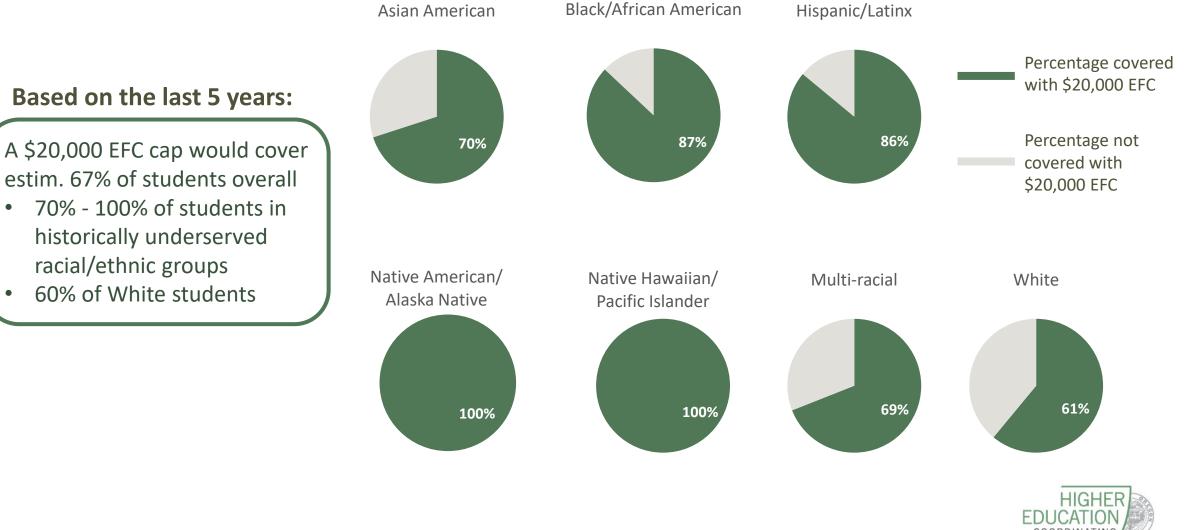
	No changes, no Expected Family Contribution (EFC) limit	With changes, no EFC limit	With changes, estimated 20,000 EFC limit
2021-22	\$17,032,184	n/a	n/a
2022-23	\$20,088,853	+\$24,484,500	+\$3,561,000
Biennium Total	\$37,121,036	\$61,605,537	\$40,682,037
Total Compared to GRB/CSL at \$42.2M	-\$5,078,964	+\$19,405,537	-\$1,517,963

Adjusted gross income (AGI) for families of students with an EFC around \$20,000

\$43,904 10 <sup>th</sup> Percentile	Median	90 <sup>th</sup> Percentile \$189,711
(min) \$91,436	\$112,753	(max) \$156,248



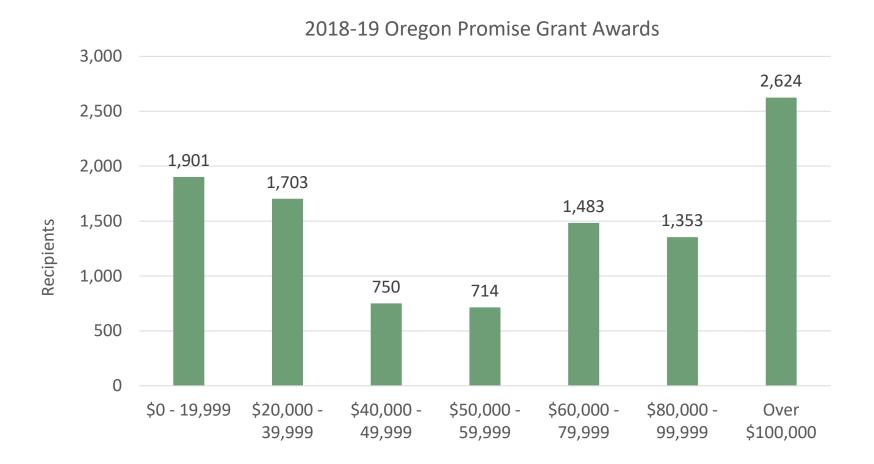
# We estimate a \$20,000 EFC cap would cover about 2/3 of students, and benefits would be greatest for students in historically underserved groups







## Inequitable Award Structure – Oregon Promise



# of Recipients

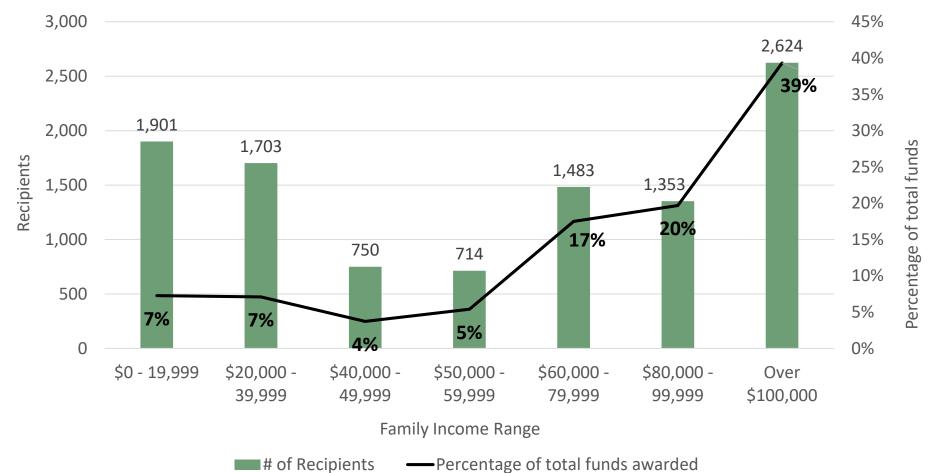
Family Income Range



Analysis of OSAC data

## Inequitable Award Structure – Oregon Promise

2018-19 Oregon Promise Grant Awards





Analysis of OSAC data