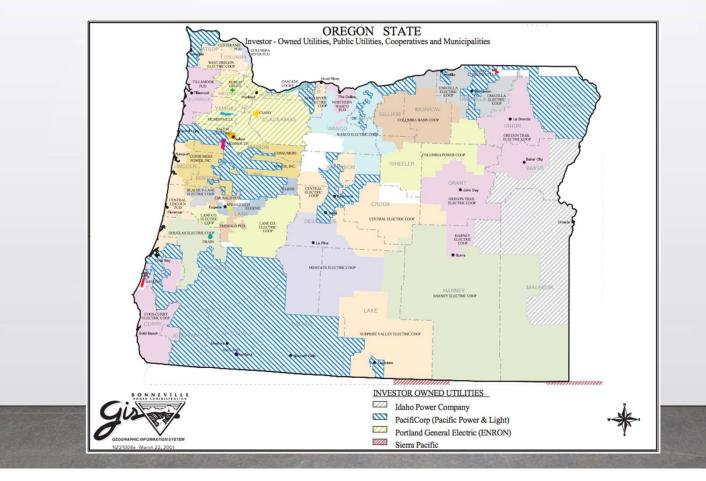


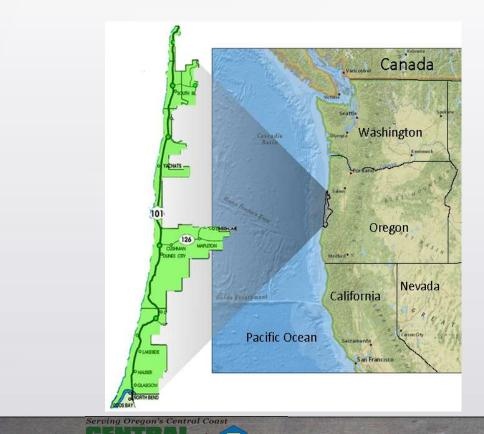
### Central Lincoln

#### **Resiliency & Reliability**

### Central Lincoln Service Territory in Oregon




#### Central Lincoln



- Formed in 1940
- Serving ~40,000 customers
- 120 miles of Oregon coastline
- 700 square miles
- 6 PUD's in Oregon
- Parts(s) of 4 Oregon Counties
- 4<sup>th</sup> largest Oregon electric utility
- 270 MW (winter) Peak Load
- 130 employees

## Storm Hardening-Reliability

- Winter Storms
- 120MPH Winds
- Salt Fog –Tracking
- Redundancy: Substations, Transmission, Distribution
- System Hardened Substations




### Northern Operations Center





### A River Runs Through It...

 What's wrong with this picture?





### SS139-Arcadia




## Resiliency-Earthquakes

- Bolting down Substation Transformers
- Transformer Base Isolation
- Flexible Bus Conductors
- IEEE 693-2018 & IEEE 1527-2006
- Silicon Polymer vs Ceramic Insulators

#### 

### Flexible Bus






# Resiliancy – Wildfire prepardness

- #1 Vegetation Management Program
- Wild Fire Protection Relay Settings
- Ductile Iron-Steel Poles
- Vegetation Barrier-Substations + Communication Sites
- S&C Trip Saver 2's
- Expulsion vs. Non-Expulsion Fuse Cutouts

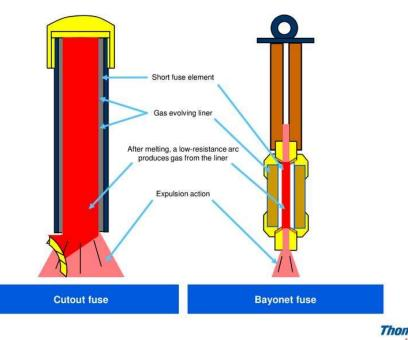


### Expulsion vs. Non Expulsion



### Current Limiting Fuses –E.L.F.







© Thomas & Betts Corporation February 12, 2018 | Slide 14 Thomas Betts

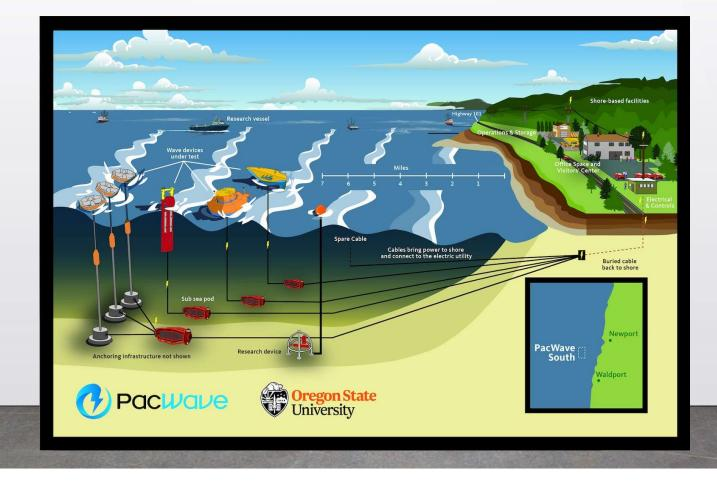


### Seismic Sensors



#### 

#### Renewable Energy





#### sgamache@cencoast.com

