Eastern Oregon University Portland State University Oregon Institute of Technology **Oregon State University** Southern Oregon University University of Oregon **Western Oregon University**











Joint Ways and Means Subcommittee on Capital Construction

April 23, 2021





Presenters



Mason Wichmann

ASOIT President
Oregon Institute of Technology

Kevin Reynolds

Vice President of Finance and Administration Portland State University

Peter Maille

Economics Professor and Faculty Senate Chair Eastern Oregon University



Strategic Capital Development Plan For Oregon Public Universities
















State Agencies 29.2M GSF Owned and Leased

Higher Education 28.8M GSF Owned and Leased Judicial/Legislative 450K GSF Owned and Leased





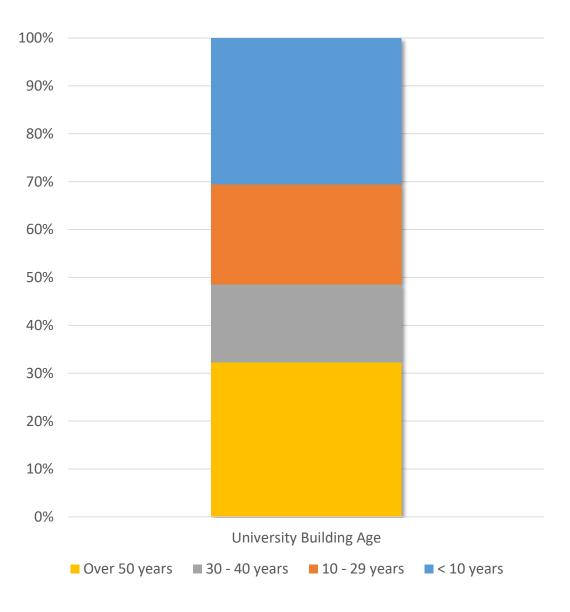




Age of Buildings

Nearly 50% of Public University Buildings are over 30 years old

Average Age of buildings is 34 years



SCDP Recommendation



Invest in Maintenance and Renewal

CI&R

1.5% of CRV Annually (\$335.3M Biennially)

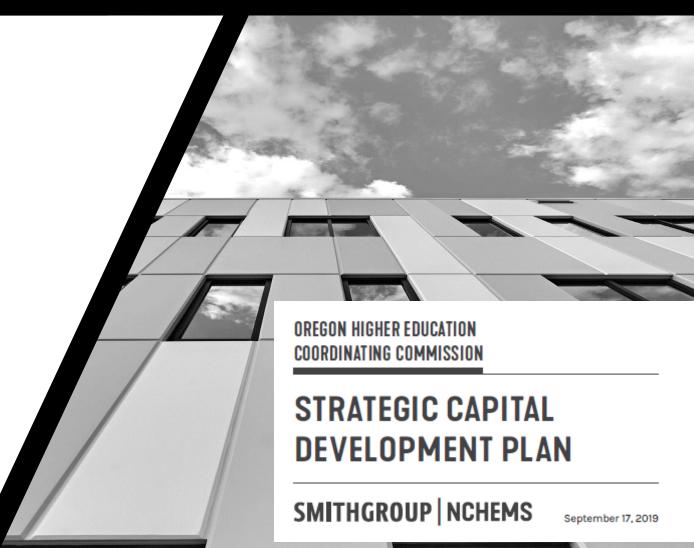


Renewal

2.5% of CRV Annually (\$592.2M Biennially)



\$947.5M Biennially



					О	
Institition	Rank (points)	Project	XI-Q	XI-G	Institutional Funds	Total Project Cost
WOU*	91	Student Success Center	21,340,000	-	660,000	22,000,000
OSU-CC*	84	Student Success Center	8,800,000	5,000,000	5,000,000	17,900,000
SOU*	N/A	Cascade Hall Demolition	-	-	3,500,000	3,500,000
All	N/A	Capital Improvement and Renewal	80,000,000	-	-	80,000,000
PSU	99	The Gateway Center Reuse and Extension	45,000,000	5,000,000	5,000,000	55,000,000
OSU	98	Cordley Hall Renovation Phase II	61,000,000	25,000,000	57,000,000	143,000,000
EOU	95	Inlow Hall Renovation Phase II	17,700,200	564,900	564,900	18,830,000
UO	94	Heritage Renovation Project	52,650,000	5,850,000	5,850,000	64,350,000
EOU	90	Loso Hall Renovation Phase II	27,006,000	862,000	862,000	28,730,000
SOU	89	Music Hall Renovation	13,650,000	-	450,000	14,100,000
WOU	87	Health Sciences Remodel	49,500,000	742,500	742,500	50,985,000
sou 	84	Britt Hall - Phase 2 DM	4,700,000		50,000	4,750,000
WOU	80	New P.E. Remodel	19,400,000	300,000	300,000	20,000,000
OSU	76	Collaborative Innovation Complex		50,000,000	50,000,000	100,000,000
OIT	73	Learning Resource Center Rehabilitation	19,035,000	607,500	607,500	20,250,000
OSU	35	Phase 2 Remediation & Campus Infra.	15,830,000	835,000	835,000	17,500,000
OIT	22	Campus infrastructure	18,000,000		-	18,000,000
		TOTALS	453,611,200	94,761,900	131,421,900	678,895,000

ij

^{*} Holdover project from 2019-21 biennium not included in ARB. SOU's Cascade Hall demolition is ineligible for bonding.



\$80 Million for
Capital Improvement
& Renewal
(CI&R)



CI&R funds capital improvement and renewals, compliance with building codes, safety and security improvements, accessibility improvements, and academic space modernization.



This funding provides universities the opportunity to upgrade building systems and reduce operational costs, reduce a building's environmental footprint, and reduce the significant backlog of deferred maintenance.



Benefits of Investing in Capital at Public Universities





ij.

\mathbf{o}

220,544,400 \$113,000,000 \$ 776,352,300

										L	SO Oregon	बस	
y	Project	 XI-Q	 XI-G	Lottery or	General Funds	Total	State Funds	Insti	tutional Funds		XI-F	Tota	al Project Cost
	Student Success Center	\$ 21,340,000				\$	21,340,000	\$	660,000			\$	22,000,000
	Student Success Center	\$ 8,800,000	\$ 5,000,000			\$	13,800,000	\$	5,000,000			\$	18,800,000
	Cascade Hall Demolition			\$	3,500,000	\$	3,500,000					\$	3,500,000
	Capital Improvement and												
	Renewal	\$ 80,000,000	\$ -	\$	-	\$	80,000,000	\$	-	\$		\$	80,000,000
	The Gateway Center Reuse												
	and Extension	\$ 45,000,000	\$ 5,000,000			\$	50,000,000	\$	5,000,000	\$	18,000,000	\$	73,000,000
	Cordley Hall Renovation											i	
	Phase II	\$ 61,000,000	\$ 25,000,000			\$	86,000,000	\$	57,000,000			\$	143,000,000
	Inlow Hall Renovation Phase												
	II	\$ 17,700,000	\$ 564,900			\$	18,264,900	\$	564,900			\$	18,829,800
	Heritage Renovation Project	\$ 52,650,000	\$ 5,850,000			\$	58,500,000	\$	5,850,000			\$	64,350,000
	Loso Hall Renovation Phase												
	II	\$ 27,006,000	\$ 862,000			\$	27,868,000	\$	862,000			\$	28,730,000
	Music Hall Renovation	\$ 13,650,000	\$ -			\$	13,650,000					\$	13,650,000
	Health Sciences Remodel	\$ 49,500,000	\$ 742,500			\$	50,242,500					\$	50,242,500
	Learning Resource Center											i	
	Rehabilitation	\$ 19,035,000	\$ 607,500			\$	19,642,500	\$	607,500			\$	20,250,000
	New Residence Hall Facility									\$	55,000,000	\$	55,000,000
	Reser Stadium West												
	Grandstands							\$	145,000,000	\$	40,000,000	\$	185,000,000

442,807,900

3,500,000 \$

University Capital Projects

\$395,681,000 \$43,626,900 \$

University Project

Subtotals

WOU*

SOU*

ΑII

PSU

OSU

EOU

UO

EOU SOU

WOU

OIT

OIT

OSU

OSU-CC*







Eastern Oregon University
Portland State University
Oregon Institute of Technology
Oregon State University
Southern Oregon University
University of Oregon
Western Oregon University





Thank You



Questions?

Dana Richardson, Executive Director

Oregon Council of Presidents

richardsond@wou.edu



Oregon TECH