

Presentation to the 2021 Joint Ways and Means Subcommittee on Human Services

# VOCATIONAL REHABILIATION

Keith Ozols, Director, Vocational Rehabilitation Program Fariborz Pakseresht, Director, ODHS

April 8, 2021

#### **Presentation Outline**

#### Today

- Celebrating significant milestones!
- Empowering and working with Oregonians with disabilities
  - What is VR?
  - Mission and Vision
  - Who We Serve
- Developing pathways to achieve well-being of clients
  - Equity, inclusion and resiliency efforts
  - Partners with the communities we serve
- Serving Oregonians with disabilities through four program areas
  - VR Core Services
  - Employer Services
  - VR Youth Services
  - VR Supported Employment
- Where We are Now
- Where We are Going

#### Celebrating a VR Legacy!

Vocational Rehabilitation (VR) expands inclusion and equity, building community well-being by working alongside those with disabilities.







2020 marked the 100th anniversary of the first federally funded VR program. 2020 marked the 30th anniversary of the The Americans with Disabilities Act.

2020 marked the 30th anniversary of The Oregon Youth Transition Program.

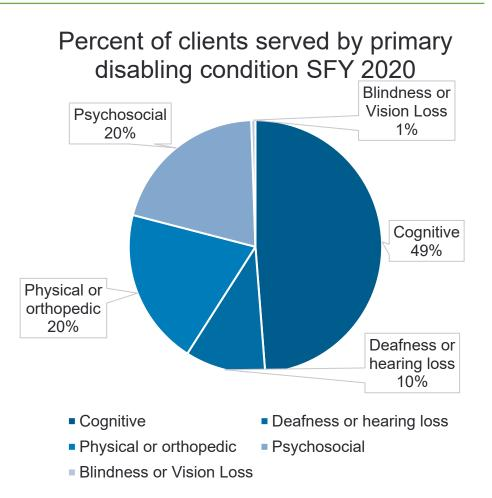
#### What is Vocational Rehabilitation (VR)?

- Our Mission: Assist Oregonians with disabilities to achieve, maintain and advance in employment and independence.
- Our Vision: Every Oregonian with a disability who desires to work is given the means and opportunity.
- **VR** is a federal-state program that helps people who have physical or mental disability get or keep a job.
- VR is committed to helping clients achieve competitive integrated employment.
- VR staff provide a variety or supports to ensure successful outcomes for clients.
- Funds are supplied jointly by the federal and state governments with an 80/20 match.

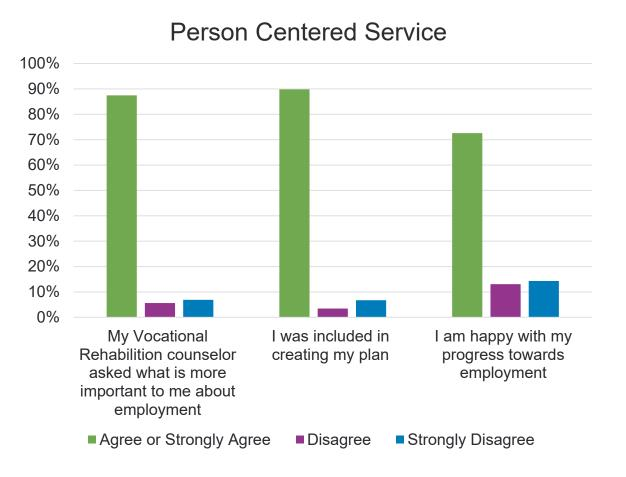


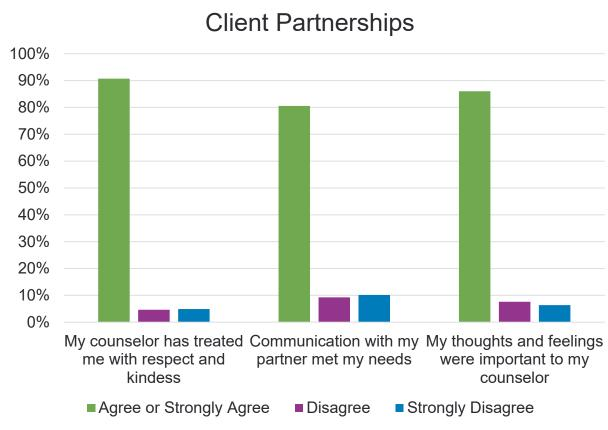
#### Who We Serve





#### **Consumer Feedback**







# Developing pathways to achieve the well-being of clients

- 1. Equity, Inclusion and Resiliency Efforts
- 2. Partners with the Communities we serve

#### **Promoting Equity, Diversity and Inclusion**

The compounding impact of systemic racism and discriminatory behaviors presents additional barriers for people with disabilities

- We serve clients and employers with a dual customer model:
  - Help clients reach employment
  - Educate and support employers
- Provides clients better access when seeking services at WorkSource centers
- VR works with Tribal Nations to provide culturally responsive services
- VR is engaging in conversations with communities of color, who have traditionally been underserved




#### VR Partners in the communities we serve

Community partners differ depending on needs, participating businesses, and client interests.

#### Partners include:

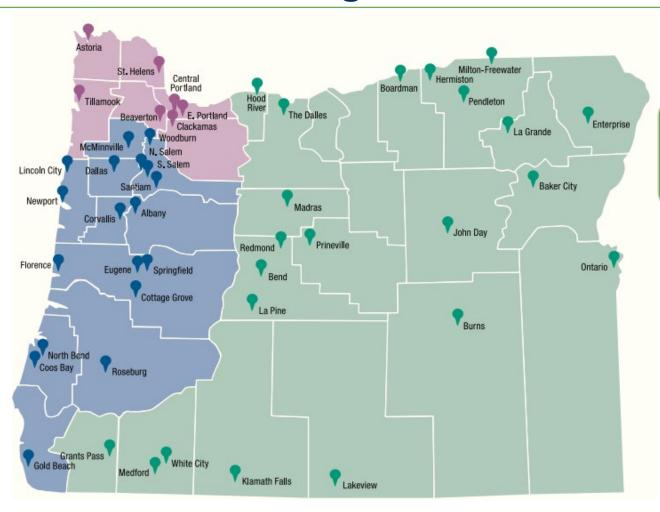
- Private Businesses
- Non-profits
- Community Based Organizations
- Tribal Nations
- WorkSource Oregon
- Independent Living Center
- Local Workforce Development Boards
- Job Placement Contractors
- Job Coaches



#### We serve all 36 counties in Oregon

Region 1: includes ODHS Districts 1, 2, 15, 16

Region 2: includes ODHS Districts 3, 4, 5, 6, 7



Region 3: Includes ODHS Districts 8, 9, 10, 11, 12, 13, 14




# Serving Oregonians with disabilities through four program areas

- 1. VR Core Services
- 2. VR Youth Services
- Supported Employment
- 4. Employer Services

#### **Meet Amy**

- Was working as a Certified Prosthetist/Orthotist in a busy healthcare environment but her hearing loss was negatively impacting her job.
- VR helped her upgrade her cochlear implant processors and provide assistive technology.
- Amy's confidence grew as she was able to communicate more effectively on her job with better technology and equipment.
- She successfully obtained her dream job of Cranial Clinical Manager even during the pandemic.



#### **VR Process for Job Seekers**















Orientation or Referral from partner agency

Service Questionnaire Intake and Eligibility Determination Assessment of Vocational Needs Development of an Individualized Plan

Job Search /Employment Post-Employment Services

#### **VR Core Services**

#### **Individualized Plans may include:**

- Counseling and Guidance
- Results of Disability Evaluation
- Defining Interests
- Additional Training
- Worksite Modifications
- Identifying Helpful Assistive Technology
- Transitional Services for Students
- Consultation to Employers
- Job Placement Assistance
- Job Coaching
- Other Individualized Services



#### **Meet Tabitha**

- Partnered with vendor and Office of Developmental Disabilities to help client realize her dream of living independently.
- Worked with VR counselor on two-week work assessment and career exploration showing she could pursue a job in a retail setting with the longterm support of a job coach.
- Currently working at Ross Dress-for-Less



#### **Youth Transition Services (YTP)**

- Transition services prepare students, from age 14 through 21 for work, with a focus on building skills, exploring interests and learning about community supports.
- In 2019, YTP served 1,284 students with disabilities in high schools throughout Oregon.



#### **Pre-Employment Transition Services (Pre-ETS)**

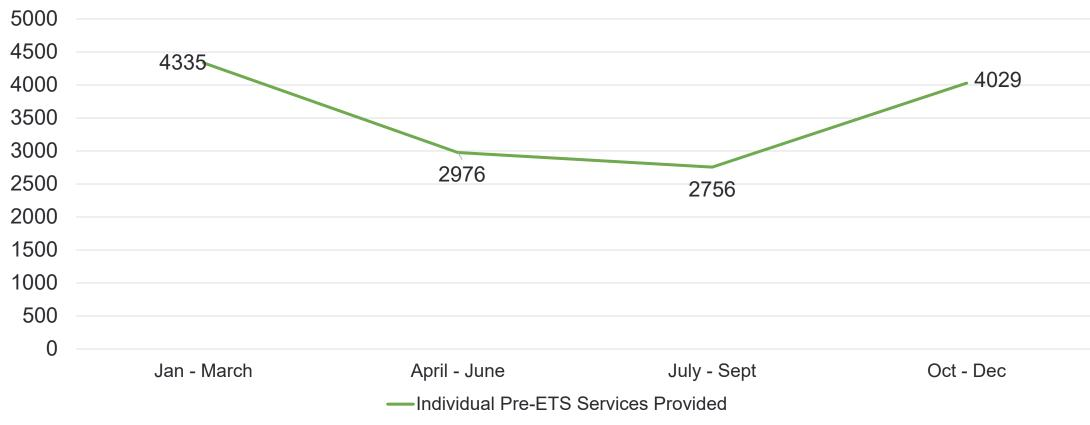
### The Workforce Innovation and Opportunity act (require VR to spend 15% of federal grant on Pre-ETS)

- Pre-ETS are services designed to develop transferable employment skills and expand opportunities for students with disabilities.
- Pre-ETS are:
  - Job Exploration and Counseling
  - Work-based learning experiences
  - Counseling on postsecondary education and transition programs
  - Workplace readiness training
  - Instruction in self-advocacy
- For current Oregon students in secondary or post-secondary education



#### **Pre-ETS**





#### **Supported Employment**

- Supported Employment is a strategy where agencies collaborate to provide employment services for participants with the most significant disabilities.
- Provides services for:
  - Individuals who experience serious mental illness
  - Individuals diagnosed with intellectual impairment or developmental disabilities.



#### **Testimony from Employment Specialist, Chris Poor**

"I have so many amazing stories about VR coming through for our clients. Every year they have played a crucial role in helping people get jobs and keep them."

- Chris, his colleagues and community partners have helped clients:
  - Find assistive technology for client with dyslexia to read better online
  - Funding to get professional clothing for work interviews
  - Quickly transitioned to assisting people over the phone throughout the pandemic



#### Services to Employers – Dual Customer Model



Diversity and inclusion education information and resources



Recruit and refer qualified applicants to your business



Provide help with accommodation needs



Establish long-term business relations and supports



Training and technical assistance: Provide disability awareness, etiquette and tailored trainings



**Assistive Technology** 



On the Job Training Agreements

#### **Successful VR Client Employment**

Committed to meeting inclusive hiring goals

Regionally recruiting VR clients









#### **COVID-19 Pandemic and Wildfire Response**

#### During COVID-19:

- Online intake
- Virtual operations to support clients
- COVID-19 resources web page
- Developed and implemented Zoom staff training
- Created innovative at-home activities for youth to safely simulate work experiences

#### Wildfire response:

 Counselors reached out to impacted individuals to refer them to other services

#### Looking forward:

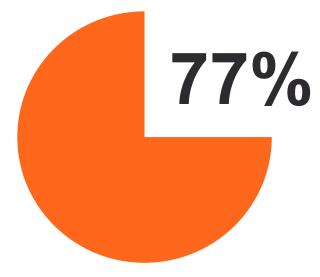
- VR anticipates being a vital resource for those who are ready to get back into the workforce
- Centering equity in reemployment efforts



#### 2019-2021 Biennium – Budget Actions

#### **Accomplishments:**

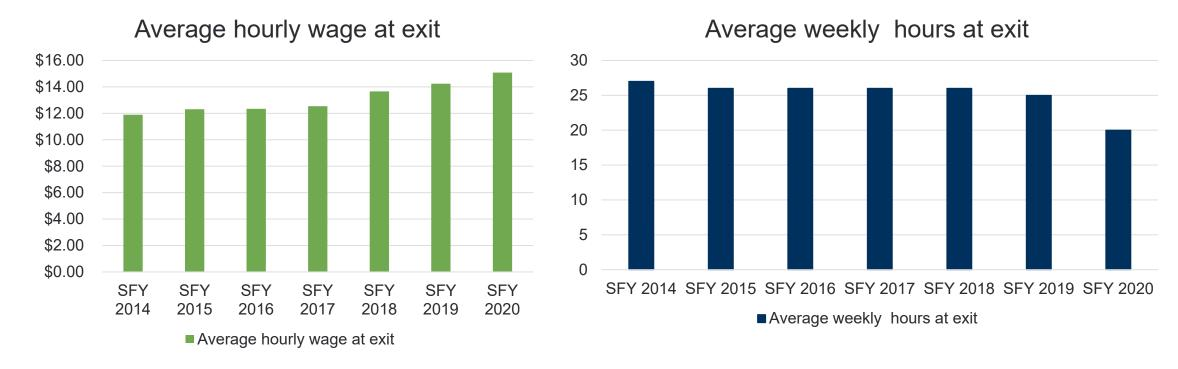
- Served more clients and more people are retaining jobs at a 57% retention rate SRC Data
- Pivoted to virtual and remote service delivery
- Employer Tax Incentives:
  - Work opportunity Tax Credit
  - Disabled Access Credit



Percent of clients who say their VR experience met their expectations.

#### Competitive employment for clients served - KPMs

- Increase in average hourly wage at exit of program over the years
- Decrease in average weekly hours at exit of program over the years
- Competitive integrated employment



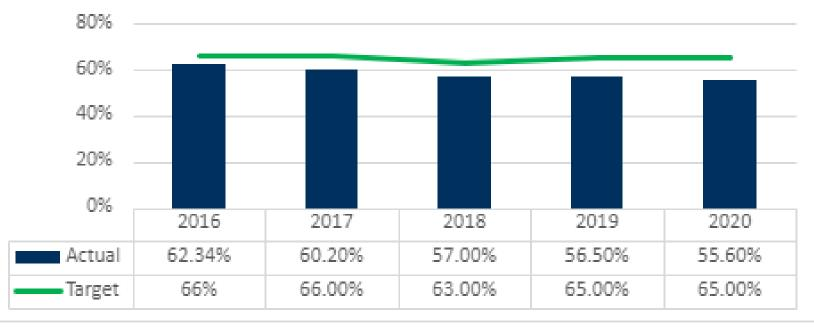
#### **KPM 17: Successful Employment**

## VR helps thousands of Oregonians find employment each year.

- The number of clients who have been employed at program exit has been increasing every year since 2016, except 2020.
- We anticipate a substantial demand for our services as the economy reopens and people begin seeking employment.

#### KPM #17 OVRS Consumers who are Successfully Employed at Program Exit

The percentage of Vocational Rehabilitation consumers with a goal of employment who are employed at program exit. Data Period: Oct 01 - Sep 30



#### **KPM 18: Continued Employment - Second Quarter**

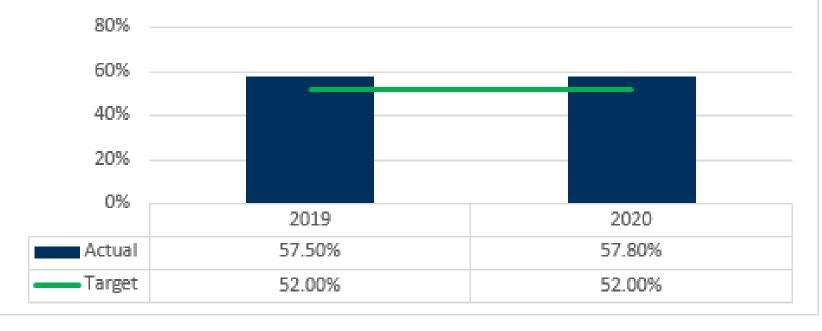
### Our VR clients are a reliable part of the workforce.

- Through informed choice counseling our clients want to go to work.
- We continue to meet this KPM and we foresee improvement in this area because of the forecasted demand for services.

#### KPM #18 OVRS Consumers Employed in Second Quarter Following Program Exit

The percentage of Vocational Rehabilitation clients closed from plan who are employed during second quarter following program exit.

Data Period Oct 01 - Sep 30



#### **KPM 19: Continued Employment - Fourth Quarter**

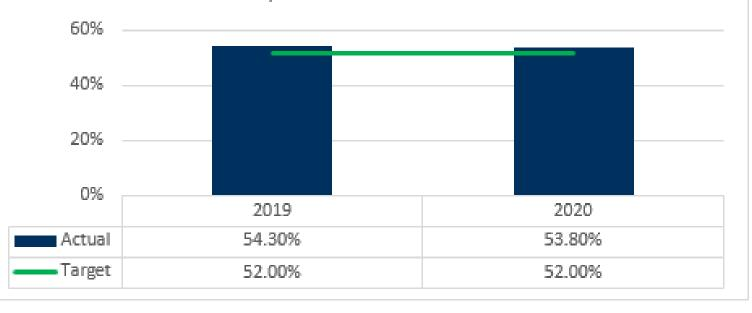
### VR outcomes lead to long term success for our clients.

- Through person centered planning with our clients the employment outcomes are long standing.
- Our clients are dependable and our employer partners can rely on their workforce.
- VR can provide interventions after our client exits the program to support them with Post Employment Services.

#### KPM #19 OVRS Consumers Employed in Fourth Quarter Following Program Exit

The percentage of Vocational Rehabilitation clients closed from plan who are employed during fourth quarter following program exit.

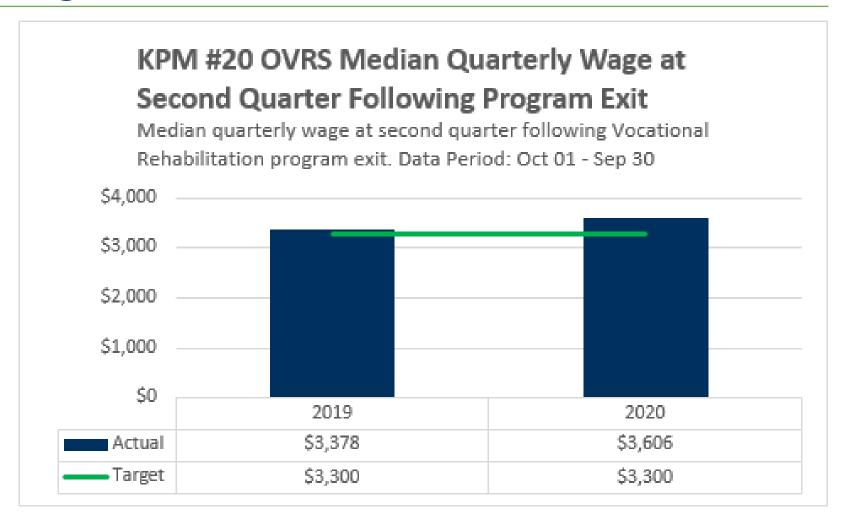
Data Period: Oct 01 - Sep 30



#### **KPM 20: Median Wage**

# Competitive wages and appropriate placement are the hallmarks of VR success.

 VR's highly qualified staff develop Individualized Plans for Employment that incorporate extensive Labor Market Research to match our clients preferences and skills to living wage jobs.







- Strategic Goals for 21-23 Biennium
- 2021-2023 Biennium Budget


#### What's ahead for VR?

- VR has a role in supporting people with disabilities who may have been disproportionally impacted by the pandemic.
- Post-Pandemic → increased need to place people in employment and don't want to leave people with disabilities behind.
- Need to do work with clients through equity lens as a core of what VR does.
- Support employers in adapting during the balance of the pandemic.



#### Strategic Goals for 21-23 biennium

- Maintain FTE and funds to be able to meet goals of 21-23 biennium
  - Anticipate services will be more critical than ever post-pandemic
- Strategic Goals:
  - VR program supports communities with more placements
  - Continue delivering high quality services for employers and clients
  - VR staff are skilled and engaged
  - Quality Assurance in service delivery
  - Develop greater access to career pathways
  - Respond proactively to consumer feedback for programmatic improvements



#### **Budget 21-23 Biennium**

#### **Key Priorities**

- Maximize our impact statewide.
- Expand VR reach through more effective communication.
- Ensuring equitable reemployment of people with disabilities when jobs again become available.
- Leveraging WIOA Workforce Partners in Oregon

#### **Key Barriers**

- Program cost increases.
- More people with higher support needs.
- Cost for assistive technology.
- Changing labor market.
- Having VR staff with specific skills to support people experiencing disabilities in the changing economic and jobs landscape that resulted from COVID-19 pandemic.

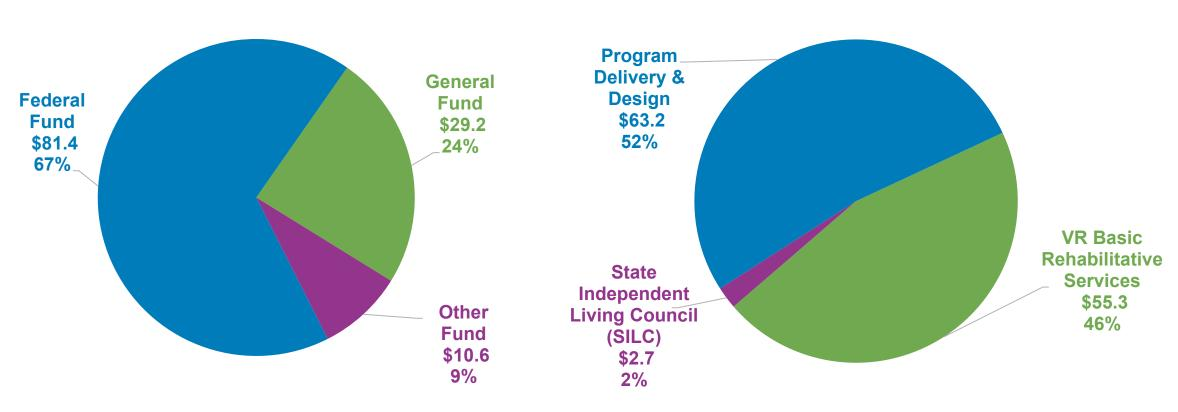
#### 10% Reduction Exercise outcomes

- Eliminate positions vacant over 6 months (13 positions).
- Eliminate S&S Inflation.
- Increase Vacancy Savings to 3%.
- Reducing GF and offsetting that with OF

#### **Budget 21-23 Biennium**

### VR BASIC REHABILITATIVE SERVICES TOTAL BY FUND TYPE \$ 121.2 MILLION

### VR BASIC REHABILITATIVE SERVICES TOTAL BY PROGRAM \$ 121.2 MILLION



#### Meet Michael and Jenny – ODHS employees!



"People don't treat me like I'm autistic here. They treat me like I have skills and appreciate my value."

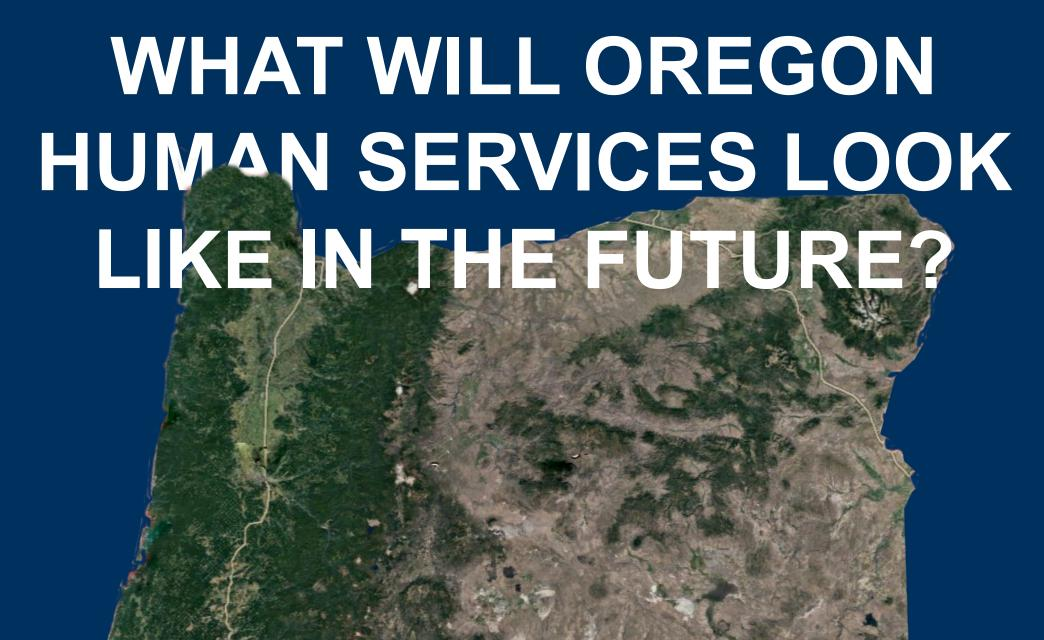


"I am so glad I got this job. What surprises me is how much information I have learned over the course of 9 months I've been here. I have come such a long way, but I also became much more, deep down."

April 8, 2021 36



Oregon Department of Human Services



**ELIGIBILITY** 

PROGRAM SILOS

## Regulation Focused

FUNDING STREAMS

RULES ORIENTED







Veteran,
Disabled,
Fixed Income


Mobile home not eligible for many services or rights

Has to leave mobile home with no place to go

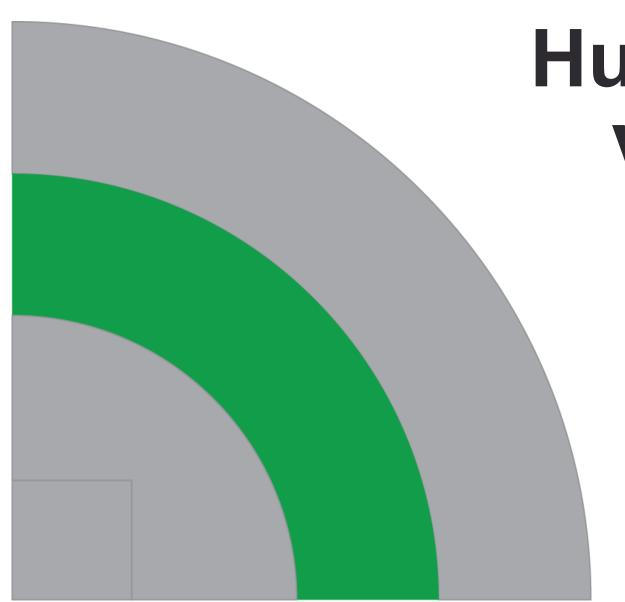
## When a flower doesn't bloom, you fix the environment in which it grows, not the flower."

-Alexander Den Heije

# Human Services Value Curve Regulative



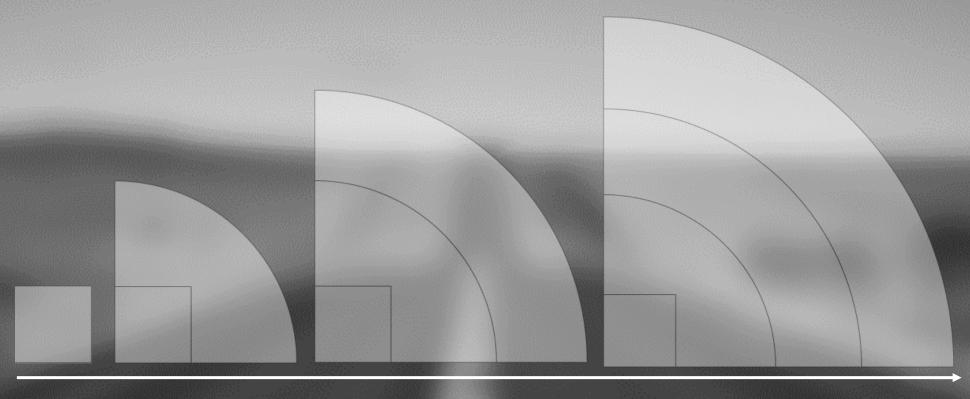





# Human Services Value Curve Integrative







PRESENT



PRESENT

EQUITY, ALIGNMENT, ACCESS

#### **EQUITY**

Address disproportionate impact

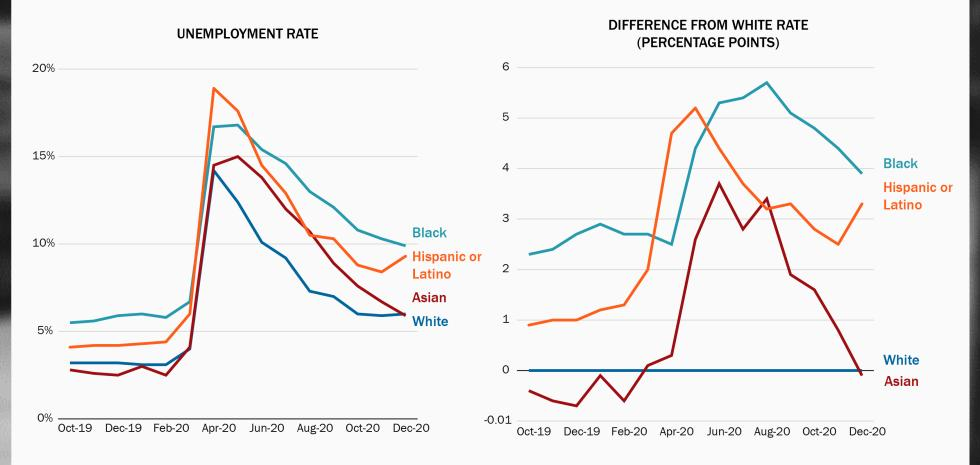
#### ALIGNMENT

Reverse engineer our systems around Oregonians' lives

#### ACCESS

Meeting people where they are at

Figure 4. Unemployment by race or ethnicity



**Source:** U.S. Bureau of Labor Statistics, "Labor Force Statistics from the Current Population Survey," December 2020.

**Note:** Unemployment rate based on seasonally adjusted employment status of the civilian noninstitutional population.

BROOKINGS

#### **Equity Investments**



POP 107 \$4.4 Million to promote diversity equity and inclusion

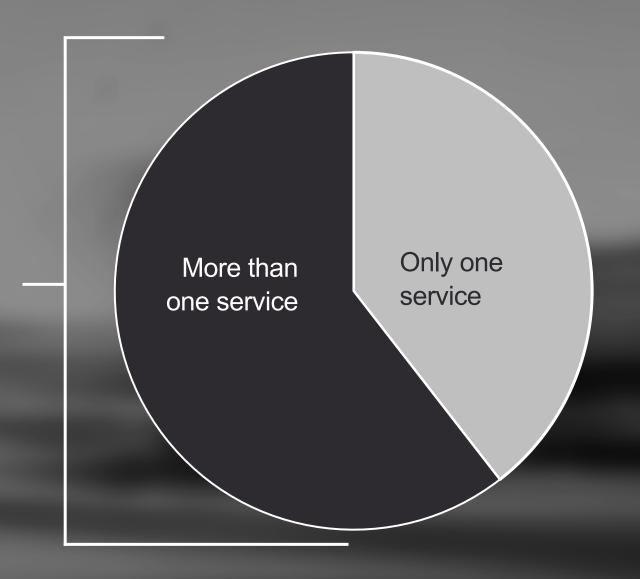


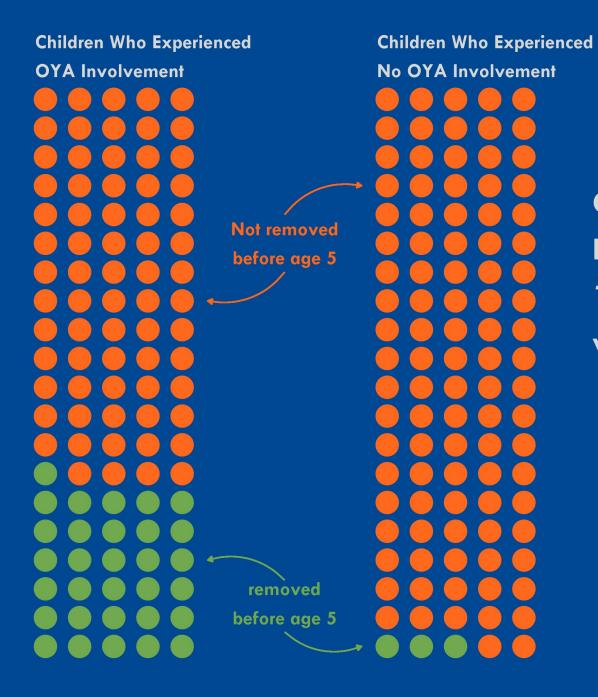
POP 105
Human Resources
staff to promote
workforce diversity,
retention and
promotion



Implement the Child
Welfare Vision
for Transformation
Training, Oregon
Indian Child
Welfare Act and
Equity

1,480,330 Adults and Youth Served by ODHS and OHA in 2019. About 60% of clients have some overlap with more than one program.





Children Involved with OYA

Experience Removals at a Rate
10 Times Greater than Children
with No OYA Involvement

#### Alignment Efforts



#### **SNAP 50/50**

Through SNAP our Self Sufficiency and Vocational Rehabilitation program connect with community colleges to build skills for the new economy



#### **Compass Project**

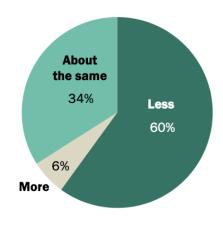
Office of Developmental Disabilities
Services focus on person-centered
planning, instead of functional needs
assessment and hours-centered
planning

A divide formed during the 2008 recession that left many workers and communities behind, especially Black, Indigenous and Lantino/a/x and rural communities. It has only grown since COVID-19.



#### Most workers who lost wages due to COVID-19 are still earning less

Among employed adults who say they had to take a cut in pay because of the coronavirus outbreak, % saying they are now earning \_\_\_\_ money than before



Note: Share of respondents who didn't offer an answer not shown.

Source: Survey of U.S. adults conducted Aug. 3-16, 2020.

"Economic Fallout From COVID-19 Continues To Hit Lower-Income Americans the Hardest"

#### PEW RESEARCH CENTER

#### Problems paying bills, rent or mortgage have impacted adults with lower incomes more than others since February

% of adults in each group who say they have \_\_\_\_ since the coronavirus outbreak began in February

	Had trouble paying bills	Had problems paying rent/mortgage	Had trouble paying for medical care	Lost health insurance
All adults	25	16	11	5
Men	22	15	10	5
Women	27	17	13	5
White	18	11	9	3
Black	43	28	18	9
Hispanic	37	26	17	8
Asian*	23	15	8	4
Ages 18-29	35	25	12	7
30-49	30	21	14	6
50-64	22	15	13	5
65+	10	4	5	1
Bachelor's +	12	7	6	3
Some college	27	18	11	5
HS or less	34	23	16	6
Upper income	5	3	2	1
Middle income	19	11	10	5
Lower income	46	32	19	7

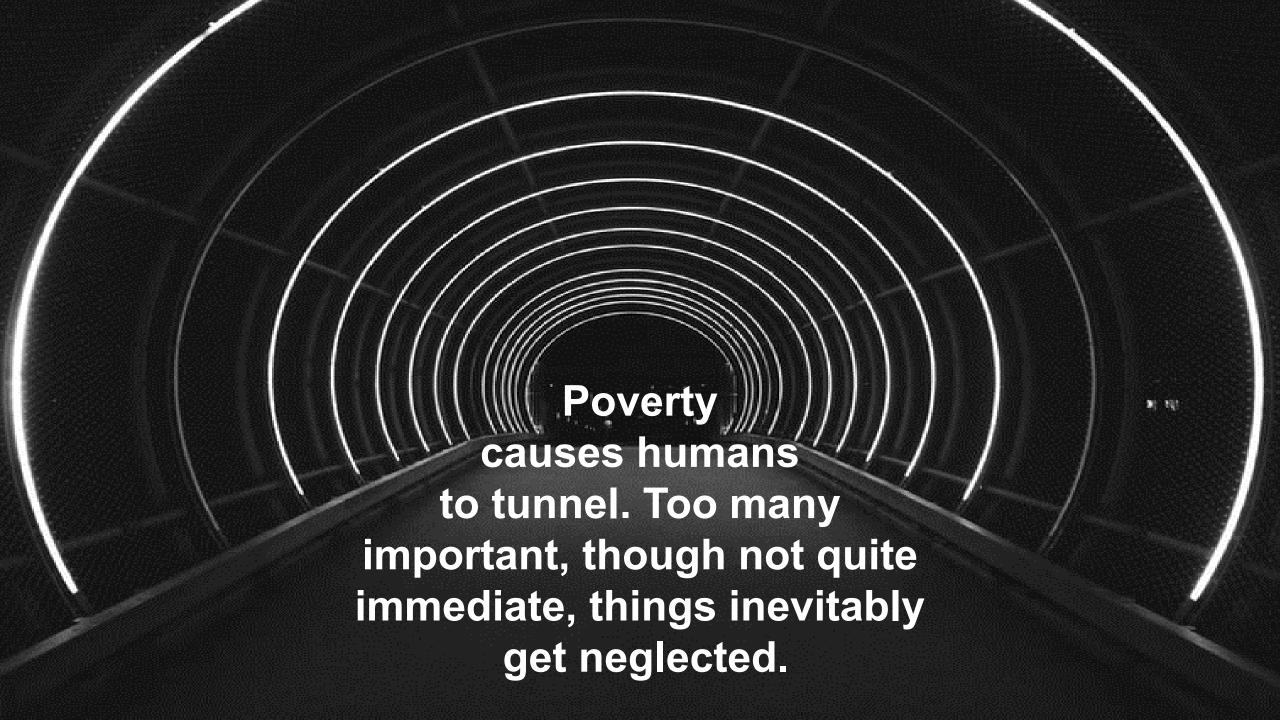
<sup>\*</sup>Asian adults were interviewed in English only.

Note: White, Black and Asian adults include those who report being only one race and are not Hispanic. Hispanics are of any race. "Some college" includes those with an associate degree and those who attended college but did not obtain a degree. Family income tiers are based on adjusted 2019 earnings.

Source: Survey of U.S. adults conducted Aug. 3-16, 2020.

#### PEW RESEARCH CENTER

<sup>&</sup>quot;Economic Fallout From COVID-19 Continues To Hit Lower-Income Americans the Hardest"



### ONE has helped make it easier to connect community with services – quotes from Rosa



I was able to get her back to what she had originally as a medical [insurance]...I think that is one of the greatest feelings a worker can have being able to assist an Oregonian...



I've been providing the applicant portal website to the [school-based] care coordinators [and] the school counselors. I've had really good feedback about how easy it is it is to help assist our Oregonians apply for benefits through the applicant portal or check where their benefits are [in the process].

#### Access Investments








Client Service Focus

Continue the momentum of ONE rollout to continuously improve how people access our services

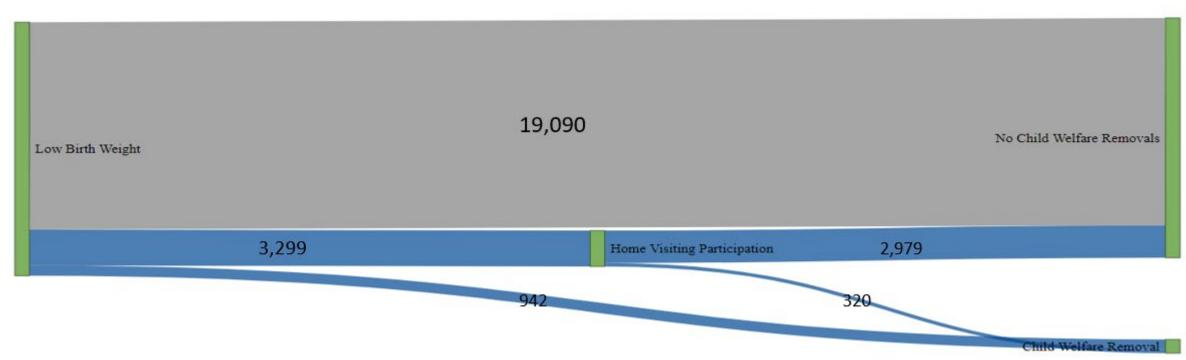


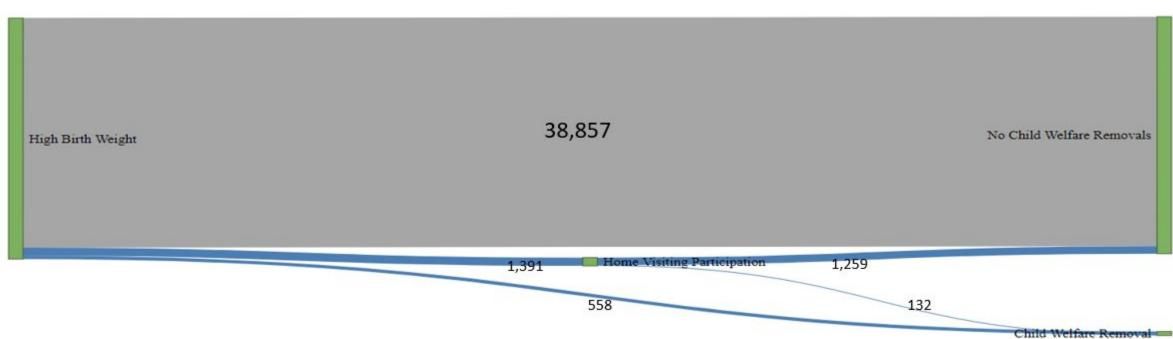
PRESENT

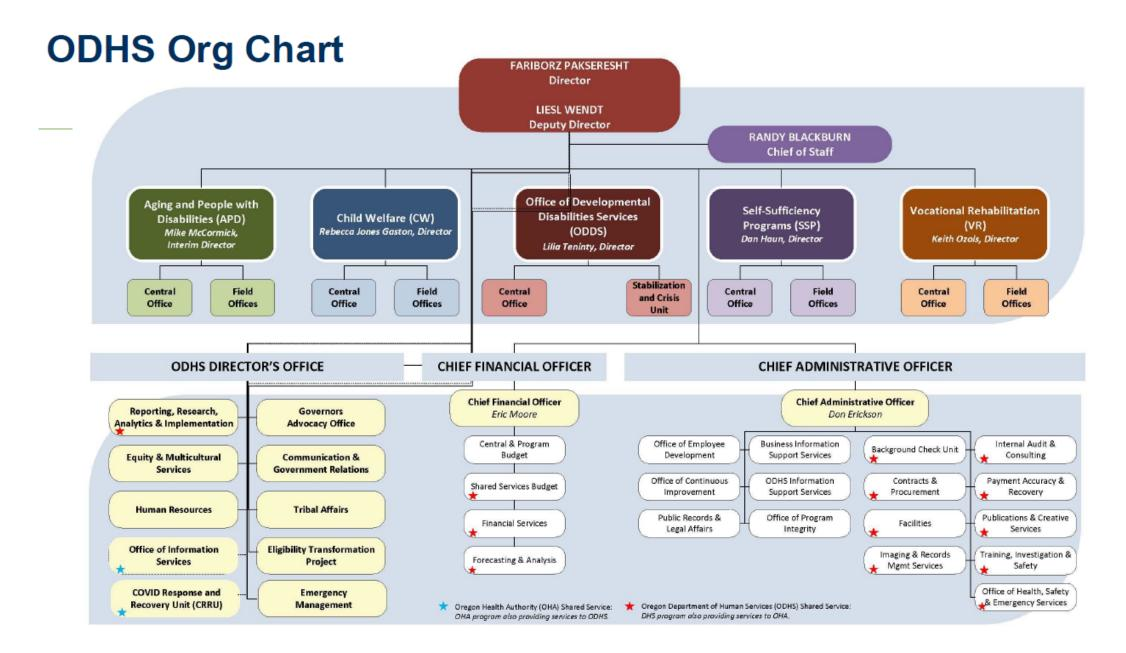
### Former foster child: 'It took a village' to be a success story

Anthony Preston is among the 2% of foster children who graduated college









## Tend Community Well-being Equity Alignment Access

Through data sharing, outcome tracking and transparency with you and the community