

#### **Oregon Council of Presidents**



#### **Public Universities Financial Aid**

**Presentation for** 

Joint Task Force on Student Success for Underrepresented Students in Higher Education

May 19, 2022









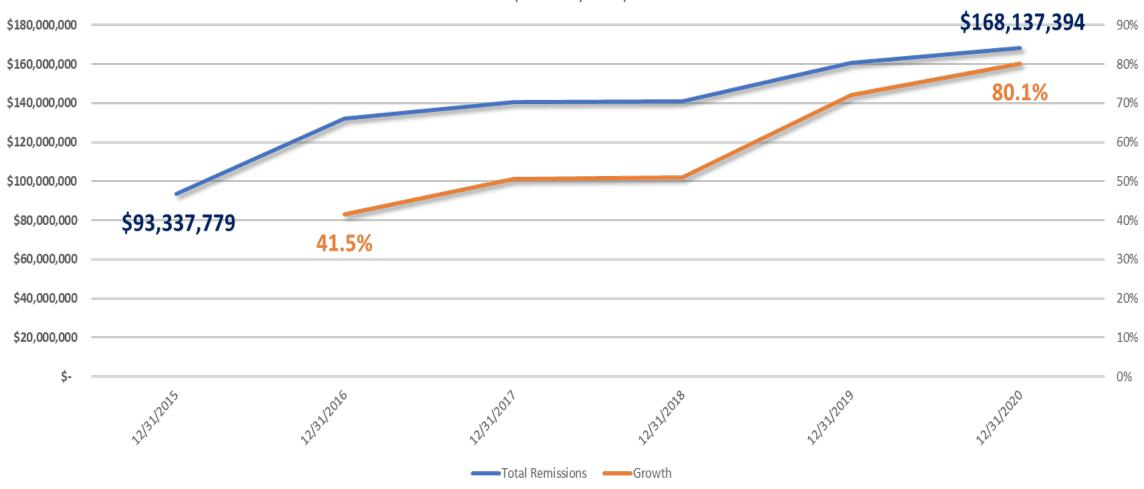








# Remissions Since Inception of Boards (All Campuses)



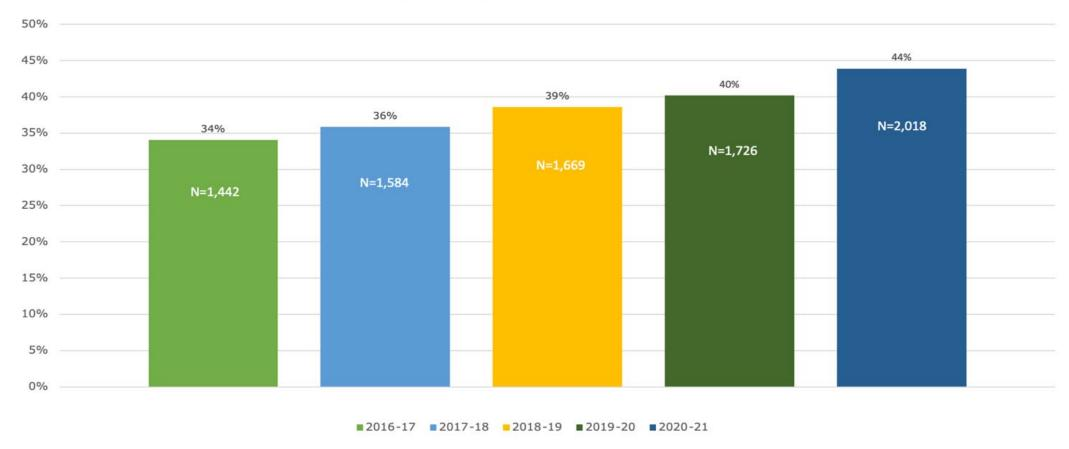


## PSU Board Materials January 2022



#### Office of Institutional Research & Planning 12/14/21

Percentage of **All** Bachelor's Degree Recipients Graduating with **No Student Loan Debt**: 2017-18, 2017-18, 2018-19, 2019-20, 2020-21



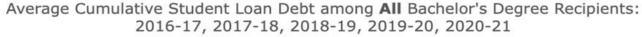
Note: Data represents cumulative loan amounts taken by students while at PSU. Data does not include post-bacs. Produced by David Burgess, SRA OIRP: 5-3434, Lily Gallagher, GAA OIRP / Source: SCARF Degree File & ODS Financial Aid

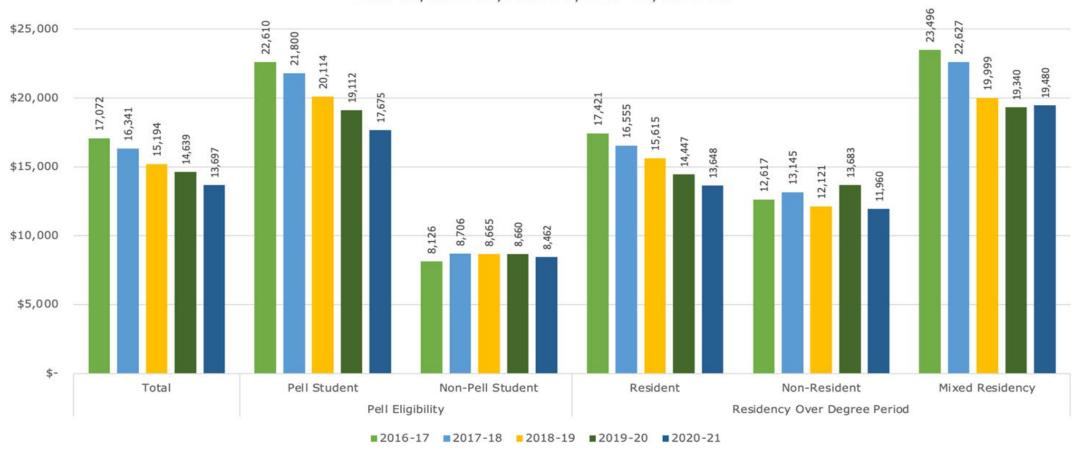


#### PSU Board Materials January 2022



#### Office of Institutional Research & Planning 12/14/21





Note: Data represents cumulative loan amounts taken by students while at PSU. Data does not include post-bacs. Produced by David Burgess, SRA OIRP: 5-3434, Lily Gallagher, GAA OIRP / Source: SCARF Degree File & ODS Financial Aid



## **Cost - Debt - Earnings Comparison**

Data Source: College Scorecard April 2022

