

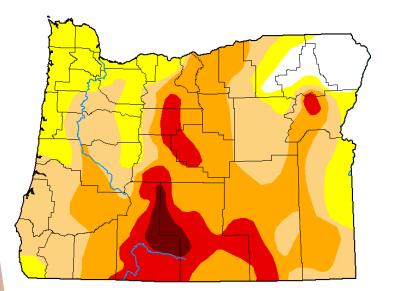


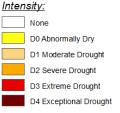


## **2021 Fire Season** House Interim Committee on Veterans & Emergency Preparedness

Cal Mukumoto, Oregon State Forester Mike Shaw, Interim Fire Protection Division Chief Mariana Ruiz-Temple, State Fire Marshal

# **Drought in April**





The Drought Monitor focuses on broad-scale conditions. Local conditions may vary. For more information on the Drought Monitor, go to https://droughtmonitor.unl.edu/About.aspx

<u>Author:</u>

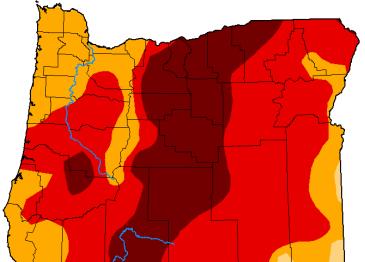
Richard Heim NCEI/NOAA




droughtmonitor.unl.edu



### **Drought in September**





The Drought Monitor focuses on broad-scale conditions. Local conditions may vary. For more information on the Drought Monitor, go to https://droughtmonibr.unl.edu/About.aspx

<u>Author:</u> David Simeral Western Regional Climate Center



droughtmonitor.unl.edu

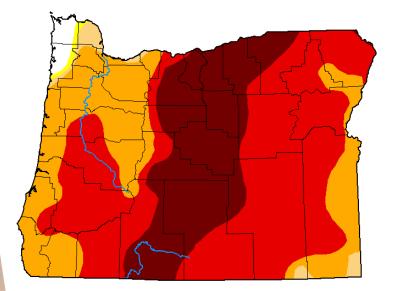








### Drought as of early-November





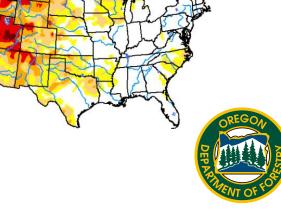
The Drought Monitor focuses on broad-scale conditions. Local conditions may vary. For mo information on the Drought Monitor, go to https://droughtmonitor.unl.edu/About.aspx

Author:

Adam Hartman NOAA/NWS/NCEP/CPC

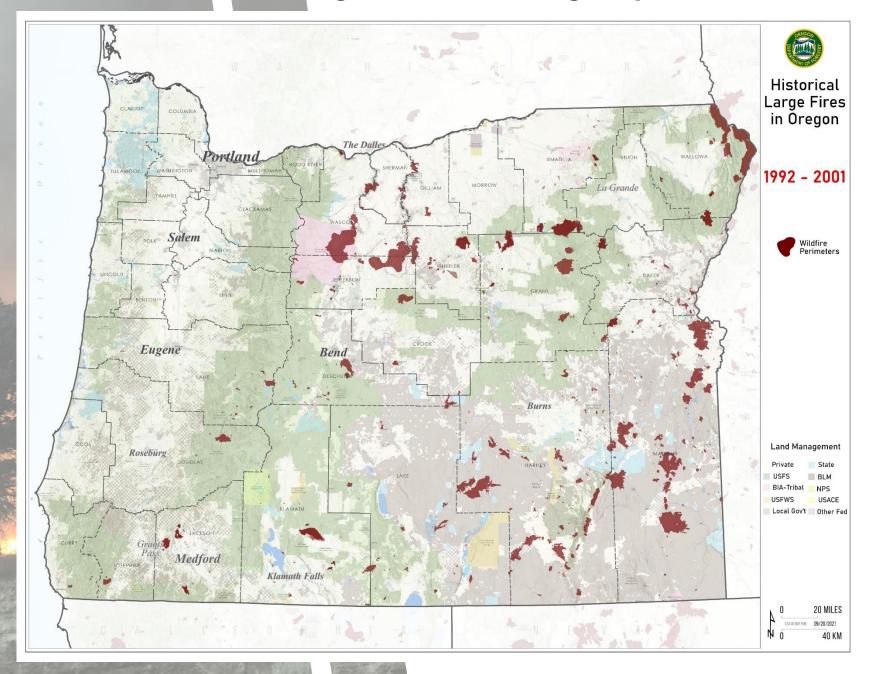


droughtmonitor.unl.edu

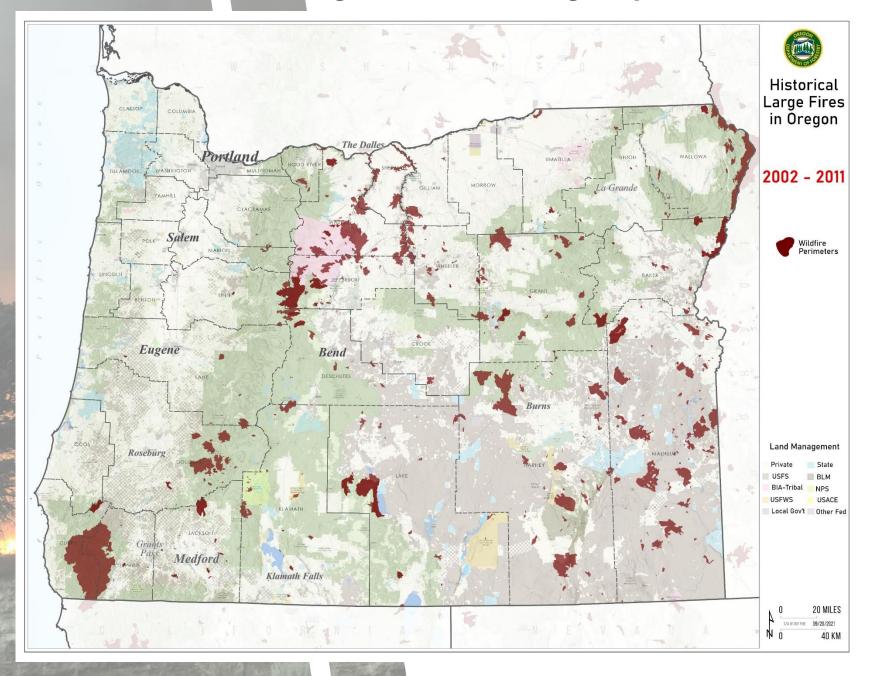




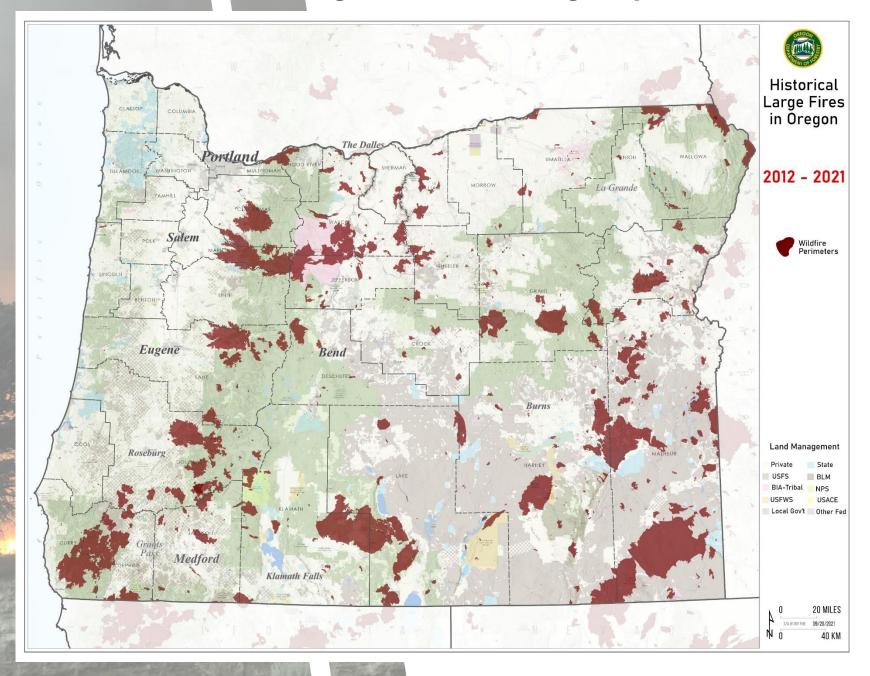
#### Historical Large Wildfires in Oregon by Decade



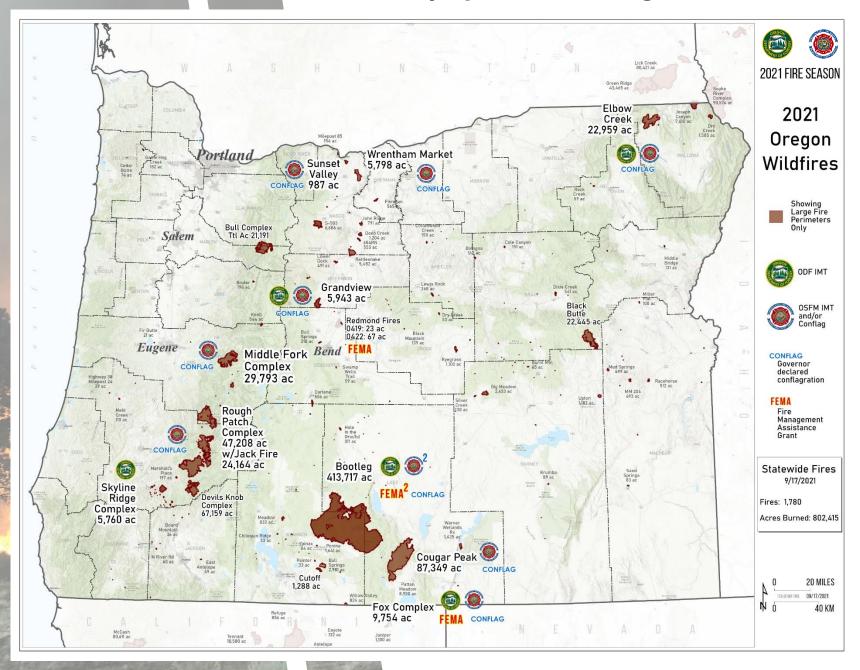
#### Historical Large Wildfires in Oregon by Decade



#### Historical Large Wildfires in Oregon by Decade



#### 2021 Fire Season ODF & OSFM deployments, Conflags, FEMA FMAGs



## OSFM 2021 Fire Season: By the Numbers

- Response
  - 57 Oregon Task Forces
  - 12 EMAC Task Forces/Strike Teams from 3 states: CA, UT, WA
  - 121 Oregon Fire Agencies
  - Approximately 394 pieces of fire apparatus
  - Approximately 821 Oregon fire personnel assigned
  - Responses in 11 Counties
- 817,782 Total acres burned in Oregon

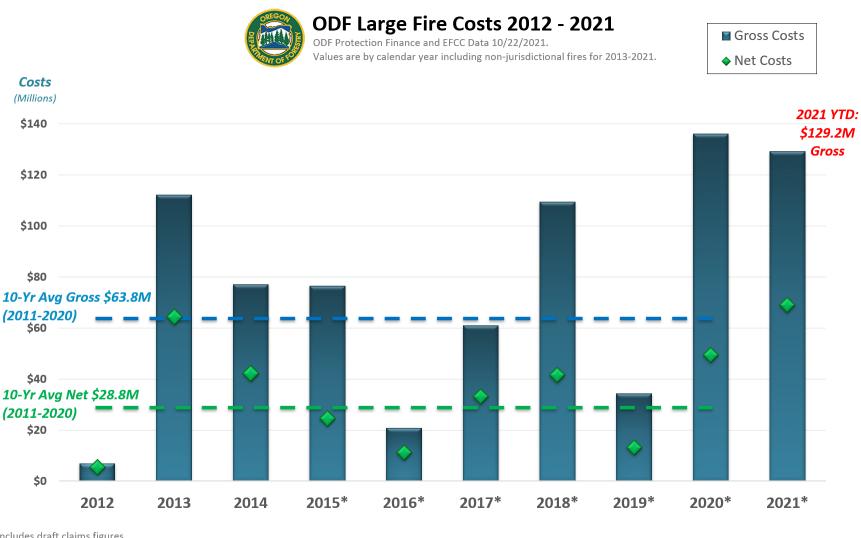


## OSFM 2021 Fire Season: By the Numbers

- Loss
  - 1 firefighter and 0 civilians
  - 12,519 Structures
    Threatened
    - \$2,539,750,885 Estimated value of protected residences
  - 166 Residences lost, 1 commercial
  - 255 Other buildings lost
- OSFM Costs to Date
  - Over \$21,500,000

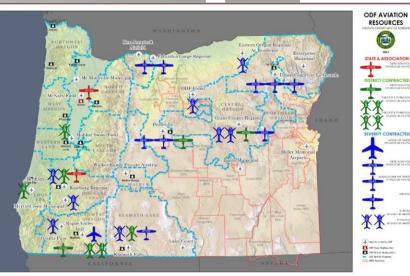


# **2021 ODF Fire Season Costs**



\*includes draft claims figures

## January E-board and SB 762 Investments



#### Immediate Response

8/24/2021 - Devil's Knob Complex in Douglas County

-	•
6/21/2021 – Redmond	6/29/2021 – Wrentham Market in Wasco County
7/2/2021 – Klamath Falls	7/1/2021 – Sunset Valley in Wasco County (aerial assets)
7/4/2021 – The Dalles	7/7/2021 – Bootleg in Klamath County
7/15/2021 – Ashland (CA resources)	7/11/2021 – Junction City in Lane County (aerial assets)
7/16/2021 – Sisters	7/11/2021 – Grandview in Deschutes County
7/18/2021 – Redmond & Eugene (UT resources)	7/16/2021 – Elbow Creek in Wallowa County
8/4/2021 – Roseburg	8/10/2021 – Skyline Ridge Complex in Douglas County
	8/12/2021 – Patton Meadow in Lake County

Pre-Positioning Mobilizations

#### Conflagrations

6/30/2021 – Wrentham Market in Wasco County 7/1/2021 – Sunset Valley in Wasco County 7/6/2021 – Jack Fire in Douglas County 7/7/2021 – Bootleg Fire in Klamath & Lake Counties 7/12/2021 – Grandview Fire in Deschutes County 7/17/2021 – Elbow Creek Fire in Wallowa County 8/10/2021 – Middle Fork Complex in Lane County 8/13/2021 – Patton Meadow Fire (Fox Complex) in Lake County

9/8/2021 - Cougar Peak in Lake County





# Path Forward

- Implement 762 and 21-23 budget
- Investments are going to move our agencies toward achieving the goals in the Cohesive Strategy
  - Resilient landscapes
  - Effective Wildfire Response
  - Fire Adapted Communities
- Align programs and needs with Wildfire Advisory Council
- Continued investments are critical to ensure durable actions and programs





# **Questions**?



