Honest Elections

honest-elections.com info@honest-elections.com

National Study of Anti-Corruption (Nov. 2015) Grades Oregon: F

F

F

F

D-

F

F

- Public Access to Information
- **Political Financing**
- **Executive Accountability**
- **Legislative Accountability**
- Procurement
- **Lobbying Disclosure**
- Ethics Enforcement Agencies **F**

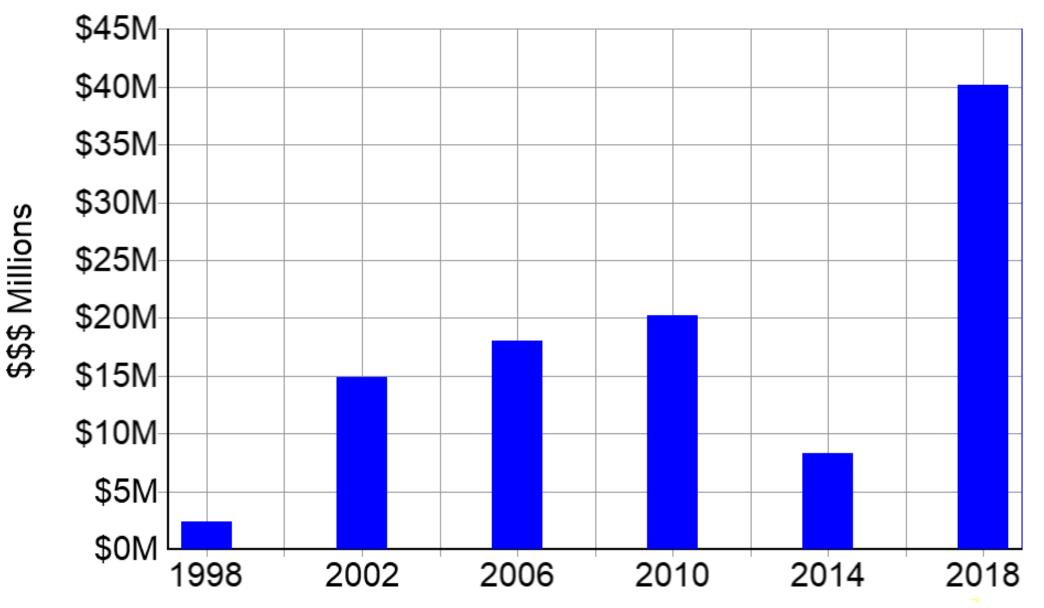


Worst States in Political Finance Regulation (2015)

- 45. North Dakota
- 46. Virginia
- 47. Indiana
- 48. Wyoming
- 49. <u>Oregon</u>
- 50. Mississippi



Spending on Oregon Governor Races



Knute Buehler Contributors 2018

Phil Knight \$3,425,000 Nike (sports apparel) Republican 3,361,900 corporations **Governors Assn** Oregon 1,646,051 corporations **Republican Party** 350,000 James Young Entek Corp. (batteries) George Austin, Jr. 350,000 A-dec Corp. (dental) **Henry Swigert** 283,000 ESCO (mining equip) timber cutting, wood 256,000 Pape Group products

Knute Buehler Contributors 2018

Freres Lumber

Roseburg Forest Products Co.

Entec International

Hayden Homes LLC

Thomas Cook

Giustina Resources

Seneca Jones Corp.

Oregon Realtors Assn \$ 223,000

160,000

100,000 115,000 163,000

101,000

145,000

115,000

timber cutting, wood products

forestry & construction equipment

mining equipment

house construction

Taco Bell franchisee

timber cutting, wood products

realtors

Kate Brown Contributors 2018

Democratic Governors Assn	2,029,293	corporations, unions, wealthy persons
Defend Oregon's Values	893,000	union PAC
OR Democratic Party	872,000	
Everytown fr Gun Safety	750,000	Michael Bloomberg
Oregon League Conservation Voters	750,000	environmental PAC
OR Public Employees 503	653,000	union
Emily's List	825,000	national PAC

Kate Brown Contributors 2018

Laborers' Political \$ 150,000 labor union League UFCW. Int'l Union 175,000 labor union AFSCME 250,000 labor union AFL-CIO 131,000 labor union **OR Education Assn** 240,000 teachers union **OR Health Care** 156,000 nursing homes Assn 150,000 Planned Parenthood medical services

Kate Brown Contributors 2018

\$116,000

110,000

- Local 48 **Electricians PAC**
- Nike, Inc.
- Steve Silberstein
- **SEIU 49** 100,000
- American Federation of Teachers
- George Soros

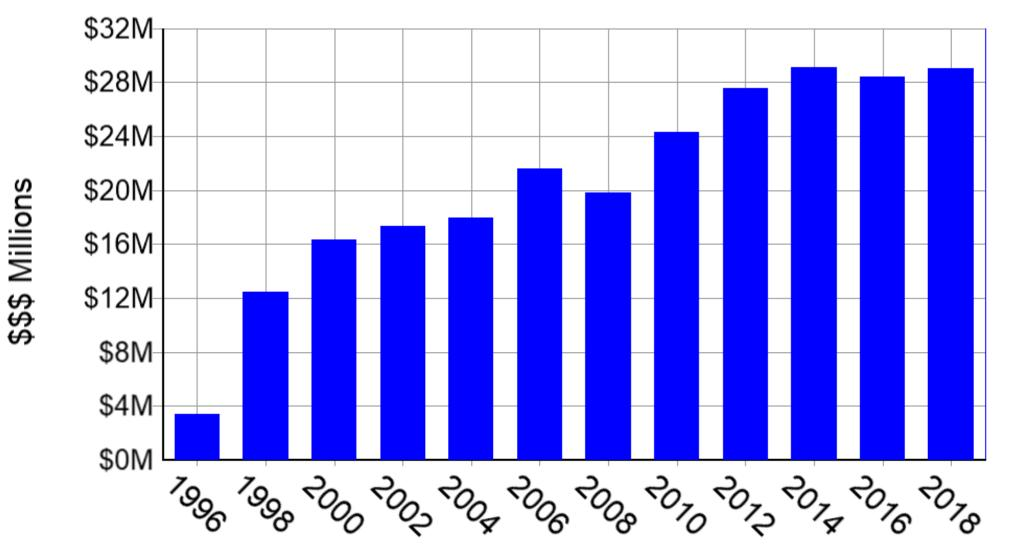
100,000 software (California)

labor union

sports apparel

- labor union
 - 100,000 teachers union
 - 25,000 billionaire investor
- **Oregon Nurses Assn** 109,000 union

Spending on Oregon Legislature Races



Oregon Legislature 2012 – 2018: Average Spending by Top 10 Candidates:

Oregon Senate	Oregon House		
2018 \$627,000	2018 \$700,000		
2016 \$609,000	2016 \$825,000		
2014 \$750,000	2014 \$684,000		
2012 \$ 550,000	2012 \$661,500		

2016 Bigger Spenders: Legislature

BYNUM, JANELLE DEM HOUSE 51 \$ 1,134,000 **BUEHLER, KNUTE HOUSE 54** 1,126,000 REP **ROBLAN, ARNIE** 1,021,000 **DEM SENATE 5 FERRIOLI, TED** REP SENATE 30 891,000 **ALONZO LEON, TERESADEM HOUSE 22** 876,000 872,000 **DEREMER, LORI HOUSE 51** REP **KNOPP, TIM SENATE 27** 862,000 REP **ANDERSON, DICK SENATE 5** 792,000 DEM **JOHNSON, MARK HOUSE 52** 753,000 REP **MCLANE, MIKE HOUSE 55** 916,000 REP

2014 Bigger Spenders: Legislature

STARR, BRUCE BUEHLER, KNUTE COURTNEY, PETER RILEY, CHARLES D GELSER, SARA BARTON, BRENT FAGAN, SHEMIA BATES, ALAN C DOTTERRER, DAVE MCLANE, MIKE

REP SENATE 15 \$1,051,145 HOUSE 54 1,009,619 REP 941,207 **DEM SENATE 11 DEM SENATE 15** 934,572 **DEM SENATE 08** 920,735 **DEM HOUSE 40** 843,031 802,902 **DEM HOUSE 51 DEM SENATE 03** 765,443 **REP SENATE 03** 759,729 **REP HOUSE 55** 675,605

2012 Bigger Spenders: Legislature

MONNES, LAURIE	DEM	SENATE 25
ROBLAN, ARNIE	DEM	SENATE 05
FERRIOLO, TED	REP	SENATE 30
FAGAN, SHEMIA	DEM	HOUSE 51
UNGER, BEN	DEM	HOUSE 29
EYRE, KATIE	REP	HOUSE 29
WAND, MATTHEW	REP	HOUSE 49
GALLEGOS, JOE	DEM	HOUSE 30
BARTON, BRENT	DEM	HOUSE 40
HANSEN, SCOTT	REP	SENATE 25
HOSTICKA, CARL	DEM	HOUSE 37

\$1,002,276

936,815

891,000

766,622

668,314

660,985

660,116

648,176

632,548

594,274

594,113

Big Spenders Win 92-96%

in races for the Oregon Legislature

- The candidate who spent the most won:
 - 96% of the contested seats in 2014
 - 92% of the contested seats in 2016
- Incumbents spent more than challengers:
 - 93% of contests in 2014
 - 95% of contests in 2016

Contribution Limits re Governor

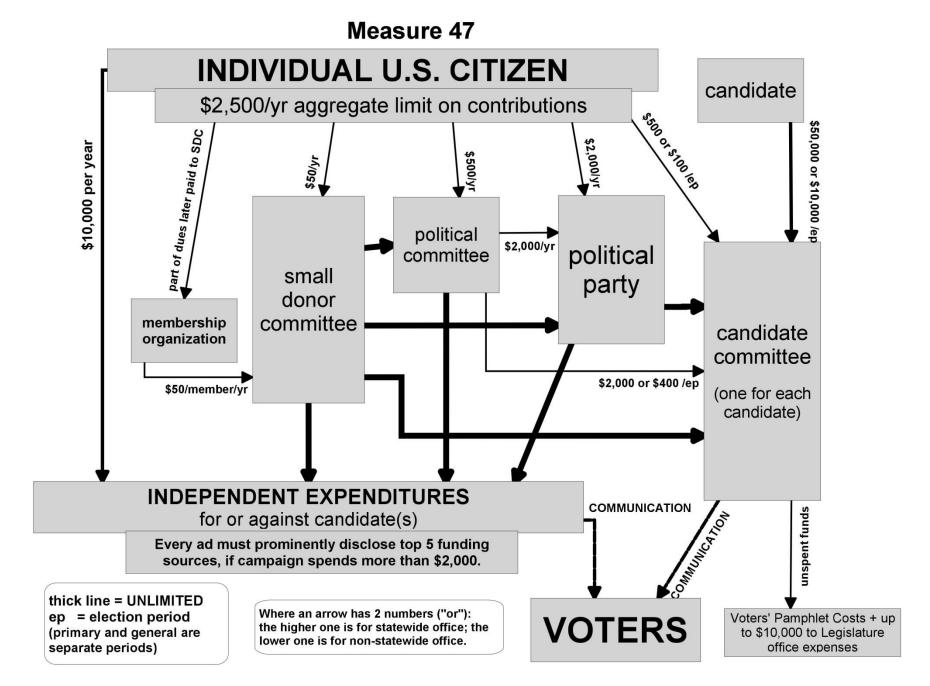
Alaska	\$	500	Kansas	\$ 2,000
Colorado	\$	575	Maine	\$ 1,600
Connect.	\$	250	Montana	\$ 1,990
Delaware	\$ 1	,200	West Vir	\$ 1,000
New Hamp	\$ 1	,000	Mass.	\$ 1,000
Rhode Is.	\$ 1	,000	Wash.	\$ 2,000

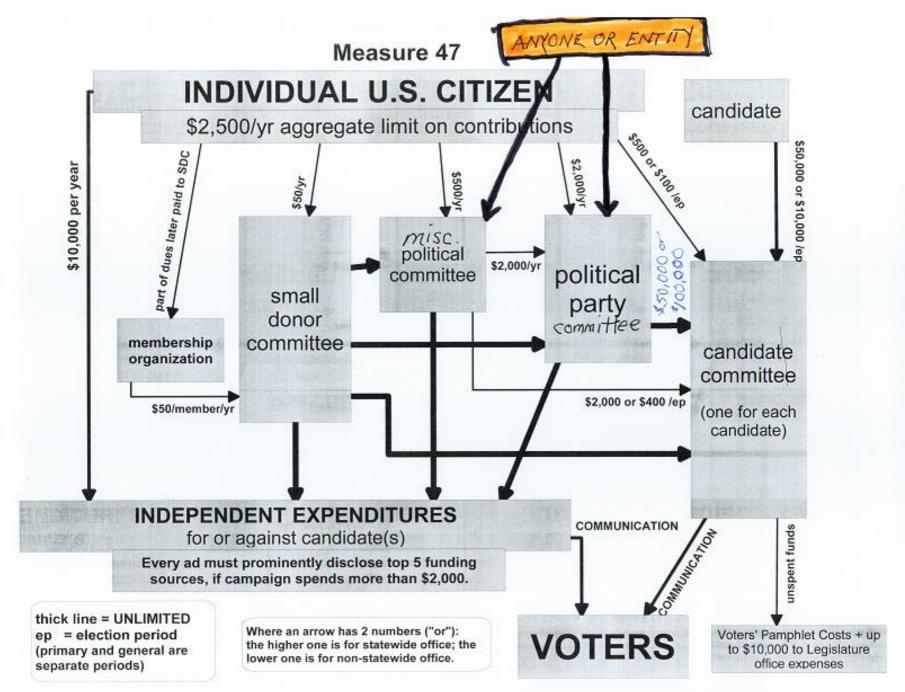
Contribution Limits to Legislators

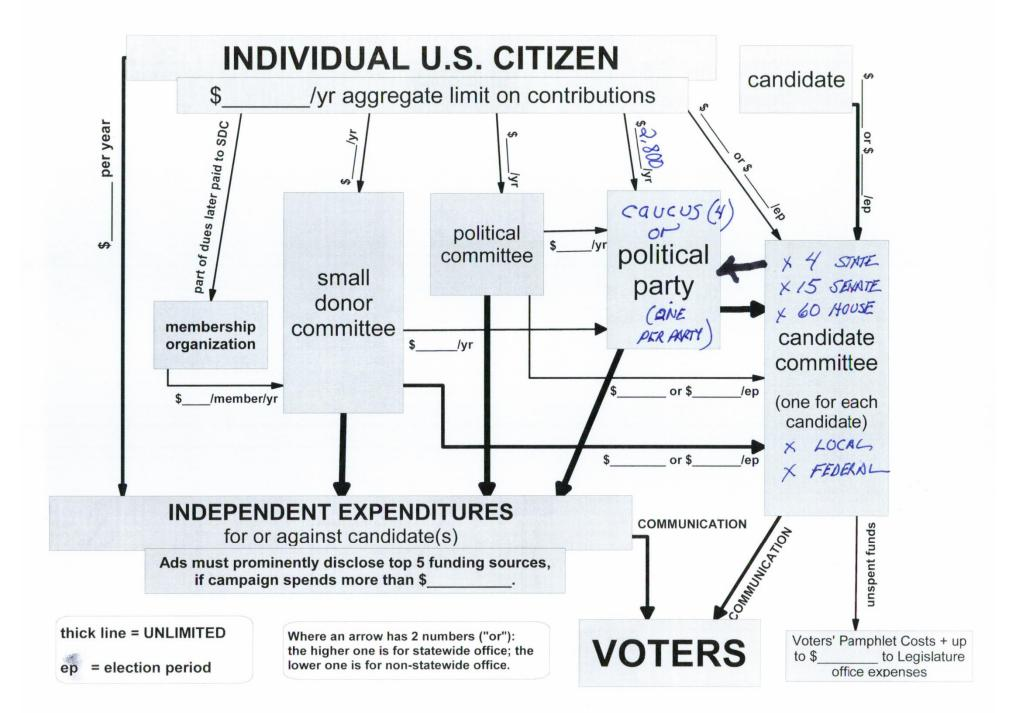
Alaska	\$ 500	Kansas	\$ 500
Colorado	\$ 200	Maine	\$ 400
Connect.	\$ 250	Montana	\$ 170
Delaware	\$ 600	Wisconsin	\$ 500

Contribution Limit to Legislators: \$1,000 per Person

- Florida
- Idaho
- Massachusetts
- Michigan
- Minnesota
- **New Hampshire**
- **Rhode Island** South Carolina South Dakota Vermont Washington West Virginia





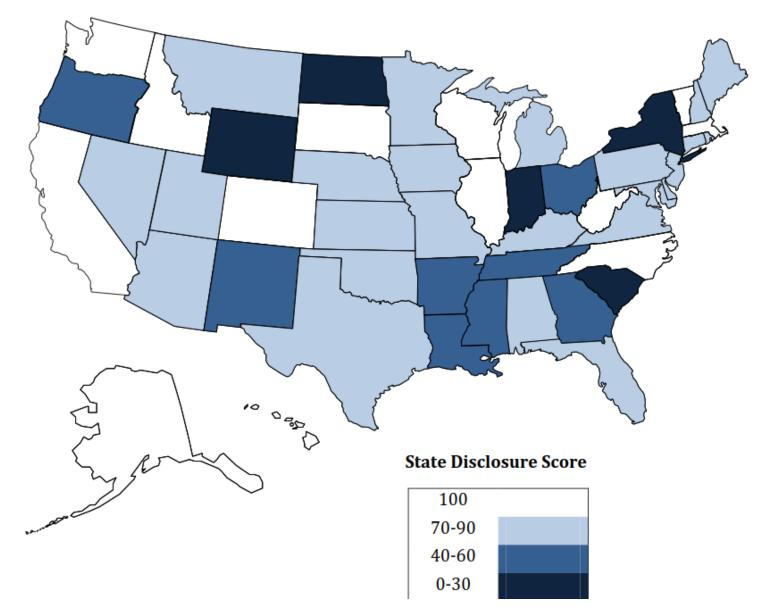


Oregon Lacks Disclosure

- Oregon Legislature in 2001 repealed law requiring that political ads identify their source
- The Corporate Reform Coalition (75 organizations) in 2012: only 6 states are worse than Oregon in disclosing independent expenditures

Oregon = "F" Washington = "A"

Independent \$\$\$ Disclosures



Other States Have Disclosure

11 States require that political ads identify their source, including:

California **Massachusetts** Minnesota Washington

Hawaii Maine Vermont Virginia Montana

Colorado Arizona

Effect in 2014 Election in Richmond, California

Taglines in 2014 Election in Richmond, California

Taglines on candidate ads foiled the massive attempt by Chevron, Inc. in 2014 to take over the government of Richmond, California.

Accidents (including huge explosions) at the Chevron refinery in Richmond released toxic gases. The Richmond City Council pushed for toxic controls and sued Chevron for damages resulting from a major fire in 2012 that sent thousands of Richmond residents to hospitals.

Taglines in 2014 Election in Richmond, California

Chevron tried to take over the city government by running candidates for mayor and all city council seats. Chevron spent over \$3 million promoting its 4 candidates (\$281 per voter), outspending the other candidates by a factor of 50.

But California law required that the ads identify their major funder: Chevron, Inc.

All Chevron's candidates lost overwhelmingly.

"Blurred source of donations reveals quirk in law" (2)

<u>AP</u> - by TOM JAMES - May 11, 2018

The cloaking of campaign funds reveals a loophole in Oregon law: Anonymous donations from individuals are illegal, but donations from anonymously-run corporations are not. A company's name alone satisfies Oregon laws requiring candidates to list sources of donations, even if company documents don't list the actual owners.

State licensing laws allow corporations to be set up without listing their actual owners or beneficiaries.

"Loophole makes it tough to follow money in Oregon campaigns"

• <u>AP</u> · by COOPER GREEN · September 11, 2017

But there's a hole in the system: The public can only see single transactions on the state's website and in public records. If a candidate passes contributions to another candidate, or to a reelection fund for fellow party members, the public can no longer see the money's original donor.

These transactions are pass-throughs — allowed in unlimited quantity under Oregon law.

"Loophole makes it tough to follow money in Oregon campaigns"

AP - by COOPER GREEN - September 11, 2017

Statesman Journal analysis of campaign finance shows that candidates have utilized this system of pass-throughs more than 2,800 times in the last 3 election cycles alone, transferring \$18.7 million between themselves.

This means that more than a quarter of all money involved in legislative campaigns has seen more than one lawmaker as it moves through the system.

When asked about the practice, legislative leaders declined to discuss it.

"Blurred source of donations reveals quirk in law"

<u>AP</u> - by TOM JAMES - May 11, 2018

Anonymous campaign donations are banned in Oregon, but nearly half the money raised by a leading Republican gubernatorial candidate cannot be directly traced because it comes from two out-of-state corporations.

The two corporations have donated \$125,000 of the \$288,000 raised so far by candidate Greg Wooldridge.

Oregon Bribery Statute

ORS 162.015 Bribe giving.

(1) A person commits the crime of bribe giving if the person offers, confers or agrees to confer any pecuniary benefit upon a public servant with the intent to influence the public servant's vote, opinion, judgment, action, decision or exercise of discretion in an official capacity.

(2) Bribe giving is a Class B felony.

Oregon Bribery Statute

ORS 162.025 Bribe receiving.

(1) A public servant commits the crime of bribe receiving if the public servant:

(a) Solicits any pecuniary benefit with the intent that the vote, opinion, judgment, action, decision or exercise of discretion as a public servant will thereby be influenced; or

(b) Accepts or agrees to accept any pecuniary benefit upon an agreement or understanding that the vote, opinion, judgment, action, decision or exercise of discretion as a public servant will thereby be influenced.

Oregon Bribery Statute

ORS 162.005 Definitions.

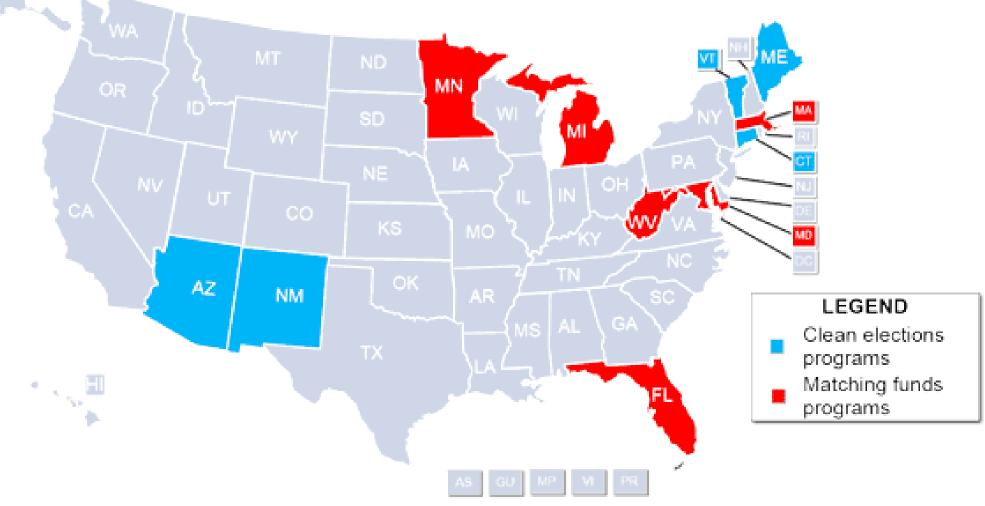
(1) "Pecuniary benefit' means gain or advantage to the beneficiary or to a third person pursuant to the desire or consent of the beneficiary, in the form of money, property, commercial interests or economic gain, but does not include a political campaign contribution reported in accordance with ORS chapter 260.

INITIATIVE PETITION 1 (2020)

Oregon laws consistent with the freedom of speech guarantee of the United States **Constitution may regulate contributions and** expenditures, of any type or description, to influence the outcome of any election; provided, that such laws are adopted or amended by an elected legislative body by a three-fourths vote of each chamber or by initiative.

honest-elections.com 503–232–5495

Public Funding States



Portland City Charter Amendment

- Prohibits contributions by corporations and other entities
- Limits candidate to receiving \$500 from any individual or PAC
- Small Donor Committees can aggregate contributions of \$100 or less and spend as desired
- Requires that 5 largest true original sources of funds (of \$500 or greater) be prominently disclosed on political advertisements

Multnomah County Amendment

- Prohibits contributions by corporations and other entities
- Limits candidate to receiving \$500 from any individual or PAC
- Small Donor Committees can aggregate contributions of \$100 or less and spend as desired
- Requires that 5 largest true original sources of funds (of \$500 or greater) be prominently disclosed on political advertisements

Supporters of PDX 26-200 (2018)



Supporters of PDX 26-200 (2018)



Press Endorsements for PDX 26-200 (2018)



Supporters of Mult 26-184

















Public Funding Cities



Seattle 2015 Initiative I-122

Limits individuals and entities to contributions of \$500 to any candidate or political committee

Prohibits contributions by persons or entities:

- with \$250,000 in city contracts (past 2 years)
- which has paid \$5,000 or more to lobby city officials (past year)

Prohibits lobbying of city by elected officials or high-level staff for 3 years after leaving office

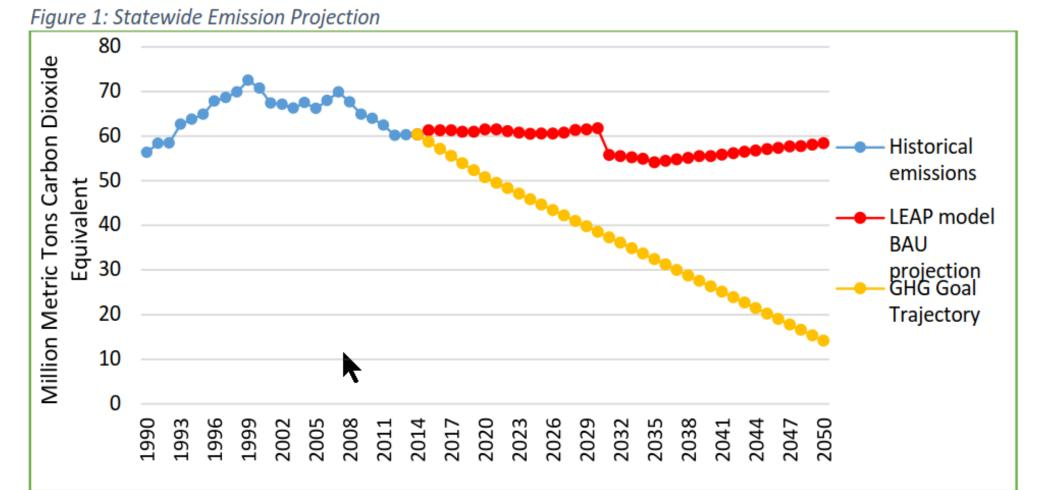
Seattle 2015 Initiative I-122: Vouchers

Each voter receives four \$25 vouchers to give to candidates who comply with:

- Iower contribution limits (\$500 for mayor, \$250 for city council)
- spending limits (\$800,000 for mayor, \$300,000 for at-large city council, etc.)

Vouchers (\$100 per voter) funded by property tax levy = \$3 million per year

Oregon Not Reducing Greenhouse Gas



Oregon Global Warming Commission 2017 Biennial Report to Legislature

OREGON IS DIESEL DIRTY

Multnomah County air ranks in worst 1% of U.S. counties for diesel particulate pollution; in worst 2% for cancer risk

Portland is the worst city nationwide for respiratory distress

Source: EPA National Air Toxics Assessment (December 2015)

OREGON IS DIESEL DIRTY Diesel Pollution in Oregon =

460 premature deaths per year

\$4.5 billion in health costs and lost productivity

Source: EPA National Air Toxics Assessment (December 2015)

Oregon is Diesel Dump

Oregon becomes dumping ground for California's old, polluting diesel big rigs (Oregonian 2015):

Oregon has become a dumping ground for California's old, polluting big diesel rigs.

About 350,000 trucks in California are being phased out because they fail to meet that state's stricter standards. Trucking companies have found willing buyers in Oregon, where environmental standards are looser.

Oregon is Diesel Dump 2

California's tighter rules, the country's toughest, are cleaning that state's air at the expense of air quality in Oregon and elsewhere. Newer trucks emit 90% less diesel soot, a known carcinogen. The U.S. EPA estimates diesel pollution prematurely kills 460 Oregonians annually.

Health problems such as lung cancer, heart attacks, pre-term and low-weight births, and asthma can be traced to exposure to the soot spewing from old diesel engines.

Oregon is Diesel Dump 3

The shift undercuts Oregon regulators' limited work to reduce the number of older, higher-polluting diesel engines, which pollute the air that Oregonians breathe.

Oregon hasn't done anything to prevent California's unwanted big rigs from coming in, despite plenty of warning. California adopted its rules in 2008.

Oregon isn't just becoming a dumping ground for old trucks. California is also requiring old off-road equipment – bulldozers, backhoes, steamrollers – to stop operating in the state, too. Those are also winding up in Oregon.

75% OF INDUSTRIAL POLLUTERS UNRESTRAINED BY OREGON

More than 75% of Oregon's largest industrial polluters are discharging waste without valid permits. Many permits are more than 20 years out of date. Several facilities have gone for decades without inspection. **Regulations for large-scale industrial** polluters were defeated in the 2017 **Oregon Legislature.**

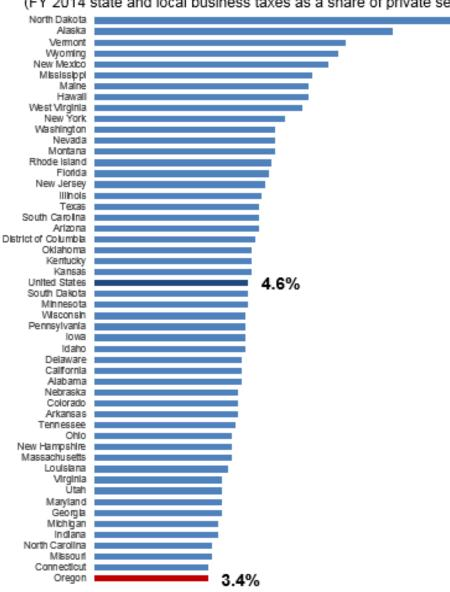
SOLID WASTE REGULATION REMOVED

The 2017 Oregon Legislature overwhelmingly voted to remove the regulatory authority for the state agency responsible for regulating the final cover and structural integrity of landfills-immediately before one of the state's largest regional landfills is scheduled to close.

Business Energy Tax Credit Fraud

A 2016 audit of the state's Business Energy Tax Credits program found that as much as \$340 million in tax credits (out of a total of \$771 million) may have been fraudulently obtained. Despite this report, no action has been taken by the Oregon Legislature to recover these funds.

Oregon's business taxes tied for lowest



(FY 2014 state and local business taxes as a share of private sector GSP by state)


Source: OCPP presentation of Council on State Taxation data.

Oregon Center for Public Policy | www.ocpp.org

TABLE 2. States with Lowest Business Tax Burdens, 2015

Rank		Business Tax Burden
1	Oklahoma	6.3%
2	Oregon	6.8%
3	North Carolina	7.0%
4	South Dakota	7.0%
5	Indiana	7.0%
6	Missouri	7.0%
7	Georgia	7.1%
8	Delaware	7.2%
9	Ohio	7.3%
10	Texas	7.3%
	U.S. State Average	8.6%

Corporate income tax drops as share of economy



1975-77

2013-15

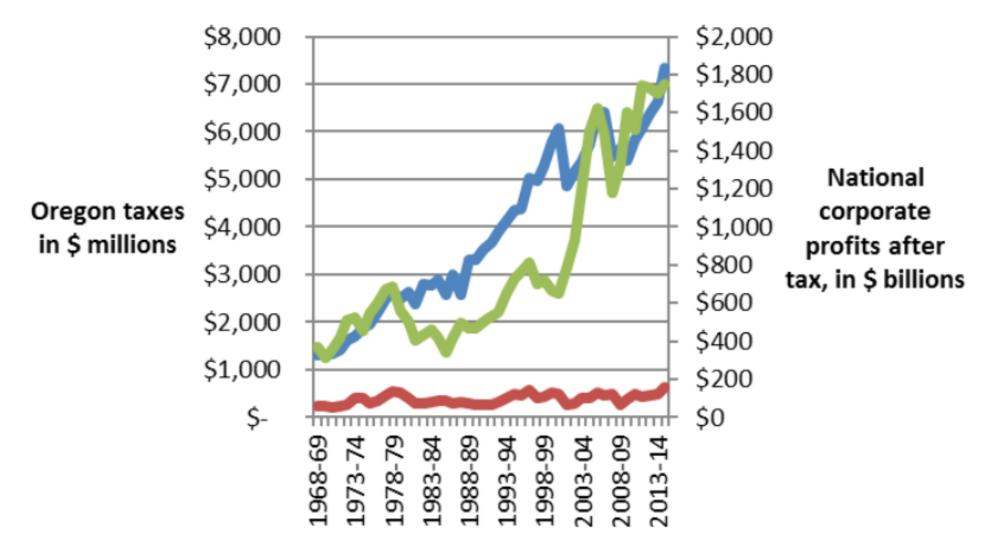
Oregon corporate income taxes as share of gross state product by biennium. Source: OCPP analysis of Bureau of Economic Analysis and Oregon Office of Economic Analysis data.

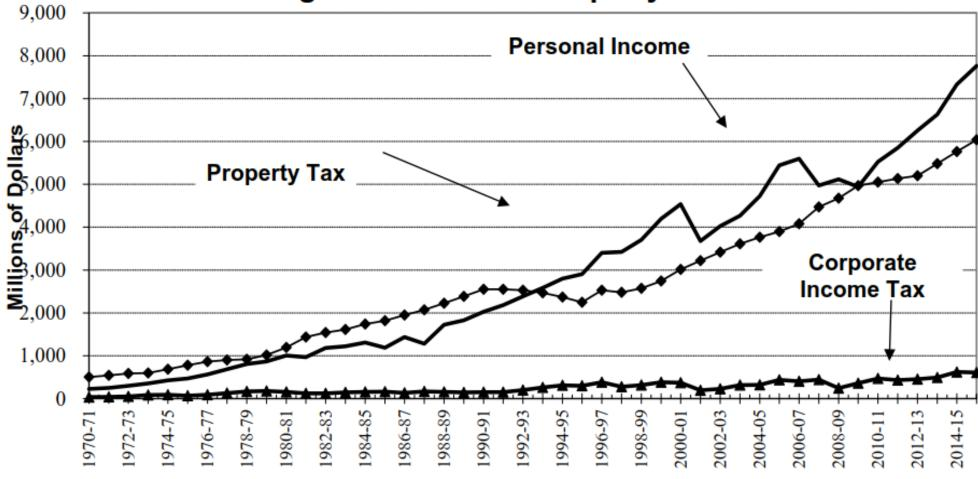
Oregon Center for Public Policy | www.ocpp.org

Personal income tax (2015 \$)

Corporate income tax (2015 \$)

National corporate profits after tax (2015 \$)






Oregon Income and Property Taxes

Fiscal Year

Business share of property taxes has declined

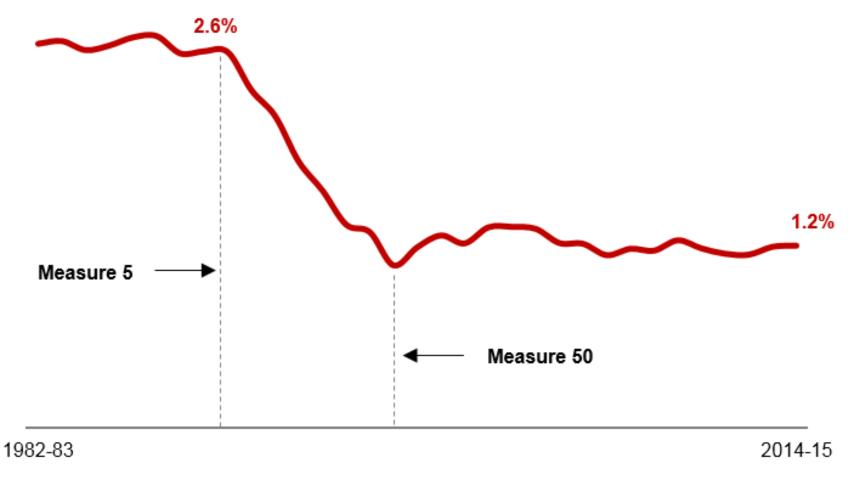


1987-88

2014-15

Share of property taxes paid by fiscal year. Figures shown do not include farm or forest property. Source: OCPP analysis of Oregon Department of Revenue data.

Measures 5 and 50 slashed business property taxes



Property taxes paid by Oregon businesses as share of gross state product. Source: OCPP analysis of Oregon Department of Revenue and Bureau of Economic Analysis data.

Oregon Center for Public Policy | www.ocpp.org

Oregon Taxes the Working Poor

- Oregon ranks 2nd highest in U.S. in share of state and local taxes paid by individuals, not business
- Oregon has the 3rd highest income taxes in U.S. for a family of 4 earning at 125% of poverty line