Oregon Fuel Action Plan

House Committee on Veterans and Emergency Preparedness

Deanna Henry Emergency Preparedness Manager

May 23, 2019





Energy Resilience and Emergency Preparedness



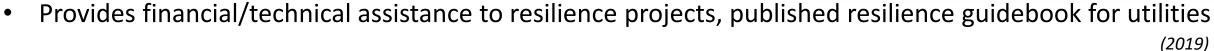


State Goal - Resiliency 2025:

Improving Our Readiness for the Cascadia Subduction Zone (CSZ) Earthquake & Tsunami

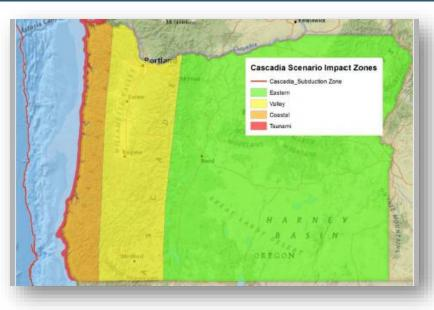
Oregon Department of Energy (ODOE)

- Supports policies and programs that strengthen energy resilience
- Leads and trains interagency energy emergency response teams



ODOE 2018 Biennial Energy Plan: Chapter 5 - Resilience

- Explores activities underway in Oregon to improve the resilience of Oregon's energy sectors when facing extreme events, while considering what more can be done to prepare
- Identifies resilience threats to energy systems CSZ event, cyber/physical attacks, and climate change



Disaster Resilience Planning: History





Awards Grants to 50 States – Fall 2009


To enhance state government energy resilience

Oregon Department of Energy (ODOE)

- Partnered with the Oregon Public Utility Commission (OPUC) and the Oregon Department of Geology and Mineral Industries (DOGAMI)
- Assessed seismic vulnerabilities and earthquake impacts on critical energy infrastructure from a 9.0 Cascadia Subduction Zone (CSZ) earthquake
- Findings went into ODOE's development of the Oregon Energy Assurance Plan (2012) and the Oregon Seismic Safety Policy Advisory Commission's (OSSPAC) development of the Oregon Resilience Plan (2013)

USDOE Definition: Resilience

"The ability of the energy critical infrastructure to absorb, adapt to, and/or rapidly recover from a potentially severe and disruptive event"

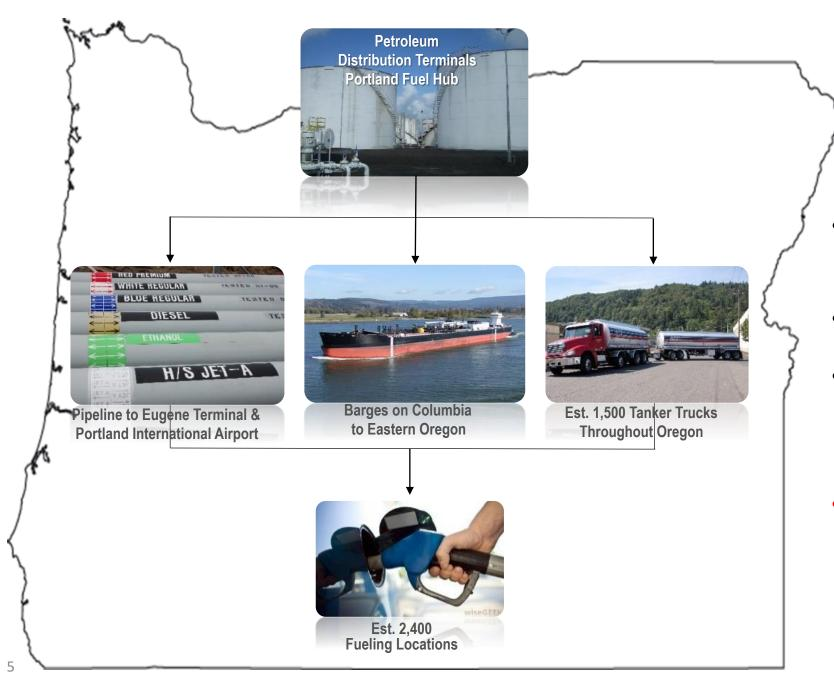






Oregon Imports 100 Percent of the State's Refined Petroleum Products

- Washington refineries supply more than 90 percent
 - ✓ About 75 percent by Olympic Pipeline to Oregon
 - ✓ Remaining product by tanker ships to Oregon
 - ✓ Portland Fuel Hub located on liquefiable soils Anticipate significant fuel supply loss post Cascadia
- Utah refineries supply less than 5 percent to eastern Oregon communities
- California refineries supply less than 5 percent to southern Oregon communities




Oregon Fuel Supply & Distribution System

- Annual fuel imports estimated at three billion gallons
- Six day fuel delivery cycle
- Product delivered throughout Oregon by pipeline, barges, and tanker trucks
- Anticipate significant impacts to distribution system post Cascadia



Oregon Fuel Action Plan Published: October 2017





- Identifies ODOE authority and responsibilities to control and direct the state's overall response to petroleum emergencies
- Provides coordination structure for federal, state, county, tribal, and petroleum industry partners
- Provides structure for fuel allocation that identifies preapproved priority users of fuel and user responsibilities
- Identifies state and county priority lifeline routes to support fuel deliveries
- Pre-designates Fuel Points of Distribution (FPOD) for receiving emergency fuel
- Plan on ODOE website www./Oregon.gov/ENERGY

Oregon Fuel Action Plan: 9 Priority Actions



Action 1	Action 2	Action 3	Action 4	Action 5	Action 6	Action 7	Action 8	Actions 9	
Notification Activation and Authorities	Public Information	Damage Assessment	Assess Fuel Needs & Determine Priorities	Outside Assistance: Fuel Supply	Fuel Conservation Measures	Temporary Waivers	Fuel Allocation	Recovery	
 Initial Notifications Activate ODOE AOC Succession & Authorities 	 ODOE Fuel Emergency Outlook Web Page Public Information Campaign – social media News conferences Telephone Information Center 	 Assess impacts to petroleum infrastructure Estimate timeline for repairs Provide fuel sector info & status updates 	 Assess fuel availability in Oregon Assess 18 state ESFs, counties, and tribal fuel needs Determine state & regional fuel priorities Governor's Disaster Cabinet 	 Identify & obtain fuel source Identify viable fuel delivery options into Oregon Identify viable options for dispensing fuel 	 Issue voluntary fuel conservation measures Issue mandatory fuel conservation measures 	- Obtain temporary environmental operational, and safety waivers as needed to ensure the timely delivery of fuel	 Review & approve/deny fuel requests (ESF Primary State Agencies, counties & tribes) Allocate fuel to approved state agencies, counties & tribes Odd/Even Fuel Allocation Fuel Request Form Provided 	 Allocate fuel to support recovery activities State Recovery Coordinating Team - SRF 6 Governor's Recovery Cabinet Terminate fuel recovery activities as appropriate 	

Fuel Allocation: Saving Lives, Restoring Critical Lifelines & Services



Challenge – Allocating fuel to emergency and essential service providers in the state involves 120 state agencies, 36 counties, 240 cities, and 9 federally-recognized tribes

Standardized Structure – Identifies three categories of priority fuel users:

- ➤ 18 Primary State Agencies overseeing critical lifelines
- ➤ 36 Counties
- 9 Federally-Recognized Tribes



Priority Fuel Users: Responsibilities



County	City	Name	Address	State	Zip	Capacity (gallons)	Fuel Type	Above Below	Backup Power	Longitude	Latitude
	Fossil	Faa	Kinzua Rd	OR	97830	1,000-4,999	Diesel	Above	POWEI	0.0000000	0.0000000
	Fossil	Fossil Fill-Up, Llc	609 W Main St	OR	97830	2000	Gasoline	Underground		-120.2138429	44.9991949
	Fossil	Fossil Fill-Up, Llc	609 W Main St	OR	97830	2000	Diesel	Underground		-120.2138429	44.9991949
	Fossil	Fossil Fuel Inc	750 6Th St	OR	97830	10,000-49,999	Petroleum Distillates	Above	10	0.0000000	0.0000000
	Fossil	Fossil Fuel Inc	750 6Th St	OR	97830	5,000-9,999	Petroleum Distillates	Above		0.0000000	0.0000000
	Fossil	Fossil Fuel Inc	750 6Th St	OR	97830	10,000-49,999	Petroleum Distillates	A Tre	()	0.000000	0.0000000
	Fossil	Fossil Fuel Inc	750 6Th St	OR	97830	5,000-9,999	Diesel Fuel High Sulfur	bove	7	0.000000	0.0000000
Wheeler	Fossil	Fossil Fuel Inc	750 6Th St	OR	97830	10,000-49,999	Diesel Fuel Low Sulfur	Above	•	0.0000000	0.0000000
Wheeler	Fossil	Fossil Fuel Inc	750 6Th St	OR	97830	10,000-49,999	Gasoline inleaded	Above		0.0000000	0.0000000
Wheeler	Fossil	Wheeler County	115 1St St	OR	97830	500-999	Gasoline	Above		-120.2188156	44.9998682
Wheeler	Fossil	Wheeler County	115 1St St	OR	97830	500-999	Qiesa Fuel	Above		-120.2188156	44.9998682
Wheeler	Kimberly	Faa	Se 1/4 Section 3	OR	97848	1,000-4,999	Diese	Above		0.0000000	0.0000000
Wheeler	Mitchell	Fossil Fuel Inc	101 Main St	OR	97750	1,000-4,999	Petroleum Distillates	Above		-120.1543244	44.5667935
Wheeler	Mitchell	Fossil Fuel Inc	101 Main St	OR	97750	000 1,999	Petroleum Distillates	Above		-120.1543244	44.5667935
Wheeler	Mitchell	Fossil Fuel Inc	101 Main St	0	97 750	1,000-4,999	Petroleum Distillates	Above		-120.1543244	44.5667935
Wheeler	Mitchell	Fossil Fuel Inc	101 Main St	ol	97750	1,000-4,999	Diesel Fuel Low Sulfur	Above		-120.1543244	44.5667935
Wheeler	Mitchell	Fossil Fuel Inc	101 Main St	OR	97750	1,000-4,999	Gasoline Unleaded	Above		-120.1543244	44.5667935
Wheeler	Mitchell	Fossil Fuel Inc	101 Main t	OR	97750	1,000-4,999	Diesel Fuel High Sulfur	Above		-120.1543244	44.5667935
Wheeler	Mitchell	Wheeler County	500 (W) 26	OR	97750	500-999	Gasoline	Above		-120.1593730	44.5685329
Wheeler	Mitchell	Wheeler County	5 0 Nav 6	OR	97750	500-999	Diesel Fuel	Above		-120.1593730	44.5685329
Wheeler	Spray	Lazy Wol Re ft L	Willow Hwy 19	OR	97874	10,000-49,999	Gasoline Unleaded	Above		-119.7936725	44.8331353
Wheeler	Spray	Lazy Yolf Resort Lic	607 Willow Hwy 19	OR	97874	1,000-4,999	Diesel Fuel Low Sulfur	Above		-119.7936725	44.8331353
Wheeler	Spray	Lane ilk Norket Lic	800 Willow St	OR	97874	1000	Gasoline	Underground		-119.7941967	44.8349497
Wheeler	Spray	Lone Elk Market Llc	800 Willow St	OR	97874	1000	Diesel	Underground		-119.7941967	44.8349497
Wheeler	Spray	Spray School District 1	E Pine & Hwy 19	OR	97874	500-999	Diesel	Above		0.0000000	0.0000000
Wheeler	Spray	Wheeler County	917 Willow St	OR	97874	500-999	Gasoline	Above		-119.7950611	44.8368651
Wheeler	Spray	Wheeler County	917 Willow St	OR	97874	500-999	Diesel Fuel	Above		-119.7950611	44.8368651

Prior to an Emergency

- Assess fuel needs for critical missions for sector or jurisdiction of responsibility
- Identify all fueling locations by county – Initial fuel source for life safety missions (ODOE Fuel Database)
- Estimated 3 weeks before bulk fuel supplies can be brought into some communities
- Counties to develop fuel management and distribution plans

Emergency Fuel Purchases



Statewide Fuel Procurement Contract Renewal: Updated language

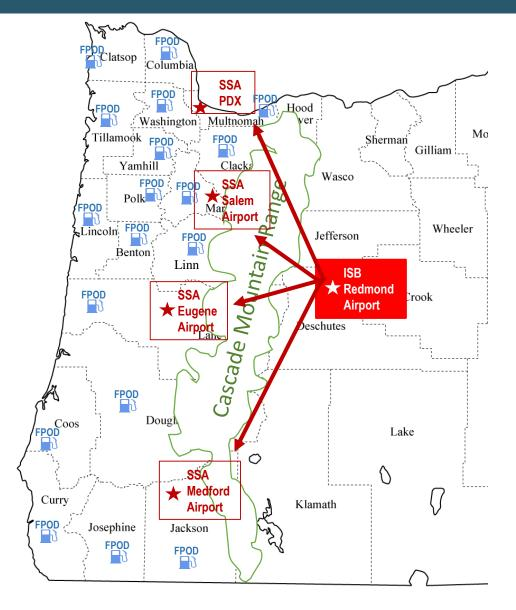




- Now References Oregon Revised Statutes 176.750-785
 - ➤ 176.750-785 ODOE authority to implement the Oregon Fuel Action Plan to direct the allocation of all fuel stockpiles throughout the state
- Suppliers to provide prompt and immediate delivery of products and services governing states of emergencies and disasters to the State and participating agencies (includes 30 of 36 counties)
 - State/participating agencies reserve the right to obtain fuel from any source
 - Suppliers are not entitled to any claim or lost profits for fuel procured from other sources
- Suppliers to work with ODOE to develop statewide fuel distribution plan by county

Fuel Strategy: Air Response





INITIAL AIR RESPONSE ACTIVITIES

Required Support: Federal, Military, and Industry

Bulk Fuel Source – Outside Region

- Bulk fuel "pushed" into the federal Incident Support Base (ISB) - Redmond Municipal Airport
- Initial daily bulk fuel push into Oregon, Washington, and Idaho (Defense Coordinating Element Region 10 projections)
 - ➤ Unleaded gasoline est. 75,000 gallons
 - ➤ Diesel est. 400,000 gallons
- ODOE directs fuel movement from federal ISB to State Staging Areas and to the pre-designated Fuel Points of Distribution (FPOD) in the impacted counties

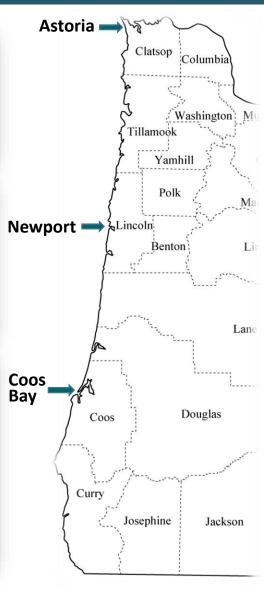
Fuel Strategy: Oregon Coast











U.S. MARITIME ADMINISTRATION & INDUSTRY ASSETS

Fuel Source: Outside Region

Maritime Assets – Deliver bulk fuel and operate portable fueling points along the Oregon Coast

- ➤ Ready Reserve Force ships out 7 10 days of notification
- Larger MARAD vessels ship out within 30 days of notification

Industry Assets – Supports Federal/Military Response

- Foster Fuels supports the Defense Logistics Agency for bulk fuel operation, distribution and storage under FEMA's Fuel Contract
- Crowley Maritime Corporation supports Navy on "over the shore" bulk fuel operation, distribution, and storage

Fuel Strategy: Central & Eastern Oregon



VIABLE CRITICAL INFRASTRUCTURE

Working Transportation, Power & Communications Systems

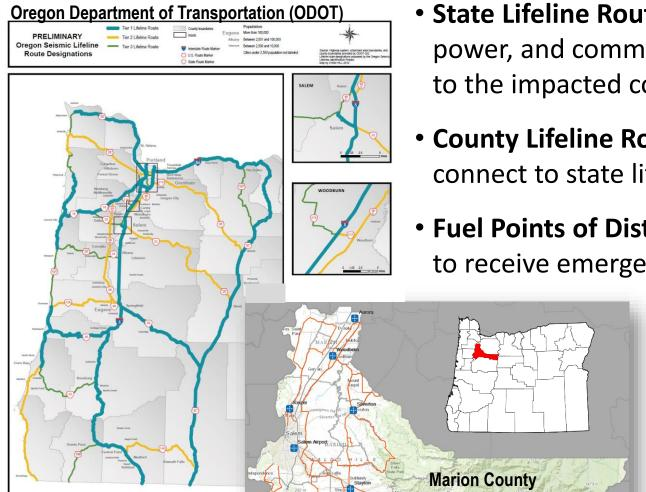
Fuel Source: Pasco Distribution Terminal-Petroleum Industry

- Reliant on petroleum industry to meet fuel demands
- Implement voluntary & mandatory fuel conservation measures if needed
- Implement Odd/Even Fuel Allocation Program if needed
- Implement public information campaign to reduce fuel consumption



Fuel Strategy: State & Local Lifeline Routes





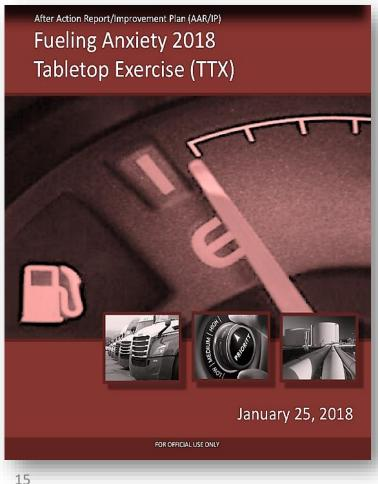
- State Lifeline Routes Guide initial repairs on the transportation, power, and communication systems to support the delivery of fuel to the impacted communities
- County Lifeline Routes Counties identify local priority routes that connect to state lifeline routes
- Fuel Points of Distribution (FPOD) Counties pre-designate FPODs to receive emergency fuel supplies
 - Marion County Example:
 - ➤ Identified Tier 1 priority routes connecting to state lifeline routes
 - Pre-designated 9 FPODs to receive emergency bulk fuel supplies

ODOE has data from 26 of 36 counties

Oregon Fuel Action Plan: Tested







January 25, 2018 Fueling Anxiety Tabletop: 100 Participants

- 4 Federal Agencies
- 16 **State** Departments
- 15 **County** Departments
- 17 City Departments and Regional Organizations
- 14 **Private Sector** Companies

State Fuel Planning Gaps and Lessons Learned - Highlights

- Need to establish fuel allocation Priorities
- Need to Develop Statewide Fuel Distribution Strategy to Priority **End Users**
- Need for additional tabletop exercise with federal, state, local, and industry partners

Oregon Fuel Action Plan: Tested







State Fuel Planning Gaps and Lessons Learned - Highlights

- Need to identify a temporary location for a Fuel Hub post Cascadia
- Industry Identified Requirements for Alternate Fuel Hub:
 - > Upriver on stable soils within close proximity to current location
 - Access to waterway and rail systems
 - Government support



ODOE Supports OSSPAC CEI Hub Resilience Work



- To Sponsor Collaborative Educational Workshop with Fuel Industry
 - ✓ Explain government's role in post-disaster fuel management
 - Identify incentives to allow industry to make seismic resiliency a priority
 - Consider locations for a temporary Fuel Hub with industry input
- To Sponsor Cascadia Tabletop Exercise with Fuel Industry

Oregon Fuel Action Plan: In Progress











Published Oregon Fuel Action Plan Attracts Additional Private Industry Partnerships

- Propane Oregon Propane Association engages ODOE to identify strategies for the propane sector to support statewide disaster response and recovery activities
- Barge Service Port of Portland and barge companies engage ODOE to identify strategies for the use of barges to support statewide disaster response and recovery activities
- Rail Systems Rail companies engage ODOE to identify strategies for using rail cars to store, deliver, and dispense diesel, ethanol, and propane to support statewide disaster response and recovery activities

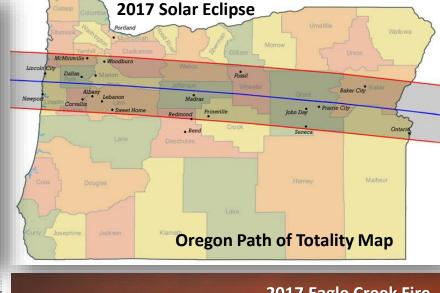
Requirement: Industry must be resilient to support statewide disaster activities post CSZ

Oregon Fuel Action Plan: Scalable for All Hazards

Plan strategies designed for all levels of emergencies that result in fuel disruptions and shortages

- ODOE validated plan strategies and procedures in response to extreme weather and actual events
 - December 2016 Winter Storm
 - August 21, 2017 Solar Eclipse
 - Summer 2017 Statewide Fire Response
 - Spring 2019 Storm










Oregon Fuel Action Plan Activated: 2016 Winter Storm

Snow storm caused wide-spread power outages shutting down Portland Fuel Hub - Kinder Morgan unable to pipe jet fuel to the Portland International Airport (PDX)

- ODOE worked with Portland General Electric (PGE) to ensure power restoration to the Fuel Hub was top priority
 - PGE provided status reports to ODOE and Kinder Morgan
 - ➤ PGE worked 24/7 to restore power
 - Kinder Morgan delivered jet fuel to PDX before the airport ran out



Oregon Fuel Action Plan Activated: 2017 Solar Eclipse



Influx of visitors to Oregon for the Solar Eclipsed on August 21, 2017 impacted 16 counties resulting in traffic congestion, strain on public safety services, and spot shortages in fuel

- ODOE worked with industry, state, and local partners before, during, and after the event:
 - Supply/Distribution maximized supply volumes to meet anticipated demand, increased number of deliveries, and modified delivery schedules to avoid traffic congestion
 - Situational Awareness monitored supply and distribution problems in 16 Oregon counties
 - ➤ Public Messaging Developed messages for visitors/residents/public safety agencies on best practices to meet fuel needs; used social media to track and dispel rumors and issue accurate fuel information
 - Waiver Secured 5-day Hours of Service Waiver from the Oregon Department of Transportation

Oregon Fuel Action Plan Activated: 2017 Fire Season

Eagle Creek Fire at Cascade Locks was started by a teenager igniting fireworks destroying approximately 50,000 acres shutting down the Columbia River and Interstate 84

- ODOE worked with ODOT and fuel distributors to ensure alternate routes were available to complete deliveries
- ODOE worked with the Coast Guard to ensure 3 fuel barges were vetted and cleared for passage despite the Shutdown Order of the Columbia River
 - ➤ Barge transporting 420,000 gallons of ethanol
 - Barge transporting 900,000 gallons of Jet A
 - ➤ Barge transporting 1,596,000 gallons of diesel






Oregon Fuel Action Plan: 2019 Spring Storm

Record-setting snow in the south Willamette Valley caused widespread power outages making propane deliveries for backup generators at critical facilities and snowed-in communities difficult

- ODOE worked with ODOT, Oregon Emergency
 Management, Lane County Emergency Services, and
 Ferrellgas to deliver propane
- Poor road conditions prevented the use of bobtails
 (3,000 gallon capacity) to deliver propane to critical radio
 sites supporting the state's radio system, fire service, and
 other emergency providers responding to the storm
- Event highlighted extreme difficulty delivering propane to critical facilities in a post-Cascadia environment



Oregon Fuel Action Plan: Next Steps







Next Oregon Fuel Action Plan Update: Estimated 2020-2021 Timeframe

- Incorporate lessons learned from exercises, real events, and new fuel strategies identified
- Test and validate revised Oregon Fuel Action Plan strategies and procedures in 2022 Cascadia Rising Exercise
- Incorporate lessons learned from Cascadia Rising 2022 and publish 2nd edition of the Oregon Fuel Action Plan by December 2022
- Continue aligning Oregon Fuel Action Plan with agency and CEI Hub resilience work

Plan Update & Training

Oregon Fuel Action Plan

Deanna Henry

Emergency Preparedness Manager 503-932-4428 Mobile deanna.henry@oregon.gov



