


Impacts of State-Wide Funding

- Impacting 43,600 students over biennium (92,000)
 - Support for ALL students and schools
 - High quality, inclusive programing
 - Support for better educational experiences
 - Statewide provider capacity
 - Value added educational benefits to K-12
 - Oregon outdoor economy career pathway
 - High school student involvement & support

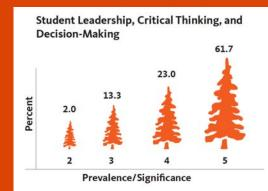


- \$3.45 million in leveraged funds (first biennium)
- Partner Support

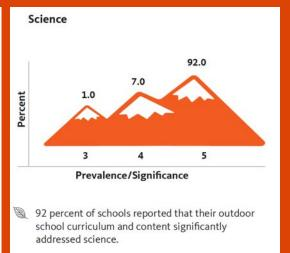


Outdoor School First Biennium

- 130 new schools
- 14,000 new students



When asked to rate the development of students' leadership, critical thinking, and decision-making skills, early 85 percent of schools rated this a 4 or a 5.



BY THE NUMBERS

CATEGORIES	2017-2018¹	2018-2019 ²	2018-2019³
School districts receiving funding	128 of 197	146 of 197	147
Schools funded	385	490	512
Number of students	30,739	42,456	43,643
Number of days outside	115,131	167,126	171,283
State sponsored charters*	2 of 4	3 of 4	3 of 4

*All four participated in the first two years of the program.

²Applications as of July 31, 2018

³Applications as of January 1, 2019













¹Actual participation for 2017-2018

Benefits of Full Programming

National and International Studies

- 3-day vs 5-day residential program comparison:
 - Interest in learning
 - Environmental stewardship
 - Knowledge & awareness
 - Differences still pronounced after 3 months

Oregon Studies

- Time outside & programming length associated with:
 - 。 Locus of control
 - Environmentally responsible behavior
 - Sensitivity & awareness
- Outdoor school evaluation; 3-day vs. 5 or 6-day
 - Environmental learning
 - _o 21st Century Skills: collaboration & communication
 - Positive school behaviors













WHAT QUESTIONS ARE THERE?

