

**Eastern Oregon University Portland State University** Oregon Institute of Technology **Oregon State University** Southern Oregon University University of Oregon **Western Oregon University** 











### Building Opportunity for Oregon Students

Public University Capital Construction

Joint Ways and Means Subcommittee on Capital Construction

May 3, 2019





### Presenters




### Ana Karaman

- Vice President of Finance and Administration
- Western Oregon University

### Dan Zalkow

- Associate Vice President for Planning, Construction, and Real Estate
- Portland State University



## University Campus Planning



















**CAMPUS MASTER PLAN** 





### Strategic Planning

- Different planning processes
- Dynamic environment on campuses
- Internal and external stakeholders
- Local and state requirements
- Campus initiatives (e.g. sustainability, retention, accessibility, equity and diversity)





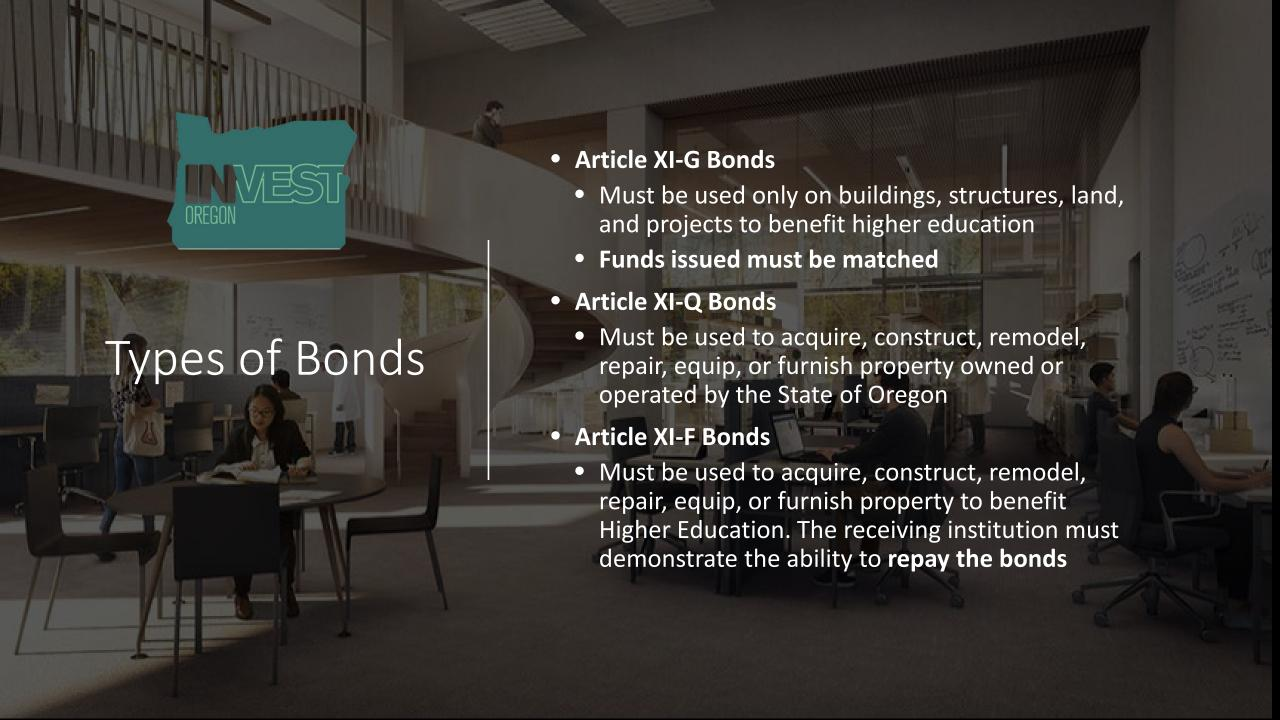


# Strategic Planning

PSU Example

Adds Space?	General Pool Classrooms	Research Space Created	Promotes Student Success	Addresses Programmatic Needs	Recruitment/ Retention	Addresses DM	Improves Accessibility	Helps Consolidate or Align Units	Improves Adaptability	Improves Space Efficiently
Y	М	М	Н	Н	М	Н	Н	Н	М	M
Υ	М	L	Н	Н	Н	Н	Н	Н	Н	Н
N	ш	L	М	M	М	L	L	L	M	L
Υ	М	М	Н	Н	Н	L	L	Н	M	

- Two-year planning cycle
- Campus Planning Office analysis
- Deferred maintenance backlog (list of 600 items in 50 buildings)
- Stakeholder interviews
- Other funding opportunities (e.g. grants, philanthropy)
- External partnerships
- Capital Advisory Committee
- Project Prioritization
- President and Board of Trustees
- Integration with HECC



# Share of State Assets at Public Universities

















# State Agencies 29.2M GSF Owned and Leased

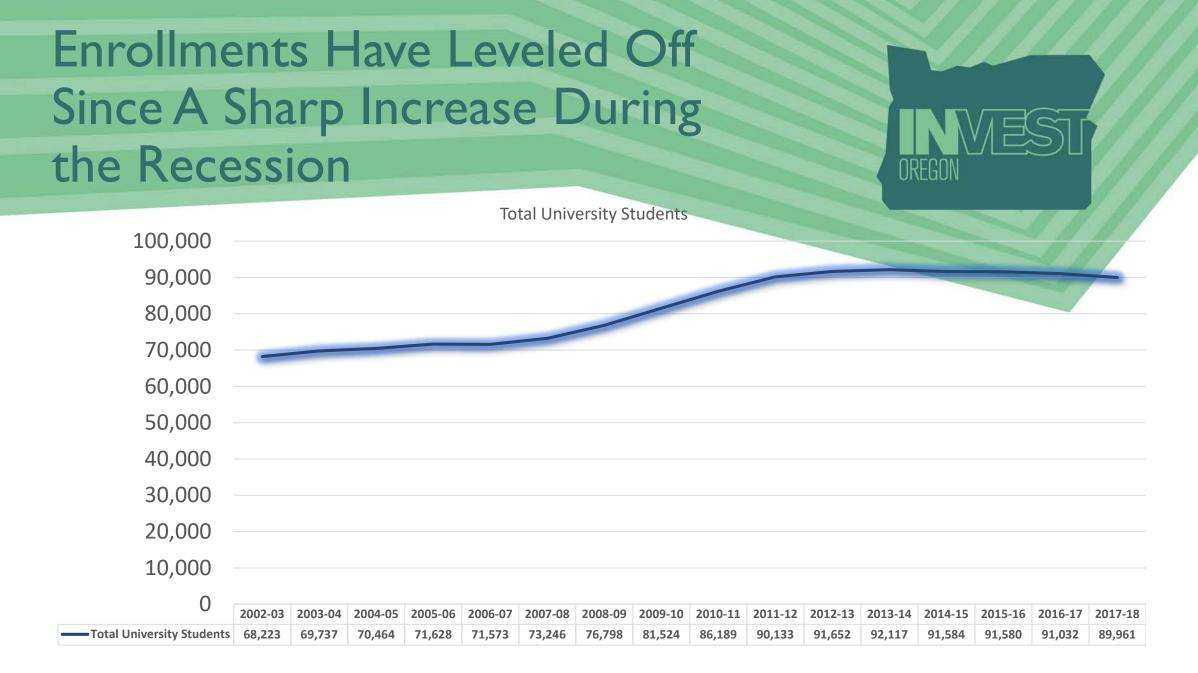
Higher Education 28.8M GSF Owned and Leased Judicial/Legislative 450K GSF Owned and Leased











Source: Higher Education Coordinating Commission, 2019

### Capital Improvement & Renewal









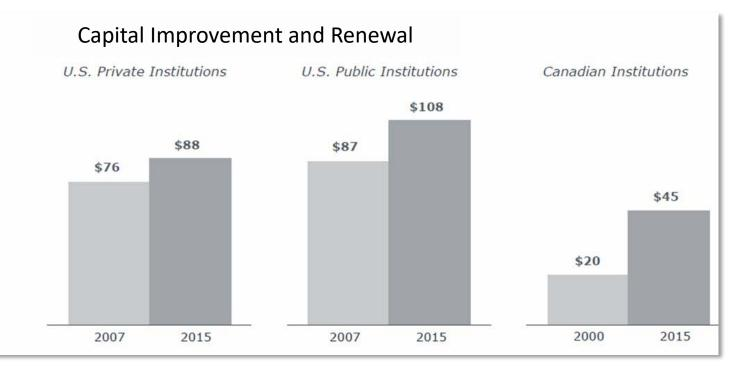




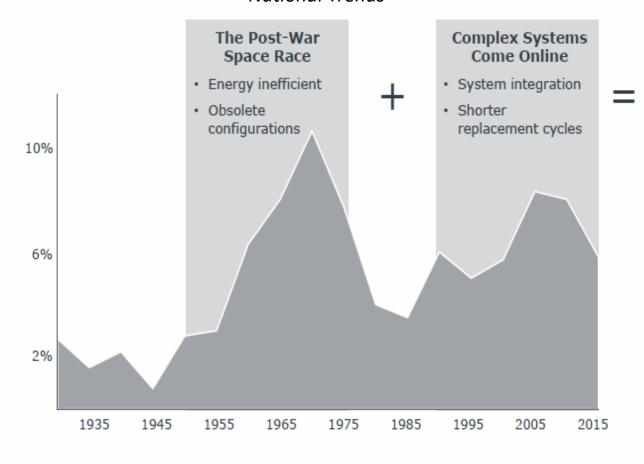




Capital Improvement and Renewal



### Percentage of Total Higher Ed Space by Year of Construction National Trends



Crisis in
Capital
Improvement
and Renewal
Backlog

### Capital Improvement and Renewal

- Total Operating Funding
- Balancing Requirements with Cost
- Policy
- Age and Condition
- Efficiency

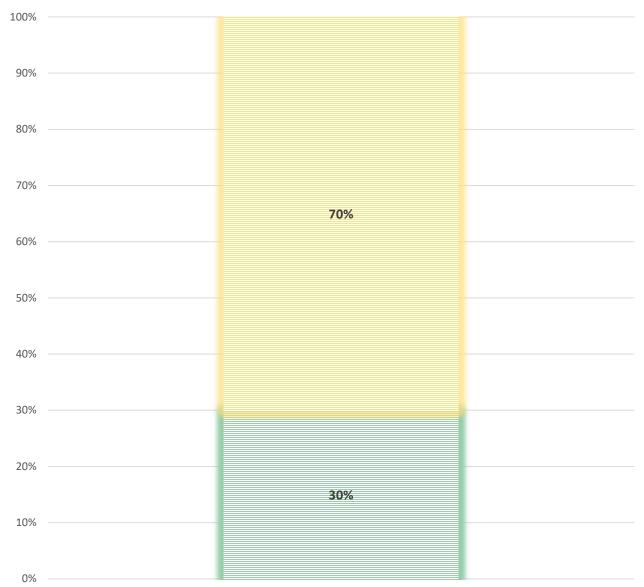




# Aging Facilities

70% of Oregon Public University E&G Buildings are > 25 years old

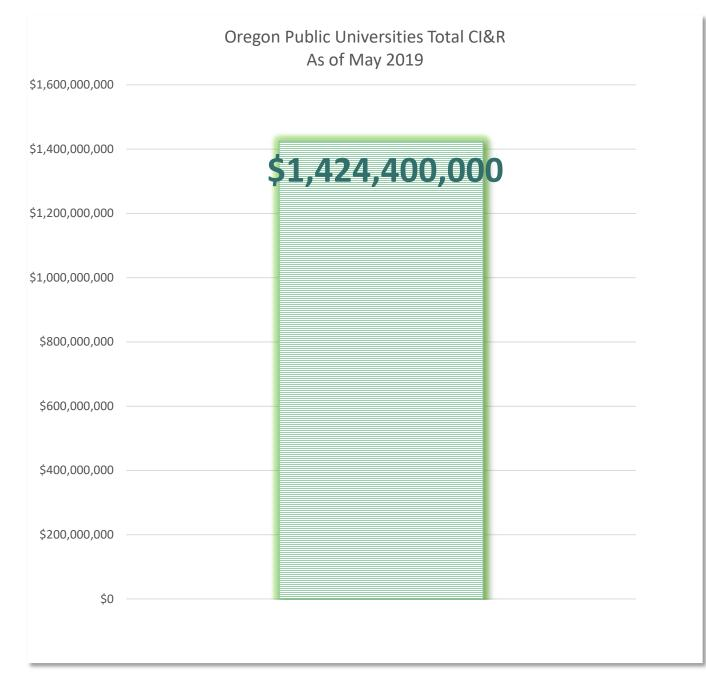
#### Oregon Public Universities E&G Buildings 25 years and older vs Buildings under 25 years





### Capital Improvement and Renewal

Over \$1.4 Billion in Capital Improvement and Renewal



Source: Higher Education Coordinating Commission, 2019



\$65 Million

for Capital

Improvement and

Renewal



Capital improvement and renewals, compliance with building codes, safety and security improvements, accessibility improvements, and academic space modernization.



This funding provides universities the opportunity to upgrade building systems and reduce operational costs, reduce a building's environmental footprint, and reduce the significant backlog of deferred maintenance.



Reserve up to \$300 Million for 2020



The HECC has approved nearly \$300 Million in Capital Projects for this biennium in addition to CI&R.



Growing and maintaining capital infrastructure benefits students, families, and the state.

**Boivin Hall Rehabilitation** 

Student Success Center

**Project** 

Capital Improvement & Renewal

Cordley Hall Renovation, Phase II

Huestis Hall Deferred Maintenance

Physical Education Building Addition &

Arts and Education Complex

SB1 Renovation & Expansion

Music Hall - Mechanical & ADA

Student Success Center

Britt Hall - Mechanical

Replacement

Land Development

Cascade Hall Demolition

Inlow Hall Grand Staircase

Remodel

Inlow Hall Renovation, Phase II

Institution

Αll

**OSU** 

OIT

WOU

UO

**OSU** 

EOU

**PSU** 

WOU

SOU

OSU-CC

SOU

SOU

EOU

OSU-CC

HECC Rubric Score

75.14

74.00

72.00

71.22

69.14

69.00

67.29

66.33

61.00

60.00

57.00

45.00

43.00

38.91

62.07

Average/Total:

PRIORITIZED 2019-21 PUBLIC UNIVERSITY CAPITAL PROJECT REQUESTS

XI-G

\$ 28,000,000 |\$

1,760,000

\$ 2,000,000

6,000,000

\$ 35,000,000 |\$

\$ 10,000,000

3,000,000

\$ 5,000,000

**State-Paid Debt** 

XI-Q

65,000,000 \$

15,840,000 \$

48,000,000 \$

9,500,000 | \$

63,000,000 \$

9,000,000 | \$

8,000,000 | \$

7,000,000 \$

4,000,000 | \$

2,500,000 \$

3,000,000 \$

\$ 17,500,000 **\$ 17,500,000 \$** 

\$ 90,760,000 |\$ 262,340,000 |\$ 353,100,000 |\$ 91,760,000 |91,760,000

**Project Total** 

65,000,000 \$

9,500,000 \$

8,000,000 \$

4,000,000 \$

2,500,000 \$

3,000,000 \$

**Campus Match** 

Gifts/Other | Project Total |

**28,000,000** \$ 28,000,000 **\$ 28,000,000 \$** 

**17,600,000** \$ 1,760,000 **\$ 1,760,000 \$** 

**54,000,000** \$ 6,000,000 **\$ 6,000,000 \$** 

**35,000,000** \$ 35,000,000 **\$ 35,000,000 \$** 

**12,000,000** \$ 3,000,000 **\$ 3,000,000 \$** 

**12,000,000** \$ 5,000,000 **\$ 5,000,000 \$** 

**73,000,000** \$ 10,000,000 **10,000,000** 

10,000,000 **\$ 12,000,000 \$ 3,000,000 \$ 3,000,000 \$** 

**Project Total - All Funding** 

65,000,000

56,000,000

19,360,000

15,000,000

60,000,000

70,000,000

9,500,000

83,000,000

15,000,000

8,000,000

17,000,000

4,000,000

2,500,000

3,000,000

17,500,000

444.860.000



Eastern Oregon University
Portland State University
Oregon Institute of Technology
Oregon State University
Southern Oregon University
University of Oregon
Western Oregon University









### Thank You

Questions? Contact:
Dana Richardson, Executive Director
Oregon Council of Presidents
richardsond@wou.edu



Oregon TECH