

2019-2021 Legislative Request Budget

Agency 14200 Legislative Counsel Committee Dexter A. Johnson, Legislative Counsel

INTRODUCTORY INFORMATION	
Table of Contents	i
Certification Form	
LEGISLATIVE ACTION	
Budget Report and Measure Summary-79th Legislative Assembly	
HB 5017-A Legislative Appropriation (2017 Regular Session)	
HB 5006-A Legislative Budget Adjustment (2017 Regular Session)	
HB 5201-A Legislative Budget Adjustment (2018 Regular Session)	61
AGENCY SUMMARY	
Agency Summary Narrative	
Budget Summary Graphics	
Mission Statement & Statutory Authority	
2019-21 Short-Term Plan	
Criteria for 2019-21 Budget Development	127
Key Performance Measures for Reporting Year 2018	
Summary of 2019-21 Budget (ORBITS BDV104) – Biennial Budget Summary	
Summary of 2019-21 Budget (ORBITS BDV104) – General Program	
Summary of 2019-21 Budget (ORBITS BDV104) - ORS Publications	
Summary of 2019-21 Budget (ORBITS BDV104) – Legislative Publications	
Program Prioritization for 2019-21 (107BF23) – Agency-wide Programs	
Program Prioritization for 2019-21 (107BF23) – General Program	

AGENCY SUMMARY (Continued)	
Program Prioritization for 2019-21 (107BF23) - ORS Publications	
Program Prioritization for 2019-21 (107BF23) – Legislative Publications	
Reduction Options	
2017-19 Organizational Chart	155
2019-21 Organizational Chart	156
Agency-wide Program Unit Summary (ORBITS BPR010)	
REVENUES	
Revenue Discussion	
Detail of Other Funds Revenue (ORBITS BPR012 and 107BF07)	
GENERAL PROGRAM	
2017-19 General Program Organizational Chart	
2019-21 General Program Organizational Chart	
General Program Narrative and Performance Measures	
Essential Packages	
No. 010 Non-PICS PS / Vacancy Factor	
Package Description / 2021-23 Fiscal Impact	171
Fiscal Impact Summary (ORBITS BPR013)	
No. 031 Standard Inflation	
Package Description / 2021-23 Fiscal Impact	
Fiscal Impact Summary (ORBITS BPR013)	

GENERAL PROGRAM (Continued)	
No. 091 Statewide Adjustment to State Government Service Charge Assessments and DAS Service Charg	es
Package Description / 2021-23 Fiscal Impact	171
Fiscal Impact Summary (ORBITS BPR013)	176
No. 092 Statewide Adjustment to Attorney General Charges	
Package Description / 2021-23 Fiscal Impact	171
Fiscal Impact Summary (ORBITS BPR013)	177
Detail of Other Funds Revenue (ORBITS BPR012 and 107BF07)	178
ORS PUBLICATIONS	
2017-19 ORS Publications Organizational Chart	181
2019-21 ORS Publications Organizational Chart	
ORS Publications Program Description	
Essential Packages	
No. 010 Non-PICS PS / Vacancy Factor	
Package Description / 2021-23 Fiscal Impact	
Fiscal Impact Summary (ORBITS BPR013)	
No. 031 Standard Inflation	
Package Description / 2021-23 Fiscal Impact	
Fiscal Impact Summary (ORBITS BPR013)	186
Detail of Other Funds Revenue (ORBITS BPR012 and 107BF07)	
LEGISLATIVE PUBLICATIONS	
Legislative Publications Program Description	

LEGISLATIVE PUBLICATIONS (Continued) Essential Packages
No. 031 Standard Inflation
Package Description / 2021-23 Fiscal Impact 189
Fiscal Impact Summary (ORBITS BPR013) 190
Detail of Other Funds Revenue (ORBITS BPR012 and 107BF07) 191
SPECIAL REPORTS
Affirmative Action Report (107BF02) 193
ORBITS Special Reports
Summary Cross Reference Listing and Packages (BSU003A)
Policy Package List by Priority (BSU004A) 197
Budget Support – Detail Revenues and Expenditures (BDV103A) 199
Version/Column Comparison Report – Detail (ANA100A)
Package Comparison Report – Detail (ANA101A)
PPDB PICS System Reports
Summary List by Package by Summary XREF (PPDPLBUDCL)
Summary List by Package by Agency (PPDPLAGYCL)

CERTIFICATION

I hereby certify that the accompanying summary and detailed statements are true and correct to the best of my knowledge and belief and that the accuracy of all numerical information has been verified.

AGENCY NAME	900 Court St NE S-101, Salem, OR 97301 AGENCY ADDRESS	· · · · · · · · · · · · · · · · · · ·
Deta Gillen	Legislative Counsel	
SIGNATURE	TITLE	

This Page Intentionally Left Blank

_____ Agency Request ____X_ Governor's _____ Legislatively Adopted

79th Oregon Legislative Assembly – 2017 Regular Session

HB 5017 A BUDGET REPORT and MEASURE SUMMARY

Joint Committee On Ways and Means

Action Date:	07/01/17
Action:	Do pass with amendments. (Printed A-Eng.)
House Vote	
Yeas:	9 - Gomberg, Holvey, Huffman, McLane, Nathanson, Rayfield, Smith G, Whisnant, Williamson
Exc:	2 - Smith Warner, Stark
Senate Vote	
Yeas:	12 - DeBoer, Devlin, Frederick, Girod, Hansell, Johnson, Manning Jr, Monroe, Roblan, Steiner Hayward, Thomsen, Winters
Prepared By:	Robert Otero, Department of Administrative Services
Reviewed By:	Theresa McHugh, Legislative Fiscal Office

Legislative Branch Agencies 2017-19

_

This summary has	HB 5017 A		
			1 of 16
Agency Request	X Governor's	Legislatively Adopted	Budget Page

3

Carrier: Rep. Fahey

Budget Summary*

Budget Summary*		5-17 Legislatively proved Budget ⁽¹⁾	2017	-19 Current Service Level		7-19 Committee commendation	Co	ommittee Change fro Approve	
egislative Assembly	-P1	noved budget		Level	i i i i i i i i i i i i i i i i i i i	commendation		\$ Change	% Change
General Fund	\$	44,220,552	\$	46,348,363	\$	41,692,963	\$	(2,527,589)	(5.7%)
Other Funds Limited	\$	223,530	\$	26,570	\$	26,570	\$	(196,960)	(88.1%)
Other Funds Nonlimited	\$	96,360	ŝ	115,520	\$	115,520	\$	19,160	19.9%
otal	\$	44,540,442	\$	46,490,453	\$	41,835,053	\$	(2,705,389)	(6.1%)
egislative Administration Committee									
General Fund	\$	33,756,147	\$	21,052,003	\$	24,336,204	\$	(9,419,943)	(27.9%)
Seneral Fund Debt Service	Ś	6,917,060	\$	12,873,776	\$	12,873,776	\$	5,956,716	86.1%
ther Funds Limited	\$ \$ \$	3,085,084	\$	1,779,757	\$	2,778,495	\$	(306,589)	(9.9%)
ther Funds Debt Service	ś	2,409,941	s	1,192,375	\$	1,192,375	Ś	(1,217,566)	(50.5%)
ther Funds Nonlimited	\$	614,106	ŝ	390,658	\$	390,658	Ś	(223,448)	(36.4%)
ther Funds Debt Service Nonlimited	\$	4,897,766	ŝ		\$		Ś	(4,897,766)	(100.0%)
otal	\$	51,680,104	\$	37,288,569	\$	41,571,508	\$	(10,108,596)	(19.6%)
egislative Counsel Committee									
General Fund	\$	11,580,183	\$	12,745,700	\$	12,785,719	\$	1,205,536	10.4%
ther Funds Limited	\$	1,552,105	\$	1,638,291	\$	1,638,291	\$	86,186	5.6%
ther Funds Nonlimited		526,136	ŝ	554,913	\$	554,913	ŝ	28,777	5.5%
otal	\$	13,658,424	\$	14,938,904	\$	14,978,923	\$	1,320,499	9.7%
egislative Fiscal Officer		4,576,706	\$	4,989,962	~	4 201 270	A	(275,328)	10 0011
ieneral Fund	\$				\$	4,301,378	\$		(6.0%)
ther Funds Limited	\$	3,530,895	\$	3,779,805	\$	3,779,805	\$	248,910	7.0%
otal	\$	8,107,601	\$	8,769,767	\$	8,081,183	\$	(26,418)	(0.3%)
egislative Policy and Research Committe				0.700.460					
ieneral Fund	\$	-	\$	9,792,462	\$	8,892,462	\$	8,892,462	100.0%
otal	\$		\$	9,792,462	\$	8,892,462	\$	8,892,462	100.0%
egislative Revenue Officer									
eneral Fund	\$	2,738,657	\$	3,286,432	\$	3,036,432	\$	297,775	10.9%
otal	\$	2,738,657	\$	3,286,432	\$	3,036,432	\$	297,775	10.9%
egislative Commission On Indian Service	25								
ieneral Fund	\$	508,295	\$	539,068	\$	539,068	\$	30,773	6.1%
ther Funds Limited	\$	6,784	\$	7,035	\$	7,035	\$	251	3.7%
otal	\$	515,079	\$	546,103	\$	546,103	\$	31,024	6.0%
									HB 5017 A
									2 of 16
A	gency Req	uestX	Gove	ernor's	Legisl	latively Adopted			Budget Pa

Budget Summary*	2015-17 Legislatively Approved Budget ⁽¹⁾	2017-19 Current Service Level	2017-19 Committee Recommendation	Committee Change from 2015 Approved	-17 Leg.
osition Summary					
egislative Assembly					
uthorized Positions	423	423		423 0	
ull-time Equivalent (FTE) positions	251.52	251.52	2	51.52 0.00	
egislative Administration Committee					
uthorized Positions	142	85		86 (56)	
ull-time Equivalent (FTE) positions	100.65	71.16	4	72.16 (28.49)	
egislative Counsel Committee					
uthorized Positions	5/	57		58 1	
ull-time Equivalent (FTE) positions	47.60	47.60	4	50.84 3.24	
egislative Fiscal Officer					
uthorized Positions	22	22		22 0	
ull-time Equivalent (FTE) positions	22.00	22.00		22.00 0.00	
egislative Policy and Research Committee					
uthorized Positions	0	61		61 61	
ull-time Equivalent (FTE) positions	0.00	41.29		41.29 41.29	
egislative Revenue Officer					
uthorized Positions	8	8		8 0	
ull-time Equivalent (FTE) positions	8.00	8.00		8.00 0.00	
egislative Commission On Indian Services					
uthorized Positions	2	2		2 0	
ull-time Equivalent (FTE) positions	2.00	2.00		2.00 0.00	
Includes adjustments through December 2016					
Excludes Capital Construction expenditures					
				H	3 5017 A
					3 of 16
Agency	Paquast V	Governor's Le	gislatively Adopted		Budget Pa

Summary of Revenue Changes

The Legislative Branch agencies are primarily funded with appropriations from the General Fund. Some agencies also receive donations, grants, and other miscellaneous revenues as described below:

- Legislative Assembly: General Fund supports a majority of the Legislative Assembly budget. The Assembly receives Other Funds revenues
 from charging customers for the duplication of legislative materials and miscellaneous receipts. The Assembly also receives Other Funds
 Nonlimited from the use of the House and Senate lounges by Legislative members during session.
- Legislative Administration Committee: General Fund supports a majority of the Committee's budget. The agency also receives Other
 Funds revenues for rent of office space, parking fees, and other items. Other Funds Nonlimited come from the Capitol Gift Shop and the
 Property and Surplus Stores account.
- Legislative Counsel Committee: General Fund supports approximately 84 percent of the Committee's budget. Other Funds are derived
 from sales of the Oregon Revised Statutes (ORS), Oregon Laws, bill drafting services, and other Legislative Counsel publications. A small
 portion of the publication sales income is expended as limited Other Funds and used to defray that part of the agency's General Program
 expenses related to ORS publication editing. The balance of the publication sales income is expended as Nonlimited within the ORS
 Publications Program.
- Legislative Fiscal Officer: General Fund supports approximately half of the Legislative Fiscal Office's budget. The majority of other revenue is Other Funds derived from a portion of the Central Government Service Charge assessment associated with their work.
- Legislative Policy and Research Committee: The Legislative Policy and Research Committee is completely supported by General Fund.
- Legislative Revenue Officer: The Legislative Revenue Office is completely supported by General Fund.
- Legislative Commission on Indian Services: General Fund supports over 90 percent of the commission's budget. Other Funds revenue is
 from registration and other fees derived from sponsorship of special meetings. The funds are used to cover costs associated with the
 events.

			HB 5017 A
			4 of 16
Agency Request	X Governor's	Legislatively Adopted	Budget Page 6

107BF02

Summary of General Government Subcommittee Action

House Bill 5017 is the budget bill for the seven legislative agencies: Legislative Assembly, Legislative Administration Committee, Legislative Counsel Committee, Legislative Fiscal Officer, Legislative Revenue Officer, Legislative Commission on Indian Affairs and the Legislative Policy and Research Committee. While each agency is an independent state agency, their budgets are combined into this appropriation bill.

The Subcommittee approved the total Legislative Branch budget of \$108,458,002 General Fund and \$118,941,664 total funds. The budget includes a total of 660 positions (447.81 FTE). Positions are increased by 0.9 percent from the 2015-17 Legislatively Approved Budget, while FTE is increased by 3.7 percent.

Legislative Assembly

The Legislative Assembly budget includes expenses for legislative members and their staffs, the leadership and caucus offices, the Secretary of the Senate, the Chief Clerk of the House, session staff, and Senate Executive Appointments.

The Subcommittee recommended a total funds budget of \$41,835,053 and 251.52 FTE. The total funds budget is a decrease of 6.1 percent from the 2015-17 Legislatively Approved Budget through December 2016. The budget includes \$41,692,963 General Fund, \$26,570 Other Funds expenditure limitation and \$115,520 Other Funds Nonlimited. The following changes were made to the Legislative Assembly budget:

Biennial Budgets

Package 801. An increase of \$24,600 General Fund for Services and Supplies related to office and building equipment.

Reversions

Package 801. A reduction of \$3,739,445 General Fund in Personal Services and \$940,555 General Fund in Services and Supplies to account for anticipated reversions totaling \$4,680,000.

Legislative Administration

The Legislative Administration Committee provides general support to the Legislature. Non-partisan services to the public, Legislative members, and government agencies include: administration, information systems, facility services, employee services, and financial services.

The Subcommittee recommended a total funds budget of \$41,571,508 and 72.16 FTE. The total funds budget is a decrease of 19.6 percent from the 2015-17 Legislatively Approved Budget through December 2016. The following is a summary of the budgetary changes:

			HB 5017 A
			5 of 16
Agency Request	X Governor's	Legislatively Adopted	Budget Page 7

Administration

Package 801, LFO Analyst Adjustments. This package adds \$2,521,711 General Fund for additional Oregon State Police trooper support in the Capitol building and \$123,000 General Fund for Continuation of Operations Planning. The package also includes \$200,000 General Fund to begin planning for closed captioning in the Capitol and carries forward \$6,000,000 General Fund for the Capitol Accessibility, Maintenance and Safety project, which was not spent in 2015-17.

Information Systems

Package 801, LFO Analyst Adjustments. This package funds Phase II of the Disaster Recovery project for \$975,000 General Fund and provides \$114,490 General Fund for reclassification of the customer engagement and leadership position. The package also provides \$521,741 Other Funds limitation for expenses related to the new bill drafting system.

A comprehensive salary survey was conducted in 2015 for most legislative information technology (IT) positions. As a result, some positions need to be reclassified; Legislative Administration will make these changes without additional resources.

Facility Services

Package 801, LFO Analyst Adjustments. This package provides \$342,000 Other Funds limitation for anticipated lease revenue. The package also provides authorization to add one custodial position (1.00 FTE) and the reclassification of the contracts specialist position, both of which do not require additional funds.

Reversions

Package 801, LFO Analyst Adjustments. This package reduces \$3,918,965 General Fund in Personal Services and \$2,731,035 General Fund in Services and Supplies to account for anticipated reversions totaling \$6,650,000 General Fund.

Oregon State Capitol Foundation

Package 801, LFO Analyst Adjustments. This package includes technical adjustments to correct amounts for the Oregon State Capitol Foundation expenditures.

Legislative Counsel Committee

Staff for the Legislative Counsel Committee draft legislation for Legislators, Legislative committees and state agencies. They also provide research services and legal advice to Legislators and Legislative committees. The committee publishes the Oregon Revised Statutes, which are the official codification of Oregon's statute laws.

HB 5017 A 6 of 16 Budget Page 8

The Subcommittee recommended a total funds budget of \$14,978,923 and 50.84 FTE. The total funds budget is an increase of 9.7 percent from the 2015-17 Legislatively Approved Budget through December 2016. The budget includes \$12,785,719 General Fund, \$1,638,291 Other Funds limitation and \$554,913 Other Funds Nonlimited.

General Program

Package 801, LFO Analyst Adjustments. This package adds one attorney and one editor for public records needs, at a cost of \$333,682 General Fund. The package also adds one Executive Support Specialist II and authorizes reclassification of positions and additional FTE at a cost of \$306,337 General Fund. In addition, the package authorizes the reclassification of a Senior Deputy to a Chief Deputy with no funding. Finally, the package accounts for \$600,000 General Fund in anticipated reversions.

Legislative Fiscal Officer

The Legislative Fiscal Office (LFO) researches, analyzes, and makes recommendations concerning state expenditures, financial affairs, program administration, and agency organization. LFO reports to the Joint Committee on Ways and Means during legislative sessions and to the Emergency Board during the interim. LFO determines the fiscal impact of all legislative matters. It provides staff support for legislative information management and technology committees, including budget analysis and non-technical policy recommendations concerning state agency information systems projects. LFO also conducts reviews and performance audits of selected programs for the Joint Legislative Audit Committee.

The Subcommittee recommended a total funds budget of \$8,081,183 and 22.00 FTE. The total funds budget is a decrease of 0.3 percent from the 2015-17 Legislatively Approved Budget through December 2016. The budget includes \$4,301,378 General Fund and \$3,779,805 Other Funds limitation.

General Program

Package 801, LFO Analyst Adjustments. This package includes \$61,416 General Fund for reclassification of a Fiscal Analyst position to a Principal Analyst position and anticipated reversions of \$750,000 General Fund, resulting in a net reduction of \$570,819 General Fund in Personal Services and a reduction of \$117,765 General Fund in Services and Supplies.

Legislative Policy and Research Office

The Legislative Policy and Research Office (LPRO) was created by the Legislative Assembly in Senate Bill 1569 (2016) and provides centralized, professional and nonpartisan research, issue analysis and committee management services for the Legislative Assembly.

The Subcommittee recommended a total funds budget of \$8,892,462 and 41.29 FTE. The Subcommittee approved the following package changes:

HB 5017 A 7 of 16 Budget Page 9

Legislative Policy and Research Committee

Package 801, LFO Analyst Adjustments. This package includes a reduction of \$848,838 General Fund in Personal Services and \$51,162 General Fund in Services and Supplies to account for anticipated reversions totaling \$900,000 General Fund.

Legislative Revenue Officer

The Legislative Revenue Office (LRO) provides non-partisan analysis to the Legislature on tax policy and school finance issues. The Office serves the Legislature and the public by staffing legislative committees dealing with taxes and school finance. LRO writes revenue impact statements on all bills reaching the House or Senate floor, affecting state or local revenue.

The Subcommittee recommended a General Fund budget of \$3,036,432 and 8.00 FTE. The budget is an increase of 10.9 percent from the 2015-17 Legislatively Approved Budget through December 2016 and includes eight positions (8.00 FTE).

Legislative Revenue Officer

Package 801, LFO Analyst Adjustments. This package includes technical adjustment to remove one-time revenues of \$250,000 General Funds inadvertently left in the budget.

Commission on Indian Services

There are nine federally recognized Indian tribal governments located in Oregon. The commission was created to improve services for American Indians in Oregon. It gathers information relating to programs available to Indians, such as those concerning education, housing, health, fishing, economic development, cultural preservation and protection, gambling and job training. The commission assesses Indian needs and concerns through consultation and public hearings. The agency also networks with state, regional and national Indian organizations in sharing information and addressing Indian issues. While the commission is not to supersede any negotiations any tribe, band or group might have with local, state and federal governments, it provides a forum for communication between Oregon's American Indians and state government.

The Subcommittee recommended a total funds budget of \$546,103 and 2.00 FTE. The total funds budget is an increase of 6.0 percent from the 2015-17 Legislatively Approved Budget through December 2016. The budget includes \$539,068 General Fund and \$7,035 Other Funds limitation.

Summary of Performance Measure Action

See attached Legislatively Adopted 2017-19 Key Performance Measures form.

			HB 5017 A
			8 of 16
Agency Request	X Governor's	Legislatively Adopted	Budget Page 10

DETAIL OF JOINT COMMITTEE ON WAYS AND MEANS ACTION

Legisaltive Branch Agencies Robert Otero-- 503-983-8670

NUBEL (NEID- 202-962-6670		and a started		1	OTHER	UNDS	FEDERAL F	FEDERAL FUNDS		TOTAL	
DESCRIPTION		GENERAL FUND	LOTTERY FUNDS	-	LIMITED	NONLIMITED	LIMITED	NONLIMITED	ALL FUNDS	POS	FTE
2015-17 Legislatively Approved Budget at Dec 2016 * 2017-19 Current Service Level (CSL)*	\$ \$	104,297,600 \$ 111,627,766 \$		- \$	10,808,339 8,423,833	\$ 6,134,368 \$ \$ 1,061,091 \$		- s - s	121,240,307 121,112,690	654 658	431.77 443.57
SUBCOMMITTEE ADJUSTMENTS (from CSL)											
Legislative Assembly											
SCR 006 - Biennial Budgets Package 801: LFO Analyst Adjustments											
Services and Supplies	5	24,600 5		- 5		\$ - \$	- \$	- \$	24,600		
CR 010 - Reversions											
ackage 801: LFO Analyst Adjustments	1.1.1.1.1	1. Sugar		1.2		2	- L.Z				
Personal Services	5	(3,739,445) \$		- 5				- 5	(3,739,445)	0	0.00
Services and Supplies	\$	(940,555) \$		- 5		s - s	- 5	- \$	(940,555)		
egislative Administration Committee SCR 001 - Administration											
ackage 801: LFQ Analyst Adjustments		- Difference						1	Contractory of		
Services and Supplies	\$	8,844,711 \$		- \$	- 1	s - s	- 5	- \$	8,844,711		
SCR 003 - Information Systems											
ackage 801: LFO Analyst Adjustments		in the second		-			-		and the	1.1.2	1.5.5
Personal Services	5	114,490 5		- 5	anal.				114,490	O	0.00
Services and Supplies	5	975,000 \$		- \$	521,741	\$ + \$	- 5	- 5	1,496,741		
CR 004 - Facility Services											
ackage 801: LFO Analyst Adjustments	5			10.17							0.2
Personal Services	5	. \$		- \$		\$ 5			20.00	1	1.00
Services and Supplies	5	- 5		- 5	342,000	\$ 5	- 5	- 5	342,000		
CR 010 - Reversions											
ackage 801: LEO Analyst Adjustments											
Personal Services	S	(3,918,965) \$		· 5	1	\$ \$		- \$	(3,918,965)	Û	0.00
Services and Supplies	\$	(2,731,035) \$		- 5		s , s	+ S	- 5	(2,731,035)		
CR 050 - Oregon State Capital Foundation											
ackage 801: LFO Analyst Adjustments											
Services and Supplies	Š	- \$		- 5	134,997	5 - 5	- 5	- 5	134,997		
egislative Counsel Committee											
SCR 001 - General Program											
ackage 801: LFO Analyst Adjustments											
Personal Services	5	640,019 5		. 5		s + 5		- 5	640,019	-1	3.24
Services and Supplies	5	(600,000) 5		. \$		\$ 5	- 5	- 5	(600,000)		
egislative Fiscal Officer											
CR 001 - General Program											
ackage 801: LFO Analyst Adjustments		margar 6					1 1 1 1 1 1 1 1 1 1 1 1 1 1 1 1 1 1 1		0.000		
Personal Services	5 5	(570,819) 5		- 5		s - s	- 5	- 5	(570,819)	o	0.00
Services and Supplies	2	(117,765) 5		- >		- >	- >	- 5	(117,765)		
										н	B 5017 A
											0 of 16
											9 of 16
	Agency Re	quost	X	Gover	nor's	Logisla	tively Adopted	1			Budget P
<i>P</i>	-gency Re	quest	^	Gover	101.8	Legisla	invery Adopted	1			Duuget P

		the street of	There are a	-	OTHER P	UNDS	FEDERA	FUNDS	TOTAL		
DESCRIPTION		GENERAL TUND	FUNDS	1	LIMITED	NONLIMITED	LIMITED	NONLIMITED	ALL FUNDS	POS	FTE
Legislative Policy & Research Committee											
SCR 001-Legislative Policy & Research Committee											
Package 801: LFO Analyst Adjustments											
Personal Services	\$	(848,838) \$		· 5	- 5	- 5	e 3	5 5	(848,838)		
Services and Supplies	5	(51,162) \$		- 5	- \$	- \$	- 1	5 - 5	(51,162)		
Legislative Revenue Officer											
SCR 001 - Legislative Revenue Officer											
Package 801: LFO Analyst Adjustments											
Services and Supplies	\$	(200,000) \$		- 5	- \$	- 5	- 3	s - s	(200,000)		
Capital Outlay	5	(50,000) \$		- 5	- 5	- 5		\$. \$	(50,000)		
TOTAL ADJUSTMENTS	\$	(3,169,764) \$		- \$	998,738 \$	- 5	e 3	s = s	(2,171,026)	2	4.24
SUBCOMMITTEE RECOMMENDATION *	\$	108,458,002 \$		- \$	9,422,571 \$	1,061,091 \$		5 - 5	118,941,664	660	447.81
% Change from 2015-17 Leg Approved Budget		4.0%	0.0	196	(12.8%)	(82.7%)	0.0%	0.0%	(1.9%)	0.9%	3.7%
% Change from 2017-19 Current Service Level		(2,8%)	0.0	196	11,9%	0.0%	0.0%	0.0%	(1.8%)	0.3%	1.0%
Contradict Constant Constantiation Francescheren											

*Excludes Capital Construction Expenditures

HB 5017 Å 10 of 16

_____ Agency Request

__X__ Governor's

_____ Legislatively Adopted

Budget Page 12

Published: 6/29/2017 4:06:50 PM

Agency: Legislative Administration

Mission Statement:

Legislative Administration supports the Oregon Legislature, promotes access to the legislative process, and provides efficient, effective, accountable and customer-oriented services to all legislators, legislative departments, the public, and other government agencies.

Legislatively Approved KPMs	Metrics	Agency Request	Last Reported Result	Target 2018	Target 2019
 CUSTOMER SERVICE - The percentage of customers rating their satisfaction with the agency's customer service as "good" or "excellent" overall, timeliness, accuracy, helpfulness, expertise, information available. 	Timeliness	Approved	94%	90%	90%
	Expertise		93%	90%	90%
	Overall		93%	90%	90%
	Helpfulness		96%	90%	90%
	Accuracy		94%	90%	90%
	Availability of Information		88%	90%	90%
2. IT CUSTOMERS - The percentage of customers rating overall satisfaction with problem solution as above average or excellent.		Approved	97%	95%	97%
WEB-SITE - The percentage approval rating of web-site users.		Approved	82%	80%	85%
 DIVERSITY - Racial/ethnic diversity in Legislative Administration as compared to the total State's diversity. 		Approved	119%	100%	100%
 TURNOVER - Annual voluntary turnover rate of the Legislative Administration continuing workforce. 		Approved	16.48%	20%	20%
 GOLD STAR CERTIFICATE - Number of years out of last five that Financia Services earns State Controller's Division Gold Star Certificate for the egislative agencies it serves. 	I	Approved	4	5	5

LFO Recommendation:

LFO recommends the proposed Key Performance Measures be approved.

SubCommittee Action:

The Subcommittee approved the LFO recommendation.

HB 5017 A

11 of 16

_____ Agency Request

__X__ Governor's

_____ Legislatively Adopted

Budget Page 13

Published: 6/29/2017 4:04:42 PM

Agency: Legislative Counsel

Mission Statement:

Overseen by the Legislative Counsel Committee, the Office of the Legislative Counsel provides legal and publication services to the Legislative Assembly and its members and other agencies of state government. The office drafts measures and amendments for legislators, legislative committees and state agencies; provides legal advice to legislators and legislative committees; reviews state agency rules for legal sufficiency; prepares indexes and tables for legislative publications; edits, publishes, sells and distributes the Oregon Revised Statutes, the official bound session laws and other specialty publications.

Legislatively Approved KPMs	Metrics	Agency Request	Last Reported Result	Target 2018	Target 2019
 Customer Service - Percent of customers rating their satisfaction with the agency's customer service as "good" or "excellent": overall, timeliness, accuracy, helpfulness, expertise, information available. 	Helpfulness	Approved	93%	90%	90%
	Availability of Information		87%	90%	90%
	Timeliness		93%	90%	90%
	Accuracy		93%	90%	90%
	Overall		93%	90%	90%
	Expertise		93%	90%	90%
 Nonpartisanship - Percent of customers rating their satisfaction with the agency's ability to provide services on a fair objective and nonpartisan basis as "good" or "excellent". 		Approved	94%	90%	90%
Confidentiality - Percent of customers rating their satisfaction with the agency's ability to provide confidential services as "good" or "excellent".		Approved	93%	100%	100%
Quality of Legislative Publications - Percent of customers rating their satisfaction with the agency's publications as "good" or "excellent".		Approved	94%	100%	100%

LFO Recommendation:

The Legislative Fiscal Office recommends the proposed Key Performance Measures be approved.

SubCommittee Action:

The Subcomittee approved the LFO recommendation

			HB 5017 A
			12 of 16
Agency Request	X Governor's	Legislatively Adopted	Budget Page 14

Published: 6/29/2017 4:07:17 PM

Agency: Legislative Fiscal Office

Mission Statement:

The Legislative Fiscal Office provides research, analysis, and evaluation of state expenditures, financial affairs, program administration, and agency organization.

Legislatively Approved KPMs	Metrics	Agency Request	Last Reported Result	Target 2018	Target 2019
 CUSTOMER SERVICE - Percent of customers rating their satisfaction with the agency's customer service as "good" or "excellent": overall customer service, timeliness, accuracy, helpfulness, expertise and availability of information 	Accuracy	Approved	96.88%	90%	90%
	Overall		90.63%	90%	90%
	Timeliness		90.63%	90%	90%
	Expertise		93.75%	90%	90%
	Availability of Information		78.13%	90%	90%
	Helpfulness		87.50%	90%	90%

LFO Recommendation:

LFO recommends the proposed Key Performance Measures be approved.

SubCommittee Action:

The Subcommittee approved the LFO recommendation.

HB 5017 A

13 of 16

Agency Request	X Governor's	Legislatively Adopted	
----------------	--------------	-----------------------	--

Published: 6/29/2017 4:08:51 PM

Agency: Legislative Policy and Research Office

Mission Statement:

The Legislative Policy and Research Office provides centralized, professional and nonpartisan research, issue analysis and committee management services to inform deliberations and development of public policy.

Legislatively Approved KPMs	Metrics	Agency Request	Last Reported Result	Target 2018	Target 2019
 Customer Service - Percent of customers rating their satisfaction with the agency's customer service as "good" or "excellent": overall, timeliness, accuracy, helpfulness, expertise, availability of information. 	Overall	Proposed New	No Data	90%	90%
	b) Timeliness		No Data	90%	90%
	c) Accuracy		No Data	90%	90%
	d) Helpfulness		No Data	90%	90%
	e) Expertise		No Data	90%	90%
	f) Availability of Information		No Data	90%	90%

LFO Recommendation:

LFO recommends the proposed Key Performance Measures be approved.

SubCommittee Action:

The Subcommittee approved the LFO recommendation.

HB 5017 A

14 of 16

Agency Request	X Governor's	Legislatively Adopted	
----------------	--------------	-----------------------	--

Published: 6/29/2017 4:08:06 PM

Agency: Legislative Revenue Office

Mission Statement:

As defined in ORS 173.820 under "duties and powers" the legislative revenue officer is to: (1) prepare or assist in the preparation of studies and reports and provide information and research assistance on matters relating to taxation and to the revenue of this state (2) ascertain facts concerning revenues and make estimates concerning state revenues (3) ascertain facts and make recommendations to the legislative assembly concerning the governor's tax expenditure report. (4) prepare analysis of and recommendations on the fiscal impact of all revenue measures before the legislative assembly and all other measures affecting the revenue of this state. Under ORS 173.025 the legislative revenue officer is to prepare a revenue impact statement on each measure introduced in the legislative assembly that could have any effect on revenues of local governmental units, including school districts.

Legislatively Approved KPMs	Metrics	Agency Request	Last Reported Result	Target 2018	Target 2019
 CUSTOMER SERVICE - Percent of customers rating their satisfaction with the agency's customer service as "good" or "excellent": overall, timeliness, accuracy, helpfulness, expertise, availability of information 	Overall	Approved	90.47%	90%	90%
	Timeliness		95.24%	90%	90%
	Accuracy		85.71%	90%	90%
	Helpfulness		90.47%	90%	90%
	Expertise		91.71%	90%	90%
	Availability of Information		85.71%	90%	90%

LFO Recommendation:

LFO recommends the proposed Key Performance Measures be approved.

SubCommittee Action:

The Subcommittee approved the LFO recommendation.

HB 5017 A

15 of 16

_____ Agency Request _____ X__ Governor's _____ Legislatively Adopted

Published: 6/29/2017 4:08:34 PM

Agency: Indian Services, Legislative Commission on

Mission Statement:

Per ORS Chapters 69, 97, 172, 182, 273, 358, and 390, Oregon Laws Chapter 775 and 903, The Commission exists to compile information on services available to Indians, to assess state programs and services, and make recommendations for improvement. It serves as the state forum in which Indian problems and solutions are considered. It is required to advise on matters relating to the preservation and protection of Indian historic and archaelogical resources. It is to be consulted on state agency training and reviews agency action with regard to State/Tribal relations.

Legislatively Approved KPMs	Metrics	Agency Request	Last Reported Result	Target 2018	Target 2019
 CUSTOMER SATISFACTION - Percentage of respondents to customer satisfaction survey who rank the Commission on Indian Services overall performance very good to excellent. 	Overall	Approved	92%	95%	95%
	Accuracy		95%	95%	95%
	Availability of Information		95%	95%	95%
	Helpfulness		98%	95%	95%
	Timeliness		95%	95%	95%
	Expertise		95%	95%	95%
2. Best Practices Percentage of total best practices met by the Legislative Commission on Indian Services		Approved	95%	95%	95%

LFO Recommendation:

LFO recommends the proposed Key Performance Measures be approved.

SubCommittee Action:

The Subcommittee approved the LFO recommendation.

HB 5017 A

16 of 16

____Agency Request ____X__ Governor's _____ Legislatively Adopted

Budget Page 18

79th Oregon Legislative Assembly – 2017 Regular Session

HB 5006 A BUDGET REPORT and MEASURE SUMMARY

Carrier: Rep. Nathanson

Joint Committee On Ways and Means

Action Date:	07/03/17
Action:	Do pass with amendments. (Printed A-Eng.)
House Vote	
Yeas:	7 - Gomberg, Holvey, Huffman, Nathanson, Rayfield, Smith Warner, Williamson
Nays:	1 - McLane
Exc:	3 - Smith G, Stark, Whisnant
Senate Vote	
Yeas:	11 - DeBoer, Devlin, Frederick, Girod, Hansell, Johnson, Manning Jr, Monroe, Roblan, Steiner Hayward, Winters
Nays:	1 - Thomsen
Prepared By:	Laurie Byerly and Gregory Jolivette, Legislative Fiscal Office
Reviewed By:	Paul Siebert, Legislative Fiscal Office

Emergency	Board
2017-19	

Various Agencies 2015-17

This summary has	not been adopted or officially	endorsed by action of the committee.	HB 5006 A	
			1 of 41	
Agency Request	X Governor's	Legislatively Adopted	Budget Page	19

		-		-		
Budget Summary*	2015-17 Legislatively Approved Budget		7-19 Committee commendation	Con	nmittee Change	
Emergency Board						
General Fund - General Purpose	-	\$	50,000,000	\$	50,000,000	
eneral Fund - Special Purpose Appropriations						
State Agencies for state employee compensation		\$	100,000,000	\$	100,000,000	
State Agencies for non-state worker compensation	-	\$	10,000,000	\$	10,000,000	
Reduction to SB 505 special purpose appropriation	÷	\$	(600,000)	\$	(600,000)	
DMINISTRATION PROGRAM AREA						
epartment of Administrative Services						
eneral Fund	-	\$	9,091,000	\$	9,091,000	
eneral Fund Debt Service	-	\$	(4,962,907)	\$	(4,962,907)	
ottery Funds	1	\$	180,000	\$	180,000	
ottery Funds Debt Service	÷.	\$	(2,317,505)	\$	(2,317,505)	
ther Funds		\$	23,939,750	\$	23,939,750	
ther Funds Debt Service		\$	1,080,828	\$	1,080,828	
dvocacy Commissions Office						
eneral Fund		\$	10,471	5	10,471	
mployment Relations Board						
eneral Fund	-	\$	(29,574)	\$	(29,574)	
ther Funds	-	\$	(16,497)	\$	(16,497)	
regon Government Ethics Commission						
ther Funds		\$	(28,614)	\$	(28,614)	
ffice of the Governor						
eneral Fund	-	\$	(525,236)	\$	(525,236)	
ottery Funds	1	\$	(138,447)	\$	(138,447)	
ther Funds		\$	(110,630)	\$	(110,630)	
regon Liquor Control Commission						
ther Funds	-	\$	(1,458,427)	\$	(1,458,427)	
						HB 5006 A
						2 of 41
Agency Request	X Governor's	_ Legisla	atively Adopted			Budget Page

Budget Summary*	2015-17 Legislatively Approved Budget		7-19 Committee commendation	Com	mittee Change		
Public Employees Retirement System,							
Other Funds		\$	(2,508,616)	s	(2,508,616)		
Racing Commission							
Other Funds	21.	\$	(89,929)	5	(89,929)		
Department of Revenue							
General Fund	1	\$	(5,581,902)	\$	(5,581,902)		
Seneral Fund Debt Service		\$	(6,870,670)	\$	(6,870,670)		
Other Funds	-	\$	7,676,661	\$	7,676,661		
ecretary of State							
General Fund	1	\$	(346,704)	Ś	(346,704)		
Other Funds	-		(1.030,747)	\$	(1,030,747)		
Federal Funds	÷	\$	(472,720)	5	(472,720)		
tate Library							
Seneral Fund		\$	128,123	\$	128,123		
Other Funds	-	\$	(137,871)	\$	(137,871)		
Federal Funds	÷	\$	(1,625)	\$	(1,625)		
State Treasurer							
Seneral Fund	-	\$	1,013,497	\$	1,013,497		
Other Funds		\$	(1,557,357)	\$	(1,557,357)		
CONSUMER AND BUSINESS SERVICES PROGRAM AREA							
state Board of Accountancy							
Other Funds	-	\$	(56,046)	\$	(56,046)		
hiropractic Examiners Board							
Other Funds		\$	(51,085)	5	(51,085)		
						HB 5006 A	
						3 of 41	
Agency RequestX	Governor's	Legisla	tively Adopted			Budget Page	2

Budget Summary*	2015-17 Legislatively Approved Budget		7-19 Committee commendation	Com	mittee Change
Consumer and Business Services					
Other Funds		\$	(5,252,286)	S	(5,252,286)
Federal Funds		\$	(475,260)	\$	(475,260)
Construction Contractors Board					
Other Funds	-	\$	(461,875)	5	(461,875)
Board of Dentistry					
Other Funds		\$	(38,848)	\$	(38,848)
Health Related Licensing Boards					
Other Funds	-	s	(83,199)	s	(83,199)
Bureau of Labor and Industries					
General Fund		\$	(127,909)	\$	(127,909)
Other Funds		\$	(278,736)	S	(278,736)
Federal Funds	÷	\$	(960)	\$	(960)
Licensed Professional Counselors and Therapists. Board of					
Other Funds		\$	(24,871)	\$	(24,871)
icensed Social Workers, Board of					
Other Funds	-	\$	(25,841)	\$	(25,841)
Medical Board					
Other Funds	÷	\$	(345,981)	\$	(345,981)
Board of Nursing					
Other Funds		\$	(450,604)	\$	(450,604)
Board of Pharmacy					
Other Funds	:	\$	(261,147)	\$	(261,147)
Agency Request	X Governor's	Logisla	tively Adopted		

Budget Page 22

HB 5006 A 4 of 41

Budget Summary*	2015-17 Legislatively Approved Budget		7-19 Committee commendation	Con	nmittee Change	
Psychologist Examiners Board						
Other Funds		\$	(26,589)	5	(26,589)	
Public Utility Commission						
Other Funds	-	\$	(1,156,876)	\$	(1,156,876)	
Federal Funds	-	\$	(6,858)	\$	(6,858)	
Real Estate Agency						
Other Funds		\$	(276,826)	\$	(276,826)	
Tax Practitioners Board						
Other Funds		\$	(18,835)	\$	(18,835)	
ECONOMIC AND COMMUNITY DEVELOPMENT PROGRA	AM AREA					
Dregon Business Development Department						
General Fund	-	\$	3,628,465	\$	3,628,465	
Seneral Fund Debt Service		5	(1,481,045)	\$	(1,481,045)	
ottery Funds		\$	(247,934)	\$	(247,934)	
ottery Funds Debt Service	4	\$	(1,410,613)	\$	(1,410,613)	
Other Funds	÷	\$	151,174,323	\$	151,174,323	
Other Funds Nonlimited	÷	\$	30,000,000	\$	30,000,000	
Federal Funds		\$	(13,232)	\$	(13,232)	
Employment Department						
Other Funds	-	\$	(3,490,798)	\$	(3,490,798)	
Federal Funds		S	(4,403,080)	\$	(4.403,080)	
lousing and Community Services Department						
General Fund		\$	21,433,916	\$	21,433,916	
Seneral Fund Debt Service		\$	2,640,239	\$	2,640,239	
Lottery Funds	-	\$	350,000	\$	350,000	
Other Funds		\$	25,972,449	\$	25,972,449	
Federal Funds	-	\$	(7,227,385)	\$	(7,227,385)	
						HB 5006 Å
						5 of 41
Agency Request	_X Governor's	Legisla	atively Adopted			Budget Page

Budget Summary*	2015-17 Legislatively Approved Budget		7-19 Committee commendation	Cor	nmittee Change
Department of Veterans' Affairs					
General Fund	1	\$	(136,724)	\$	(136,724)
Lottery Funds	-	\$ \$		\$ \$ \$	-
Other Funds	÷		(140,617)		(140,617)
Federal Funds	7	\$	-	\$	- 19 A
EDUCATION PROGRAM AREA					
Department of Education					
General Fund	-	\$	(1,685,086)	\$	(1,685,086)
General Fund Debt Service	÷	\$	(1,587,898)	\$	(1,587,898)
Other Funds	-	\$	270,433,393	\$	270,433,393
Federal Funds	-	\$	(957,295)	\$	(957,295)
State School Fund					
General Fund		\$	(30,372,945)	\$	(30,372,945)
Lottery Funds		\$	12,465,745	\$	12,465,745
Other Funds		\$	17,907,200	\$	17,907,200
Higher Education Coordinating Commission					
General Fund	-	\$	8,532,950	\$	8,532,950
General Fund Debt Service		\$	(13,840,783)	\$	(13,840,783)
Lottery Funds Debt Service		\$	(73,975)	s s	(73,975
Other Funds		\$	6,614,787	\$	6,614,787
Federal Funds	-	\$	(430,293)	\$	(430,293)
Chief Education Office					
General Fund		\$	(369,306)	\$	(369,306)
Teacher Standards and Practices					
Other Funds	-	\$	(214,668)	\$	(214,668)

HB 5006 A

6 of 41

_____ Agency Request

___X__ Governor's

_____ Legislatively Adopted

Budget Page 24

Budget Summary*	2015-17 Legislatively Approved Budget		7-19 Committee commendation	Cor	nmittee Change	
HUMAN SERVICES PROGRAM AREA						
Commission for the Blind						
General Fund		\$	(41,304)	\$	(41,304)	
Other Funds		\$	(11,467)	\$	(11,467)	
ederal Funds		\$	(157,969)	\$	(157,969)	
Pregon Health Authority						
Seneral Fund		\$	(59,956,387)	\$	(59,956,387)	
Seneral Fund Debt Service		\$	4,001	\$	4,001	
ottery Funds		\$	(4,617)	\$	(4,617)	
Other Funds	-	\$	71,374,612	\$	71,374,612	
Federal Funds	-	\$	(9,456,614)	\$	(9,456,614)	
Department of Human Services						
ieneral Fund		\$	(8,487,786)	\$	(8,487,786)	
ieneral Fund Debt Service		\$	10,521,010	\$	10,521,010	
Other Funds	7	\$	45,175,634	S	45,175,634	
ederal Funds	÷	\$	138,153,153	\$	138,153,153	
ong Term Care Ombudsman						
Seneral Fund		\$	(272,509)	\$	(272,509)	
Other Funds		\$	(2,593)	\$	(2,593)	
sychiatric Security Review Board						
ieneral Fund	-	\$	(33,233)	\$	(33,233)	
UDICIAL BRANCH						
udicial Department						
Seneral Fund		\$	(7,171,498)	\$	(7,171,498)	
eneral Fund Debt Service	-	\$	(2,555,411)	\$	(2,555,411)	
Other Funds	-	\$	195,971,790	s	195,971,790	
						HB 5006 A
						7 of 41
Agency Request	X Governor's	Legisla	atively Adopted			Budget Page

	2015-17 Legislatively	201	7-19 Committee		A	
Budget Summary*	Approved Budget		commendation	Com	mittee Change	
Commission on Judicial Fitness and Disability						
General Fund	t.,	\$	(577)	\$	(577)	
Public Defense Services Commission						
General Fund	-	\$	1,060,699	\$	1,060,699	
LEGISLATIVE BRANCH						
Legislative Administration Committee						
General Fund		\$	4,109,449	\$	4,109,449	
General Fund Debt Service	-	\$	(445,481)	\$	(445,481)	
Other Funds	-	\$	239,358	\$	239,358	
Other Funds Debt Service	÷	\$	(28,305)	\$	(28,305)	
Legislative Assembly						
General Fund	-	\$	(1,324,394)	\$	(1,324,394)	
Legislative Commission on Indian Services						
General Fund	 	\$	(1,750)	\$	(1,750)	
Legislative Counsel						
General Fund	-	\$	(232,754)	\$	(232,754)	
Other Funds	-	s	(59,154)	\$	(59,154)	
Legislative Fiscal Office						
General Fund	÷	\$	(183,583)	\$	(183,583)	
Other Funds	÷	\$	(124,420)	S	(124,420)	
Legislative Revenue Office						
General Fund	÷	\$	(18,516)	5	(18,516)	
Legislative Policy and Research Office						
General Fund		\$	(45,374)	\$	(45,374)	
			N (200) 24		1993	
						HB
Agency Request	X Governor's		tively Adopted			Bı

Budget Page 26

2019-21

Budget Summary*	2015-17 Legislatively Approved Budget	1.	7-19 Committee commendation	Com	mittee Change		
NATURAL RESOURCES PROGRAM AREA							
State Department of Agriculture							
General Fund		\$	(1.066,655)	\$	(1,066,655)		
ottery Funds		\$	(231,617)	\$	(231,617)		
Other Funds		\$	(2,054,053)	\$	(2,054,053)		
Federal Funds	÷	\$	(388,340)	\$	(388,340)		
Columbia River Gorge Commission							
General Fund	12	\$	24,081	\$	24,081		
state Department of Energy							
Other Funds		\$	(538,561)	\$	(538,561)		
Federal Funds	-	\$	(72,012)	\$	(72,012)		
Department of Environmental Quality							
General Fund	-	\$	(352,190)	\$	(352,190)		
ottery Funds	-	\$	(77,348)	S	(77,348)		
Other Funds	-	\$	(3,614,762)	\$	(3,614,762)		
Federal Funds	÷.	\$	(461,243)	\$	(461,243)		
State Department of Fish and Wildlife							
General Fund		\$	182,646	\$	182,646		
ottery Funds	0	\$	(167,378)	\$	(167,378)		
Other Funds	-	\$	(3,153,172)	\$	(3,153,172)		
Federal Funds		\$	(3,058,576)	\$	(3,058,576)		
Department of Forestry			40.00.003654		A		
Seneral Fund	-	\$	(1,201,103)	\$	(1,201,103)		
General Fund Debt Service		\$	(410,919)	\$	(410,919)		
Lottery Funds Debt Service		\$	(5,594)	\$	(5,594)		
Other Funds		\$	96,885,643	\$	96,885,643		
Other Funds Debt Service		\$	79,996	\$	79,996		
ederal Funds		\$	(495,371)	\$	(495,371)		
						HB 5006 A	
						9 of 41	
Agency Request	X Governor's	Legisla	tively Adopted			Budget Page	

Budget Summary*	2015-17 Legislatively Approved Budget		7-19 Committee commendation	Con	nmittee Change
Department of Geology and Mineral Industries					
General Fund		\$	(104,725)	S	(104,725)
Other Funds	÷	\$	(141,422)	\$	(141,422)
Federal Funds	÷	\$	(65,496)	\$	(65,496)
Department of Land Conservation and Development					
General Fund	-	\$	(395,929)	\$	(395,929)
Other Funds		\$	(1,373)	\$	(1,373)
Federal Funds		\$	(108,803)	\$	(108,803)
Land Use Board of Appeals					
General Fund	-	\$	266	\$	266
Oregon Marine Board					
Other Funds	-	\$	(335,800)	\$	(335,800)
Federal Funds		\$	(1,373)	\$	(1,373)
Department of Parks and Recreation					
Lottery Funds	-	\$	(1,881,005)	\$	(1,881,005)
Lottery Funds Debt Service	- 6	\$	(895,019)	\$	(895,019)
Other Funds	÷	\$	3,232,341	\$	3,232,341
Federal Funds		\$	(7,925)	\$	(7,925)
Department of State Lands					
General Fund	-	\$	5,000,000	\$	5,000,000
Other Funds		\$	11,149,657	\$	11,149,657
Federal Funds	é -	\$	(3,183)	\$	(3,183)
Water Resources Department					
General Fund		\$	(748,813)	\$	(748,813)
Lottery Funds Debt Service	-	\$	(2,078,875)	\$	(2,078,875)
Other Funds	÷	\$	21,943,095	\$	21,943,095
Federal Funds	÷	\$	-	\$	1
	N C I	¥ · 1			
Agency Request	X Governor's	_ Legisla	tively Adopted		

Budget Page 28

HB 5006 A 10 of 41

Budget Summary*	2015-17 Legislatively Approved Budget	7-19 Committee commendation	Cor	nmittee Change
Watershed Enhancement Board				
Lottery Funds	1	\$ (205,451)	S	(205,451)
Federal Funds	-	\$ (1,136)	\$	(1,136)
PUBLIC SAFETY PROGRAM AREA				
Department of Corrections				
General Fund	-	\$ (23,762,896)	\$	(23,762,896)
General Fund Debt Service	1	\$ 1,268,059	\$	1,268,059
Other Funds		\$ 272,630	\$	272,630
Federal Funds	F	\$ (10,323)	\$	(10,323)
Oregon Criminal Justice Commission				
General Fund	-	\$ (87,794)	\$	(87,794)
Other Funds	+	\$ (1,137)	\$	(1,137)
Federal Funds		\$ (3.503)	\$	(3,503)
District Attorneys and their Deputies				
General Fund	-	\$ (23,359)	\$	(23,359)
Department of Justice				
General Fund	-	\$ (3,386,309)	\$	(3,386,309)
General Fund Debt Service		\$ 3,235,629	\$	3,235,629
Other Funds	×	\$ 15,825,892	\$	15,825,892
Federal Funds	-	\$ 29,064,361	\$	29,064,361
Oregon Military Department				
General Fund		\$ 932,333	\$	932,333
General Fund Debt Service		\$ (802,765)	\$	(802,765)
Other Funds		\$ 4,796,923	\$	4,796,923
Other Funds Debt Service	-	\$ 448,429	\$	448,429
Federal Funds		\$ (1,156,392)	\$	(1,156,392)

HB 5006 A

11 of 41

_____ Agency Request

___X__ Governor's

____ Legislatively Adopted

Budget Page 29

Budget Summary*	2015-17 Legislatively Approved Budget	2017-19 Committee Recommendation		Committee Change	
Oregon Board of Parole		100			
General Fund	÷	\$	(340,944)	s	(340,944)
Oregon State Police					
General Fund		\$	(2,667,382)	\$	(2,667,382)
Lottery Funds		\$	(240,268)	\$	(240, 268)
Other Funds	1	\$	(26,542)	\$	(26,542)
Federal Funds	÷	\$	(142,526)	\$	(142,526)
Department of Public Safety Standards and Training					
Other Funds		5	(1,183,157)	\$	(1,183,157)
Federal Funds	÷ .	\$	464,466	\$	464,466
Oregon Youth Authority					
General Fund		\$	(4,902,061)	5	(4,902,061)
General Fund Debt Service		\$	1,925,787	\$	1,925,787
Other Funds	-	\$	567,980	\$	567,980
Federal Funds	-	\$	(218,984)	\$	(218,984)
TRANSPORTATION PROGRAM AREA					
Department of Aviation					
Other Funds		\$	(39,973)	\$	(39,973)
Federal Funds	2	\$	(1,538)	\$	(1,538)
Department of Transportation					
General Fund		\$	(389,942)	\$	(389,942)
General Fund Debt Service		\$	(1,037,553)	\$	(1,037,553)
Lottery Funds Debt Service	12	\$	(6,039,258)	\$	(6,039,258)
Other Funds	-	\$	(1,415,838)	\$	(1,415,838)
Other Funds Debt Service	-	\$	10	\$	10
Federal Funds	2	\$	(227,030)	\$	(227,030)
Agency Request	X Governor's	Lenisla	tively Adopted		

Budget Page 30

HB 5006 A 12 of 41

Budget Summary*	2015-17 Legislatively Approved Budget		-19 Committee ommendation	Con	nmittee Change
2017-19 Budget Summary					
General Fund Total	-	\$	58,172,743	\$	58,172,743
General Fund Debt Service		\$	(14,400,707)	\$	(14,400,707
Lottery Funds Total	-	\$	9,801,680	\$	9,801,680
Lottery Funds Debt Service		\$	(12,820,839)	\$	(12,820,839
Other Funds Total		\$	938,856,278	\$	938,856,278
Other Funds Debt Service	1	\$	1,580,778	\$	1,580,778
Other Funds Nonlimited	4	\$	30,000,000	\$	30,000,000
Federal Funds Total		S	137,654,935	S	137,654,935

* Excludes Capital Construction

	2015-17 Legislati Approved Budg			5-17 Committee commendation	Con	nmittee Change	
2015-17 Supplemental Appropriations							
Commission on Judicial Fitness and Disability							
General Fund		-	\$	35,000	\$	35,000	
Department of Transportation							
Other Funds		- ÷ .	\$	45,500,000	\$	45,500,000	
ederal Funds		7	\$	8,100,000	s	8,100,000	
							HB 5006 A
							13 of 41
Agency Request	X Governor's		_ Legisla	tively Adopted			Budget Pag

31

2017-19 Position Summary	2015-17 Legislatively Approved Budget	2017-19 Committee Recommendation	Committee Change	
ADMINISTRATION PROGRAM AREA				
Department of Administrative Services				
Authorized Positions		6	6	
Full-time Equivalent (FTE) positions	-	6.00	6.00	
Public Employees Retirement System				
Authorized Positions		1	1	
Full-time Equivalent (FTE) positions	10 I I	0.92	0.92	
Department of Revenue				
Authorized Positions		33	33	
Full-time Equivalent (FTE) positions	×.	9.00	9.00	
State Treasurer				
Authorized Positions	-	2	2	
Full-time Equivalent (FTE) positions		2.34	2.34	
CONSUMER AND BUSINESS SERVICES PROGRAM AREA				
Consumer and Business Services				
Authorized Positions	-	11	11	
Full-time Equivalent (FTE) positions	8	9.68	9.68	
Bureau of Labor and Industries				
Authorized Positions	~	3	3	
Full-time Equivalent (FTE) positions	~	2.50	2.50	
ECONOMIC AND COMMUNITY DEVELOPMENT PROGRA	AM AREA			
Housing and Community Services Department				
Authorized Positions		Э	з	
Full-time Equivalent (FTE) positions	~	0.75	0.75	
				HB 5006 A
				14 of 41
Agency Request	_X Governor's	Legislatively Adopted		Budget Page 32

2017-19 Position Summary	2015-17 Legislatively Approved Budget	2017-19 Committee Recommendation	Committee Change	
HUMAN SERVICES PROGRAM AREA				
Oregon Health Authority				
Authorized Positions	÷	63	63	
Full-time Equivalent (FTE) positions		51.46	51.46	
Department of Human Services				
Authorized Positions	~	113	113	
Full-time Equivalent (FTE) positions	1×	74.33	74.33	
JUDICIAL BRANCH				
Judicial Department				
Authorized Positions		4	4	
Full-time Equivalent (FTE) positions	*	2.00	2.00	
NATURAL RESOURCES PROGRAM AREA				
Oregon Department of Agriculture				
Authorized Positions	~	(1)	(1)	
Full-time Equivalent (FTE) positions	~	(1.00)	(1.00)	
Department of Fish and Wildlife				
Authorized Positions		6	6	
Full-time Equivalent (FTE) positions	-	5.33	5,33	
Department of Forestry				
Authorized Positions	~	4	4	
Full-time Equivalent (FTE) positions		3.50	3,50	
Department of State Lands				
Authorized Positions	8	4	1	
Full-time Equivalent (FTE) positions	•	1.00	1.00	
				HB 5006 A
				15 of 41
Agency Request	X Governor's	Legislatively Adopted		Budget Page 33

2017-19 Position Summary	2015-17 Legislatively Approved Budget	2017-19 Committee Recommendation	Committee Change
Water Resources Department			
Authorized Positions	1.5	1	1
Full-time Equivalent (FTE) positions		1.00	1.00
PUBLIC SAFETY PROGRAM AREA			
Department of Justice			
Authorized Positions		68	68
Full-time Equivalent (FTE) positions		54.99	54.99
Oregon Military Department		2	2
Authorized Positions	-	2.00	2.00
Full-time Equivalent (FTE) positions	-		
Oregon State Police			
Authorized Positions	÷	27	27
Full-time Equivalent (FTE) positions	1.4	25.32	25.32

Summary of Revenue Changes

The General Fund appropriations made in the bill are within resources available as projected in the May 2017 economic and revenue forecast by the Department of Administrative Services, Office of Economic Analysis, supplemented by transfers from various agency accounts to the General Fund for general governmental purposes as authorized in HB 3470, plus other actions to reduce state agency expenditures.

Summary of Capital Construction Subcommittee Action

HB 5006 appropriates General Fund to the Emergency Board for general purpose and targeted special purpose appropriations, and makes other adjustments to individual agency budgets and position authority as described below.

			HB 5006 A
			16 of 41
Agency Request	X Governor's	Legislatively Adopted	Budget Page 34

Emergency Board

The Emergency Board allocates General Fund and provides Lottery Funds, Other Funds, and Federal Funds expenditure limitation to state agencies for unanticipated needs in approved agency budgets when the Legislature is not in session. The Subcommittee appropriated \$50 million General Fund to the Emergency Board for general purposes.

HB 5006 makes two special purpose appropriations to the Emergency Board, totaling \$110 million General Fund; the bill also adjusts a special purpose appropriation already approved in a different bill:

- \$100 million General Fund for state employee compensation changes.
- \$10 million General Fund for allocation to state agencies for compensation changes driven by collective bargaining for workers who are not state employees.
- Reduces the special purpose appropriation made by SB 505 for costs associated with the requirement to record grand jury proceedings, by \$600,000 General Fund. The budget for the Judicial Department is increased by this amount.

If these special purpose appropriations are not allocated by the Emergency Board before December 1, 2018, any remaining funds become available to the Emergency Board for general purposes.

Adjustments to Approved 2017-19 Agency Budgets

STATEWIDE ADJUSTMENTS

Statewide adjustments reflect budget changes in multiple agencies based on reductions in Department of Administrative Services assessments and charges for services, Attorney General rates, certain services and supplies, and additional vacancy savings expected as a result of a hiring slowdown. Statewide adjustments also reflect net reductions to debt service realized through interest rate savings on bond sales and refunding of outstanding general obligation and lottery revenue bonds. Total savings are \$135.8 million General Fund, \$16.7 million Lottery Funds, \$105.5 million Other Funds, and \$35.6 million Federal Funds.

Specific adjustments include \$126 million total funds savings from implementing a hiring slowdown implemented across all three branches of government; \$25 million in General Fund and Lottery Funds savings from eliminating most inflation on services and supplies implemented across all three branches of government; \$9.3 million total funds from a 10% reduction to travel in Executive Branch agencies to implement the Governor's previously announced cost containment effort; \$68 million total funds reduction from lower Department of Administrative Services assessments and service rates; and \$13 million total funds from lower Attorney General rates.

			HB 5006 A
			17 of 41
Agency Request	_X_ Governor's	Legislatively Adopted	Budget Page 35

Section 145 of the budget bill reflects the changes, as described above, for each agency. These adjustments are not addressed in the individual agency narratives, although they are included in the table at the beginning of the budget report.

ADMINISTRATION

Department of Administrative Services

The Subcommittee approved various one-time General Fund appropriations to the Department of Administrative Services (DAS) for the following purposes:

- \$1,895,000 for disbursement to the Rogue River Valley Irrigation District for the Bradshaw Drop Irrigation Canal project to pipe over three miles of irrigation canal to conserve water and provide pressurized water to district patrons.
- \$1,836,000 for disbursement to the City of John Day to extend a fiber optic line along US 395 from US 20 to John Day.
- \$1,000,000 for disbursement to the JPR Foundation, Inc. for the Holly Theater restoration project in Medford.
- \$1,000,000 for disbursement to the Deschutes Rim Clinic Foundation for the Rim Health Clinic in Maupin to supplement capacity at the current facility.
- \$750,000 for disbursement to the Medford Youth Baseball Society for improvements at Harry and David Baseball Park.
- \$500,000 for disbursement to the City of Mosier for a joint use facility, encompassing a city hall, main fire station, and multi-use community space to be built on land donated by Union Pacific Railroad.
- \$500,000 for disbursement to the Oregon Wine Board for marketing and increasing the market access of Oregon produced wine.
- \$420,000 for disbursement to the City of John Day for operations of a public safety answering point through the 2017-19 biennium.
- \$400,000 for disbursement to the Greater Portland YWCA for the Family Preservation Project.
- \$250,000 for disbursement to the Southern Oregon Veterans Benefit organization for construction of a replica of the Vietnam Memorial Traveling Wall.
- \$200,000 for disbursement to the Mid-Columbia Health Foundation for a hospital modernization and expansion project involving a regional rural community hospital in The Dalles that was built in 1859.
- \$50,000 for disbursement to the World of Speed organization as transition funding for the High School Automotive Career Technical Education program as the organization seeks other support for the program.
- \$50,000 for disbursement to the Family YMCA of Marion and Polk Counties for the YMCA Youth and Government program.
- \$50,000 for disbursement to the Bag and Baggage Productions, a professional theater located in Hillsboro, for its Cultural Innovation Project involving the purchase and installation of a 360 degree digitally immersive projection system.
- \$40,000 for disbursement to the Cities of Turner, Aumsville, and Salem, for use as flood mitigation planning match.

A total of \$28,177,202 Other Funds expenditure limitation was added by the Subcommittee for the one-time cost of issuance and special payments associated with the disbursement of proceeds from Lottery Bond sales; projects are detailed below and approved in SB 5530. Cost of issuance for these projects totals \$707,202. There is no debt service allocated in the 2017-19 biennium, as the bonds will not be sold until the

HB 5006 A

18 of 41

____ Agency Request

__X__ Governor's

____ Legislatively Adopted

spring of 2019. Total debt service on all the projects described below is estimated at a total of \$4,743,599 Lottery Funds for the 2017-19 biennium and \$47,153,969 over the life of the bonds.

- \$12,235,018 Other Funds for disbursement to the YMCA of Marion and Polk counties for construction of a new YMCA facility in Salem.
- \$6,125,396 Other Funds for disbursement to the Eugene Civic Alliance to redevelop the site of the former Civic Stadium into a
 community sports and recreation complex.
- \$2,050,587 Other Funds for disbursement to the Gresham Redevelopment Commission for the construction of an innovation and workforce training center in the Rockwood neighborhood in Gresham.
- \$2,050,587 Other Funds for disbursement to the Family Nurturing Center (Rogue Valley Children's Relief Nursery) to purchase and rehabilitate affordable housing adjacent to the Center's campus.
- \$1,042,655 Other Funds for disbursement to the Cascade AIDS Project for the acquisition and renovation of a primary care and mental health center for the lesbian, gay, bisexual, transgender, queer, and other minority gender identities and sexual orientation community.
- \$1,041,303 Other Funds for disbursement to the City of Independence for the Independence Landing Revitalization Project.
- \$1,041,303 Other Funds for disbursement to Klamath County for construction of the Klamath Youth Inspiration Program residential treatment center in Klamath Falls.
- \$1,041,303 Other Funds for disbursement to the City of Woodburn to develop a community center in Woodburn.
- \$784,922 Other Funds for disbursement to The Dalles Civic Auditorium Preservation Commission to continue reconstruction of The Dalles Civic Auditorium theater.
- \$764,128 Other Funds for disbursement to the City of Spray to construct a public safety and emergency services center, which includes fire protection and emergency medical services.

The Subcommittee approved two one-time increases to existing subsidy programs funded through the DAS budget: \$150,000 General Fund was added to the special payments made to the Oregon Historical Society, increasing its total state support in 2017-19 to \$900,000 General Fund. The Subcommittee also approved increasing the 2017-19 special payments to county fairs by \$180,000 Lottery Funds, which provides county fairs with a total of \$3,828,000 Lottery Funds in 2017-19.

To complete projects approved in SB 5506, the capital construction bill, the Subcommittee approved the establishment of five limited duration Project Manager 2 positions (5.00 FTE) and one limited duration Project Manager 3 position (1.00 FTE) within the DAS Planning and Construction Management program. This is position establishment authority only, as all position costs will be charged against project funding.

The Subcommittee approved \$1,080,818 in additional Other Funds Debt Service to support repayment of Article XI-Q General Obligation bond proceeds approved in SB 5505 for renovations at the Portland State Office Building, and an Other Funds expenditure limitation increase of \$214,000 for the cost of issuance of the bonds.

HB 5006 A 19 of 41 _____ Agency Request ___X_ Governor's ____ Legislatively Adopted Budget Page 37

Public Employees Retirement System

An Other Funds expenditure limitation increase of \$209,443 was approved by the Subcommittee, which supports one permanent full-time Principal Executive Manager G (0.92 FTE) to serve as the agency's Chief Financial Officer, with the understanding that the agency competitively recruit for, and hire, a Certified Public Accountant for this position.

Department of Revenue

The Subcommittee approved funding for the final project phase to replace most of the agency's core information technology systems (Core Systems Replacement project). The final phase includes: Timber tax; electrical cooperative tax; rail car tax; gas and oil production tax; County Assessment Funding Assistance; Green Light; Non-profit homes; court fines and assessments; and revenue accounting. The scheduled implementation date is November 13, 2017.

The Subcommittee approved \$8,383,109 of Other Funds expenditure limitation and the establishment of 32 limited duration positions (8.00 FTE), which is to be mostly financed with Article XI-Q bonds approved in SB 5505 (\$4,781,944). Project revenues also include an estimated \$3,501,165 in bond proceeds that were authorized and issued during the 2015-17 biennium, but remained unexpended, and \$100,000 of state marijuana tax revenue. The Department of Administrative Services is directed to unschedule \$276,599 of Other Funds expenditure limitation associated with the Core Systems Replacement project, which may be rescheduled upon the approval of the Legislative Fiscal Office.

The Subcommittee appropriated \$1,000,000 General Fund for vendor contract maintenance costs to support the ongoing maintenance of the vendor product after installation and \$60,000 General Fund for non-bondable expenditures related to the project; these are one-time costs that should be phased out for 2019-21.

To support repayment of Article XI-Q General Obligation bond proceeds approved in SB 5505 for the project, the Subcommittee appropriated \$796,311 in additional General Fund Debt Service and added \$73,056 Other Funds expenditure limitation for the cost of issuance of the bonds.

The Subcommittee increased the General Fund appropriation by \$276,906 and Other Funds expenditure limitation by \$24,079 for one permanent full-time Principal Executive Manager F position (1.00 FTE) to restore funding for the agency's Finance Manager position, a long-term vacancy that was eliminated in SB 5535, with the understanding that the agency competitively recruit for, and fill, this position.

To balance available revenues with Other Funds expenditure limitation, the Subcommittee decreased Other Funds expenditure limitation by \$187,277 for services and supplies in the Property Tax Division.

The Subcommittee increased Other Funds expenditure limitation by \$244,058 for services and supplies in the Marijuana Program. Of the increase, \$200,000 is for a remodel of the cash transaction space in the Salem headquarters building. This will bring the total estimated project

HB 5006 A 20 of 41 _____ Agency Request ___X_ Governor's ____ Legislatively Adopted Budget Page 38 costs to \$1.33 million, of which \$1 million will be funded during the 2017-19 biennium. This is a one-time expense. The remaining \$44,058 is for services and supplies approved by the Emergency Board in May of 2016.

Oregon Advocacy Commissions Office

To restore a reduction in services and supplies included in the budget bill for the Oregon Advocacy Commissions Office (SB 5501), the Subcommittee approved \$17,000 General Fund.

State Library

The Subcommittee approved a \$197,488 General Fund appropriation to restore a reduction to the Ready to Read Grant program included in the budget bill for the State Library (HB 5018). The Ready to Read Grant program provides grants to public libraries for early literacy services and summer reading programs.

State Treasurer

For the Oregon Retirement Savings Board, the Subcommittee increased General Fund by \$1,056,224 and established three permanent full-time positons (2.84 FTE) for additional implementation work. The positons are: one permanent full-time Operations and Policy Analyst 4 to serve as a Public Engagement Manager (1.00 FTE); one permanent full-time Operations and Policy Analyst 3 to serve as a Compliance Manager (0.92 FTE); and one permanent full-time Executive Support Special 1 (0.92 FTE). The Subcommittee abolished one permanent part-time Program Analyst 1 position, a long-term vacant position (-0.50 FTE). A General Fund appropriation is required to fund the Board's operating expenses until the Retirement Savings Plan Administrative Fund has sufficient revenue to support the Board. General Fund expenditures are to be repaid with future administrative fees.

CONSUMER AND BUSINESS SERVICES

Department of Consumer and Business Services

The Subcommittee approved an increase in Other Funds expenditure limitation of \$154,056 for the Department of Consumer and Business Services (DCBS), Division of Financial Regulation and authorized the establishment of a limited duration Operation and Policy Analyst 3 position (0.88 FTE). This position will support work required by the passage of HB 2391, which requires DCBS to establish a reinsurance program for individual and group health insurance policies. The position will assist existing staff at the agency with the additional rulemaking process required to establish the reinsurance program and with the application to the US Department of Health and Human Services for a 1332 waiver to implement the Oregon Reinsurance Program.

The Subcommittee approved an increase in Other Funds expenditure limitation of \$1,748,149 for the DCBS Building Codes Division and the establishment of 10 positions (8.80 FTE). Three of the positions, two Operations and Policy Analyst 3 and a Professional Engineer 2, are for building code development. These positions will provide policy and technical research, analysis, and subject matter expertise related to developing statewide standards, and provide support on special projects related to statewide consistency and uniformity within the building

HB 5006 A

21 of 41

____ Agency Request

__X__ Governor's

____ Legislatively Adopted

code. Two Administrative Specialist 2 positions will support analysts, engineers, and subject matter experts in the process of statewide code development, and facilitate and coordinate on special projects, permit services, and project tracking. Two Plans Examiner 2 positions will provide technical expertise and support to special projects, by reviewing plans and specifications for those projects and providing additional support to operational programs in the Pendleton and Coos Bay field offices. One Structural and Mechanical Inspector, a Plumbing Inspector, and one Electrical Inspector will provide field support for site-built construction in the Pendleton and Coos Bay field offices.

Bureau of Labor and Industries

General Fund in the amount of \$413,787 is added to the budget of the Bureau of Labor and Industries for anticipated investigatory and enforcement provisions related to the passage of SB 828. The funding supports a permanent Civil Rights Field Representative (0.75 FTE), and a Permanent Compliance Specialist (0.75 FTE). In addition, funding to support a limited duration Training and Development Specialist 2 position (1.00 FTE) is also included; this position will develop notice materials for posting in the work place, and provide employer training opportunities on the new requirements.

ECONOMIC AND COMMUNITY DEVELOPMENT

Oregon Business Development Department

The Subcommittee established a one-time \$1,650,000 General Fund appropriation for the Arts Commission to distribute grants to the following cultural institutions in the following amounts:

- APANO Cultural Center \$300,000
- Benton County Historical Society & Museum Corvallis Museum \$500,000
- Cottage Theatre Expansion \$125,000
- High Desert Museum By Hand Through Memory Exhibit \$125,000

Agency Request

- Liberty Theatre Foundation Theatre Restoration in La Grande \$200,000
- Oregon Coast Council for the Arts Newport Performing Arts Center \$300,000
- Portland Institute of Contemporary Art Capital Campaign NE Hancock \$100,000

The Subcommittee established a one-time \$2,000,000 General Fund appropriation for a grant to the Crescent Sanitary District to support a sewer system/wastewater treatment facility project. To supplement support for the Regional Accelerator Innovation Network (RAIN), the Subcommittee increased the one-time Lottery Funds expenditure limitation by \$500,000. With the expenditure increase in this bill, total support in the budget for RAIN will total \$1,000,000. The Subcommittee also established a one-time Other Funds expenditure limitation of \$3,000,000 to support operating and research expenses of the Oregon Manufacturing Innovation Center (OMIC). The source of these funds are moneys transferred from the Connect Oregon Fund in the Department of Transportation. With the expenditure increase in this bill, support in the Oregon Business Development Department budget for OMIC operations will total \$6.6 million of combined Lottery Funds and Other Funds expenditures.

HB 5006 A 22 of 41 ____X__ Governor's _____ Legislatively Adopted Budget Page 40

The Subcommittee increased Other Funds expenditures for distribution of bond proceeds authorized in SB 5505 and SB 5530, and HB 2278 (2015 Session). These expenditures include expenditures for the following projects for the following amounts:

- Seismic Rehabilitation Grants \$120 million total, including \$100 million for school facilities and \$20 million for emergency services facilities.
- Port of Coos Bay Channel Deepening Project \$15,000,000
- Oregon Manufacturing Innovation Center Roads \$3,390,000
- City of Sweet Home Wastewater Treatment Plant Upgrade \$2,000,000
- Crescent Sanitary District Sewer System \$3,000,000
- Portland Art Museum 0 Connection Campaign \$1,000,000
- Eugene Ballet Company Midtown Arts Center \$700,000
- Friends of the Oregon Caves & Chateau Balcony Restoration Project \$750,000
- Regional Solutions \$1

Regarding Regional Solutions, SB 5530 authorizes \$4 million of lottery bond proceeds for the Regional Infrastructure Fund for Regional Solutions projects. After the Department presents a funding request with identified Regional Solutions projects, the Legislature or Emergency Board will increase the Other Funds expenditure limitation to allow funding of the approved projects. The expenditure limitation applies solely to lottery bond proceeds received in the 2017-19 biennium. Proceeds from previously issued bonds that have been transferred to the Regional Infrastructure Fund, and any earnings in the Fund, are not subject to the \$1 expenditure limitation.

The Subcommittee also increased Nonlimited Other Funds expenditures by \$30 million for distribution of lottery bond proceeds authorized for the Special Public Works Fund. The \$30 million include \$20 million for adding capital to the base Fund, and \$10 million restricted to levee projects.

Other Funds expenditures are increased by a total of \$2,746,249 to pay costs of issuing the general obligation and lottery revenue bonds authorized for the above projects. Proceeds of bonds are used to finance these costs.

Finally, the General Fund appropriation for debt service is increased by \$2,836,985 to pay 2017-19 biennium debt service costs for approved Seismic Rehabilitation Grant bonds. This supports debt service costs for \$25 million of seismic school bonds, and \$10 million of seismic emergency services facility bonds, issued in spring 2018. The remaining seismic bonds, and all lottery bonds authorized for projects in this budget, will be issued in spring 2019, and related debt service will not be paid until the 2019-21 biennium.

107BF02

Housing and Community Services Department

The Housing and Community Services Department budget is adjusted by the Subcommittee as follows:

Local Innovation and Fast Track (LIFT) housing program - Other Funds expenditure limitation is increased by \$1,090,000 attributable to the cost of issuance for \$80 million in Article XI-Q Bonds for affordable housing development; the housing developed with the bonds will be targeted to low income individuals and families. It is assumed that this investment will result in an additional 1,200 - 1,500 units of new housing, depending on economic factors and the extent to which the program is modified (specifically, to include single family home ownership). Expenditure limitation for a period of six years for the project amount (\$80 million) is in SB 5506. Administration of the \$80 million in additional bond proceeds drives the need for additional expenditure limitation and General Fund support in the 2017-19 biennium, as follows: Two limited duration Loan Specialist positions (0.75 FTE) and two permanent Compliance Specialist positions (1.00 FTE) are authorized to add appropriate underwriting and project monitoring for affordable housing units developed through the LIFT housing program, as authorized by the 2017 Legislative Assembly. The compliance specialist positions are funded through fees charged to the projects, while the loan specialists are supported by General Fund. Finally, General Fund of \$3.4 million is appropriated for debt service, assuming half of the total authorized amount (\$40 million) is issued in the spring of 2018.

Preservation of Affordable Housing - Other Funds expenditure limitation in the amount of \$25,395,235 is included to enable the Housing and Community Services Department (HCSD) to expend lottery bond proceeds for preservation of affordable housing. Of this amount, \$25 million is attributable to project costs, and \$395,235 is related to cost of issuance. Eligible projects for which these funds can be expended will be defined by HCSD and include activities such as: multi-family rental properties where at least 25% of the units are subsidized by a project-based rental assistance contract through the USDA Rural Development or the US Department of Housing and Urban Development; existing manufactured housing communities and affordable housing units to be acquired by a mission-based non-profit organization, resident cooperative, tenants' association, housing authority, or local government; existing multifamily projects with affordability restrictions in need of rehabilitation and contract renewal; and public housing projects undergoing a preservation transaction which involves a comprehensive recapitalization and which will secure ongoing rental subsidies.

Oregon Foreclosure Avoidance Program - General Fund of \$1.3 million is included for the program. This 2017-19 funding is intended to be the final installment for the program, with the expectation that HCSD will cease administration and payment reimbursement by June 30, 2019, or the time at which funds are fully expended, whichever comes first.

Emergency Housing Account and State Homeless Assistance Program - An additional \$13,200,000 General Fund is added to the Emergency Housing Account (EHA) program, and an additional \$6,800,000 General Fund is included for the State Homeless Assistance Program (SHAP). These are one-time enhancements that bring the total 2017-19 budget for EHA to \$27,893,832 (a 93% increase over the 2015-17 legislatively approved budget) and SHAP to \$12,226,228 (a 129% increase over the 2015-17 legislatively approved budget).

			HB 5006 A
			24 of 41
Agency Request	X Governor's	Legislatively Adopted	Budget Page 42

Oregon Commission for Voluntary Action and Service - Federal Funds expenditure limitation is reduced by \$7.1 million and one position (1.00 FTE) to reflect funding associated with transfer of administration of the Commission from HCSD to the Office of the Governor. The statutory changes to accomplish the transfer of the program are included in HB 3470.

Measure 96 Lottery Funds Allocation - Lottery Funds expenditure limitation, attributable to the 2016 passage of Measure 96, in the amount of \$350,000 is added for emergency housing assistance to veterans, as provided through the Emergency Housing Account program. The funds are allocated to the Department in SB 140. A budget note in HB 5012 (the HCSD budget bill) directs HCSD and the Department of Veterans' Affairs to report back to the Joint Committee on Ways and Means in February 2018 with advice on strategic investments of available funds that will result in long-term housing stability for veterans.

Oregon Department of Veterans' Affairs

The Subcommittee approved increasing Other Funds expenditure limitation by \$310,000 for costs of issuance on Article XI-Q general obligation bonds authorized in SB 5505 for a parking lot at the Lebanon Veterans' Home, an educational and daycare facility at The Dalles Veterans' Home, and a new veterans' home in Roseburg. Costs of issuance will be paid with bond proceeds. Bonds are scheduled to be sold in spring 2019, with debt service of \$2.2 million General Fund in the 2019-21 biennium.

Due to the shortage of nurses and medical technicians in the City of Roseburg and Douglas County that would be required to staff the approved Veterans' Home, the Subcommittee adopted the following budget note:

Budget Note:

The Oregon Department of Veterans' Affairs, in collaboration with the Oregon Health Authority and the Oregon State Board of Nursing, is directed to convene a rural medical training facilities workgroup that will investigate issues related to alleviating a shortage of skilled and experienced nurses and medical technicians in the City of Roseburg and in Douglas County. Representatives from the City of Roseburg, Douglas County, local hospital or medical facilities, including the Roseburg VA Medical Center, and local medical practitioners with experience in training nursing and medical technician students should be included in the workgroup membership. The workgroup should consider issues related to establishing a medical training facility in partnership with local academic programs and methods of reintegrating veterans who are transitioning out of military service into society through higher education and career training. The Department shall report the results of the workgroup and recommendations to the Legislature by September 15, 2018.

EDUCATION

State School Fund

The Subcommittee approved a decrease of \$30,372,945 General Fund and an increase of \$12,465,745 Lottery Funds for the State School Fund, which reflects the balancing of available Lottery Funds across the entire state budget. In addition, Other Funds expenditure limitation was

HB 5006 A 25 of 41

____ Agency Request

X Governor's

____ Legislatively Adopted

increased by \$17,907,200 to account for the total amount of Marijuana revenues dedicated to the State School Fund. Overall, the net change to the State School Fund is zero from the \$8.2 billion included in SB 5517, the State School Fund budget bill.

Department of Education

The Subcommittee approved \$480,517 General Fund for debt service on Article XI-Q bonds sold for deferred maintenance projects at the Oregon School for the Deaf. The bond proceeds will be used to address long standing deferred maintenance issues including replacement or repair of roofs (\$2.5 million) and various improvements (\$1.8 million) to address accessibility issues at the facility necessary to comply with the Americans with Disabilities Act (ADA). For the sale of Article XI-P bonds for the Oregon School Capital Improvement Matching program, \$100 million Other Funds expenditure limitation is included. The XI-P bonds will be sold later in the biennium, so no debt service is required. For both the sale of XI-Q bonds for the Oregon School for the Deaf and the Article XI-P bonds for school district facilities, an increase of \$1,052,442 in Other Funds expenditure limitation is included for the issuance costs of the bonds.

An Other Funds expenditure limitation of \$170.0 million is included for payments to school districts under Ballot Measure 98. A \$170 million General Fund appropriation was made in SB 5516, the budget bill for the Oregon Department of Education, but payments out of the new High School Graduation and College and Career Readiness Fund must be budgeted as an Other Funds expenditure under the language of Ballot Measure 98 and for accounting practices.

Higher Education Coordinating Commission

The Subcommittee approved an increase of \$6,831,534 in Other Funds expenditure limitation for the Higher Education Coordinating Commission (HECC) for the issuance costs of general obligation bonds sold for public universities and community colleges. These include both Article XI-G and XI-Q bonds for the seven public universities and Article XI-G bonds for community colleges.

A General Fund appropriation of \$1.2 million was approved for a one-time grant to Eastern Oregon University for the construction of a new dedicated technology infrastructure equipment facility. This facility will be the campus hub for communications and network infrastructure. Also approved was \$490,000 General Fund for a one-time grant to Oregon State University for the renovation of the Graduate and Research Center at the Cascades Campus in Bend. This will create office space for teaching and research at the campus as it offers new programs and courses.

An additional \$5.3 million General Fund was approved for the Oregon Promise program which provides financial assistance to recent high school graduates with tuition waivers or subsidies at a community college. The increase, along with \$34.7 million General Fund included in the HECC budget bill (SB 5524), brings 2017-19 funding for this program to \$40 million General Fund. At this funding level, the Commission will need to implement policies limiting participation, including restricting program eligibility based on Earned Family Contribution. The intent is to "grandfather" in the first year's students who started in the program during the 2016-17 academic year under the former requirements and implement any changes for those students who start during or after the fall quarter of the 2017-18 academic year. SB 1032 will include authority for HECC to limit the number of Oregon Promise participants by setting a maximum Earned Family Contribution for program eligibility.

HB 5006 A

26 of 41

____ Agency Request

___X__ Governor's

_ Legislatively Adopted

The Subcommittee also approved a budget note related to community colleges:

Budget Note:

The Higher Education Coordinating Commission shall convene a workgroup to develop recommendations for enabling community colleges to offer an associate's degree that is completed in coordination with credits earned in registered apprenticeship or training programs that are at least four years long. The commission shall report their findings and recommendations to the appropriate legislative interim committee.

For College Possible, the Subcommittee approved a one-time \$350,000 General Fund appropriation to HECC for a one-time grant to the organization. This program provides mentoring, coaching, and other assistance to low income students to encourage them to go to college and help them apply for college and financial aid.

One-time funding for two Agricultural Experiment Station positions are added in this bill. One is located at the Hermiston Agricultural Research and Extension Center for potato research and one is at the North Willamette Research and Extension Center. The costs are \$260,000 and \$120,000 General Fund, respectively. Funding for the Renewable Energy Center at the Oregon Institute of Technology was approved in the amount of \$500,000 General Fund.

The Subcommittee approved one-time funding for two projects through Oregon State University resulting, in part, from the work of the Oregon Shellfish Task Force. The first is \$570,000 General Fund for the Molluscan Broodstock program at the Hatfield Marine Science Center in conjunction with the Whiskey Creek Shellfish Hatchery. The second project is \$280,000 General Fund for monitoring the effects of ocean acidification and conducting ocean acidification research at the Whiskey Creek Shellfish Hatchery.

HUMAN SERVICES

Oregon Health Authority

HB 5006 includes \$10,000,000 General Fund for costs related to treating Hepatitis C - Stage 2 for members of the Oregon Health Plan (OHP). Coverage is already included for Stages 3 and 4. It is estimated that roughly 3,200 OHP members have Hepatitis C at Stage 2, and if all these members pursue treatment, the 2017-19 estimated cost is about \$21.6 million General Fund. The agency will include data on current treatment patterns and costs in its first 2017-19 rebalance, and may need to request additional funding during the 2018 legislative session. A portion of this funding is expected to be one-time, as the existing OHP population is treated and only new cases will need treatment in the following biennium.

The Subcommittee approved \$200,000 General Fund for providing fresh Oregon-grown fruits, vegetables, and cut herbs from farmers' markets and roadside stands to eligible low-income seniors under the Senior Farm Direct Nutrition Program. Another \$1,000,000 General Fund was

HB 5006 A

27 of 41

____ Agency Request

__X__ Governor's

___ Legislatively Adopted

added for the same purpose for eligible individuals through the Women, Infants and Children Program. Both program enhancements are onetime.

Additional one-time Tobacco Master Settlement Agreement (TMSA) resources of \$63,250,000 are available because of a series of legal settlements. Other Funds expenditure limitation is increased for OHP by \$63,250,000, and General Fund is reduced by a like amount. Other TMSA resources in the OHP budget include funding that had previously been used for tobacco prevention and cessation programs. The Subcommittee approved the following budget note:

Budget Note:

The Oregon Health Authority, in collaboration with the Tobacco Reduction Advisory Committee, shall make recommendations to the Public Health Advisory Board on reductions to the Tobacco Prevention and Education Program, based on the loss of Tobacco Master Settlement Agreement (TMSA) funding, that reflects best practices for tobacco control, to minimize programmatic disruption. The Oregon Health Authority shall report to the Legislature the impact of the loss of TMSA funding to tobacco prevention in Oregon, across state and local programs, health communications, tobacco cessation, and data and evaluation.

In order to balance to the final revenue forecast, an additional \$375,000 of recreational marijuana proceeds are expected to be distributed to the Oregon Health Authority (OHA) for alcohol and drug prevention and treatment programs. Other Funds expenditure limitation is increased by \$375,000 and General Fund is reduced by that same amount.

HB 5006 reduces General Fund by \$401,413 for the Oregon State Hospital, and reduces one FTE. SB 65 consolidates all persons found guilty except for insanity of a felony and committed to the Oregon State Hospital, under the jurisdiction of the Psychiatric Security Review Board. As a result, the State Hospital Review Panel (SHRP) will no longer be needed after June 30, 2018. The Subcommittee approved \$3,226,060 General Fund for rural provider incentive programs. This is funding that was mistakenly taken out of the current service level at Governor's Budget.

HB 5006 increases General Fund by \$10,000 to make the necessary changes to the Medicaid Management Information System (MMIS) to ensure that children who are placed in substitute care are enrolled in a coordinated care organization (CCO). This would apply to children in the legal custody of the Department of Human Services, and eligible for medical assistance. The new MMIS coding would allow a child who changes placement to remain in the original CCO until the transition of the child's care to another CCO has been completed.

The bill includes \$196,111 Other Funds expenditure limitation and one position (0.75 FTE) to implement HB 3440, which will open up the Prescription Drug Monitoring Program to out-of-state practitioners. This will create additional workload as the program will need to implement and manage a process of auditing out-of-state users' credentials and use of the system.

To support the ongoing DHS effort to develop and implement an integrated eligibility system, now called the ONE Integrated Eligibility and Medicaid Eligibility (ONE IE & ME), the Subcommittee approved \$322,233 General Fund, \$13,595,873 Other Funds expenditure limitation,

HB 5006 A

28 of 41

____ Agency Request

__X__ Governor's

____ Legislatively Adopted

\$1,306,605 Federal Funds expenditure limitation, and 62 positions (51.71 FTE); 41 of the positions are limited duration. The 21 permanent positions are associated with a core need for legacy system integration, as well as system maintenance and operations.

Department of Human Services

The Subcommittee approved \$1,300,000 General Fund, on a one-time basis, to increase funding for the Oregon Hunger Response Fund, which is a 26.2% increase from the 2015-17 funding level. This additional support will help the Oregon Food Bank, through its 20 regional food banks, acquire and distribute a higher volume of food to over 950 local agencies.

Another adjustment in the Self Sufficiency program is a change to a budget reduction included in SB 5526, the primary budget bill for the Department of Human Services (DHS). Instead of a \$3.4 million General Fund reduction in the Temporary Assistance for Needy Families (TANF) program, which affected households with a Non-Needy Caretaker Relative, the Subcommittee decreased funding in the Employment Related Day Care program by \$3.4 million General Fund, which reduces the caseload by about 200 cases.

Regarding TANF, the DHS budget approved in SB 5526, assumes \$22.2 million in General Fund cost avoidance related to program restrictions that have been in place since the 2009-11 biennium; this requires statutory date changes that are included in HB 3470. In addition, \$60.0 million General Fund in TANF program caseload savings was used to help balance the agency-wide budget. These savings were due to the projected 2017-19 caseload decreasing by more than 3,000 families between the fall 2016 and spring 2017 caseload forecasts. The Subcommittee noted that, ideally, TANF savings would be retained within the TANF program to help improve services to families and client outcomes. To help institute this practice, the Subcommittee approved the budget note set out below.

Budget Note:

During the 2017-19 biennium, after each biannual caseload forecast, the Department of Human Services is directed to calculate any General Fund or Federal Funds savings resulting from a decrease in the TANF caseload below the level assumed in the 2017-19 legislatively adopted budget. As part of its first rebalance report to or request of the Legislature following that calculation, the agency will present a proposal for directing any savings to either increase the TANF grant amount or invest in the JOBS program.

For the Intellectual and Developmental Disabilities (IDD) program, the Subcommittee discussed the need to ensure individuals with IDD receive information about all service setting options. Accordingly, DHS is directed to present to all adults with IDD the option to receive in-home services as described in ORS 427.101(3)b. The Subcommittee also approved the following budget note related to IDD group homes:

Budget Note:

The Department of Human Services will convene a workgroup to review rules and statutes regarding substantiated abuse findings, fines, and enforcement for Intellectual and Developmental Disability (IDD) group homes. The workgroup shall include representation from IDD providers, clients served in the IDD system, employees working in IDD group homes, and other stakeholders. The workgroup shall report

HB 5006 A 29 of 41 _____ Agency Request ___X_ Governor's ____ Legislatively Adopted Budget Page 47

their findings and recommended statutory changes to the appropriate legislative interim policy committees no later than February 1, 2018. The workgroup shall discuss and report on:

- · Recommendations for rule or statutory changes to abuse definitions and substantiated abuse findings.
- A review of current enforcement statutes and recommended changes that result in consistent applications of fines across the IDD group home system.
- · Recommendations for mandatory minimum fines for substantiated abuse.

The Subcommittee approved funding for the continued development and implementation of an integrated eligibility system, now called the ONE Integrated Eligibility and Medicaid Eligibility (ONE IE & ME) project. This effort will integrate eligibility determinations for DHS programs; Non-MAGI Medicaid, Supplemental Nutrition Assistance Program (SNAP), Temporary Assistance for Needy Families (TANF), and Employment Related Day Care (ERDC); into the OregonONEligibility (ONE) system used by OHA.

While a 2017-19 funding request was always expected, the 2017-19 cost estimate for the project has increased over the budget development timeframe; the current project estimate and approved amount for 2017-19 is \$203,272,716 total funds. (The former estimate for 2017-19 spending was \$132.0 million total funds). This budget includes: state staff costs of \$42.3 million; \$128.2 million for contracted information technology services; \$21.0 million for software costs and hosting charges; \$2.2 million for training; and \$9.5 million for debt service. Cost allocation, contingencies, legacy system integration work, and payments to OHA for its project work are accounted for in these estimates. The state staffing component consists of 113 positions (74.33 FTE) and primarily supports business analytics and training activities; 88 positions (50.83 FTE) are limited duration.

The bulk of the project budget, at \$146.3 million or 72% of 2017-19 costs, is supported by Federal Funds; this is due to enhanced federal funding for the project. Some of that higher match expires on December 31, 2018, but the Medicaid portion at a 90% federal/10% state share does not have a set end date. The current project timeline and updated budget estimates account for these match rates. General Fund supports \$11.5 million of project costs and debt service; the bulk of the state share will be covered by \$45.0 million in proceeds from Article XI-Q bonds.

In SB 5505, the Joint Ways and Means Subcommittee on Capital Construction approved \$34,045,000 Article XI-Q bonds to finance \$33,523,000 of project costs and \$522,000 for costs of issuing the bonds. The Subcommittee also approved additional funding of \$11,477,000 for this project through the repurposing of bond proceeds originally issued for the Oregon Military Department (OMD).

The Joint Legislative Committee on Information Management and Technology (JLCIMT) reviewed the project on May 25, 2017, and recommended incremental, conditional approval of the project and set out detailed next steps in its recommendation, which was adopted. In addition to completion of 26 specific actions, the recommendation requires a minimum of two progress reports to JLCIMT; one in September 2017 and another in February 2018. The agency will also work closely with and regularly report project status to the Office of the State Chief Information Officer (OSCIO) and the Legislative Fiscal Office (LFO) throughout the project's lifecycle. It is likely additional formal reporting may

HB 5006 A

30 of 41

_____ Agency Request

__X__ Governor's

_ Legislatively Adopted

be required by JCLIMT or interim budget committees, depending on agency progress and any need to address project or budget issues flagged by LFO or OSCIO. The Subcommittee approved the project with the understanding that the funding will be unscheduled until LFO and the Chief Financial Office of the Department of Administrative Services approve rescheduling; agency compliance with the JLCIMT recommendations will be key to making funding available.

Since this project will result in eligibility determinations for multiple programs in both OHA and DHS being done through one system, to perform these determinations most efficiently, eligibility functions (responsibility for the work and staffing) from both agencies will be centralized at DHS. The following budget note was approved by the Subcommittee:

Budget Note:

The Department of Human Services and the Oregon Health Authority are currently planning to centralize eligibility processing at DHS in the fall of 2017. DHS has begun an assessment of current processes and will need 9-12 months to complete a comprehensive assessment and business plan that meets Medicaid requirements. DHS will report to the Interim Joint Committee on Ways and Means by June 30, 2018, and will include in its report a plan to increase jobs in rural Oregon including the option of outsourcing, in order to provide the highest quality, most efficient and cost effective Medicaid enrollment services to Oregonians.

JUDICIAL BRANCH

Judicial Department

The Subcommittee increased General Fund for the Judicial Department by \$600,000, and established four full-time positions (2.00 FTE) for additional workloads associated with an increased number of preliminary hearings anticipated as a result of SB 505. SB 505 requires grand jury proceeding to be recorded. A special purpose appropriation in SB 505 to the Emergency Board for additional costs associated with the measure was reduced by the same amount.

The Subcommittee also established a \$1,200,000 General Fund appropriation to provide a grant to Clackamas County for planning costs associated with a project to replace the county's courthouse. The county must spend at least an equal amount of matching funds for planning costs. The provision of this support does not establish a commitment or expectation for any additional state support for the capital project.

The Subcommittee added Other Funds expenditures to the budget associated with the authorization, in SB 5505, of Article XI-Q bonds for grants and capital construction projects. This limitation will allow the Judicial Department to provide grants to counties for courthouse capital construction projects through the Oregon Courthouse Capital Construction and Improvement Fund (OCCCIF), and pay costs associated with issuing the bonds for both the OCCCIF grants, and for capital construction projects approved in SB 5506. A \$195.2 million Other Funds limitation is established for the OCCCIF, for transfer of \$97.6 million of Article XI-Q proceeds, and an equal amount of county matching funds, for the following two county courthouse replacement projects:

31 of 41	
HB 5006 A	
	HB 5006 A

- Multnomah County Courthouse \$185.2 million (including \$92.6 million of bond proceeds) for the Multnomah County Courthouse
 replacement project. The funds will permit the county to complete construction of the courthouse project. With these moneys, the
 state will have provided a total of \$125 million of bond proceeds for the project over a three-biennium period.
- Lane County Courthouse \$10 million (including \$5 million of bond proceeds) for the Lane County Courthouse replacement project. These funds will provide support for planning and development of the project. With these moneys, the state will have provided a total of \$6.4 million of bond proceeds for the project over a two-biennium period. The provision of this support does not establish a commitment or expectation for any additional state support for the capital project.

Other Funds expenditures were increased by \$1,235,000 for costs of issuing Article XI-Q bonds for the OCCCIF-supported projects, and for two capital construction projects approved in SB 5506. Proceeds of bonds are used to finance these costs.

Finally, the Subcommittee established a distinct Other Funds expenditure limitation for the State Court Technology Fund (SCTF), and transferred \$17,942,354 from the Operations expenditure limitation to the newly established SCTF expenditure limitation. The SCTF receives revenues from court filing fees, charges for technology services, and the Criminal Fine Account, and its use is restricted to providing support state court electronic systems.

Public Defense Services Commission

The Subcommittee approved a \$1,800,000 increase in General Fund for the Professional Services Account. This appropriation brings total General Fund support for the program to the current service level. The Professional Services Account finances the costs of all trial-level and certain appellate-level public defense services.

LEGISLATIVE BRANCH

Legislative Administration Committee

General Fund of \$5,145,277 for Legislative Administration was approved by the Subcommittee for security enhancements to the Oregon State Capitol. The increased funds include: \$20,000 for a mass communication system, \$528,000 for third party monitoring services, and \$4,597,277 for security cameras and networks, independent distribution facility (network closet) upgrade, safety film installation, garage gate replacement, and other security needs.

The Subcommittee also approved \$906,053 General Fund for debt service on Article XI-Q bonds sold for the Capitol Accessibility, Maintenance, and Safety project. Bonds are scheduled to be sold in spring 2018. In addition, Other Funds expenditure limitation was increased by \$239,358 for costs of issuance on the bonds, which will be paid with bond proceeds.

			HB 5006 A
			32 of 41
Agency Request	X Governor's	Legislatively Adopted	Budget Page 50

NATURAL RESOURCES

Department of Agriculture

In the Agricultural Development and Marketing program, the Subcommittee reduced General Fund by \$250,000 due to elimination of a marketing position. This action eliminates one of three permanent full-time positions added to the program during the 2011-13 biennium to increase economic activity in the agriculture sector.

Columbia River Gorge Commission

The Subcommittee added \$24,081 General Fund to the Columbia River Gorge Commission budget to match the amount provided by the State of Washington as required by interstate compact; \$14,686 of the increase is provided for the Joint Expenses Program and the remaining \$9,395 is for Commissioner Expenses.

Department of Environmental Quality

The Subcommittee approved a \$500,000 one-time General Fund appropriation to complete an inventory of non-road diesel engines with the expectation that DEQ would use a third-party contractor to conduct a state-wide and multi-sector inventory of non-road diesel engines currently in use by private and public fleets for the purposes of informing and refining air quality models. This inventory is expected to be completed no later than May 1, 2019. To ensure the survey results are representative of the statewide inventory, data collection shall be conducted using a mix of sampling techniques, including, but not limited to whole fleet inventories (census style counts), representative sampling of fleets by fleet-size, and industry surveying. Results and assumptions should be verified using existing relevant and complementary data, such as fuel use and business asset data collected by county tax assessors. The Department is to consult with interested stakeholders during various phases of the inventory work including, but not limited to, prior to releasing the inventory request-for-proposal and upon the development of preliminary results. The Department shall make the results of this inventory available to interested stakeholders but only in aggregate form.

Department of Fish and Wildlife

The Subcommittee approved three General Fund increases for the Department of Fish and Wildlife (ODFW) totaling \$1,325,000 for several program changes. First, \$425,000 General Fund was added to fund a permanent Natural Resources Specialist 5 position to serve as the Department's Sage Grouse Mitigation Program Coordinator. Approximately \$175,000 of the \$425,000 is for professional services contracts to assist in implementation of the sage grouse mitigation program. Next, \$250,000 General Fund was added to restore and make permanent two positions (1.67 FTE) to work on the Integrated Water Resources Strategy involving water flows necessary to maintain fish habitat and in-stream water rights consultations. In addition, it is expected that the positions would also examine the need for a sediment study of the lower Rogue River. Finally, \$650,000 General Fund was added to restore three of the five permanent full-time positions eliminated from the Western Oregon Stream Program as part of the General Fund reductions taken in HB 5018, the ODFW budget bill. The three positions that were restored work in Clackamas, Roseburg, and Tillamook. Along with the funding for position costs, \$40,839 was added for services and supplies.

			HB 5006 A
			33 of 41
Agency Request	_X_ Governor's	Legislatively Adopted	Budget Page 51

The Subcommittee also established a one-time Other Funds expenditure limitation of \$215,000 for the cost of issuance of Article XI-Q General Obligation bonds approved in SB 5505 for repairs and capital improvements at ODFW facilities.

Department of Forestry

The Subcommittee approved a \$57,568 increase in the General Fund appropriation made to the Oregon Department of Forestry (ODF) for the payment of debt service on General Obligation bonds issued for the replacement of a shared facility at Toledo. The Subcommittee also approved an increase in Other Funds expenditure limitation of \$1,114,991 to accommodate the payment of \$79,991 for debt service and \$50,000 in bond issuance costs related to bonds issued for the Toledo facility; the remaining \$985,000 is for the cost of issuance of Certificates of Participation related to the Elliott State Forest.

In addition, the Subcommittee approved the establishment of an Other Funds expenditure limitation for ODF, in the amount of \$100 million, for the payment, from the net proceeds from the sale of Certificates of Participation, of monies to finance the release of all or a portion of the Elliott forest from restrictions resulting from ownership of that forest by the Common School Fund, or to compensate the Common School Fund for the preservation of non-economic benefits of the forest through the imposition, transfer, or sale of restrictions such as easements, use requirements or restrictions, or other methods that preserve non-economic benefits of the forest for the public such as recreation, aesthetics, wildlife or habitat preservation, or other environmental and quality of life considerations.

For the initial work required for the development of a federal Habitat Conservation Plan (HCP), the Subcommittee approved a \$300,000 increase in Other Funds expenditure limitation pursuant to an agreement with the Department of State Lands for the development of the plan. ODF will use this funding to establish four limited duration positions (3.50 FTE) including a project leader, a HCP coordinator, a threatened and endangered species coordinator, and a data manager/analyst to work with federal agencies to develop a Request for Proposal to complete all the technical work needed for completing the HCP. The Department is also expected to apply for a federal grant to help with the cost of developing the Environmental Impact Statement required for completion of the HCP. It is anticipated that the agency will seek additional expenditure limitation once the remaining project costs are better known.

Land Use Board of Appeals

For the Land Use Board of Appeals, the Subcommittee added \$11,650 General Fund to reclassify a position from Executive Support Specialist I to Executive Support Specialist II.

Department of Parks and Recreation

The Subcommittee approved an increase in the Other Funds expenditure limitation for the Oregon Department of Parks and Recreation of \$5,111,682 for the expenditure of lottery bond proceeds for the Oregon Main Street Revitalization program. The funding will be used to provide competitive grants to organizations participating in the Oregon Main Street Network. The program focuses on projects that acquire, rehabilitate, and construct buildings on properties in designated downtown areas and facilitate community revitalization leading to additional private

HB 5006 A 34 of 41 _____ Agency Request ___X_ Governor's _____ Legislatively Adopted Budget Page 52 investment, job creation or retention, expansion or establishment of viable businesses, or creating a stronger tax base. The expenditure limitation increase includes \$111,682 for bond issuance costs.

Department of State Lands

For work related to the Elliott State Forest, the Subcommittee established an Other Funds expenditure limitation of \$3,985,377 and the establishment of a Project Manager 3 position (1.0 FTE). Specifically, \$1,608,930 of the total is for paying costs associated with a custodial forest management contract for the Elliott State Forest. Under the contract, the manager will be responsible for four primary tasks: maintaining road systems for safe public access and fire protection activities; ensuring compliance with all applicable laws; conducting reforestation activities to comply with Oregon's Forest Practices Act; and providing general forest management and oversight. The manager will be the first point of contact for any questions; responsible for identifying problems specific to the property and coordinating with local officials and DSL as necessary; and manage access to the property and coordinate proper disposal of trash and removal of abandoned property.

Other components include \$608,000 for estimated cost of fire patrol assessments to be paid to the Oregon Department of Forestry (ODF) for wildfire protection, \$268,447 for a Project Manager 3 position (1.00 FTE) that will provide general coordination for the Elliott Forest as well as providing project management for the Portland Harbor Superfund Site and Goble cleanup site. Also included is \$1,500,000 for development of a federal Habitat Conservation Plan (HCP) and an Environmental Impact Statement (EIS). The HCP development will be via an agreement with ODF; that agency will lead the collaborative work with other state, federal, and private entities. The initial ODF work is anticipated to cost \$300,000, the remaining \$1,200,000 is to be administratively unscheduled until a better estimate of the total cost to develop the HCP and EIS can be established. ODF anticipates that it will apply for federal grant funding for at least a portion of the cost to develop the EIS.

The Subcommittee approved \$5,000,000 General Fund for the Department of State Lands to deposit into the Portland Harbor Cleanup Fund established in SB 5530; after deposit (payment), the money is available to be spent as Other Funds. In SB 5530, \$3,000,000 in lottery bond proceeds is also allocated for deposit into the Cleanup Fund. To spend the \$8,000,000 total subsequently available, a new \$8,000,000 Other Funds expenditure limitation is established. To pay costs associated with the issuance of the lottery bonds, the Subcommittee approved an increase in Other Funds expenditure limitation of \$57,587.

Monies in the Cleanup Fund are for the coordination and participation in any contracts or agreements relating to or arising out of the Portland Harbor Superfund Site that may include investigation of baseline conditions, investigation of key sediment sites, potential infrastructure needs related to contaminated sediments, development and administration of a comprehensive data management system for the site, satisfaction of obligations under any settlement or administrative order, work required by the United States Environmental Protection Agency in connection with the site, and other activities directly related to minimizing the state's liability for costs related to the Portland Harbor Superfund Site.

Water Resources Department

The Subcommittee approved a General Fund appropriation of \$333,677 for the Water Resources Department (WRD) to fund two Assistant Watermaster positions and an Office Specialist position in Umatilla County, in the Pendleton and Milton-Freewater offices. The former Umatilla

HB 5006 A

35 of 41

____ Agency Request

__X__ Governor's

____ Legislatively Adopted

County positions were authorized in the agency's primary budget bill (SB 5542) using Other Funds expenditure limitation of \$433,677. This action assumed Umatilla County would be covering the cost of the positions via contract with WRD. However, available county resources are projected to be able to provide only \$100,000 of this amount, so General Fund will cover the remaining cost. To complete the fundshift, the Subcommittee also approved a \$333,677 reduction in Other Funds expenditure limitation.

To support pilot programs in several locations throughout the state, the Subcommittee approved an increase of \$203,870 General Fund and the establishment of a limited duration, Natural Resource Specialist 4 position (1.00 FTE). The Department was allocated \$750,000 in lottery bond proceeds during the 2015-17 biennium to make grants and provide technical assistance to local governments to establish place-based water resource planning pilot programs. Of that grant funding, \$600,000 is carried forward into the 2017-19 biennium; \$56,000 of that amount remains unobligated. The position authorized by the Subcommittee is a continuation of the limited duration position that was established in the prior biennium to assist in the administration of the program and the distribution of the grant funding.

The Subcommittee approved an increase of \$1,547,235 Other Funds expenditure limitation for making grants, loans, or providing technical assistance for feasibility studies, and for the payment of bond issuance costs from lottery bond sale proceeds deposited into the Water Conservation, Reuse, and Storage Investment Fund. Of the amount allocated to the Fund, \$47,235 is for the payment of bond issuance costs.

For water supply projects, the Subcommittee approved a total increase of \$21,075,301 Other Funds expenditure limitation for making grants, loans, and paying the cost of bond issuance from lottery bond proceeds deposited into the Water Supply Development Fund established under section 3, chapter 784, Oregon Laws 2013. At \$15,000,000, the bulk of the additional limitation provided for the expenditure of net bond proceeds allocated to the fund is for Water Supply Development grants and loans to evaluate, plan, and develop in-stream and out-of-stream water development projects that repair or replace infrastructure to increase the efficiency of water use; provide new or expanded water storage; improve or alter operations of existing water storage facilities in connection with newly developed water; create new, expanded, improved, or altered water distribution, conveyance, or delivery systems in connection with newly developed water; allocate federally stored water; promote water reuse or conservation; provide streamflow protection or restoration; provide for water management or measurement in connection with newly developed water; and, determine seasonally varying flows in connection with newly developed water. To pay for bond issuance costs, \$375,301 Other Funds expenditure limitation is needed.

The remaining expenditure limitation approved by the Subcommittee is for three specific projects that, while comporting to the other requirements of grants made from the Water Supply Development Fund, are not subject to any application process, public benefit scoring, or ranking. The projects and amounts are:

- City of Carlton, Panther Creek Reservoir sediment reduction and water storage capacity increase project \$2,500,000
- City of Carlton, Finished water supply line loss reduction project \$2,000,000
- Santiam Water Control District, Mill Creek Corporate Center irrigation conversion and efficiency project \$1,200,000

Agency Request	X Governor's	Legislatively Adopted	Budget Page 5
			36 of 41
			HB 5006 A

PUBLIC SAFETY

Department of Corrections

To purchase two new transport buses to replace vehicles at the end of their service life, the Subcommittee approved a one-time appropriation of \$708,788 General Fund in the Department of Corrections' Operations Division.

The Subcommittee approved an increase in Other Funds expenditure limitation of \$721,466 for cost of issuance of \$39,215,000 in Article XI-Q bonds authorized in SB 5506 for the Department of Corrections' deferred maintenance program and for technology infrastructure upgrades. Bonds will be issued in May 2018 and in March 2019.

The agency's General Fund appropriation for debt service was increased by \$1,926,252 for new debt service estimated to be paid in 2017-19. Debt service for bonds issued in 2017-19 is estimated to be \$7,616,448 General Fund in 2019-21.

Oregon Department of Justice

The Subcommittee approved \$16,573,792 Other Funds expenditure limitation for project costs, which is to be financed with \$16,267,633 of Article XI-Q bonds approved in SB 5505 and \$306,159 in bond proceeds that were authorized and issued during the 2015-17 biennium but remained unexpended. The Subcommittee also approved \$32,136,210 Federal Funds expenditure limitation and the establishment of 32 permanent full-time positions (23.81 FTE). This includes personal services of \$5.8 million and services and supplies of \$43.0 million. The amount for services and supplies includes \$35.8 million total funds of contractor payments for: project management, including organization change management services; implementation; independent quality assurance; and independent verification and validation.

Unless otherwise approved by the Legislature or the Emergency Board, the positions budgeted for the project are established as permanent fulltime under the following conditions: (a) the positions will be abolished on or before the completion of the project; (b) the positions are to remain in the CSEAS program (i.e., CSEAS summary cross reference) and may not be transferred to any other program or used for any purpose other than the development of the CSEAS project; and (c) the positions may not be included in any permanent finance plan action.

Other Funds expenditure limitation of \$317,367 is included for the cost of issuance of the bonds. The Subcommittee appropriated \$3,391,920 in additional General Fund Debt Service to support repayment of Article XI-Q General Obligation bond proceeds approved in SB 5505.

The Subcommittee approved \$6,916,041 Other Funds expenditure limitation and 35 permanent full-time positions (30.80 FTE) for the Civil Enforcement Division - Child Advocacy Section to represent Child Welfare caseworkers in court and provide full access to legal representation, legal counsel, legal advice, litigation support, and training. The revenue to support this package was approved in SB 5526, the primary budget bill for the Department of Human Services (DHS). DHS will be billed by DOJ no more than \$6.9 million for the increase in juvenile dependency workload using DOJ's traditional fee-for-service billing model. DOJ will also provide DHS with a monthly billing summary of the legal work performed. DOJ has committed to tracking quality assurance measures, including outcome measures.

HB 5006 A 37 of 41

____ Agency Request

__X__ Governor's

Statewide implementation will be through a three-phase approach across all 36 counties: Phase-I will be completed by January 1, 2018 for: Benton; Coos; Gilliam; Grant; Hood River; Josephine; Lane; Lincoln; Linn; Morrow; Polk; Sherman; Tillamook; Wasco; and Wheeler Counties. Phase-II will be completed by July 1, 2018 for: Columbia; Crook; Deschutes; Douglas; Harney; Jackson; Jefferson; Klamath, Lake; Malheur; Umatilla; and Yamhill counties. Phase-III will be completed by January 1, 2019 for: Baker; Clackamas; Clatsop; Curry; Marion; Multnomah; Union; Washington; and Wallowa counties. The final implementation schedule, however, may change depending upon the needs of a specific county. Both DOJ and DHS will work collaboratively with county District Attorneys to ensure juvenile dependency cases are handled in a consistent and coordinated manner with as much continuity as possible throughout the legal proceedings.

This investment in legal services was, in part, the result of work completed by the Task Force on Legal Representation in Childhood Dependency, which was established by SB 222 (2015). While, due to limited General Fund resources, the Legislature was unable to fund most Task Force recommendations, the affected state agencies and legal partners are committed to continuing to work on system improvements. In recognition of this commitment, the Subcommittee approved the following budget note:

Budget Note:

The Department of Human Services, Department of Justice, Oregon Judicial Department, and Public Defense Services Commission shall work collaboratively, at both the state and local levels, to solicit input on, develop, and implement strategies to improve the effectiveness and efficiency of Oregon's juvenile dependency systems and to determine the appropriate level of legal services. Potential strategies should include standardizing forms, streamlining processes, conforming practices, and adopting administrative or court rules. The agencies are expected to identify and begin implementing strategies no later than July 1, 2018. Options for providing more effective and cost-efficient legal and other services should also be reviewed and analyzed. The agencies will submit a joint report on the progress of these efforts to the Interim Joint Committee on Ways and Means or the Emergency Board by October 2018. In addition, each agency shall include an update, in its budget presentation to the Joint Committee on Ways and Means during the 2019 session, on its specific roles, activities, strategies, and costs to improve the effectiveness and efficiency of Oregon's juvenile dependency system.

In addition, the Legislature, under separate legislation (HB 3470), extended the sunset on the provision authorizing DHS to appear as a party in a juvenile court proceeding without appearance of an Attorney General from June 30, 2018 to June 30, 2020 to accommodate the planned implementation schedule.

The Department of Administrative Services is directed to unschedule \$4.0 million of the General Fund in the DHS budget and \$4.0 million of the Other Funds expenditure limitation in the DOJ budget pending demonstration to the Legislative Fiscal Office that the work performed, billing, reporting, and communication between the agencies is consistent with the budget cap, implementation schedule, and service level expectations for the caseworker legal representation program.

			HB 5006 A
			38 of 41
Agency Request	X Governor's	Legislatively Adopted	Budget Page 56

For SB 243, the Subcommittee approved implementation costs of \$123,932 Other Funds and established one permanent part-time Assistant Attorney General position (0.38 FTE) in DOJ's Civil Enforcement Division. The Division provides services to train caseworkers and certifiers on the new legal standard of abuse, advises Department of Human Services (DHS) in the preparation and adoption of administrative rules, as well as child protective services investigations, confidentiality laws, and release of records. The Division also provides advice and legal representation to DHS in all administrative appeals of those investigations and related certification actions for certified foster homes. The revenue source to fund this expense is legal service charges billed to DHS. The roll-up costs are estimated to be \$89,084 Other Funds and one position (0.25 FTE) for the 2019-21 biennium.

The Subcommittee approved \$500,000 General Fund to support Community Assessment Centers, as a one-time increase, in order to provide child abuse medical assessments. The funding will be administered through the Oregon Department of Justice, Crime Victims Services Division, as pass through funds distributed to the statewide Community Assessment Centers network association, which will ensure equitable distribution.

To support the Oregon Crime Victims Law Center, the Subcommittee also appropriated \$175,000 General Fund as a one-time increase. This will bring total funding for the Law Center from the Department of Justice to \$554,559, including \$504,599 General Fund and \$50,000 Other Funds; the latter is from the renewal of a state grant funded from punitive damage awards.

Oregon Military Department

The Subcommittee approved an increase in Other Funds expenditure limitation of \$448,244 for cost of issuance of \$23,730,000 in Article XI-Q bonds authorized in SB 5506 for three Regional Armory Emergency Enhancement projects in Salem, Newport, and Coos Bay; an Armory Service Life Extension project at the Grants Pass armory; and to re-issue bonds for the Regional Training Institute and Youth Challenge capital construction projects in 2017-19. Bonds are planned to be issued in October 2017, and in March 2019.

The agency's General Fund appropriation for debt service was decreased by \$378,344 for debt service estimated to be paid in 2017-19 due to anticipated debt service savings. Debt service in 2019-21 for bonds issued in 2017-19 is estimated to be \$4,305,134 General Funds.

The Subcommittee approved a one-time appropriation of \$1,000,000 General Fund for construction of or repairs to the Oregon Military Museum at Camp Withycombe in Clackamas, Oregon.

To operationalize the provisions of HB 2687, the Subcommittee increased Other Funds expenditure limitation in the Oregon Military Department, Office of Emergency Management by \$5,000,000 to capitalize the Resiliency Grant Fund, and increased Other Funds expenditure limitation by \$70,000 to pay for the cost of bond issuance. Other Funds limitation is funded by the sale of Article XI-Q bonds authorized in SB 5506. The Subcommittee added \$181,178 General Fund and increased Federal Funds expenditure limitation by \$181,178 and approved two permanent positions (2.00 FTE) to administer the program and the grant-making process.

			HB 5006 A
			39 of 41
Agency Request	X Governor's	Legislatively Adopted	Budget Page 5'

Department of Public Safety Standards and Training

The Department of Public Safety Standards and Training's Federal Funds expenditure limitation was increased by \$469,566 to allow the expenditure of grant funds from the federal Assistance to Firefighters grant program on a new mobile fire training unit, to replace equipment at the end of its service life.

Oregon State Police

The Subcommittee increased Other Funds expenditure limitation in the Patrol Division by \$2,521,711 to support the addition of six troopers and one sergeant (7.00 FTE) in the Capitol Mall Security Unit.

The Subcommittee approved \$6,230,000 General Fund and established twenty sworn positions (18.32 FTE) to increase highway patrol coverage statewide, and to provide additional drug enforcement detectives in central and southern Oregon counties.

Oregon Youth Authority

To continue the installation of video monitoring systems to supplement the Oregon Youth Authority's sexual abuse prevention, detection, and response efforts for adherence to the US Prison Rape Elimination Act of 2003 (PREA), the Subcommittee approved a one-time appropriation of \$771,000 General Fund.

The Subcommittee approved an increase in Other Funds expenditure limitation of \$676,086 for cost of issuance of \$39,995,000 in Article XI-Q bonds authorized in SB 5506 to remodel five living unit cottages at the MacLaren Youth Correctional Facility, to remodel two dormitory spaces at the Rogue Valley Youth Correctional Facility, and to undertake deferred maintenance projects in 2017-19. Bonds are planned to be issued in May 2018 and in March 2019.

The agency's General Fund appropriation for debt service was increased by \$1,695,236 for new debt service estimated to be paid in 2017-19. Debt service for bonds issued in 2017-19 is estimated to be \$6,104,546 General Fund in 2019-21.

TRANSPORTATION

Department of Transportation

Other Funds expenditure limitation for the Oregon Department of Transportation (ODOT) for the 2017-19 biennium is decreased by \$406,813 as an adjustment to Central Services to account for the transfer of positions from ODOT to the Office of the State Chief Information Officer.

The Subcommittee approved an increase in Other Funds expenditure limitation in ODOT's Transportation Program Development section of \$30 million in lottery bond proceeds for ConnectOregon VII. In addition, the Other Funds expenditure limitation is increased by \$433,693 for cost of issuance expenses. There is no debt service in the 2017-19 biennium as the bonds will not be sold until the spring of 2019.

Agency Request	X Governor's	Legislatively Adopted	Budget Page 58
			40 of 41
			HB 5006 A

The Subcommittee approved an increase in Other Funds expenditure limitation in ODOT's Public Transit Program of \$5 million in lottery bond proceeds for the Lane Transit District's expansion of the EmX Bus Rapid Transit network. In addition, the limitation is increased by \$119,541 for cost of issuance expenses. There is no debt service in the 2017-19 biennium as the bonds will not be sold until the spring of 2019.

The Subcommittee approved an increase in Other Funds expenditure limitation in ODOT's Local Government Program of \$2 million in lottery bond proceeds for City of Portland SW Capitol Highway safety improvements. In addition, the Other Funds expenditure limitation is increased by \$50,587 for cost of issuance expenses. There is no debt service in the 2017-19 biennium as the bonds will not be sold until the spring of 2019.

Adjustments to 2015-17 Budgets

Commission on Judicial Fitness and Disability

The Subcommittee increased the 2015-17 biennium General Fund appropriation for extraordinary expenses by \$35,000 to fund costs incurred for the investigation and prosecution of cases of judicial misconduct.

Oregon Department of Transportation

Other Funds expenditure limitation for the Oregon Department of Transportation for the 2015-17 biennium was increased by \$45.5 million for Highway Division programs for costs associated with winter storms, implementation of an ADA-related settlement agreement, and for increased project payout.

Federal Funds expenditure limitation for the Oregon Department of Transportation for the 2015-17 biennium was increased by \$8.1 million to complete commitments carried over from the 2013-15 biennium.

HB 5006 A

____ Agency Request

__X__ Governor's

____ Legislatively Adopted

This Page Intentionally Left Blank

____ Agency Request

__X__ Governor's

____ Legislatively Adopted

79th Oregon Legislative Assembly - 2018 Regular Session

HB 5201 A BUDGET REPORT and MEASURE SUMMARY

Carrier: Rep. Nathanson

Joint Committee On Ways and Means

Action Date:	02/02/18
Action:	Do pass with amendments. (Printed A-Eng.)
House Vote	
Yeas:	10 - Gomberg, Holvey, McLane, Nathanson, Noble, Rayfield, Smith Warner, Stark, Whisnant, Williamson
Exc:	1 - Smith G
Senate Vote	
Yeas:	11 - DeBoer, Frederick, Girod, Hansell, Johnson, Manning Jr, Monroe, President Courtney, Roblan, Steiner Hayward, Thomsen
Exc:	1 - Winters
Prepared By:	Linda Ames and Gregory Jolivette, Legislative Fiscal Office
Reviewed By:	Paul Siebert, Legislative Fiscal Office

Emergency Board 2017-19 Various Agencies 2017-19

_

* CORRECTED *

This summary has	HB 5201 A		
			1 of 62
Agency Request	X Governor's	Legislatively Adopted	Budget Page 61

Budget Summary*	2017-19 Legislatively Adopted Budget		2018 Committee Recommendation		Committee Change from 2017-19 Leg. Adopted		
	_				_	\$ Change	% Change
Emergency Board							
General Fund - General Purpose	\$	49,747,628	\$	49,747,628	\$		0.09
General Fund - Special Purpose Appropriations							
State Agencies for state employee compensation	\$	100,000,000	\$		\$	(100,000,000)	-100.09
State Agencies for non-state worker compensation	\$	10,000,000	\$	-	\$	(10,000,000)	-100.0
Long Term Care Ombudsman - public guardían	\$	200,000	\$	3	\$	(200,000)	-100.0
Dept. of Human Services - foster parent supports	\$	750,000	\$		\$	(750,000)	-100.09
Chief Education Office - 2nd year funding	s	3,972,118	s	-	s	(3,972,118)	-100.09
Judicial Dept grand jury recordings	\$	7,900,000	\$	7,900,000	\$	(=,=,=,===)	0.09
Dept. of Forestry - fire protection expenses	\$	6,000,000	\$	4,000,000	Ş	(2,000,000)	-33.39
Department of Revenue - position reconciliation	\$		\$	650,000	\$	650,000	55.5
Secretary of State - 2018 Special Election costs	\$		\$	1,656,115	\$	1,656,115	
Oregon Health Authority - mental health res. rates	ŝ		\$	2,000,000	\$	2,000,000	
Department of Human Services - ventilator costs	\$		\$	300,000	Ś.	300,000	
Dept. of Human Services/Oregon Health Auth	Ψ.		*	500,000	÷.	500,000	
caseload costs or other budget challenges	\$		\$	30,000,000	\$	30,000,000	
Department of Human Services - child welfare costs	\$		s	2,500,000	ŝ	2,500,000	
ADMINISTRATION PROGRAM AREA							
Department of Administrative Services							
General Fund	\$	12,606,693	\$	20,931,500	\$	8,324,807	66.09
General Fund Debt Service	\$	7,254,563	\$	7,137,196	\$	(117,367)	-1.6
ottery Funds Debt Service	\$	16,294,967	\$	15,873,695	\$	(421,272)	-2.6
Other Funds	\$	514,676,438	\$	537,626,451	\$	22,950,013	4.5
Other Funds Debt Service	\$	406,585,310	\$	406,616,039	\$	30,729	0.0
Advocacy Commissions Office							
General Fund	\$	697,136	\$	720,802	\$	23,666	3.4
Employment Relations Board							
Seneral Fund	\$	2,491,749	\$	2,556,694	\$	64,945	2.69
Other Funds	\$	2,500,764	\$	2,556,456	\$	55,692	2.2
							HB 5201 Å
							2 of 62
Agency Request	X_ Go	vernor's	Leg	sislatively Adopted			Budget Pa

62

Budget Summary*		-19 Legislatively lopted Budget		18 Committee commendation	Committee Change from 2017-19 Leg. Adopted			
		1000 B.C.			-	\$ Change	% Change	
Oregon Government Ethics Commission								
Other Funds	\$	2,705,247	\$	2,758,688	\$	53,441	2.0%	
Office of the Governor								
Seneral Fund	5	12,947,791	\$	13,660,135	\$	712,344	5.5%	
ottery Funds	\$	3,689,100	\$	3,723,949	\$	34,849	0.9%	
Other Funds	\$	3,322,288	\$	3,413,769	\$	91,481	2.8%	
ederal Funds	\$	6,907,780	\$	3,585,152	\$	(3,322,628)	-48,1%	
Pregon Liquor Control Commission								
Other Funds	s	206,250,022	\$	212,267,011	\$	6,016,989	2.9%	
ublic Employees Retirement System,								
Other Funds	5	98,448,004	\$	101,458,179	\$	3,010,175	3.1%	
acing Commission								
Other Funds	\$	6,353,396	\$	6,422,599	\$	69,203	1.1%	
Department of Revenue								
ieneral Fund	\$	188,533,904	\$	194,469,572	\$	5,935,668	3.1%	
Other Funds	\$	124,776,501	\$	129,820,700	\$	5,044,199	4.0%	
ecretary of State								
ieneral Fund	\$	10,426,561	\$	12,649,135	\$	2,222,574	21.3%	
Other Funds	\$	56,998,482	\$	58,170,519	\$	1,172,037	2.1%	
ederal Funds	\$	4,721,387	\$	4,882,166	\$	160,779	3.4%	
tate Library								
General Fund	\$	3,990,257	\$	4,060,172	\$	69,915	1.8%	
Other Funds	\$	6,717,774	\$	6,842,189	\$	124,415	1.9%	
ederal Funds	s	5,275,247	s	5,309,791	\$	34,544	0.7%	
							HB 5201 Å	
							3 of 62	
Agency Request	X Go	vernor's	Ieo	islatively Adopted			Budget Page	

	-				à		
Budget Summary*		-19 Legislatively opted Budget		18 Committee commendation			nge from dopted
	1	1000 C			-	\$ Change	% Change
State Treasurer							
General Fund	\$	3,490,552	\$	5,361,270	\$	1,870,718	53.6%
Other Funds	\$	80,418,025	\$	82,003,898	\$	1,585,873	2.0%
CONSUMER AND BUSINESS SERVICES PROGRAM							
AREA							
State Board of Accountancy							
Other Funds	\$	2,583,982	\$	2,617,527	5	33,545	1.3%
Chiropractic Examiners Board							
Other Funds	\$	2,014,079	\$	2,027,840	\$	13,761	0.7%
Consumer and Business Services						A 7 3 3	
Other Funds	\$	246,276,380	\$	252,580,722	\$	6,304,342	2,6%
Federal Funds	\$	14,466,034	s	16,803,370	\$	2,337,336	16.2%
Construction Contractors Board							
Other Funds	\$	15,859,876	Ş	16,174,047	\$	314,171	2.0%
Board of Dentistry							
Other Funds	S	3,277,010	S	3,328,763	\$	51,753	1.6%
Health Related Licensing Boards							
State Mortuary and Cemetery Board							
Other Funds	\$	2,152,200	\$	2,191,749	S	39,549	1.8%
Board of Naturopathic Medicine							
Other Funds	\$	799,923	\$	809,413	\$	9,490	1.2%
Occupational Therapy Licensing Board							
Other Funds	\$	483,425	\$	514,522	\$	31,097	6.4%
Board of Medical Imaging							
Other Funds	\$	886,265	\$	898,304	\$	12,039	1.4%
State Board of Examiners for Speech-Language Patholo	gy and Aud	iology					
Other Funds	\$	615,945	\$	756,010	ş	140,065	22.7%
							HB 5201 Å
							10 3201 A
							4 of 62
Agency Request	X Go	vernor's	Leo	islatively Adopted			Budget Pag

64

Budget Summary*		-19 Legislatively opted Budget		18 Committee ommendation	Committee Change from 2017-19 Leg. Adopted		
	-		-		-	\$ Change	% Change
Oregon State Veterinary Medical Examining Board							
Other Funds	\$	973,220	\$	1,034,917	\$	61,697	6,3%
Bureau of Labor and Industries							
General Fund	\$	13,119,229	\$	13,461,114	\$	341,885	2.6%
Other Funds	\$	12,162,061	\$	12,675,846	\$	513,785	4.2%
Federal Funds	\$	1,258,596	\$	1,297,545	\$	38,949	3.1%
Licensed Social Workers, Board of							
Other Funds	\$	1,697,440	\$	1,717,671	\$	20,231	1.2%
Dregon Medical Board							
Other Funds	\$	12,595,547	\$	12,840,109	\$	244,562	1.9%
Viental Health Regulatory Agency							
Other Funds	\$	3,462,553	\$	3,509,699	\$	47,146	1.4%
Board of Nursing							
Other Funds	\$	16,595,386	\$	16,847,478	\$	252,092	1.5%
Board of Pharmacy							
Other Funds	\$	7,335,399	s	7,464,610	\$	129,211	1.8%
ublic Utility Commission							
Other Funds	S	45,128,415	\$	45,919,838	\$	791,423	1.8%
ederal Funds	s s	715,100	5	742,231	\$ \$	27,131	3.8%
Real Estate Agency							
Other Funds	\$	7,621,789	\$	7,781,918	\$	160,129	2.1%

HB 5201 Å

5 of 62

_____ Agency Request

__X__ Governor's

_____ Legislatively Adopted

	-				-		
Budget Summary*	2017-19 Legislatively 2018 Committee Adopted Budget Recommendation		Committee Change from 2017-19 Leg. Adopted				
					_	\$ Change	% Change
ECONOMIC AND COMMUNITY DEVELOPMENT	PROGRAM	AREA					
Oregon Business Development Department							
General Fund	\$	15,951,696	\$	15,977,133	\$	25,437	0.2%
General Fund Debt Service	\$	39,144,515	\$	39,036,407	\$	(108,108)	-0.39
Lottery Funds	\$	115,975,469	\$	117,789,412	\$	1,813,943	1.69
Other Funds	\$	378,417,137	\$	379,465,905	\$	1,048,768	0.39
Other Funds Debt Service	\$	-	\$	108,109	\$	108,109	
Federal Funds	\$	40,717,603	\$	41,457,527	\$	739,924	1.89
Employment Department							
Other Funds	\$	144,544,337	\$	152,904,308	\$	8,359,971	5.89
Federal Funds	\$	155,927,081	\$	159,644,349	\$	3,717,268	2.49
Housing and Community Services Department							
General Fund	\$	54,438,010	\$	59,693,031	\$	5,255,021	9,79
Lottery Funds	\$	16,357,282	5	17,507,282	\$	1,150,000	7.05
Other Funds	\$	209,274,996	\$	228,524,093	\$	19,249,097	9.29
Federal Funds	\$	122,692,797	\$	122,817,211	\$	124,414	0.19
Department of Veterans' Affairs							
General Fund	\$	8,380,599	\$	8,568,114	\$	187,515	2.29
Lottery Funds	\$	14,856,025	\$	15,062,268	\$	206,243	1.49
Other Funds	s	100,316,941	\$	100,525,917	\$	208,976	0.29
Federal Funds	\$	500,000	\$	1,000,000	\$	500,000	100.09
EDUCATION PROGRAM AREA							
Department of Education							
General Fund	\$	802,687,885	S	806,519,417	\$	3,831,532	0.59
General Fund Debt Service	\$	18,263,417	\$	18,239,116	\$	(24,301)	-0.19
Other Funds	\$	441,326,984	\$	481,934,415	\$	40,607,431	9.29
Other Funds Debt Service	\$	A LOS AND ST	\$	24,302	\$	24,302	
Federal Funds	\$	1,053,144,232	\$	1,054,258,511	\$	1,114,279	0.19
							HB 5201 A
							6 of 62
Agency Request	XG	overnor's	Le	gislatively Adopted			Budget Pa

66

Budget Summary*		7-19 Legislatively dopted Budget		2018 Committee Recommendation		Committee Char 2017-19 Leg. A	
	1.00					\$ Change	% Change
State School Fund	1.1					and the second s	
General Fund	\$	7,653,853,380	\$	7,582,892,067	\$	(70,961,313)	-0.9%
Lottery Funds	\$	464,758,594	\$	535,719,907	\$	70,961,313	15.3%
Higher Education Coordinating Commission							
General Fund	\$	31,611,113	\$	32,288,585	\$	677,472	2.1%
Other Funds	\$	34,277,137	\$	35,810,339	\$	1,533,202	4.5%
Federal Funds	Ś	114,075,784	s	118,191,072	\$	4,115,288	3.6%
State Support for Community Colleges							
General Fund Debt Service	\$	26,778,761	5	26,551,170	\$	(227,591)	-0.8%
Other Funds Debt Service	5	550,000	5	777,592	\$	227,592	41.4%
State Support for Public Universities							
General Fund	\$	904,264,998	\$	907,514,998	\$	3,250,000	0.4%
General Fund Debt Service	\$	153,230,455	S	150,990,325	\$	(2,240,130)	-1.5%
Other Funds Debt Service	\$	900,000	\$	3,140,132	\$	2,240,132	248.9%
Oregon Health Sciences University							
General Fund Debt Service	\$	21,774,770	\$	21,750,337	\$	(24,433)	-0.1%
Other Funds Debt Service	\$	38,828,443	\$	38,576,738	\$	(251,705)	-0.6%
Chief Education Office							
General Fund	\$	3,652,812	5	8,207,271	\$	4,554,459	124.7%
Teacher Standards and Practices							
Other Funds	\$	8,961,470	\$	9,106,410	\$	144,940	1.6%
HUMAN SERVICES PROGRAM AREA							
Commission for the Blind							
General Fund	\$	3,426,922	\$	3,535,937	\$	109,015	3.2%
Other Funds	S	1,475,033	S	1,482,049	\$	7,016	0.5%
Federal Funds	s	16,372,609	S	16,645,593	Ş.	272,984	1.7%
							Up Ford &
							HB 5201 Å
							7 of 62
Agency Request	_X_ Go	overnor's	Le	gislatively Adopted			Budget Page

67

Budget Summary*		7-19 Legislatively dopted Budget		2018 Committee Recommendation		Committee Change from 2017-19 Leg. Adopted		
	_				_	\$ Change	% Change	
Oregon Health Authority								
General Fund	\$	2,118,221,508	\$	2,095,006,278	\$	(23,215,230)	-1.1%	
General Fund Debt Service	\$	67,714,171	\$	66,343,686	\$	(1,370,485)	-2.0%	
Lottery Funds	\$	12,457,116	\$	12,498,909	\$	41,793	0.3%	
Other Funds	\$	6,653,688,309	\$	6,729,723,047	\$	76,034,738	1.1%	
Other Funds Debt Service	\$	-	\$	1,371,293	\$	1,371,293		
Federal Funds	\$	10,913,483,621	\$	11,157,123,747	\$	243,640,126	2.2%	
Department of Human Services								
General Fund	\$	3,109,000,548	\$	3,197,087,399	\$	88,086,851	2.8%	
Other Funds	S	598,001,557	\$	654,392,908	\$	56,391,351	9.4%	
Federal Funds	\$	5,463,087,605	\$	5,574,153,008	\$	111,055,403	2.0%	
Long Term Care Ombudsman								
General Fund	\$	6,087,623	\$	6,401,552	\$	313,929	5.2%	
Other Funds	\$	894,242	\$	908,057	\$	13,815	1.5%	
Psychiatric Security Review Board								
General Fund	\$	2,966,321	\$	3,047,827	\$	81,506	2.7%	
JUDICIAL BRANCH								
Judicial Department								
General Fund	5	447,037,989	\$	454,524,551	\$	7,486,562	1.7%	
Other Funds	\$	247,670,281	\$	248,093,590	\$	423,309	0.2%	
Federal Funds	\$	1,339,352	\$	1,344,289	\$	4,937	0.4%	
Commission on Judicial Fitness and Disability								
General Fund	\$	251,551	\$	252,710	ş	1,159	D.5%	
Public Defense Services Commission								
General Fund	\$	303,430,035	S	305,425,556	\$	1,995,521	0.7%	
Other Funds	\$	4,954,313	\$	4,967,943	\$	13,630	0.3%	
							HB 5201 Å	
							8 of 62	
Agency Request	_X_ G	overnor's	Le	egislatively Adopted			Budget Pag	

68

Budget Summary*		-19 Legislatively opted Budget	2018 Committee Recommendation		Committee Change from 2017-19 Leg. Adopted		
			-			\$ Change	% Change
LEGISLATIVE BRANCH							
Legislative Administration Committee							
General Fund	\$	28,445,653	\$	29,236,618	\$	790,965	2.8%
General Fund Debt Service	s	12,428,295	S	12,379,677	\$	(48,618)	-0.4%
Other Funds	\$	3,017,853	\$	3,183,430	\$	165,577	5.5%
Other Funds Debt Service	\$ \$	1,164,070	\$	1,212,689	\$	48,619	4.2%
Legislative Assembly							
General Fund	\$	40,368,569	\$	40,959,543	\$	590,974	1.5%
Legislative Commission on Indian Services							
General Fund	\$	537,318	\$	542,353	Ś	5,035	D.9%
Legislative Counsel							
General Fund	s s	12,552,965	\$	12,329,541	\$	(223,424)	-1.8%
Other Funds	S	1,579,137	\$	1,846,216	\$	267,079	16.9%
Legislative Fiscal Office							
General Fund	5	4,117,795	\$	4,165,598	\$	47,803	1.2%
Other Funds	\$	3,655,385	\$	3,692,282	\$	36,897	1.0%
Legislative Policy and Research Office							
General Fund	\$	8,847,088	\$	9,903,112	\$	1,056,024	11.9%
Legislative Revenue Office							
General Fund	S	3,017,916	\$	3,045,581	\$	27,665	0.9%

HB 5201	À

9 of 62

_____ Agency Request

___X__ Governor's

_____ Legislatively Adopted

Budget Summary*		7-19 Legislatively lopted Budget	2018 Committee Recommendation		Committee Change from 2017-19 Leg. Adopted		
		Second Second				\$ Change	% Change
NATURAL RESOURCES PROGRAM AREA							
State Department of Agriculture							
General Fund	\$	22,307,042	Ś	22,698,953	\$	391,911	1.8%
Lottery Funds	\$	8,103,745	S	9,001,307	\$	897,562	11.19
Other Funds	\$	66,605,463	\$	68,154,857	\$	1,549,394	2.3%
Federal Funds	\$	17,452,844	\$	17,615,623	\$	162,779	0.9%
State Department of Energy							
Other Funds	\$	35,206,624	\$	35,609,279	\$	402,655	1.19
Federal Funds	\$	2,412,636	s	2,455,398	\$	42,762	1.89
Department of Environmental Quality							
General Fund	\$	40,804,031	\$	43,718,803	\$	2,914,772	7.1%
General Fund Debt Service	s	3.824,980	s	4,658,847	\$	833,867	21.8%
Lottery Funds	\$	4,610,577	\$	4,732,711	\$	122,134	2.69
Other Funds	Ş	169,639,110	\$	192,862,876	\$	23,223,766	13.79
Federal Funds	\$	28,593,914	\$	29,266,525	\$	672,611	2.4%
State Department of Fish and Wildlife							
General Fund	\$	28,408,880	\$	29,458,285	\$	1,049,405	3.7%
Lottery Funds	\$	5,212,514	\$	5,326,259	\$	113,745	2.29
Other Funds	\$	181,354,898	\$	183,825,411	\$	2,470,513	1.49
Federal Funds	s	133,139,592	Ś	135,372,685	\$	2,233,093	1.79
Department of Forestry							
General Fund	\$	68,242,727	\$	96,105,737	\$	27,863,010	40.8%
Other Funds	\$	340,602,781	\$	366,655,973	\$	26,053,192	7.69
Federal Funds	\$	33,657,195	\$	33,907,251	\$	250,056	0.7%
Department of Geology and Mineral Industries							
General Fund	\$	4,631,168	\$	4,709,949	\$	78,781	1.7%
Other Funds	\$	6,787,859	\$	6,881,528	\$	93,669	1.49
Federal Funds	\$	5,937,915	\$	6,040,857	\$	102,942	1.79
							HB 5201 Å
							10 of 62
							20.01.05
Agency Request	X Go	vernor's	Leg	gislatively Adopted			Budget Pa

70

Budget Summary*		-19 Legislatively lopted Budget	2018 Committee Recommendation		Committee Change from 2017-19 Leg. Adopted		
			-		-	\$ Change	% Change
Department of Land Conservation and Development							
General Fund	\$	12,951,689	\$	13,430,953	\$	479,264	3.7%
Other Funds	\$	1,734,829	\$	1,785,545	\$	50,716	2.9%
Federal Funds	\$	6,421,857	s	6,487,739	\$	65,882	1.0%
Land Use Board of Appeals							
General Fund	\$	1,927,050	\$	1,952,556	\$	25,506	1.3%
Oregon Marine Board							
Other Funds	\$	26,923,945	\$	27,142,592	\$	218,647	0.8%
Federal Funds	\$	6,631,041	\$	6,633,313	\$	2,272	0.0%
Department of Parks and Recreation							
General Fund	\$	218,894	\$	228,729	\$	9,835	4.5%
Lottery Funds	\$	100,597,217	\$	102,148,107	\$	1,550,890	1.5%
Other Funds	\$	99,889,179	\$	101,176,692	\$	1,287,513	1.3%
Federal Funds	\$	16,389,923	\$	16,422,002	\$	32,079	0.2%
Department of State Lands							
Other Funds	\$	47,925,059	\$	56,436,137	5	8,511,078	17.8%
Federal Funds	\$	2,261,458	\$	2,466,188	\$	204,730	9.1%
Water Resources Department							
General Fund	\$	31,483,809	\$	32,150,986	\$	667,177	2.1%
Other Funds	\$	61,306,639	\$	66,865,131	\$	5,558,492	9.1%
Federal Funds	\$	1,879,534	\$	1,905,917	\$	26,383	1.4%
Natershed Enhancement Board							
ottery Funds	\$	74,415,091	\$	79,589,460	\$	5,174,369	7.0%
Federal Funds	\$	41,671,381	\$	41,759,143	\$	87,762	0.2%
							HB 5201 Å
							11 of 62
Agency Request	_X Go	vernor's	Leg	gislatively Adopted			Budget Pag

71

Budget Summary*		7-19 Legislatively dopted Budget	Re	commendation		Committee Cha 2017-19 Leg. A	dopted
			-		-	\$ Change	% Change
PUBLIC SAFETY PROGRAM AREA							
Department of Corrections							
General Fund	\$	1,568,314,745	\$	1,593,929,231	\$	25,614,486	1.6%
General Fund Debt Service	\$	112,749,173	\$	112,706,132	\$	(43,041)	0.0%
Other Funds	\$	43,244,547	\$	43,508,746	\$	264,199	0.6%
Other Funds Debt Service	\$		\$	43,042	\$	43,042	
Dregon Criminal Justice Commission							
General Fund	\$	64,926,239	\$	65,021,569	\$	95,330	0.1%
Other Funds	\$	511,392	\$	961,392	5	450,000	88.0%
Federal Funds	S	7,170,201	\$	8,224,498	\$	1,054,297	14.7%
District Attorneys and their Deputies							
General Fund	S	12,478,724	\$	12,592,454	\$	113,730	0.9%
Department of Justice							
Seneral Fund	\$	72,122,805	\$	73,202,693	\$	1,079,888	1.5%
General Fund Debt Service	\$ \$	12,530,237	\$	12,507,190	\$	(23,047)	-0.2%
Other Funds	\$	321,296,607	\$	330,308,027	\$	9,011,420	2.8%
ederal Funds	\$	179,004,039	\$	186,688,612	\$	7,684,573	4.3%
Oregon Military Department							
General Fund	\$	25,608,114	\$	27,578,231	\$	1,970,117	7.7%
Other Funds	\$	106,851,901	\$	112,711,583	\$	5,859,682	5.5%
Federal Funds	\$	271,814,624	\$	289,973,794	s	18,159,170	6.7%
Oregon Board of Parole							
General Fund	\$	8,868,686	\$	9,048,876	\$	180,190	2.0%
Department of State Police							
General Fund	\$	269,292,257	\$	280,526,031	\$	11,233,774	4.2%
ottery Funds	\$	8,069,250	\$	8,145,961	\$	76,711	1.0%
Other Funds	\$	136,707,491	\$	151,266,325	\$	14,558,834	10.6%
Federal Funds	\$	12,249,830	\$	12,274,226	\$	24,396	0.2%
							HB 5201 Å
							12 of 62
			_				
Agency Request	X Go	overnor's	Le	gislatively Adopted			Budget Page

	2017-19 Legislatively Adopted Budget						
Budget Summary*			2018 Committee Recommendation		Committee Change from 2017-19 Leg. Adopted		
	1				_	\$ Change	% Change
Department of Public Safety Standards and Training							
Other Funds	\$	43,523,261	\$	49,116,738	\$	5,593,477	12.9%
Federal Funds	\$	8,007,963	\$	8,012,359	\$	4,396	0.1%
Oregon Youth Authority							
General Fund	\$	307,443,048	5	312,595,798	\$	5,152,750	1.7%
Other Funds	\$	11,597,846	\$	11,533,519	\$	(64,327)	-0.6%
Federal Funds	\$	37,166,220	\$	37,328,320	\$	162,100	0.4%
TRANSPORTATION PROGRAM AREA							
Department of Aviation							
Other Funds	5	12,190,805	\$	13,213,366	\$	1,022,561	8.4%
Federal Funds	S	4,514,961	s	4,525,743	\$	10,782	0.2%
Department of Transportation							
Lottery Funds Debt Service	\$	120,644,222	\$	119,636,050	\$	(1,008,172)	-0.8%
Other Funds	\$	3,232,865,421	\$	3,371,912,838	\$	139,047,417	4.3%
Other Funds Debt Service	\$	415,126,500	\$	416,134,673	\$	1,008,173	0.2%
Federal Funds	\$	105,699,330	5	105,756,768	\$	57,438	0.1%
2017-19 Budget Summary					-		
General Fund Total	5	18,530,053,820	\$	18,572,698,743	\$	42,644,923	0.2%
General Fund Debt Service Total	\$	475,693,337	\$	472,300,083	\$	(3,393,254)	-0.7%
Lottery Funds Total	\$	829,101,980	\$	911,245,532	\$	82,143,552	9.9%
Lottery Funds Debt Service Total	\$	136,939,189	\$	135,509,745	\$	(1,429,444)	-1.0%
Other Funds Total	\$	15,264,508,605	\$	15,763,520,906	\$	499,012,301	3.3%
Other Funds Debt Service Total	\$	863,154,323	\$	868,004,609	\$	4,850,286	D.6%
Federal Funds Total	\$	18,836,761,286	\$	19,232,372,523	5	395,611,237	2.1%

* Excludes Capital Construction

HB 5201 Å

13 of 62

____ Agency Request

___X__ Governor's

____ Legislatively Adopted

Position Summary	2017-19 Legislatively Adopted Budget	2018 Committee Recommendation	Committee Change from 2017-19 Leg. Adopted	
	CANCE	Alexandre 1993	Change	% Change
ADMINISTRATION PROGRAM AREA				
Department of Administrative Services				
Authorized Positions	908	914	6	0.7%
Full-time Equivalent (FTE) positions	903.38	906.96	3.58	0.4%
Office of the Governor				
Authorized Positions	59	61	2	3.4%
Full-time Equivalent (FTE) positions	58.50	59.13	0,63	1.1%
Dregon Liquor Control Commission				
Authorized Positions	304	321	17	5.6%
Full-time Equivalent (FTE) positions	298.82	310.16	11.34	3.8%
Public Employees Retirement System				
Authorized Positions	373	376	3	0.8%
Full-time Equivalent (FTE) positions	372.29	374.30	2.01	0.5%
Department of Revenue				
Authorized Positions	1,007	1,101	94	9.3%
Full-time Equivalent (FTE) positions	933.85	963.28	29,43	3.2%
Secretary of State				
Authorized Positions	213	215	2	0.9%
Full-time Equivalent (FTE) positions	212.77	214.03	1.26	0.6%
CONSUMER AND BUSINESS SERVICES PROGRAM AREA	A.			
Consumer and Business Services				
Authorized Positions	965	966	1	0.1%
Full-time Equivalent (FTE) positions	957.36	958.03	0.67	0.1%
				HB 5201 A
				14 of 62
Agency Request	X Governor's	Legislatively Adopted		Budget Pag

Position Summary	2017-19 Legislatively Adopted Budget	2018 Committee Recommendation	Committee Chan 2017-19 Leg. Ad	
			Change	% Change
Bureau of Labor and Industries				
Authorized Positions	107	107	~	0.0%
Full-time Equivalent (FTE) positions	104.88	105.38	0.50	0.5%
Health-Related Licensing Boards				
Authorized Positions	21	22	1	4.8%
Full-time Equivalent (FTE) positions	20.25	20.56	0.31	1.5%
ECONOMIC AND COMMUNITY DEVELOPMENT PRO	OGRAM AREA			
Employment Department				
Authorized Positions	1,298.00	1,320	22	1.7%
Full-time Equivalent (FTE) positions	1,239.78	1,259.03	19.25	1.6%
Housing and Community Services				
Authorized Positions	164	165	1	0.6%
Full-time Equivalent (FTE) positions	152.65	153.28	0.63	0.4%
EDUCATION PROGRAM AREA				
Chief Education Office				
Authorized Positions	14	15	1	7.1%
Full-time Equivalent (FTE) positions	6.75	12.50	5.75	85.2%
Department of Education				
Authorized Positions	551	565	14	2.5%
Full-time Equivalent (FTE) positions	537,54	544.76	7.22	1.3%
Higher Education Coordinating Commission				
Authorized Positions	124	130	6	4.8%
Full-time Equivalent (FTE) positions	116.20	118.45	2.25	1.9%
				HB 5201 Å
				15 of 62
Agency Request	X Governor's	Legislatively Adopted		Budget Page

Position Summary	2017-19 Legislatively Adopted Budget	2018 Committee Recommendation	Committee Chan 2017-19 Leg. Ad	
			Change	% Change
HUMAN SERVICES PROGRAM AREA				
Oregon Health Authority				
Authorized Positions	4,646	4,177	(469)	-10.1%
Full-time Equivalent (FTE) positions	4,591.03	4,274.45	(316.58)	-6.9%
Department of Human Services				
Authorized Positions	8,349	9,056	707	8.5%
Full-time Equivalent (FTE) positions	8,164.07	8,612.17	448.10	5.5%
ong Term Care Ombudsman				
Authorized Positions	25	27	2	8.0%
Full-time Equivalent (FTE) positions	24.50	25.50	1.00	4.1%
NATURAL RESOURCES PROGRAM AREA				
State Department of Agriculture				
Authorized Positions	489	501	12	2.5%
Full-time Equivalent (FTE) positions	370.46	375.73	5.27	1.4%
Department of Environmental Quality				
Authorized Positions	745	751	6	0.8%
Full-time Equivalent (FTE) positions	723.89	730.67	6.78	0.9%
Department of State Lands				
Authorized Positions	111	113	2	1.8%
Full-time Equivalent (FTE) positions	109.33	110.67	1.34	1.2%
PUBLIC SAFETY PROGRAM AREA				
Department of Justice				
Authorized Positions	1,374	1,379	5	0.4%
Full-time Equivalent (FTE) positions	1,348.42	1,355.40	6.98	0.5%
				HB 5201 Å
				16 of 62
Agency Request	X Governor's	Legislatively Adopted		Budget Pag

Position Summary	2017-19 Legislatively Adopted Budget	2018 Committee Recommendation	Committee Chan 2017-19 Leg. Ad	
			Change	% Change
Department of State Police				
Authorized Positions	1,345	1,370	25	1.9%
Full-time Equivalent (FTE) positions	1,321.62	1,346.62	25.00	1.9%
Department of Public Safety Standards and Training				
Authorized Positions	152	165	13	8.6%
Full-time Equivalent (FTE) positions	150.05	157.59	7.54	5.0%
TRANSPORTATION PROGRAM AREA				
Department of Transportation				
Authorized Positions	4,537	4,716	179	3.9%
Full-time Equivalent (FTE) positions	4,425.34	4,502.97	77.63	1.8%
LEGISLATIVE BRANCH				
Legislative Administration Committee				
Authorized Positions	86	87	1	1.2%
Full-time Equivalent (FTE) positions	72,16	72,66	0.50	0.7%

Summary of Revenue Changes

The General Fund appropriations made in the bill are within resources available as projected in the March 2018 economic and revenue forecast by the Department of Administrative Services Office of Economic Analysis.

Summary of Capital Construction Subcommittee Action

HB 5201 is the omnibus budget reconciliation bill for the 2018 legislative session, implementing the statewide rebalance plan that addresses changes in projected revenues and expenditures since the close of the 2017 session. The Subcommittee approved HB 5201 with amendments to reflect budget adjustments as described below.

Agency Request	X Governor's	Legislatively Adopted	Budget Page 77
			17 of 62
			HB 5201 Å

Statewide Adjustments

EMPLOYEE COMPENSATION DISTRIBUTION

The Subcommittee approved allocation of \$98.4 million General Fund to state agencies for employee compensation. The General Fund appropriation is expected to cover 100% of the statewide estimate of costs for compensation and benefit changes agreed to through collective bargaining or other salary agreements. Total compensation adjustments include \$98.4 million General Fund, \$2.3 million Lottery Funds, \$80.8 million Other Funds, and \$43.3 million Federal Funds.

OTHER STATEWIDE ADJUSTMENTS

Other statewide adjustments include adjustments for Pension Obligation Bond (POB) payments and fully funding the General Fund need of employee compensation for small agencies. POB adjustments generated a net cost of \$1.7 million Total Funds, but included General Fund savings of \$1.5 million.

Section 180 of the budget bill reflects the changes, as described above, for each agency. These adjustments are not addressed in the agency narratives, although they are included in the table at the beginning of the budget report.

Other statewide adjustments also reflect budget changes in multiple agencies to apply Other Fund balances generated through excess Lottery Fund reserves, excess bond proceeds, and interest earnings to debt service. A technical adjustment to the Department of Administrative Services Other Fund debt service is also included. Total net debt service savings are \$2.8 million General Fund and \$1.4 million Lottery Funds. New Other Funds expenditure limitations for the Oregon Business Development Department (\$108,109), the Department of Education (\$24,302), the Higher Education Coordinating Commission (\$24,434), and the Department of Corrections (\$42,042) are established to accommodate the use of fund balances for debt payments, while existing Other Funds expenditure limitations for a number of other agencies are collectively increased by \$3.6 million.

Sections 75, 76, 77, 95, and 170 of the budget bill reflect the changes, as described above, for each agency. These adjustments are not addressed in the agency narratives, although they are included in the table at the beginning of the budget report.

HB 5201 Å

18 of 62

_____ Agency Request

__X__ Governor's

____ Legislatively Adopted

Emergency Board

As part of the 2017-19 biennium statewide rebalance plan, HB 5201 adjusts the Emergency Board's special purpose appropriations as follows:

- Eliminates the special purpose appropriation for state agencies for compensation of state employees of \$100 million, and makes General Fund appropriations to various state agencies of \$96.9 for state employee compensation changes and adjustments for Pension Obligation Bond payments.
- Eliminates the \$10 million special purpose appropriation for compensation driven by collective bargaining costs of workers who are not state employees; the bulk of these funds are appropriated to the Department of Human Services. Details on how the funding is being used is found under that agency's section of this budget report.
- Eliminates the \$200,000 special purpose appropriation to the Emergency Board for costs associated with the public guardian program and makes a corresponding appropriation to the Long Term Care Ombudsman to provide the program additional resources.
- Eliminates the \$750,000 special purpose appropriation to the Emergency Board for foster parent supports and adds the same amount of General Fund to the Child Welfare program budget within the Department of Human Services.
- Eliminates the \$3,972,118 special purpose appropriation to the Emergency Board for funding the second year of the biennium for the Chief Education Office. This bill does appropriate General Fund for the full biennium for the Chief Education Office. The Office is set to sunset at the end of the current biennium.
- Reduces the special purpose appropriation for the Department of Forestry for fire protection expenses by \$2.0 million in conjunction
 with a corresponding General Fund appropriation to the Department of Forestry for emergency firefighting costs during the 2017 fire
 season.
- Establishes a \$650,000 special purpose appropriation for the Department of Revenue for potential position reconciliation costs with the
 priority assigned to those in the Property Tax Division.
- Establishes a \$2,000,000 special purpose appropriation for the Oregon Health Authority for rate increases for certain residential mental health service providers.
- Establishes a \$1,656,115 special purpose appropriation to be allocated to the Secretary of State for reimbursement of Elections Division and county costs of conducting the January 2018 Special Election. The appropriation is available to reimburse eligible costs that were not reimbursed through a similar appropriation made directly to the Secretary of State for this purpose in this bill.
- Establishes a \$300,000 special purpose appropriation for Department of Human Services to increase access to ventilator-assisted services in nursing facilities.

HB 5201 A

____ Agency Request

X Governor's

___ Legislatively Adopted

- Establishes a \$30 million special purpose appropriation for the Oregon Health Authority or the Department of Human Services for caseload costs or other budget challenges that the agencies are unable to mitigate. Known potential challenges include changes to caseloads based on future forecasts, the agencies' ability to manage personal services expenditures including cost of living increases or other bargained costs, volatility in usage-based costs or charges for services, assessment of federal program penalties or repayments, federal law or funding changes, and legal costs.
- Establishes a new \$2.5 million special purpose appropriation for the Department of Human Services to access for the Child Welfare
 program as the agency continues to develop and implement its action plan to improve child safety, stabilize the workforce stability, and
 help foster families.

If remaining special purpose appropriations are not allocated by the Emergency Board before December 1, 2018, any remaining funds become available to the Emergency Board for general purposes.

The Subcommittee established a reservation within the general purpose Emergency Fund of \$1.0 million for the Oregon Department of Forestry for the purpose of eradication efforts of the European lineage (EU1) of Phytophthora ramorum, the invasive, non-native, pathogen that causes the sudden oak death (SOD) disease in tanoak and possibly damages or kills certain conifer tree species. The Oregon Department of Forestry (ODF) may request allocation of the reservation from the Emergency Board if all other sources of funding supporting SOD eradication efforts have been expended and the agency evidences that additional funding will result in a demonstrative reduction in the incidence or spread of the pathogen in Oregon.

Adjustments to 2017-19 Agency Budgets

ADMINISTRATION

Department of Administrative Services

The Subcommittee approved a one-time \$438,465 General Fund appropriation to restore a reduction to the CASA Volunteer Program that was transferred temporarily to the Department of Administrative Services (DAS) by HB 2600 (2017) and increased the Other Funds expenditure limitation by \$170,000 for the same program to accommodate payments to local CASA programs that are eligible to receive federal Title IV-E monies transferred to DAS by the Department of Human Services (DHS).

A one-time \$2.5 million Other Funds expenditure limitation increase was included for the Office of the State Chief Information Officer to support acquisition of fiber assets in partnership with Oregon State University for the establishment of a new core fiber network to support state agencies and Oregon's research universities through the "OregonFIBER" partnership. This expenditure will enable the establishment of a new public statewide core network spanning more than 2,200 miles with speeds up to 100 Gbs. In addition, the Other Funds expenditure limitation

HB 5201 A

20 of 62

____ Agency Request

__X__ Governor's

Legislatively Adopted

for the State Data Center (SDC) was increased by \$779,157 on a one-time basis to pay the costs associated with moving the Oregon Youth Authority's (OYA) information technology assets into the SDC.

Technical budget adjustments necessary to finalize the consolidation of IT security positions started in the 2017-19 adopted budget for DAS were also approved. These adjustments included decreasing Other Funds expenditure limitation for the State Data Center by \$288,399 and one position (1.00 FTE), with a corresponding increase in the Office of the State Chief Information of \$288,399 Other Funds expenditure limitation and one position (1.00 FTE).

The Subcommittee approved an Other Funds expenditure limitation increase of \$132,524 in the Chief Operating Office for an economist position (0.63 FTE) dedicated to working on forecasting revenues from the sale of cannabis products and to produce the annual forecast on the supply of clean fuels. The Departments of Environmental Quality and Transportation will contribute two-thirds of the cost of the position and the Oregon Liquor Control Commission will provide the remaining one-third of the position funding for the remainder of the 2017-19 biennium, with the understanding the ongoing cost of the position will be proposed for funding through DAS rates in the 2019-21 biennium.

The Subcommittee also approved the transfer of an IT procurement position from DHS to DAS Enterprise Goods and Services by increasing the Other Funds expenditure limitation by \$152,247 and establishing one position (0.63 FTE). DHS will continue to pay for the position for the remainder of the 2017-19 biennium, with the understanding the ongoing cost of the position will be proposed for funding through DAS rates in the 2019-21 biennium.

The following one-time Other Funds expenditure limitation increases were approved for Enterprise Asset Management for the following purposes:

- \$6,250,000 for infrastructure improvements at the Mill Creek Corporate Center. Infrastructure improvements at the Center are necessary for parcels to be sold and developed. These improvements are paid for with proceeds from land sales at the Center.
- \$1,375,000 Other Funds expenditure limitation increase for six limited duration construction manager positions established in the 2017-19 legislatively adopted budget to oversee deferred maintenance projects funded through the Capital Projects Fund. At the time the budget was adopted, DAS thought the positions could be paid for using expenditure limitation from each project. Since then the Department determined that the positions should be supported through standalone Other Funds expenditure limitation for personal services.
- \$860,000 to secure and maintain the Hillcrest (\$550,000) and North Coast (\$310,000) Youth Correctional Facilities. Both facilities were
 transferred to DAS by OYA as surplus property. DAS will start the process of disposing of both properties in the current biennium,
 however, it is likely that final disposition will not occur until the 2019-21 biennium.

House Bill 5201 includes one-time General Fund appropriations to the Department of Administrative Services for the following purposes:

Agency Request	X Governor's	Legislatively Adopted	Budget Page	81
			21 of 62	
			HB 5201 A	
			2. T. A	

- \$1,895,000 for disbursement to the Rogue River Valley Irrigation District for the Bradshaw Drop Irrigation Canal project;
- \$1,100,000 for disbursement to the National Urban Housing and Economic Community Development Corporation (NUHECDC) for implementation of a program to provide affordable homes, skills training, and jobs for unemployed prior-offenders, at-risk youth, and veterans. NUHECDC is directed to provide written status reports to the Department of Administrative Services and the Legislative Fiscal Officer each quarter during the remainder of the 2017-19 biennium to document progress in meeting the program's objectives of providing affordable housing for low to moderate income Oregonians; skill training for prior-offenders, at-risk youth, and veterans; and job placement for those with barriers to quality employment;
- \$1,000,000 for disbursement to the City of Maupin for a new Civic Center that will replace the current library and City Hall;
- \$1,000,000 for disbursement to the Port of Umatilla for a new facility to house the Hermiston Chamber of Commerce;
- \$500,000 for disbursement to the City of Maupin to complete a fiber project;
- \$300,000 for disbursement to the City of Milwaukie for expansion of the Ledding Library;
- \$300,000 for disbursement to Athena's Gem, Inc for transforming the Gem Theater property into a reginal art center;
- \$200,000 for disbursement to Benton County for a ranked choice voting pilot project;
- \$100,000 for disbursement to Harney County for a study of the Silvies River and its drainages.

The Subcommittee added \$3,058,514 Other Funds expenditure limitation for one-time cost of issuance and special payments associated with the disbursement of proceeds from the sale of \$3,000,000 in lottery bonds for disbursement to Trillium Family Services for construction of a secure adolescent inpatient facility at the Trillium Children's Farm Home. The Subcommittee also approved an Other Funds expenditure limitation increase of \$2,050,587 for one-time cost of issuance and special payments associated with the disbursement of proceeds from the sale of \$2,000,000 in lottery bonds for disbursement Centers for construction of a new treatment facility. The lottery bonds for both projects are authorized in in Senate Bill 5702. There is no debt service allocated in the 2017-19 biennium for these sales, as the bonds will not be sold until the spring of 2019. Debt service for 2019-21 is estimated at a total of \$864,212 Lottery Funds per biennium.

The Subcommittee approved a one-time \$1,435,000 General Fund appropriation to support operations of a Carbon Policy Office to be housed temporarily in the Department of Administrative Services. The Office will be staffed by four limited duration positions (2.32 FTE); the Governor's Carbon Policy Advisor; a Climate Policy Manager, a Project Manager, and a support staff position. The approved one-time funding includes \$650,000 for studies to examine the following areas: an economic impact analysis of a cap and trade program on Oregon's jobs and economy, leakage risk of emission intensive, trade exposed industries (EITEs); and carbon sequestration.

Office of the Governor

The Subcommittee increased the General Fund appropriation by \$222,022, and added one full-time education policy advisor position (0.50 FTE). The policy advisor position is classified as a Principal Executive/Manager G.

HB 5201 A

22 of 62

_____ Agency Request

___X__ Governor's

____ Legislatively Adopted

The Subcommittee also established a one-time \$230,772 General Fund appropriation and one limited-duration full-time Principal Executive/Manager E position (0.63 FTE), to serve as a census coordinator. The employee will coordinate state efforts to ensure an accurate census count in the federal 2020 Census. The Office is expected to request re-establishment of the position for an additional eighteen-month period in the 2019-21 biennium Governor's recommended budget.

Finally, the Subcommittee adjusted the Office budget to reflect the transfer of the Oregon Volunteers Commission for Voluntary Action and Service (Oregon Volunteers) to the Higher Education Coordinating Commission. House Bill 4163, the 2018 session program change bill, transfers the Oregon Volunteers program from the Office of the Governor to the Higher Education Coordinating Commission, effective July 1, 2018. The Subcommittee increased the General Fund appropriation for Oregon Volunteers by \$50,000, decreased the Federal Funds expenditure limitation for Oregon Volunteers by \$3,337,261, and decreased the position authorization by 0.50 FTE to reflect the transfer out of the program Director position in the middle of the biennium. The corresponding adjustments to the Higher Education Coordinating Commission are described in that section of the budget report.

Oregon Liquor Control Commission

In total, 17 permanent positions (11.34 FTE) and \$4.3 million Other Funds expenditure limitation are included for the Oregon Liquor Control Commission (OLCC). The limitation and positions are for the following issues:

- \$197,175 and one position (0.67 FTE) to serve as a Chief Information Officer at a Principal Executive Manager F level to manage, plan, implement, and upgrade the agency's disparate systems related to agency administration and regulation of alcohol and cannabis.
- \$180,000 related to increases in the agency's software licensing, maintenance, and support costs.
- \$300,000 for preliminary business case and project planning for a new online privilege tax payment and reporting system, as required by HB 2150 (2017 Session).
- \$51,122 to extend a contracted position via interagency agreement with the Oregon Health Authority that provides Geographic Information Systems (GIS) analysis to support OLCC licensing and registration information.
- \$960,000 for payments of monthly access and user fees attributable to medical marijuana registrants required to use the Cannabis Tracking System under the provisions of SB 1057 (2017 Session).
- Thirteen additional regulatory specialist positions (8.67 FTE) and an associated \$2,145,992 for OLCC responsibilities for investigations and
 inspections related to medical marijuana under the provisions of SB 1057. This amount assumes an estimated 2,000 medical marijuana
 registrants for the remainder of the 2017-19 biennium.
- Three positions (2.00 FTE) -- a Compliance Specialist 3, a Compliance Specialist 1, and an Administrative Support Specialist 1 -- and \$474,672 for additional administrative support in the marijuana program to prevent backlogs, develop and refine licensing and compliance protocols, train investigators, and review work for accuracy and consistency.

Agency Request	X Governor's	Legislatively Adopted	Budget Page 83
			23 of 62
			HB 5201 A

Public Employees Retirement System

The Subcommittee approved an increase of \$80,000 Other Funds expenditure limitation for the Compliance, Audit, and Risk Division and a pension and healthcare independent actuarial review. A review confirms the reasonableness and consistency of the agency's consulting actuarial firm's valuation. This is an industry best practice; the last time such a review was undertaken was in 2009. Revenue transfers from earnings on invested funds will be used to pay for these expenditures.

The bill includes an increase of \$176,661 Other Funds expenditure limitation and the establishment of one permanent full-time Principal Executive Manager E position (0.67 FTE) for an information security and risk officer position, with the instruction that the position be filled with a person professionally credentialed in information security and risk. In January of 2016, the Public Employees Retirement System (PERS) received an information security program review from an independent security consultant. The review identified numerous information security and legislative branches of government directed PERS to undertake a comprehensive effort to remediate security vulnerabilities and standup programs for cybersecurity, disaster recovery, and business continuity, which is currently underway. The security and risk officer position will help facilitate this effort. Revenue transfers from earnings on invested funds will be used to pay for these expenditures.

The Subcommittee approved a \$487,174 Other Funds expenditure limitation increase for the Information Services Division and two permanent full-time positions, an Information Systems Specialist 6 and an Information Systems Specialist 7 (a total of 1.34 FTE). The Legislature, in 2017, enacted SB 90, which permanently reassigned responsibility for information technology security for most state agencies to the Department of Administrative Services, Office of the State Chief Information Officer. The two positions at PERS that were reassigned had duties primarily related to network operational activities rather than just information security. The agency has had to contract with a private vendor for these services at a cost of \$206,000, which has proven more expensive than restoring the two positions. The Subcommittee approved the \$206,000 on a one-time basis. Revenue transfers from earnings on invested funds will be used to pay for these expenditures.

The Oregon Investment Council (OIC) voted to move the Individual Account Program (IAP) to a target-date fund solution beginning January 2, 2018. This is an age-based approach that moves a member's IAP assets into an increasingly conservative investment portfolio. This mandatory change is expected to lower a PERS member's defined contribution benefit, and provides for no member choice to make individual investment decisions. A one-time \$200,000 Other Funds expenditure limitation increase was approved as a first installment to pay for expenditures that the agency has had to make to conform to the OIC decision.

Two technical adjustments were approved to move the State Government Service Charge and Attorney General line-items from the Compliance, Audit, and Risk Division to the Central Administration Division and the agency's Deputy Director position from the Operations Division to the Central Administration Division. This position was mistakenly moved as part of a reorganization plan approved by the Legislature in 2017. The agency-wide impact of these two adjustments nets to zero.

			HB 5201 Å
			24 of 62
Agency Request	_X_ Governor's	Legislatively Adopted	Budget Page 84

Department of Revenue

The Subcommittee approved a combined increase of \$2,380,791 Other Funds expenditure limitation for the Administration and Business Divisions, a \$497,420 decrease for the Core Systems Replacement program, and establishment of 13 permanent full-time positions (5.59 FTE), and 30 limited duration positions (9.38 FTE) for the implementation of HB 2017 (2017), a comprehensive transportation initiative which relies on the establishment of four new taxes. The Department of Revenue (DOR) requires supplemental funding over what was already included in the 2017-19 adopted budget for communications and outreach, information technology, return and payment processing, collections, compliance, and customer assistance. Revenue to support these expenditures will come from gross transportation tax receipts. The Legislature in 2019 will re-evaluate the ratio of electronic vs. manual filing of the payroll transit tax and the long-term need for positions. A one-time increase of \$50,000 Other Funds expenditure limitation was also approved for the Administration Division for costs related to the implementation of HB 2017. This funding is for the Processing Center Modernization project and the electronic imaging of paper documents; revenue to support this expenditure is from transportation taxes. The reduction to the Core Systems Replacement program budget of \$497,420 Other Funds expenditure limitation is to account for final contract savings.

An increase of \$1,787,696 Other Funds expenditure limitation and 11 permanent full-time positions (5.79 FTE) was established for the implementation of SB 1067 (2017), a measure to reduce and control future government costs. One element of this measure was to centralize most debt collection activity in state government within DOR. As a result, DOR requires funding for additional staff and to pay for information technology needs to manage the increase in debtor accounts. A fee will be charged to debtors to offset the cost.

An increase of \$377,227 General Fund and \$94,427 Other Funds expenditure limitation was approved for the implementation of SB 254 (2017), which requires financial institutions to participate in a data match program with DOR. Financial institutions compare a list of delinquent debtors with the names of account holders. If a match is found, DOR may administratively garnish the debtor's account. Funding is required for the initial setup as well as ongoing costs to pay financial institutions for data matching and vendor service fees. The Department of Administrative Services is directed to unschedule \$377,227 General Fund, which may be rescheduled based upon actual costs incurred by DOR.

The Subcommittee approved a decrease of \$604,613 General Fund and \$52,575 Other Funds for services and supplies expenditures as a result of savings in the Processing Center Modernization project and a re-estimation of State Data Center charges.

A one-time increase of \$604,613 General Fund and \$52,575 Other Funds expenditure limitation and the establishment of a limited duration Operations and Policy Analyst 4 in the Director's Office, two limited duration Accountant 4 positions, and one limited duration Fiscal Analyst 3 position in the Finance Unit were approved (2.42 FTE). These resources are to address the following issues: (a) any Financial Management Review findings, comprehensive external financial audit findings; (b) Secretary of State financial audit(s) findings; (c) alignment of agency

HB 5201 A

25 of 62

_____ Agency Request

___X__ Governor's

Legislatively Adopted

operations with state budget and accounting systems; (d) transition to the use of the state's payroll system; (e) revamping of the cost allocation system; and (f) support for 2019-21 budget development activities.

The Subcommittee approved the following position reclassification changes, abolishments, and establishments related to the postimplementation of the Core Systems Replacement (CSR) project and Research Sections activities. The Department is able to self-fund this action by moving General Fund and Other Funds between programs, resulting in a net reduction of 6 positions (4.97 FTE). The following position actions were approved: reclassification of a Tax Audit 2 to an Operations and Policy Analyst 3; Tax Audit 2 to an Operations and Policy Analyst 3; an Administrative Specialist 1 to an Operations and Policy Analyst 3; an Operations and Policy Analyst 1 to an Operations and Policy Analyst 3; an Information Specialist 4 to an Operations and Policy Analyst 3; an Information Specialist 4 to an Operations and Policy Analyst 3; an Information Specialist 4 to an Operations. Additional funding for these changes comes from the abolishment of: one Administrative Specialist 2, two Office Specialist 1 positions, one Office Assistant 1, one Information Systems Specialist 3, one Office Specialist 2, and two Revenue Agent 1 positions. The six Operations and Policy Analyst 3 positions are to be assigned to the Administrative Services Division and Project Management Office and will resolve CSR issues by serving as an interface between operating programs, information technology staff, and the CSR vendor. The two Economist 4 positions are to be assigned to the Administrative Services Division and the Research Section to provide internally-focused CSR research for agency management and performance purposes.

The bill includes an increase of \$928,651 General Fund and \$192,204 Other Funds expenditure limitation and the establishment of seven permanent full-time positions (4.51 FTE) and 27 seasonal full-time positions (3.29 FTE). At the direction of the Legislature, the Department of Administrative Services, Chief Human Resources Office undertook a review of DOR's personnel policies and DOR internally reviewed positions from the budget perspective. These reviews identified numerous misalignments of human resource policy and practice, as well as positions being either: (a) unbudgeted; (b) double-filled; (c) underbudgeted; (d) misclassified; (e) a result of budgeting errors; or (f) critically needed for financial management purposes. The following table reflects the actions to remedy most of these issues and achieve needed alignment with the legislatively approved budget:

Category	General Fund	Other Fund	Position	FTE
Financial Management positions	\$220,327	\$20,646	2	1.33
Misclassifications/Reclassifications	(\$6,252)	(\$3,647)	<1>	<0.49>
Unbudgeted Positions	\$98,243	\$12,738	1	0.50
New Positions - Permanent Full-time	\$227,097	\$16,034	5	1.50
New Positions - Seasonal Full-Time	\$353,347	\$30,726	27	3,29
Unbudgeted Full-time Equivalents	\$9,268	\$8,359	99	0.25
Other Adjustments	\$26,621	\$107,347		1.42
Total	\$928,651	\$192,204	34	7.80

HB 5201 A 26 of 62

____ Agency Request

__X__ Governor's

Legislatively Adopted

With this realignment, DOR should now return to relying upon the regular administrative process for rectifying any remaining position misalignments. The Legislature can expect that prior to the start of the 2019-21 biennium, DOR will be able to have positions: (a) correctly classified in the state's human resource and budget applications; (b) properly assigned to the correct program and subprogram; (c) appropriately funded, by revenue source, and fund-type; (d) correctly budgeted in the state's budget system; and (e) appropriately expensed in the state's payroll and accounting systems.

A special purpose appropriation to the Emergency Board in the amount of \$650,000 was approved for additional position adjustments, with the priority being given to those in the Property Tax Division. Systemic financial management and funding issues within this Division have remained unaddressed for multiple biennia. Action to address these issues had to be deferred once again due to the lack of complete and accurate financial information. The Department's request for an allocation from the special purpose appropriation will need to be based upon a comprehensive plan to permanently address the systemic issues within the Property Tax Division. The Department of Administrative Services is directed to unschedule \$339,034 General Fund in the Property Tax Division related to compensation plan changes. The funds may be rescheduled as part of the Department's submission of a comprehensive plan.

The Subcommittee approved an increase of \$184,140 Other Funds expenditure limitation and the establishment of one permanent full-time Principal Executive Manager G position (0.50 FTE) to serve as the agency's Collections Administrator and, eventually, as the Collections Division Administrator once the division is formally established next biennium. DOR is directed to move the Other Agency Accounts Section in the Business Division into a new Summary Cross Reference Program beginning with the 2019-21 biennium.

In addition, the Subcommittee directed the Department to report to the Legislature in 2019 on the following:

- A feasibility study, as directed by a budget note in SB 5535 (2017), related to the establishment of a collections division.
- Report on what collection functions were consolidated under SB 1067 (2017), from which agencies, and identify which agencies were
 exempt from consolidation and why. The Department is also to prepare a detailed revenue estimate, by agency and fund-type, for SB
 1067 (2017) and those agency accounts subject to consolidation.
- Report on the agency's use of private collection firms and private collection firm's rates as compared to the agency's internal collection
 activities and rates.

The Subcommittee approved an increase of \$524,929 General Fund and \$10,713 Other Funds expenditure limitation and the establishment of seven permanent full-time positions (2.92 FTE) for a remote customer service call center.

Secretary of State

The Subcommittee established a one-time \$1,663,885 General Fund appropriation for reimbursement of Elections Division and county costs of conducting the January 2018 Special Election. These costs were not previously budgeted. The funds will reimburse costs documented as of

HB 5201 A 27 of 52 _____ Agency Request ___X_ Governor's ____ Legislatively Adopted Budget Page 87

107BF02

February 7, 2018, including \$353,922 of Elections Division expenditures, and \$1,309,963 for county costs that will be distributed to twenty-four counties. The appropriation is approved on a one-time basis and will be phased out in the agency's 2019-21 biennium budget request. The reimbursable costs of the special election are expected to total approximately \$3.32 million. The Secretary of State may request reimbursement for remaining costs from a special purpose appropriation to the Emergency Board included in the bill for this purpose.

The Subcommittee increased the General Fund appropriation for the Elections Division by \$257,306, and decreased the Federal Funds expenditure limitation by \$42,616, to finance printing and distribution of Oregon Motor Voter mailers required under state law. The funding will allow for continued distribution of notifications and postage-paid return envelopes to persons about to be registered to vote under the Oregon Motor Voter program, with instructions on how to opt-out of voter registration, and how to affiliate with a political party. The Federal government has advised that the Federal Funds previously budgeted are ineligible to be applied for this purpose. The Subcommittee also increased the General Fund appropriation for the Administrative Services Division by \$156,357, and established one full-time Information Systems Specialist 8 position (0.63 FTE), to support operational resilience and cyber security capabilities.

The Subcommittee increased the Other Funds expenditure limitation for the Administrative Services Division by \$139,367, and established one limited-duration full-time Training and Development 2 position (0.63 FTE) in the Office's Human Resources Division. The expenditure limitation increase is provided on a one-time basis and will phase out in the development of the Office's 2019-21 current service level budget. The Secretary may request reestablishment of the position as a permanent position in the 2019-21 biennium agency request budget.

Finally, the Subcommittee approved two technical adjustments to the agency budget. The Subcommittee transferred \$347,900 General Fund from the Elections Division to the Administrative Services Division to correct the impact of the phase-out of one-time funding for the Election Night Reporting System. The Subcommittee also reallocated funding for state government services charges, decreasing General Fund appropriations by a total of \$32,651, decreasing Other Funds expenditure limitations by a total of \$172,854, and increasing the Federal Funds expenditure limitation by \$160,505.

State Treasurer

The Subcommittee approved an increase of \$1.8 million General Fund for services and supplies for the Oregon Retirement Savings Board (ORSB), which brings the 2017-19 approved budget to \$4 million General Fund. The supplemental increase is to pay for outreach and marketing. A General Fund appropriation continues to be required to fund the ORSB's operating expenses until sufficient Other Funds revenue can be generated to support the Board. General Fund expenditures are to be repaid with future administrative fees. A current accounting of the loan for the 2015-17 biennium and the 2017-19 biennium, if this request is approved, totals \$5.3 million. At present, there is no identified timeline for the repayment of this loan, which is dependent upon a level of program participation large enough to generate fee revenue to both operate the ORSB and repay the state's General Fund loan.

HB 5201 A

____ Agency Request

___X__ Governor's

____ Legislatively Adopted

The Subcommittee also directed the State Treasury to report to the Interim Joint Committee on Ways and Means or the Emergency Board in May 2018 on investment expenses related to the Oregon Public Employees Retirement Fund.

CONSUMER AND BUSINESS SERVICES

Department of Consumer and Business Services

An increase in the Federal Funds expenditure limitation for the Department of Consumer and Business Services (DCBS) of \$810,000 is included in the bill for the Senior Health Insurance Benefit Assistance program (SHIBA) providing outreach, education, and financial support to seniors to maximize their Medicare benefits. The program is funded through several federal grant programs including the Safety and Health Investments Projects (SHIP) program, the Medicare Improvements for Patients and Providers Act (MIPPA), and the Senior Medicare Patrol (SMP) program. The additional expenditure limitation allows DCBS to expend federal amounts received that were in addition to those amounts originally anticipated in the agency's budget.

The Subcommittee approved a one-time only increase in the Federal Funds expenditure limitation for DCBS of \$1,157,514 and authorized the establishment of a limited-duration position (0.67 FTE) in conjunction with a federal grant award from the U.S. Department of Health and Human Services (DHHS) for the planning and implementation of health insurance market reforms through the Health Insurance Enforcement and Consumer Protections (HIECP) grant program. The grant will be used to fund a limited-duration Market Conduct Field Examiner position and to replace up to 10% of the existing funding for three market Analyst positions and a Grant Coordinator position at a total cost of \$281,261 in the 2017-19 biennium. The savings in Other Funds for the existing positions will be recognized in the program's fund balance. DCBS has budgeted \$876,252 of the remaining grant funding for contracted services to provide consulting services by experienced clinicians with pharmaceutical expertise to review formularies and create standard operating procedures to ensure form filing reviewers can accurately review formularies and related documentation submitted by insurers.

An increase in the Other Fund expenditure limitation for DCBS of \$118,392 was approved to reclassify positions in the Workers' Compensation Division and the Division of Financial Regulation. The change impacted three positions in total and each of the reclassification requests were reviewed and approved by the Department of Administrative Services, Chief Human Resources Office.

Bureau of Labor and Industries

Other Funds expenditure limitation in the amount of \$275,000 is included, and 0.50 FTE added to an existing position on a limited duration basis, for the Bureau of Labor and Industries (BOLI) related to a grant award for apprenticeship expansion and diversification. The grant was awarded to the Higher Education Coordinating Commission (HECC) in August 2016, which will pass funding through to BOLI to execute its responsibilities per the grant application. Those responsibilities include data base improvements, a searchable web application for

HB 5201 A

29 of 62

_____ Agency Request

___X__ Governor's

Legislatively Adopted

apprenticeship records review, cultural competency training, and months added to an existing Apprenticeship Representative position, which serves as a liaison between BOLI and other workforce partners. At its September 2017 meeting, the Interim Joint Committee on Ways and Means recommended the additional expenditure limitation and the addition of twelve months (0.50 FTE) on a limited duration basis to the position; the performance period of the grant is not anticipated to extend beyond the 2017-19 biennium.

Health-Related Licensing Boards

The Subcommittee approved an increase in Other Funds expenditure limitation of \$24,000 for the Occupational Therapy Licensing Board for conducting fingerprint background checks on new applicants.

The Subcommittee approved an increase of \$131,158 Other Funds expenditure limitation and the establishment of a permanent half-time Investigator 2 position (0.31 FTE) for the Board of Speech-Language Pathology and Audiology to address the Board's costs related to investigations. Included in the \$131,158 increase is \$42,587 for personal services, \$3,571 services and supplies, \$60,000 for professional services, and \$25,000 for Attorney General costs.

An increase of \$46,111 Other Funds expenditure limitation is included for the Veterinary Medical Examining Board for costs related to the veterinary facility inspection program established by HB 2474 (2015). The increase in limitation will be used to fund the cost of the full-time inspector position at a salary level higher than the budgeted step 2 and includes services and supplies for travel and per diem costs.

ECONOMIC AND COMMUNITY DEVELOPMENT

Oregon Business Development Department

The Subcommittee increased Lottery Funds by a total of \$1,500,000, to provide one-time support for three programs: \$500,000 was provided for the City of Warrenton to finance the rebuilding of a dock destroyed by fire; \$500,000 was provided for the Port of Cascade Locks to finance infrastructure and business recruitment at the Port's Business Park; and \$500,000 was provided for deposit into the Local Economic Opportunity Fund, to assist community economic resilience planning.

The Subcommittee also transferred \$1,250,000 of Lottery Funds expenditure limitation from the Strategic Reserve Fund program to the Oregon Growth Fund. The Lottery Funds expenditures for the Oregon Growth Fund are approved on a one-time basis and will be phased out in the development of the agency's 2019-21 biennium current service level budget. The Oregon Growth Board will utilize the Oregon Growth Fund moneys as allowed to increase capital to the state's early-stage small businesses.

Other Funds expenditure limitation of \$642,194 was approved for repairing and improving docks owned by the Port of Brookings Harbor. Lottery bonds were approved to finance this project in the 2017 session, but because of an error, expenditure limitation of the bond proceeds

HB 5201 A

30 of 62

_____ Agency Request

___X__ Governor's

____ Legislatively Adopted

was not added to the agency budget. This additional Other Funds expenditure limitation corrects this error and permits the agency to distribute the bond proceeds, which are expected to be issued in the spring of 2019. The Federal Funds expenditure limitation was increased by \$703,125 to accommodate expenditure of federal grants awarded under the State Trade Expansion Program.

Employment Department

Other Funds expenditure limitation of \$5,574,000 and 22 limited duration positions (19.25 FTE) are added to the 2017-19 budget for the Oregon Employment Department (OED) related to a grant received to fund enhanced employment services to Supplemental Nutritional Assistance Program eligible customers. OED will contract with the Department of Human Services to provide these services to their customers. Funding and FTE are not assumed to be included in calculations for service delivery in subsequent biennia.

Housing and Community Services Department

A General Fund appropriation in the amount of \$5,000,000 was added as a one-time enhancement to the 2017-19 legislatively approved budget for the Housing and Community Services Department for homeless shelter capacity and homelessness prevention services provided through the Emergency Housing Account Program. This additional funding is not intended to go through the Department's regular funding formula, but instead will be distributed as follows:

- Multnomah County: \$2,373,351
- Lane County Human Services Division: \$498,399
- Central Oregon Neighborhood Impact: \$319,485
- Clackamas County Mobile Housing Services: \$782,107
- Jackson County Community Action Agency (ACCESS): \$228,202
- Options for Homeless Residents of Ashland: \$35,000
- Mid-Willamette Valley Community Action Agency for additional shelter efforts outside of Salem: \$50,000
- Community Connection of Northeast Oregon, Inc: \$141,483
- Washington County Community Action: \$571,973

This amount is intended for the 2017-19 biennium only, and is not intended to factor into calculations of future, ongoing service levels. The following budget note was included.

Budget Note:

The Housing Stability Council, in alignment with preliminary findings from the Statewide Housing Plan, shall make recommendations to the Director of Oregon Housing and Community Services about how to prioritize funding for the Emergency Housing Account and the State Homeless Assistance Program to ensure that funds are being spent as efficiently and effectively as possible.

HB 5201 Å 31 of 62 _____ Agency Request ___X__ Governor's _____ Legislatively Adopted Budget Page 91 At a minimum, the Council shall consider how the use of funding incentivizes regionally and nationally recognized best practices, and outcome oriented strategies, to create a more effective system to prevent and reduce homelessness.

The Director shall present recommendations to the Legislature by February 28, 2019.

A one-time General Fund appropriation in the amount of \$200,000 was included for costs related to creating a youth shelter for unaccompanied minors in Salem.

Due to an oversight, Other Funds expenditure limitation in the Housing and Community Services Department 2017-19 legislatively adopted budget was insufficient to accommodate the transfer of General Fund that is spent by the Department as Other Funds. Technical adjustments are included to increase other funds expenditure limitation, attributable to 2017-19 General Fund support for the following HCSD programs:

- Emergency Housing Assistance program: \$18,200,000
- Rent Guarantee Program: \$125,000
- Wildfire Damage Housing Relief program: \$150,000

Lottery Funds expenditure limitation in the amount of \$1,150,000 was added on a one-time basis to the Housing and Community Services Department budget pursuant to a plan presented by the Housing and Community Services Department and the Oregon Department of Veterans' Affairs. The agencies were directed via budget note to present a plan to utilize \$1,150,000 of Lottery Funds associated with the passage of Measure 96, allocated during the 2017 session to the Housing and Community Services Department for veterans' homelessness and housing issues. The expenditure limitation will be utilized to develop a by-name registry of homeless veterans in selected communities, a limited duration veteran homelessness integrator position (0.63 FTE) to serve as designated staff in assisting communities that develop the by-name registry, development of new affordable housing units for veterans, and funding for eligible veterans that need improvements or special accommodations to homes they own. A total of \$350,000 in Lottery Funds expenditure limitation was approved for emergency housing assistance services to veterans during the 2017 legislative session, also considered one-time.

Oregon Department of Veterans' Affairs

The Subcommittee approved increasing Federal Funds expenditure limitation by \$500,000 for transportation of veterans' in highly rural areas, with the understanding that the Department of Administrative Services will unschedule the limitation increase until the Oregon Department of Veterans' Affairs (ODVA) has been notified that its application for the federal FY2018 Highly Rural Transportation Grant has been successful. ODVA received authorization from the interim Joint Committee on Ways and Means to apply for the FY2017 Highly Rural Transportation Grant and to continue to apply for future annual renewal grants. The increase results in total Federal Funds expenditure limitation of \$1 million, which will accommodate ongoing receipt and disbursement of the annual \$500,000 grants.

HB 5201 A

____ Agency Request

__X__ Governor's

____ Legislatively Adopted

Lottery Distributions to Counties for Economic Development

The Subcommittee approved the following actions relating to the distribution of Lottery Funds to counties for economic development. Following the last quarterly transfer of Oregon State Lottery revenues to counties each biennium, the Joint Committee on Ways and Means shall compare the amounts transferred to each county during the biennium to the amounts that would have been transferred to each county during the biennium pursuant to ORS 461.547. The Committee shall review the impact of adjusting the amounts that were transferred to the amounts that would have been transferred to ORS 461.547 on the state budget and on the ability of the counties to accommodate any funding reductions.

EDUCATION

State School Fund

The Subcommittee approved a decrease of \$70,961,313 General Fund and an increase of \$70,961,313 Lottery Funds for the State School Fund, which reflects the balancing of available Lottery Funds across the entire state budget. Overall, there is no net change from the total \$8.2 billion provided in the 2017-19 legislatively adopted budget.

Department of Education

The Subcommittee approved additional Other Funds expenditure limitation of \$39,312,315 for the Oregon School Capital Improvement Matching program in the Oregon Department of Education (ODE). This amount represents the estimated proceeds available for the program from bonds issued during the 2015-17 biennium for distribution during 2017-19. This amount was inadvertently not included in the 2017-19 budget for ODE. An increase in Other Funds expenditure limitation of \$750,000 is also included for funding received through an interagency agreement with the Department of Human Services for child care worker professional development.

An increase of \$1,980,708 General Fund and 14 positions (7.72 FTE) were approved for the Office of Child Care in the Early Learning Division to address safety and quality issues in the child care system, as well as to provide funding for testing of lead contamination in drinking water in child care facilities. Three Compliance Specialist 2 positions (1.62 FTE) are added to reduce the caseloads for existing staff who currently face caseloads of 1 inspector to 150 facilities, which is significantly above the suggested ratio of 1 to 50. Another three Compliance Specialist 3 positions (1.74 FTE) are added for providing training to licensing staff, reviewing findings of enforcement actions, leading case reviews, and reducing caseloads. Three management positions were also approved -- a Principal Executive/Manager E (0.58 FTE) for a Licensing Manager, a PEM D (0.54 FTE) for a regional manager in Medford, and a PEM C (0.54 FTE) for a Background, Intake and Customer Service manager. The Subcommittee also approved five limited duration Compliance Specialist 2 positions (2.70 FTE) for a pilot program in collaboration with the Department of Human Services (DHS). This pilot program will provide teams of ODE and DHS staff to jointly investigate neglect and other cases

			HB 5201 A
			33 of 62
Agency Request	X Governor's	Legislatively Adopted	Budget Page 93

that take place in a child care facility. Total funding of \$1,740,912 General Fund will support these positions and associated costs. The remaining \$239,796 is to offset the cost of testing drinking water for lead contamination in child care facilities.

The Subcommittee approved a one-time General Fund appropriation of \$250,000 for a grant to the Salem-Keizer Education Foundation to assist in the funding for the Mike McLaran Center for Student Success which provides a variety of services for students of the Salem Keizer School District. The Center provides services relating to: (1) college preparation and awareness; (2) career exploration and exposure; (3) academic supports like tutoring and mentoring; and (3) social supports.

Budget Note:

The Oregon Department of Education is instructed to use one-time funding from the Network for Teaching and Learning to provide up to \$100,000 to support the Civic Scholars program under HB 2955 (2015) for the annual Oregon Civics Day for Teachers for the 2018-19 school year. This program provides ongoing professional development for civics teachers across the state.

Budget Note:

Before disbursing any matching funds from the Connecting Oregon Schools Fund to provide schools with broadband access, the Oregon Department of Education shall consult with the Office of the State CIO in order to prioritize the disbursement of matching funds so as to leverage existing public fiber assets to the greatest extent possible. The Oregon Department of Education shall provide a report on the disbursement of funds to the Joint Committee on Information Management and Technology during the first Legislative Days after the disbursement of funds. The report shall identify the schools benefitting from the matching funds, the status of any broadband deployments, the broadband speed available per user, and the extent to which the disbursements leverage existing public fiber.

Higher Education Coordinating Commission

The Subcommittee approved a net increase of \$65,049 General Fund for Higher Education Coordination Commission (HECC) operations to fill budget gaps related to Enterprise Technology Services (ETS) charges and funding for Client Services from the Department of Administrative Services (DAS). At the end of the 2017 legislative session, HECC had not yet received a firm estimate of the increased ETS charges resulting from the required move of post-secondary related data systems to the ETS servers. Now a firm estimate is known resulting in a \$263,275 shortfall in the HECC operations budget. The second shortfall is due to reducing the HECC operations budget twice for DAS Client Services charges as the agency hired staff to perform payroll and human resources functions formerly provided through DAS Client Services, leaving a \$161,774 General Fund gap in the budget. Also related to this second item is an \$11,030 increase in Other Funds expenditure limitation and \$198,541 increase in Federal Funds expenditure limitation. The combined \$425,049 General Fund budget hole is largely offset by \$360,000 of savings for Open Education Resources (HB 2729; 2017 Session) that are no longer required; the net result is the need for the \$65,049 General Fund.

			HB 5201 A
			34 of 62
 Agency Request	X Governor's	Legislatively Adopted	Budget Page 94

The Subcommittee also approved continuation of nonlimited authority to HECC to make Other Funds expenditures necessary to disburse general obligation bonds sold during the 2013-15 biennium for the benefit of public universities. HECC has approximately \$31 million in bond proceeds from 2013-15 issuances that are expected to be disbursed during the 2017-19 biennium. An increase of \$1,219,645 in Other Funds expenditure limitation was also approved for HECC for the issuance costs of general obligation and Lottery bonds sold for public universities. These include XI-G, XI-Q, XI-F, and Lottery bonds.

A \$250,000 General Fund appropriation to HECC was approved for the Oregon Volunteers Commission for Voluntary Action and Service program. The primary program administered by this Commission is AmeriCorps which requires a state match for administrative costs. This program is currently in the Governor's Office and is being transferred to HECC effective July 1, 2018. Six positions (2.25 FTE) are established in HECC including three full-time positions -- Director (0.50 FTE), a Program Analyst 2 (0.50 FTE), Administrative Specialist 1 (0.50 FTE); and three part-time positions -- Accountant 2 (0.25 FTE), Procurement Specialist 2 (0.25 FTE), and Administrative Specialist 1 (0.25 FTE). An increase in Federal Funds expenditure limitation of \$3,606,774 was also approved for the federally funded program administrative costs and for the AmeriCorps grants for the second year of the biennium. A General Fund appropriation of \$50,000 was approved for the Governor's Office to provide sufficient state match for the first year of the biennium, as well as a decrease in Federal Funds expenditure limitation of \$3,337,261 to reflect the transfer of the program to HECC in the second year of the biennium.

Two one-time appropriations were approved through HECC for public universities. The first is a \$250,000 General Fund investment for a Portland State University/Oregon Health and Science University Center for Violence Prevention Research, Education, and Practice. The work of the Center is to research identifying causal factors and other social determinants of health that are linked to various health conditions and dangerous outcomes (e.g., abuse or motor vehicle accidents), distribution of culturally and geographical appropriate best practices, and improved public awareness. Funding is to be distributed to the hospital operations component of the Oregon Health and Science University. The second appropriation of \$3,000,000 General Fund is to provide a portion of the match for federal funds for a project at Oregon State University's Northwest National Marine Renewable Energy Center (NNMREC). The project is the Pacific Marine Energy Center South Energy Test Site which is a wave energy test site off the Oregon Coast. An \$800,000 General Fund appropriation was provided in 2016 as part of the match for the first \$5 million in federal funds for this project; this \$3.0 million will help secure the remaining \$35.0 million in federal funds. An additional \$1.6 million state contribution may be required for the 2019-21 biennium for the project.

Debt service on outstanding Article XI-F (1), Article XI-L, and Article XI-G general obligation bonds issued for the benefit of the Oregon Health and Science University (OHSU) is transferred from the Department of Administrative Services (DAS) to the Higher Education Coordinating Commission (HECC). HB 4163 includes statutory changes necessary for the transfer, including the requirement that HECC request General Fund debt service on outstanding OHSU Cancer Challenge Article XI-G bonds and that HECC may enter into agreements with OHSU related to debt service payments. The amount of the transfers reflects a May 1, 2018 effective date. Debt service in DAS's budget for OHSU is reduced by \$11,785,250 General Fund (XI-G bonds) and \$21,346,063 (XI-F and XI-L bonds). The debt service budget for HECC is increased by \$11,760,817

HB 5201 A 35 of 62 _____ Agency Request ___X__ Governor's _____ Legislatively Adopted Budget Page 95 General Fund and new limitation of \$21,069,924 Other Funds is established. The net difference in amounts between the two agencies reflects current projections of debt service needs for the 2017-19 biennium. Consolidating debt service on outstanding state bonds issued for the benefit of OHSU does not make or imply any changes to OHSU's long standing direct relationship with the State of Oregon by which OHSU is governed, and no authority over OHSU is being transferred or granted to HECC.

Chief Education Office

The Subcommittee approved a total 2017-19 budget for the Chief Education office of \$8,207,271 General Fund after factoring in the adjustments for employee compensation in this bill as well as the statewide savings included in HB 5006 (2017). The 2017 Legislature approved a net General Fund budget for the first year of the biennium of \$3,652,812 (\$4,022,118 in the agency's budget bill (HB 5522) minus the statewide savings of \$369,306 in HB 5006). HB 5522 also included a \$3,972,118 special purpose appropriation to the Emergency Board for the second year of the biennium. This bill adds to the first year's funding to also cover second year's costs, and repeals the special purpose appropriation from SB 5522 (2017).

The General Fund appropriation in this bill reflects the two-year amount authorized for the coordination and research role of the Office as well as the funding for the Statewide Longitudinal Data System (SLDS). This amount includes an increase of \$1,640,000 General Fund for the completion of developing the SLDS. The development of the SLDS was not completed during 2015-17 and \$1.9 million was reverted to the General Fund at the close of the 2017-19 biennium. This SLDS funding will be used to complete payment for the primary contractor, an extension of the third-party Quality Assurance contractor, costs to transition the SLDS to the updated version of the relational database management system at the State Data Center, and provide full funding for the project's state positions.

The appropriation amount reflects staffing changes from the first year of the biennium which moves the agency to more of a research organization given that the development of the SLDS is nearing completion. These changes include elimination of a Principal Executive/Manager (PEM) G position which was the STEM/CTE Director and a PEM F position which was the Education Innovation Officer. A PEM F position which acts as the Public Affairs Director is reclassed to an Operations and Policy Analyst 4. An Executive Specialist position was reduced to a half-time position. Finally, a Solutions Architect position was added to the SLDS staff. The result of these staffing changes reflects a decrease in FTE from 6.75 for the first year of the biennium to 5.75 FTE in the second year. As part of these changes, \$222,002 General Fund was provided for one Policy Advisor in the Governor's Office since the Chief Education Officer will no longer perform this function.

			HB 5201 A
			36 of 62
Agency Request	X Governor's	Legislatively Adopted	Budget Page 96

HUMAN SERVICES

Oregon Health Authority

HB 5201 adjusts the Oregon Health Authority (OHA) budget for updated program caseloads, costs, and revenues to "rebalance" the budget. This information was presented at the January 2018 meeting of the Interim Joint Committee on Ways and Means. At that time, the agency's rebalance plan resulted in an overall General Fund shortfall of \$30.5 million. This net position included budget problems of \$51.5 million related to federal match rate changes, loss of hospital assessment revenue resulting from the delay caused by the referendum to repeal parts of HB 2391, and a community mental health General Fund shortfall related to marijuana tax revenues. Savings of \$21.1 million General Fund resulted mostly from Medicaid caseload savings and lower than budgeted Medicare premium costs. While total caseload is up, General Fund costs are down slightly.

The rebalance plan also increased Federal Funds expenditure limitation related to the increased caseload forecast, as well as federal funding adjustments that were missed in the legislatively adopted budget for the Hospital Transformation Performance Program and Hepatitis C treatment services.

The agency identified a number of budget risks, including caseloads, the implementation of new quality and access programs for the Oregon Health and Science University and rural hospitals, and several ongoing and emerging issues that the agency is in the process of analyzing.

The Subcommittee approved the agency's rebalance plan, but with significant changes. The community mental health General Fund shortfall of \$16 million related to marijuana tax revenues was not funded. This issue will be resolved for the current biennium, assuming passage of SB 1555, and additional General Fund was not needed. This issue will need to be revisited for the 2019-21 budget. The Subcommittee also approved \$17.2 million of additional hospital assessment revenue remaining from the 2015-17 biennium, which will be used in the budget in place of General Fund. In addition, the Subcommittee approved several new budget adjustments. The final adjustments, before the transfer of eligibility services is considered, result in a decrease of \$3.5 million General Fund in the agency.

In addition, a total of \$39.0 million General Fund is moved from OHA to the Department of Human Services (DHS) to reflect the transition of all Medicaid eligibility services to DHS, based on an effective date of April 1, 2018. This includes the transfer of 476 positions (320.37 FTE), as well as costs associated with the ONE eligibility system. Total budget adjustments, including the transfer, result in a \$266.0 million increase in the agency's total funds budget and a \$42.7 million reduction of General Fund. These numbers do not include budget changes related to employee compensation cost changes, which total \$18.1 million General Fund and \$30.2 million total funds, and are also included as part of HB 5201.

HB 5201 Å 37 of 62 _____ Agency Request ___X__ Governor's _____ Legislatively Adopted Budget Page 97

The Subcommittee recognized the ongoing risk of caseload forecast changes, as well as the potential risk in OHA of various eligibility and payment issues that are currently being analyzed. A special purpose appropriation of \$30 million is made to the Emergency Board for caseload costs or other budget challenges in either OHA or DHS.

A more detailed description by program area follows.

Health Systems Division

The budget adjustments in HB 5201 reflect a net \$39.5 million decrease in General Fund in the Health Systems Division (HSD), with a \$44.4 million increase in Other Funds expenditure limitation, a \$245.2 million increase in Federal Funds expenditure limitation, and a reduction of 477 positions (321.70 FTE). This includes a budget reduction of \$36.4 million General Fund because of the transfer of all eligibility services to DHS.

General Fund costs increase primarily as a result of the following issues. Final federal match rates for FY 2019 resulted in a General Fund cost of \$16.7 million for the biennium. In addition, the referendum to repeal parts of HB 2391 (2017) resulted in a loss of hospital assessment revenue of \$15 million which must be covered with General Fund. The referendum delayed the additional 0.7% assessment on larger hospitals from October 5, 2017 to January 1, 2018; that assessment cannot be imposed retroactively. Finally, a small increase in the community mental health caseload (Guilty Except for Insanity population) results in a need for \$0.9 million General Fund.

These costs are more than offset by General Fund savings in HSD. Medicare Part B premiums increased less than budgeted, resulting in a General Fund savings of \$3.8 million. Oregon pays these premiums for clients that are eligible for both Medicare and Medicaid. Savings of \$15.9 million General Fund result from the new Fall 2017 Medicaid caseload forecast, as compared to the Spring 2017 caseload forecast on which the legislatively adopted budget was based. Overall, the forecast is up 1.5% or about 15,000 clients, resulting in an increased total funds cost. However, categories with the highest increases include the Affordable Care Act population and the Children's Health Insurance Program, both of which have very high federal match rates. Categories showing decline include those with higher state costs, such as the Children's Medicaid Program and Pregnant Women. The net result is a savings to the General Fund, but an increase in Federal Funds expenditure limitation of about \$150 million. Additional hospital assessment revenue of \$17.2 million is available from the 2015-17 biennium, which will be used in the budget in place of General Fund. Finally, the forecast for tobacco tax revenues is up slightly, resulting in reduced need for General Fund of \$1.5 million.

The Subcommittee approved an additional \$245.2 million in Federal Funds expenditure limitation for HSD related to the increased caseload forecast, as well as federal funding adjustments that were missed in the legislatively adopted budget for the Hospital Transformation Performance Program and Hepatitis C treatment services. The net includes a reduction of Federal Funds limitation of \$98.4 million related to the transfer of eligibility services to DHS.

HB 5201 A 38 of 62 _____ Agency Request ___X__ Governor's _____ Legislatively Adopted Budget Page 98 The Subcommittee approved a special purpose appropriation to the Emergency Board of \$2 million, to be available for rate increases for certain residential mental health service providers, if needed. The agency has also identified \$3 million of internal resources that can be used for this purpose. The agency is in the process of conducting a thorough rate analysis in order to produce a standard rate or set of rates. Currently, different providers are paid different rates, partly depending on when they originally signed contracts with the agency. In addition, not all providers can bill for all types of reimbursement. The agency began working on this analysis during the summer of 2017, starting with data collection from providers. Although additional data collection and analysis is needed, OHA hopes to review rates for those providers in the lowest range of per-bed revenues and operating margins by summer of 2018, in anticipation of an interim rate adjustment for these providers. After completion of data collection and analysis, another rate adjustment may be necessary for other providers. This work is not expected to be completed until the end of the year. Another \$152,500 General Fund is provided to OHA for actuarial services and to provide technical assistance to providers with data collection and billing.

General Fund was increased by \$950,000 to supplement existing funding for the school-based mental health capacity fund. This fund is run by OHA to provide funding to place mental health providers in school-based health centers and in schools without school-based health centers. The current 2017-19 funding level, before this addition, is \$8.1 million General Fund. While funding is primarily used to support mental health therapists, there are other needs for funding that support the therapists, such as rural transportation, reconfiguring school environments to support a suitable space, and materials for education and outreach. For purposes of building the 2019-21 budget, these programs are considered ongoing. The Subcommittee included the following direction:

Budget Note:

Agency Request

The Oregon Health Authority will use this additional funding to supplement the existing capacity grant program. Applicants should be encouraged to list potential community partnerships; other local, foundation or CCO financial participation; and how the efforts respond to adverse childhood experiences, critical mental or behavioral health challenges facing youth, or ensuring school and student safety. The proposals could be through direct funding of in-school services and/or leveraging other community resources and partnerships. The agency is encouraged to pass through these dollars to school and education service districts or their key partners, process applications in an efficient and timely manner, and to report back to the appropriate interim Committees by January 1, 2019 as to number of proposals received and project funding granted.

A General Fund appropriation of \$900,000 was approved to expand the current Oregon Psychiatric Access Line program at Oregon Health and Science University (OHSU). The program currently provides telephone or electronic real-time psychiatric physician consultations to primary care providers caring for children and adolescents. The funding resides in the OHA budget and is provided to OHSU through contract. This \$900,000 will allow the program to expand to provide access to the Oregon Psychiatric Access Line for primary care providers caring for individuals 19 years of age or older. For purposes of building the 2019-21 budget, these programs are considered ongoing.

HB 5201 Å ___X_ Governor's ____ Legislatively Adopted Budget Page 99 The Subcommittee approved a General Fund appropriation of \$150,000 to help fund one-time capital costs for a sobering center located in Salem. This is a partnership among several groups, including the City of Salem, Marion County, Marion County Sheriff, Salem Police Chief, Salem Hospital, Mid-Willamette Valley Community Action Agency, and Bridgeway Recovery Services.

Health Policy and Analytics

The Subcommittee approved an Other Funds expenditure limitation of \$10 million to allow additional revenues received in the Health Care Provider Incentive Fund to be spent on workforce training programs and/or provider incentive programs. It is anticipated that the intergovernmental transfer mechanism with OHSU that is related to fee-for-service expenditures will generate roughly \$8-10 million during the 2017-19 biennium that will be available for these programs. For purposes of building the 2019-21 budget, these programs are considered ongoing.

Public Health

HB 5201 includes \$0.7 million General Fund to support rising caseloads in the Breast and Cervical Cancer Screening Program because of increased outreach, at the same time as the Komen grant revenues for the program have declined over time. Based on agency projections, this funding will allow the program to adequately serve the over-50 age group. The intention is that younger women (of reproductive age) will be able to access screenings through the CCare program and the new funding from HB 3391, which funds reproductive health services for women who are eligible for Medicaid except for their immigration status. The agency will continue to monitor the caseload and service levels for these programs to be sure that specific gaps in coverage do not result from these changes.

The CCare program closed out the 2015-17 biennium with an excess of \$3 million Other Funds revenues. These were distributions of revenue from the Medical Marijuana Program during the 2015-17 biennium; CCare no longer receives medical marijuana revenues in the 2017-19 biennium. These revenues will be returned to the Medical Marijuana Program. It is anticipated that additional resources will be needed in the Medical Marijuana Program during the 2019-21 biennium.

The Subcommittee approved an additional 4 positions (2.62 FTE) for the Medical Marijuana Program. That 2.62 FTE includes increasing two existing partially funded positions to full-time. As a part of SB 1057, the major marijuana bill from the 2017 session, this program was reduced by 16 positions. In addition, 6 more vacant positions were eliminated as part of the agency budget. All Compliance Specialists were eliminated from the staff as of July 1, 2018. At the time, it was estimated that most processors, dispensaries, and growers would move to the recreational marijuana program under the Oregon Liquor Control Commission (OLCC). While most processors and dispensaries have moved, most of the 30,000 growers still remain with OHA. It is essential that the program has the capability to do the compliance work necessary to enforce medical marijuana laws, as well as maintain administrative functions. An increase of \$1.4 million Other Funds expenditure limitation is included. The appropriate staffing level for this program will be reexamined as part of the agency budget process during the 2019 legislative session, when more data is available on numbers of growers remaining with the Medical Marijuana Program.

HB 5201 Å

40 of 62

_____ Agency Request

__X__ Governor's

___ Legislatively Adopted

SB 1057 also required OHA to enter into an agreement with OLCC to use its cannabis tracking system to track the propagation, processing and transfer of medical marijuana. The bill also required OHA to establish a new fee to cover these costs and to transfer all resulting revenue to the Marijuana Control and Regulation Fund for use by OLCC to pay program costs. OHA implemented, by rule, an annual fee of \$480, identical to the fee already in place for recreational marijuana users of the system. This is expected to result in \$3.6 million of revenues to be transferred to the Fund. A budget adjustment of \$3.6 million Other Funds expenditure limitation is included allowing the agency to transfer those resources.

Two positions (0.50 FTE) are added to the Health Licensing Office to address the added workload associated with HB 4129, issuing residential care facility administrator licenses. The additional Other Funds expenditure limitation needed for this change can be absorbed within the agency's existing expenditure limitation.

The budget includes an increase of \$10.8 million Other Funds expenditure limitation, which allows the agency to spend available revenues on enhancements to the Women, Infants, and Children (WIC) Information System Tracker. These revenues were recovered through a lawsuit after an earlier WIC contractor failed to fulfill contract requirements.

Central Services/Statewide Assessments and Enterprise-Wide Costs

Budget adjustments include the use of leftover bond proceeds from the Oregon State Hospital Replacement Project to pay debt service, freeing up \$1.4 million General Fund for other purposes. The transfer of eligibility services and the ONE system to DHS results in a reduction of \$2.8 million General Fund in Statewide Assessments and Enterprise-wide Costs. This includes the transfer of funding needed to pay usage-based assessments related to the Processing Center, such as Enterprise Technology Services, as well as facility costs, starting April 1, 2018.

Department of Human Services

Many of the budget adjustments in HB 5201 for the Department of Human Services (DHS) are driven by actions needed to rebalance the agency's budget and realign work between DHS and the Oregon Health Authority (OHA). At the January 2018 meeting of the Interim Joint Committee on Ways and Means, the agency presented a rebalance report tied to several dynamics affecting DHS' budget. These include savings or funding gaps due to changes in caseload and costs increases; costs associated with negotiated collective bargaining agreements for non-state employees; and other program changes or issues arising since the 2017 legislative session.

Overall, the DHS rebalance plan projects savings of \$4.3 million General Fund; the calculation assumes availability of \$9.7 million from the special purpose appropriation for non-state employees and excludes the transfer in of Medicaid eligibility staff from OHA since those additional costs also come with funding from OHA. The \$4.3 million in General Fund savings consists of \$20.1 million in net savings from caseload and cost per case updates offset by \$15.8 million in other costs, which are mostly due to a decrease in the federal Medicaid match rate.

HB 5201 A

41 of 62

____ Agency Request

__X__ Governor's

___ Legislatively Adopted

The rebalance plan approved by the Subcommittee is generally consistent with the DHS request from January; initial rebalance assumptions around cost projections in the Intellectual and Developmental Disabilities (IDD) and Employment Related Day Care (ERDC) programs have been modified. Notably, the revised IDD assumptions will allow the agency to delay action on program eligibility or service changes until at least next biennium; this timeframe supports further vetting of options during the 2019 legislative session, if warranted or desired. Since the January report, the timing of the formal transition of Medicaid eligibility services to DHS from OHA was shifted from March 1 to April 1, 2018, which drives different numbers for that action.

The Subcommittee also approved new budget adjustments or investments, including the agency's request to use rebalance savings to address workload and backlog issues in the background check unit. Additional funding was provided for Oregon Food Bank and positions were added to help the Child Welfare program address its most immediate needs.

While many issues are covered in the DHS rebalance plan and by other budget adjustments, budget risks do remain. These include changes to caseloads based on future forecasts, the agency's ability to manage personal services expenditures including cost of living increases or other bargained costs, volatility in usage-based costs or charges for services, assessment of federal program penalties, federal law or funding changes, and legal costs. The Subcommittee acted on these risks by, as noted previously, approving a \$30 million special purpose appropriation to the Emergency Board for both DHS and OHA to access if caseload costs or other budget challenges prove to be unmanageable.

A more detailed description of significant budget changes by program follows.

Self Sufficiency Programs

The budget adjustments approved by the Subcommittee for the Self Sufficiency Programs (SSP) increase the budget by \$44.8 million General Fund (\$137.3 million total funds) and 475 positions (319.66 FTE). The increase is primarily due the transition of Oregon Health Plan eligibility work and staff from OHA to DHS.

The fall 2017 forecast projects the 2017-19 overall Supplemental Nutrition Assistance Program (SNAP) caseload to be 5.3% lower than earlier estimates, which equates to serving 6,759 fewer households over the biennium. Caseloads in the Temporary Assistance for Needy Families (TANF) cash assistance programs are up 2.5% from the spring numbers, at a biennial average of 18,559 families. The associated cost of \$5.8 million is covered by one-time federal TANF carryforward in the DHS rebalance plan.

Since the TANF caseload number went up with the fall forecast, there are no cost savings for the agency to calculate and report on as directed in a budget note contained in the budget report for HB 5006 (2017). The next checkpoint for calculating savings will be upon completion of the next biannual caseload forecast, which is the spring forecast expected to be finalized by May 2018.

HB 5201 A 42 of 62 _____ Agency Request ___X_ Governor's _____ Legislatively Adopted Budget Page 102

The Subcommittee approved \$300,000 General Fund, on a one-time basis, for distribution to the Oregon Food Bank for improvements in cold storage infrastructure. Funding will help the state's food bank network upgrade and expand commercial refrigerators, freezers, mobile coolers, and refrigerated trucks.

Initially, the DHS rebalance proposed repurposing \$2.7 million General Fund within the SSP budget to ensure adequate capacity for supporting both the ERDC and the Teen Parent programs. Upon further review, the agency plans to continue to manage the caseload at the highest level possible – but still under budget – by using the reservation list, which was activated in November 2017. The Subcommittee approved \$1,904,453 General Fund from the \$10 million special purpose appropriation made to the Emergency Board for non-state employees to cover higher rates negotiated for SEIU (effective 10/1/17) and AFSCME (effective 1/1/18) child care providers. While sound estimates are used to project these costs, changes in the ERDC caseload composition or provider changes later in the biennium may decrease the purchasing power of the program's budget. The agency is also experiencing some provider attrition, which adds another layer of complexity to the program capacity balancing act; based on latest costs projections DHS is still expecting to serve an average of about 8,300 families over the biennium.

Another \$750,000 General Fund was approved, also sourced by the special purpose appropriation, for one-time training costs for SEIU and AFSCME child care providers. The funding will be spent by DHS as a pass-through to the Early Learning Division (ELD) within the Oregon Department of Education; ELD will use the dollars to expand existing contracts with Portland State University to support the training.

Consistent with legislative discussions and effective September 1, 2017, OHA operationally shifted management of its Medicaid eligibility work to DHS; the move is intended to help centralize and streamline eligibility processes. The related budget adjustment approved by the Subcommittee reflects a "lift and place" of the OHP processing center into SSP, which adds \$35.5 million General Fund, \$96.5 million Federal Funds expenditure limitation, and 474 positions (318.86 22 FTE). A corresponding decrease is in the OHA budget; these values reflect an April 1, 2018 transfer date.

Other costs affecting the SSP budget in the rebalance plan approved by the Subcommittee include \$1.2 million General Fund to pay for a phone system contract for the OHP processing center; the expenditure was not in the OHA budget so it is not covered in the transfer. One position (0.79 FTE) is added to prevent a double fill and support activities under the My Future My Choice program, which is supported with federal dollars. The budget includes technical adjustments and transfers, the largest of which is a transfer of \$24.3 million Federal Funds to Child Welfare to realign TANF expenditure limitation. HB 5201 also adds \$13.8 million General Fund (\$13.8 million total funds) for this program's share of the statewide salary distribution.

The approved rebalance also includes a technical adjustment to more evenly distribute reductions taken during the legislative session; these are related to Department of Administrative Services' assessments and charges that ended up hitting some programs disproportionately. The adjustment affects other programs and is net-zero agencywide.

			HB 5201 A
			43 of 62
Agency Request	X Governor's	Legislatively Adopted	Budget Page

103

Child Welfare

The budget approved by the Subcommittee for Child Welfare (CW) reflects increases of \$29.0 million General Fund, \$7.9 Other Funds expenditure limitation, and 177 positions (76.94 FTE). This amount includes \$9.9 million General Fund (\$16.9 million total funds) from the statewide salary adjustment.

Budget adjustments include the DHS rebalance plan as presented in January 2018; forecasts for all individual caseloads within CW grew between the spring and fall forecasts, driving a net increase of \$8.2 million General Fund (\$16.7 million total funds) between caseload and changes in cost per case growth. The overall number of children served is expected to average 22,321 over the biennium, which is an increase of 3.4% from the prior forecast. The approved rebalance also reflects an increase of \$0.7 million General Fund due to an update in the Federal Medical Assistance Percentage (FMAP). Based on the latest federal estimates, the 2017-19 biennial average FMAP rate will decrease from 63.53% to 63.33%, which raises the state contribution and reduces federal support. This rate change also affects other agency programs.

Other and Federal Funds expenditure limitation increases support a federal grant, capture federal match on applicable child savings, and provide for the purchase of software and technical assistance supporting domestic and sexual assault programs. Position clean-up actions reclassify four positions and a net decrease of 0.04 FTE. Technical adjustments and transfers account for a decrease of \$4.1 million General Fund (total fund increase of \$18.1 million); this includes the movement of 9 positions (9.00 FTE) from CW to Shared Services to help improve coordination between investigations and regulatory oversight of child caring agencies. The net total funds increase is driven by the \$24.3 million Federal Funds related to TANF transferred to CW.

In addition to rebalance adjustments, the Subcommittee added \$750,000 General Fund to the budget for three initiatives supporting foster parents; the funding was obtained from a special purpose appropriation established in SB 5526 (2017) for this use. DHS convened a statewide workgroup to identify a set of services to help support foster parents. About 60% of the funding would go to respite care, paying for a mix of services for both group (Foster Parents' Night Out model) and child-specific services. The program plans to spend 25% on training experienced foster parents to be mentors; these parents will provide support to new foster parents by helping them meet the needs of children in care and navigate the system. The remaining 15% will be used to cover immediate needs, such as purchasing a car seat or crib, of a child or sibling group in a foster home.

The approved spending plan also includes an adjustment to budget changes approved in SB 5526 (2017). These are connected to SB 102 (2017), which established an account to capture and spend savings required under federal law; these are state monies that would have been spent on adoption assistance if the federal government had not begun to help pay for more placements. During the 2017 session, enough funding (\$3.3 million) was moved to the account to support a program (October 1, 2017 start date) paying working foster parents caring for children (ages 0 through 3) a \$300 monthly stipend to defray the cost of child care. Since the 2017 session, DHS identified additional savings for another transfer

HB 5201 A

44 of 62

____ Agency Request

__X__ Governor's

___ Legislatively Adopted

of \$6.5 million in 2017-19; with this transfer plus federal match, about \$10 million total funds will be available for childcare stipends in 2017-19. Assuming an April 1, 2018 start date, this funding level supports a higher stipend of \$375 per month, includes children ages 0 through 5, and is expected to serve close to 1,300 children when fully implemented. The \$10 million spending level is tied to federal rules which allow only 70% of the savings to be used for this new program, the remaining 30% must be spent on post-adoption and/or post-guardianship assistance activities. With the current funding mechanism, the stipend should be sustainable at this level going forward, if caseload and savings projections hold.

To address ongoing concerns from both executive and legislative leadership about child safety and staff workload in CW, the Subcommittee also approved \$13.3 million General Fund, \$4.5 million Federal Funds expenditure limitation, and 186 positions (85.90 FTE). The funding supports a thoughtful and incremental roll-out of this supplemental position authority, as the Subcommittee recognized the agency is currently challenged to fill already existing vacant positions. The budget package also includes positions dedicated to CW recruitment efforts, which is expected to help the agency make progress in filling and reporting on positions. The following positions are approved:

Start			General	Federal		Total		
Date	Class	Role	Fund	Funds	_	Funds	Pos	FTE
Apr-18	SSA	Case Aide	\$ 2,135,125	\$ 532,575	\$	2,667,700	25	15.75
Apr-18	HRA3	Recruiting	\$ 236,890	\$ 59,036	\$	295,926	2	1.26
Jul-18	SSA	Case Aide	\$ 1,640,001	\$ 409,115	\$	2,049,116	23	11.50
Jul-18	PEMC	Manager	\$ 354,453	\$ 88,343	\$	442,796	4	2.00
Jul-18	SSA	Case Aide	\$ 1,782,610	\$ 444,690	\$	2,227,300	25	12.50
Jul-18	SS1	Caseworker	\$ 2,153,355	\$ 947,045	\$	3,100,400	25	12.50
Jul-18	OS2	Office Specialist (Case Support)	\$ 1,557,410	\$ 388,440	\$	1,945,850	25	12.50
Oct-18	PEMC	Manager	\$ 210,547	\$ 52,484	\$	263,031	3	1.14
Oct-18	SS1	Caseworker	\$ 1,708,060	\$ 836,090	\$	2,544,150	25	9.50
Jan-19	PEMC	Manager	\$ 155,261	\$ 38,716	\$	193,977	3	0.75
Jan-19	SS1	Caseworker	\$ 1,262,840	\$ 725,160	\$	1,988,000	25	6.25
Jan-19	HRA3	Recruiting	\$ 52,327	\$ 13,043	\$	65,370	1	0.25
		Total	\$ 13,248,879	\$ 4,534,737	\$	17,783,616	186	85.90

Child Welfare Staffing Increase - February 2018

HB 5201 A

45 of 62

____ Agency Request

__X__ Governor's

_____ Legislatively Adopted

In addition to direct funding, the Subcommittee also approved a \$2.5 million special purpose appropriation to the Emergency Board for the program to access as the agency continues to develop and implement its action plan to improve child safety, stabilize the workforce, and help foster families. The CW program will report on these efforts as part of the interim reporting required under a budget note in the budget report for SB 5526 (2017).

Vocational Rehabilitation

The budget approved by the Subcommittee for Vocational Rehabilitation (VR) reflects increases of \$0.5 million General Fund, along with \$5,910 Other Funds expenditure limitation and \$4.5 million Federal Funds expenditure limitation. No changes are made to position counts or FTE; total funds of \$1.6 million cover the statewide salary adjustment for this program.

The fall 2017 forecast projects the 2017-19 VR caseload to be about 8.4%, or 820 clients, higher than the spring estimate. With a recent award of \$3.4 million in federal reallotment dollars, the program is hoping to continue to avoid activating the Order of Selection (priority wait list) in 2017-19. The rebalance request approved by the Subcommittee contains the additional expenditure limitation to spend the reallotment funding. One position is reclassified in the rebalance plan.

The rebalance also includes a technical adjustment to more evenly distribute reductions taken during the legislative session; these are related to Department of Administrative Services' assessments and charges that ended up hitting some programs disproportionately. The adjustment affects other programs and is net-zero agencywide.

Aging and People with Disabilities

Budget adjustments made by the Subcommittee for the Aging and People with Disabilities (APD) program reflect a decrease of \$4.7 million General Fund, an increase of \$33.2 million Other Funds expenditure limitation, a decrease of \$35.2 million Federal Funds expenditure limitation, and a net decrease of 2 positions (2.00 FTE). Total funds of \$8.7 million cover the statewide salary adjustment for this program.

The 2017-19 legislatively adopted budget included higher rates for Community Based Care providers (Assisted Living, Residential Care, Memory Care, and In-home Agency). The Subcommittee added \$1,180,695 General Fund and \$2,467,705 Federal Funds expenditure limitation to augment the rate increase scheduled for July 1, 2018. When coupled with \$2.2 million General Fund in savings from an expected lower than budgeted nursing facility rate in the second half of the biennium and matched with \$7.2 million in Federal Funds, rates will increase by 5% instead of 2.5% on that date. These same providers received a 5% rate increase on July 1, 2017.

As noted in the Emergency Board overview section, the Subcommittee approved a \$300,000 special purpose appropriation to be allocated to the DHS Aging and People with Disabilities program to increase access to ventilator-assisted services in nursing facilities. The agency may

HB 5201 A 46 of 62 Agency Request __X_ Governor's ___ Legislatively Adopted Budget Page 106 request these funds, which are anticipated to help cover a higher rate paid for these services, after completing work under the following budget note, which was also approved by the Subcommittee:

Budget Note:

The Department of Human Services shall work with the Oregon Health Authority to develop a plan to increase access to ventilatorassisted services in nursing facilities, effective January 1, 2019. The plan should address criteria used to enroll nursing facilities and respiratory providers; the rate methodology proposed for compensating these services; state Medicaid plan amendments and administrative rules required to implement this initiative; any information technology changes needed to support the program; the projected costs for these services in the 2017-19 and 2019-21 biennium for the two agencies; and any other actions needed or barriers to be mitigated before service implementation. The Department shall prepare and submit a report containing the plan elements to the Emergency Board prior to October 1, 2018.

A rebalance plan based on the fall 2017 caseload forecast was also approved by the Subcommittee. While, overall, long term care caseloads are 1.8% below the spring 2017 forecast (a decrease of 655 clients), nursing facilities' caseloads are 3.2% higher. That change plus an increase in cost per case is driving a need of \$8.5 million General Fund (\$28.9 million total funds). However, these costs are more than offset by net savings of \$17.3 General Fund (\$57.7 total funds) across the in home and community based care caseloads. These savings also help cover increased costs due to the FMAP change; in APD that shifts \$5.9 million in costs from federal dollars to state General Fund.

The rebalance also includes a management action decreasing the budget by \$10 million General Fund (\$31 million total funds) to account for the caseload forecast not yet capturing the decrease in caseload expected to occur from strengthening the level of care assessment. This change was not implemented until after data used for the fall forecast were captured. The agency will be tracking eligibility changes for clients to determine the associated impact on the caseload and to ensure savings will not be double counted in future rebalances.

There is also risk that the actual caseload reduction may be offset by costs; some of these are tied to providing ongoing supports to people who would have otherwise become homeless, been evicted, or are at risk of abuse or exploitation. In addition, a recent legal agreement requires APD to pause policy and rule changes affecting hours and eligibility that were implemented last summer and fall. This means most consumers will be temporarily restored to their prior level of care while the agency and advocates negotiate future standards and procedures for in-home and residential care, which will affect expenditures. This work is expected to be done by May 2018.

The APD budget is also affected by collective bargaining for non-state workers. The Subcommittee approved \$1,340,585 General Fund from the \$10 million special purpose appropriation made to the Emergency Board for non-state employees to cover higher adult foster care rates. Based on negotiations, rates will increase by 2.0% on February 1, 2018 and again by 4.5% on January 1, 2019. To cover a \$0.15 per hour wage increase

HB 5201 Å

47 of 62

_____ Agency Request

__X__ Governor's

____ Legislatively Adopted

for home care workers effective April 1, 2018, the Subcommittee approved \$2,625,292 also originating from the special purpose appropriation. Collectively, these non-state worker costs will be matched with just over \$7.6 million Federal Funds.

To meet federal program requirements, the approved rebalance adds \$31.2 million Other Funds expenditure limitation for waivered case management services. The additional limitation is needed to separately track program expenditures and receive the allowed higher match rate.

Technical adjustments and transfers account for a net decrease of \$0.7 million General Fund (\$2.0 million total funds). Actions include the transfer of positions between APD and other programs, driving a net decrease of one position (1.00 FTE). Other position actions include reclassifying one position and abolishing one position (1.00 FTE).

Intellectual and Developmental Disabilities

Budget adjustments made by the Subcommittee for the Intellectual and Developmental Disabilities (IDD) program reflect an increase of \$3.2 million General Fund, an increase of \$111,296 Other Funds expenditure limitation, a decrease of \$12.2 million Federal Funds expenditure limitation, and a net increase of 11 positions (7.70 FTE). Total funds of \$4.6 million cover the program's statewide salary adjustment.

The Subcommittee acknowledged the program's revised plan toward meeting a generic \$12 million General Fund reduction approved in the 2017-19 legislatively adopted budget. Instead of making eligibility or other program changes to meet the target, the agency will manage the reduction with management actions. These actions are spending \$1.3 million less on housing maintenance contracts and rent subsidies, based on an updated assessment of needs; reducing ability to respond to cost per case by volatility by \$6.0 million, based on recent cost per case actuals; and assuming approximately \$6.0 million in enhanced federal match for system work, pending federal approval. While these changes do not address long term budget sustainability, they do allow the agency to continue its work with stakeholders on IDD program changes that can help bend the cost curve. There is also some risk that these assumptions, particularly around cost per case, may not hold and possibly require legislative budget action before the end of the biennium.

The rebalance actions approved by the Subcommittee reflect decreases in both case management enrollment and services' caseloads from the previous forecast, at 3.2% lower overall or 1,527 fewer clients over the biennium. However, individuals are expected to be served in higher cost settings (group homes), which is a cost driver. The net projected budget effect is a decrease of \$9.2 million General Fund (\$31.6 million total funds). This helps offset FMAP General Fund impacts; for IDD the rate change shifts \$6.3 million in costs from federal to state funding.

The approved plan also uses \$0.7 million General Fund (\$1.4 million total funds) in savings to pay for an error made in building the 2017-19 budget. Workload model positions (case managers) supporting children with intensive medical and/or behavioral needs were overlooked; these caseloads have collectively grown by more than 20% over the last two years. A total of 10 positions (6.70 FTE) are funded.

HB 5201 Å 48 of 62 _____ Agency Request ___X__ Governor's _____ Legislatively Adopted Budget Page 108 The IDD budget is also affected by collective bargaining for non-state workers. The Subcommittee approved \$1,165,140 General Fund from the \$10 million special purpose appropriation made to the Emergency Board for non-state employees to cover higher adult foster care rates. Based on negotiations, rates will increase by 2.0% on July 1, 2018. To cover a \$0.15 per hour wage increase for personal support workers, effective April 1, 2018, the Subcommittee approved \$1,902,412 from the same special purpose appropriation. Collectively, these non-state worker costs will be matched with just over \$6.9 million Federal Funds.

The approved budget changes include technical adjustments and transfers increasing the IDD budget by \$0.8 million total funds and transferring in one position (1.00 FTE) from APD.

Central Services

For this program, the Subcommittee approved a budget increase of \$294,639 total funds and one position (1.00 FTE). The changes tie to a rebalance action transferring in a human resources position from OHA (1.00 FTE); this is a companion action to the lift and place transfer of OHP eligibility between the two agencies. Technical adjustments and transfers account for a net decrease of \$0.2 million total funds. Five compliance specialist positions are also reclassified in the agency's plan. An additional \$255,557 total funds for the statewide salary adjustment is also part of the overall increase.

Shared Services

The budget approved by the Subcommittee for Shared Services is a net increase of \$14.9 million Other Funds expenditure limitation and 45 positions (44.80 FTE) over the legislatively adopted budget. Adjustments include the net transfer in of 11 positions (11.00 FTE) from various programs, including positions from Child Welfare noted previously. Other changes are due to position realignment between agency programs (in both DHS and OHA) and Shared Services after new positions are approved in the budget; sometime programs request and carry the budget for shared components directly during budget build. For the statewide salary adjustment, \$3.5 million Other Funds expenditure limitation is added.

Other position actions move one position (1.00 FTE) in from OHA due to the OHP processing center transition. The approved rebalance plan also includes several actions to clean-up positions: reclassifications upward and downward; abolishing and establishing positions; and bringing parttime positions to full-time. These changes will allow DHS to alleviate several double fills and make positions more consistent with how they are really being used. Effective April 1, 2018, a procurement position is transferred to the Department of Administrative Services (DAS), which reduces the budget by \$152,247 Other Funds and one position (0.63 FTE). The position supports the consolidation of certain information technology contracting work at DAS.

In response to a DHS request from January 2018, the Subcommittee approved the use of General Fund savings from rebalance to support adding positions to the Background Check Unit (BCU), which is part of Shared Services. The corresponding budget increase for the program is

HB 5201 A 49 of 62 _____ Agency Request ___X__ Governor's _____ Legislatively Adopted Budget Page 109

\$6,644,952 Other Funds expenditure limitation and 33 positions (24.75 FTE). With these positions in place, BCU expects to see the processing backlog drop down to 2 weeks by December 2018; currently many checks take more than 8 weeks and sometimes 10 weeks or longer.

Just over half of the projected cost is for positions or position-related expenditures, with the bulk of the remainder going to cover fingerprint processing fees charged by the Department of State Police and the Federal Bureau of Investigation. Currently BCU does not recover any costs from individuals or entities undergoing background checks; costs are covered by the applicable DHS and OHA programs. Subject individuals include agency employees, home care workers, personal support workers, child care providers, child caring agencies, child welfare providers, direct support professionals, residential care facilities, nursing facilities, and adult foster homes. About 80% of the work is related to DHS programs.

State Assessments and Enterprise-wide Costs

The budget approved for this program by the Subcommittee reflect net increases of \$15.5 million General Fund, \$228,063 Other Funds expenditure limitation, and \$15.1 million Federal Funds expenditure limitation. Drivers include an increase of \$3.4 million General Fund (\$10.3 million total funds) due to the OHP processing center move; these funds are transferred from OHA and cover rent, utilities, telecommunications, information technology, and other centralized costs associated with these positions. The approved rebalance contains a shift of \$0.6 million total funds from OHA to DHS to transfer rent, utilities, and janitorial costs for part of a Salem building (Cherry City Business Center). OHA has vacated the space and DHS, which already occupies part of the building, needs more square footage.

To support the additional BCU resources, the Subcommittee added \$4,281,343 General Fund, \$161,472 Other Funds expenditure limitation, and \$2,202,137 Federal Funds expenditure limitation; these adjustments allow the shared services funding line to cover the costs of the 33 positions (24.75 FTE) added to the unit.

Technical adjustments and transfers account for an increase of \$5.0 million General Fund (\$8.9 million total funds), primarily to align the assessment budget with policy package changes in program budget structures. Changes tied to position transfers affecting Shared Services are also included. Funding for the statewide salary adjustment is also included, at \$4.6 million totals funds; this primarily covers increased costs tied to collective bargaining for Shared Services positions.

Long Term Care Ombudsman

Budget adjustments for this agency include a technical action shifting \$28,639 General Fund between programs; the statewide inflation reduction taken in HB 5006 (2017) was incorrectly calculated, removing too much funding from the Long Care Ombudsman budget structure and not enough from the Oregon Public Guardian (OPG) structure. The change nets to zero agency-wide.

HB 5201 Å 50 of 62 _____Agency Request ___X_ Governor's ____Legislatively Adopted Budget Page 110 The Subcommittee also eliminated a \$200,000 General Fund special purpose appropriation to the Emergency Board for costs associated with the public guardian and conservator program HB 5021 (2017) and directly appropriated the same amount to the agency for the OPG program. The special purpose appropriation was sourced by funding removed from the OPG 2017-19 budget during the legislative process. In January 2018, as directed by a budget note, the agency reported on several steps taken to help manage program spending. These include minimizing legal costs, streamlining banking processes, and maximizing caseload capacity. Since the 2017 legislative session, the program has refocused its work, with an emphasis on developing the volunteer program and working with local entities to provide services. Regarding pro bono services, OPG is also developing a concept that would tap professional fiduciaries to act as volunteer deputies. In turn for helping OPG with cases, fiduciaries would receive training and experience that could also be used to meet professional continuing education requirements.

The \$200,000 General Fund restored to the program will pay for two permanent, full-time Deputy Guardian positions (Program Analyst 2 classification) effective July 1, 2018 (1.00 FTE). The positions will be out-stationed in rural areas of the state, which will overcome barriers to contracting in certain areas, provide maximum support for volunteers, and expand program access. With these resources, OPG should be able to serve a minimum of 40 additional clients and possibly more as the volunteer program evolves.

JUDICIAL BRANCH

Judicial Department

The Subcommittee increased the General Fund appropriation for judicial compensation by \$735,683, for the 2017-19 biennium costs of providing a \$5,000 per year salary increase to all statutory judges, beginning on July 1, 2018. The judicial salary increase is enacted by House Bill 4163, the 2018 session program change bill. The total fiscal impact of the salary increase will be \$1,300,000 General Fund in the current biennium. This cost will be financed from the combination of the General Fund appropriation increase and the carryforward of \$564,317 General Fund from the prior biennium. The cost of the salary increase will rise to approximately \$2,600,000 General Fund beginning with the 2019-21 biennium, when it will be in effect for the full twenty-four months of the biennium.

The Subcommittee increased the General Fund appropriation for operations by \$2,378,568, to avoid employee layoffs, furloughs, court closures, and other significant public service reductions during the second year of the current biennium. The Judicial Department presented a \$5.3 million General Fund request for this purpose to the interim Joint Committee on Ways and Means in January 2018. The combination of the approved General Fund increase, the distribution of General Fund to the Department for employee compensation costs, and the carryforward of General Fund from the prior biennium, will support the expenditure level targeted in the January 2018 request and enable the Department to avoid additional service reductions.

The Subcommittee also acknowledged receipt of a compensation plan change report required under ORS 8.105 (1). The report is posted on the Oregon Legislative Information System website under the Capital Construction Subcommittee March 2, 2018 meeting materials. The

HB 5201 Å 51 of 62 _____ Agency Request ___X_ Governor's _____ Legislatively Adopted Budget Page 111 Department reported that the Chief Justice has approved the same provision in the executive branch compensation plan for management service and unrepresented employees, whereby effective February 1, 2019, salaries are increased 6.95% and responsibility to pay the 6% PERS pick-up switches from the employee to the employee. The changes do not affect judges, and are projected to cost \$854,000 General Fund and \$62,800 Other Funds during the 2017-19 biennium. The costs will be covered within the legislatively approved budget provided in this bill.

Public Defense Services Commission

The Subcommittee increased the General Fund appropriation for professional services by \$1,340,000, to expand the Parent Child Representation Program. This program works to improve the quality of legal representation for parents and children in juvenile dependency and termination of parental rights cases. The program currently operates in three counties. The funding will be used to expand the program to Coos and Lincoln counties, beginning July 1, 2018. The cost of this expansion will double to \$2,680,000 General Fund in the 2019-21 biennium, when it will be in effect for the full twenty-four months of the biennium.

The Subcommittee also approved a one-time General Fund appropriation of \$450,000 to fund an Oregon-specific caseload standards study and an assessment of Oregon public defense services. The Commission will work with the American Bar Association for a study to develop standards for the time attorneys need to adequately represent clients in various case types, and to develop associated workload/caseload standards. The Commission will also work with the Sixth Amendment Center to assess the status of public defense services in the state.

The Subcommittee also approved an adjustment to the calculation of the 2019-21 biennium current service level for professional services. The Commission is instructed to add \$4.2 million General Fund to the current service level as otherwise historically calculated. This adjustment is intended to address concerns about contract rate amounts paid to trial-level public defense contract and hourly-paid providers. The amount is calculated to equal the cost of providing a 2% increase in rates for the full twenty-four months of the 2019-21 biennium, however, it is understood that the Commission may choose to allocate the funds in another manner to best address concerns about provider pay.

LEGISLATIVE BRANCH

The Subcommittee approved a net-zero General Fund rebalance. The adjustments include reductions to agency budgets to account for higher than anticipated reversions from the 2015-17 biennium, appropriately split reversions between Legislative Administration Committee (LAC) and the Legislative Policy and Research Office as those budgets became newly separated agency budgets beginning this biennium, and to accommodate LAC projects including closed captioning, online training, and additional ADA and diversity needs, including one additional position (0.50 FTE) dedicated to such work. In addition to projects funded through rebalance described above, \$700,000 General Fund is provided to LAC for workplace improvements for the Legislative Branch. The Subcommittee approved increasing Other Funds expenditure limitation by \$151,550 for costs of issuance on Article XI-Q general obligation bonds authorized in SB 5702 for the Capitol Accessibility,

HB 5201 A

52 of 62

____ Agency Request

__X__ Governor's

___ Legislatively Adopted

Maintenance, and Safety project. Costs of issuance will be paid with bond proceeds. Bonds are scheduled to be sold in spring 2019, so no additional debt service is due in the 2017-19 biennium. An adjustment to debt service is also included, which results in a General Fund reduction of \$48,618 and an increase in Other Funds expenditure limitation of \$48,619. An increase of \$250,000 Other Funds expenditure limitation is included for the Legislative Counsel Committee for ongoing staffing and office needs.

NATURAL RESOURCES

Department of Agriculture

The Subcommittee increased, on a one-time basis, constitutionally dedicated Lottery Funds expenditure limitation by \$846,821 and authorized 13 limited duration positions (5.37 FTE) for additional costs related to Japanese beetle eradication efforts. During the 2016 invasive pests trapping season, the Oregon Department of Agriculture (ODA) trapped a record number of Japanese beetles in the Cedar Mill and Bethany neighborhoods in NW Portland. Early in the 2017 legislative session, ODA received \$801,380 constitutionally dedicated Lottery Funds for the 2015-17 biennium to begin a five-year eradication effort. An additional \$1,113,115 in constitutionally dedicated Lottery Funds was included in the ODA budget for 2017-19 for continuing eradication costs. During the 2017 eradication project, even more beetles were trapped in this area and were found in areas surrounding the initial treatment area, as well as in traps at the Portland airport, Swan Island, and Douglas County. The increase in areas needing treatment, coupled with higher than anticipated costs to maintain the quarantine and dispose of green waste in the existing treatment area, will require additional resources beyond what was approved in the 2017-19 adopted budget for ODA. In addition, the Lottery Funds allocation for the Department was increased by \$1,359,653 to pay for any additional eradication efforts as needed. The Department would need to request an increase in expenditure limitation from either the Emergency Board or the Legislature to spend this additional Lottery Funds allocation.

A technical adjustment was also approved that reduced the Certifications Program Other Funds expenditure limitation by \$16,836 and 0.10 FTE to correct an error in the position count that occurred when a position budgeted in two programs was eliminated.

Department of Environmental Quality

The Subcommittee approved a one-time increase of \$1,917,084 General Fund, \$2,965,300 Other Funds expenditure limitation, and the addition of months to six existing limited duration positions (3,38 FTE) to continue planning and begin development of an environmental data management system (EDMS). The Other Funds represent the portion of the proceeds from the sale of \$5 million Article XI-Q bonds that will be spent in the 2017-19 biennium and includes \$70,000 for the cost of issuing the bonds. This funding is to be used to implement the foundational build of a customized off-the-shelf software solution that will replace multiple outdated and disparate information technology systems currently in use at the Department of Environmental Quality (DEQ). The EDMS project will improve regulatory processes, provide a common platform to receive and share environmental information, and support e-commerce and web-based interactions. Of the total General Fund appropriated,

HB 5201 A

53 of 62

____ Agency Request

__X__ Governor's

___ Legislatively Adopted

\$833,867 will pay the debt service on the \$5 million in 2017-19 as the bonds are scheduled to be sold May 2018. The remaining \$1,083,217 General Fund will be used to update and complete foundational documents required to complete Stage Gate 3 endorsement, prepare the Request for Proposal, and pay a Quality Assurance contract. Early estimates indicate the EDMS project will cost \$18 million when completed.

The Subcommittee approved an Other Funds expenditure limitation increase of \$17,834,248 to implement a new electric vehicle rebate program, with the understanding that the Department of Administrative Services (DAS) will unschedule the limitation until sufficient revenues are received. HB 2017 (2017) included a privilege tax of 0.5% on the sale of vehicles beginning January 1, 2018. Monies raised by this tax will be deposited in the Zero-emissions Incentive Fund to be used for rebates on the purchase or lease of electric vehicles to encourage increased utilization of these vehicles. The bill tasked DEQ with establishing and operating the electric vehicle rebate program. At the time the bill passed, no expenditure limitation was provided for the actual rebate payments. The use of this privilege tax for rebates had been challenged in court, therefore DAS is directed to unschedule the increase until these legal challenges are resolved.

A technical adjustment was approved that increased Federal Funds expenditure limitation by \$342,092 and decreased Other Funds expenditure limitation by \$272,092 to accommodate the transfer of administration of a federal grant from the Oregon Health Authority (OHA) to DEQ. OHA had been receiving an on-going federal grant for coastal water monitoring and passing most of the grant funding on to DEQ to do the actual water quality monitoring work. In 2017, both agencies agreed that DEQ should take over the administration of the grant. The 2017-19 OHA budget was adjusted to reflect this change, but the DEQ adjustment was not included in its budget.

The Subcommittee also approved a \$1 million General Fund increase and the addition of 4 positions (2.32 FTE) in the Air Quality program. This funding is to be used to address backlogs in air quality permitting, with emphasis on processing permit renewals. Of the amount approved, \$343,092 is for process improvement activities and is being added on a one-time basis. This funding will not be used to support Title V permitting work because the federal Clean Air Act requires that all Title V permitting work be supported through fees paid by regulated entities. As such, the Department will need to seek authorization to increase fees for the Title V program during the 2019 Legislative session to ensure Title V related permitting operations are sufficiently staffed.

A \$165,892 Other Funds expenditure limitation increase was approved for the Air Quality program to support two positions (1.08 FTE) using existing fund balance revenue from current Greenhouse Gas Reporting (GHG) fees. These positions will work on expanding the Department's existing GHG program to include collection of product output data, as well as, provide quality assurance of currently submitted emissions data.

Department of Fish and Wildlife

The Subcommittee approved a one-time General Fund appropriation increase of \$350,000 for the Fish Division to operate the Leaburg Fish Hatchery located on the McKenzie River for the second year of the 2017-19 biennium. On July 1, 2018, the U.S. Army Corps of Engineers (Corps) will no longer pay for the Oregon Department of Fish and Wildlife (ODFW) to operate and maintain the hatchery, which it had done since

HB 5201 Å 54 of 62 _____ Agency Request ___X_ Governor's _____ Legislatively Adopted Budget Page 114

the facility was constructed in 1953 to mitigate for lost trout habitat caused by construction of federal dams in the Willamette Valley. The Corps will now instead contract with a private entity to purchase trout and will continue to pay ODFW to produce steelhead at another ODFW facility. ODFW plans to continue to produce trout at the facility, which would boost the pounds of trout released in the Willamette Valley by 20% and increase Chinook releases by 6%.

In addition, a one-time \$50,000 General Fund increase was approved for culling of elk herds on the Cold Springs National Wildlife Refuge, which is located just outside Hermiston. The elk forage outside the Wildlife Area and damage commercial agriculture operations on land adjacent to Cold Springs. The funding would be used to pay for the time of existing ODFW staff to work on this project, as well as for a contract with the U.S. Department of Agriculture, Wildlife Services for removing the elk that move onto adjacent farms to feed. The elk meat resulting from the culling of the elk herd will be donated to the local food bank.

Department of Forestry

A one-time increase of \$26,194,224 General Fund to the Department of Forestry, Fire Protection Division was approved for the payment of emergency firefighting costs associated with the 2017 forest fire season. This amount is dedicated to the following specific uses:

- Unbudgeted emergency fire costs (\$22,722,123)
- Fire protection district deductibles (\$915,600)
- Oregon State Treasury loan interest (\$63,561)
- Severity resources (\$2,492,940)

Of the total increase, \$2.0 million is offset by a reduction of the same amount in the special purpose appropriation to the Emergency Board that had been established for this purpose. In addition, Other Funds expenditure limitation is increased one-time only by \$22,743,921, which includes \$10,130,317 for unbudgeted emergency fire costs, \$4,101,866 for reimbursed costs of emergency fire costs from other agencies including the Federal Emergency Management Agency, \$7.0 million for the payment of pass-through reimbursements to other agencies from federal sources, and \$1,511,738 for fire protection district deductibles.

The Subcommittee approved an increase in the General Fund appropriation made to the Department of Forestry in the amount of \$500,000 and a decrease in Other Funds expenditure limitation of \$500,000 to reverse a reduction in General Fund subsidy for fire patrol assessments on low-productivity, east-side forest lands that was included in SB 5519 (2017), the agency's budget bill.

A reservation in the Emergency Fund was made to fund Sudden Oak Death eradication work by the Oregon Department of Forestry as detailed in the Emergency Board section above.

HB 5201 Å 55 of 62 _____Agency Request ___X__Governor's ____Legislatively Adopted Budget Page 115

Department of Land Conservation and Development

A one-time increase of \$300,000 General Fund for the Department of Land Conservation and Development's local government grants program was approved for the provisioning of technical assistance grants to eastern Oregon counties for conducting economic opportunity analyses.

Parks and Recreation Department

The Subcommittee approved a \$200,000 increase in Other Funds expenditure limitation for the Oregon Parks and Recreation Department (OPRD) for expenses associated with Sudden Oak Death mitigation work on State Parks properties within the Cape Sebastian State Scenic Corridor. OPRD estimates that the eradication project will be completed by the end of February 2018. Funding for the treatment will come from the Park Stewardship account which receives a portion of fees charged by the agency and is dedicated for the management of natural resources, hazard trees, landscape, and the ocean shore.

An increase of \$20,000 Lottery Funds expenditure limitation was approved for the purpose of making grants to repair recreational trails damaged due to the Chetco Bar fire during the 2017 fire season.

Department of State Lands

An increase in Federal Funds expenditure limitation in the amount of \$155,734 for the Department of State Lands (DSL) was approved for the expenditure of Wetland Program grant funds from the U.S. Environmental Protection Agency (EPA). Of the total, \$121,734 supports five individual initiatives identified in the updated Oregon Wetland Program Plan and will be used in conjunction with an intergovernmental agreement with Oregon State University, Institute for Natural Resources. Additionally, DSL was awarded a supplemental Wetland Program Development Grant (WPDG) that is in addition to the 2015 grant it received from the EPA. The funding award of \$25,000 allows DSL to contract with a third party to complete wetland functional assessments on existing wetland mitigation bank sites prior to the implementation of the Aquatic Resources Mitigation Program initiative in 2018. The reestablishment of expenditure limitation for residual Federal Funds totaling \$9,000 that were not expended in the prior biennium from the original 2015 EPA WPDG is also included in the total additional Federal Funds expenditure limitation for these grants.

A one-time expenditure limitation increase of \$7,244,215 Other Funds is included for cleanup efforts at the Goble, Oregon site on the Columbia River. The funding is for the costs of site security, inventory, and disposal of solid waste and hazardous material, asbestos inventory and abatement, and dewatering and disposal of vessels and structures due to default by the former lessee of the site. DSL is continuing to avail itself of all legal means to recover the costs of the cleanup from the former lessee or the lessee's insurance carrier.

HB 5201 A

56 of 62

_____ Agency Request

__X__ Governor's

Legislatively Adopted

A one-time technical adjustment of \$235,081 Other Funds expenditure limitation is included in the measure to carry forward 2015-17 biennium unexpended grant funding from the University of Michigan for the South Slough National Estuarine Research Reserve. Normally, this limitation would have been reestablished in the agency's budget bill, but the actual unexpended amount was not known at the time of the bill's passage.

The Subcommittee approved an increase in Other Funds expenditure limitation of \$410,102 and authorized the establishment of a limitedduration project manager position (0.67 FTE), the establishment of a permanent, full-time network architect position (0.67 FTE), and the upward reclassification of an existing information systems supervisor position to continue planning for the replacement of the aging Land Administration System (LAS) through the end of the current biennium and ongoing management of the agency's information technology systems.

Water Resources Department

Technical adjustments to the Other Funds and Federal Funds expenditure limitations of the Water Resources Department are included in the measure to rebalance budgeted expenditure authority between programs at the agency. This action results in no net change to the overall expenditure limitation of the agency.

The Subcommittee approved a one-time increase in the expenditure limitation for the Water Resources Department of \$5,269,633 Other Funds for the expenditure of Lottery Revenue bond proceeds for distribution to the City of Carlton to replace the city's finished water supply line in the amount of \$5.15 million and for the payment of bond issuance costs of \$119,633.

Oregon Watershed Enhancement Board

The Subcommittee increased the Measure 76 Lottery Funds expenditure limitation for the Oregon Watershed Enhancement Board (OWEB) grants program by \$5,000,000 to reflect increases in forecasted Lottery revenues constitutionally dedicated to the Parks and Natural Resources Fund, for local grant expenditures.

PUBLIC SAFETY

Department of Corrections

The Subcommittee approved a net-zero technical adjustment to move a total of thirteen positions between program units to align reporting relationships, advance organizational initiatives, and properly assign oversight functions within the agency.

The Subcommittee provided the following direction to the Department of Corrections:

Budget Note:

HB 5201 Å

57 of 62

____ Agency Request

__X__ Governor's

____ Legislatively Adopted

As of January 25, 2018, the Department of Corrections had 297 inmates in custody over the age of 70. Elderly inmates are housed throughout the state, depending on the location of infirmary and hospice beds, single-story and single-bunk cells and dormitories, and proximity to health care facilities.

The Department of Corrections is directed to evaluate the feasibility of using the Oregon State Penitentiary - Minimum as a dedicated facility for housing male prison inmates over the age of seventy-five. The Department should evaluate the suitability of using OSPM to house elderly inmates and identify any and all facility modifications that would be required to safely house a population that has an above average incidence of mobility limitations and serious health conditions. The suitability evaluation should include a detailed cost analysis and an estimated construction timeframe for those modifications to the existing facility necessary to provide an adequate number of infirmary and hospice beds for this population, as well as any security upgrades, infirmary improvements, medical equipment purchases, and accessibility modifications. The Department is directed to report to the Legislature by February 2019 on the cost and timeframe for remodeling and equipping OSPM, and on the estimated cost of operating the facility, including any extraordinary costs for medical staff, transportation, and other reasonably necessary resources for housing an elderly inmate population.

Criminal Justice Commission

The Subcommittee increased the Criminal Justice Commission's Federal Funds expenditure limitation by \$1,045,940 for two grants awards received in larger amounts than anticipated in the 2017-19 legislatively adopted budget. The awards supplement an existing program supporting Local Public Safety Coordinating Councils in rural Oregon counties and the state's Statistical Analysis Center program.

The Criminal Justice Commission's Other Funds expenditure limitation was increased by \$450,000 for implementation of a new case management system for Oregon's specialty courts. Revenues supporting the expenditure limitation are from asset forfeitures, statutorily dedicated to specialty courts.

Oregon Department of Justice

The Subcommittee approved an increase of \$53,241 Other Funds, \$159,723 Federal Funds, and 0.25 full-time equivalent for the Civil Enforcement Division's Medicaid Fraud Unit. The Unit is projecting a personal services budget shortfall and requested a temporary funding increase. The Subcommittee recommended a permanent resolution of the underlying budget issues with the upward reclassification of two Assistant Attorney General positions to Senior Assistant Attorney General, an upward reclassification of a Principal Executive Manager C to a D (Chief Investigator), and adding 0.25 FTE to an existing Legal Secretary position budgeted at 0.75 FTE.

The Subcommittee approved \$2.8 million Other Funds expenditure limitation for the Child Support Enforcement Automated System (CSEAS), which is to be financed with Article XI-Q bonds authorized in SB 5702. The Subcommittee also approved \$5.4 million Federal Funds expenditure limitation and an increase of 0.25 full-time equivalent. These are one-time costs. Other Funds expenditure limitation of \$56,463 was also added

HB 5201 Å 58 of 62 _____Agency Request ___X_ Governor's _____Legislatively Adopted Budget Page 118

for the cost of issuance of the bonds. The Subcommittee reduced General Fund Debt Service by \$23,047 to account for a delayed issuance in previously authorized bonding authority. The 2017-19 Article XI-Q bond authority for the project totals \$19.4 million, including \$19,026,170 for project costs and \$373,830 costs of issuance. General Fund Debt Service totals \$12.5 million.

Since 2010, the Oregon Department of Justice's Division of Child Support has been working on a multi-biennia plan to replace its current COBOL-based mainframe child support case management and financial system with a transfer or hybrid solution with custom development that will use some existing software from three states. CSEAS is expected to be completed by 2021 with an implementation cost estimated at \$137.3 million. Federal Funds will provide 66% of eligible program costs under Title IV-D of the federal Social Security Act for both development and ongoing operations and maintenance costs.

The project is within scope, on schedule, and within budget. The primary purpose of the additional bond authority is to safeguard the progress of the project should there be a major issue during User Acceptance Testing (UAT). UAT started in February of 2018 and continues through May of 2018. If by September 30, 2018 any of the additional bonding authority provided for UAT is unneeded, the unused portion is to be released for other statewide purposes. The project does, however, require the immediate expenditure of \$120,738 Other Funds and \$234,374 Federal Funds for contract change orders. The Department of Administrative Services is directed to unschedule \$2,637,799 Other Funds and \$5,164,513 Federal Funds, which may be rescheduled upon the approval of the Legislative Fiscal Office, but only if unanticipated UAT issues arise.

The bill includes an increase of \$185,916 General Fund and the establishment of one permanent full-time Assistant Attorney General (0.63 FTE) in the Criminal Justice Division for the prosecution of election fraud violations under ORS 260.345, which have increased over the course of the last several biennia. The 2019-21 cost totals \$293,381 General Fund.

The Subcommittee approved an increase of \$1.3 million Other Funds expenditure limitation and the establishment of four limited duration positions (2.68 FTE) in the General Counsel Division as one-time costs. The position cost is \$1 million and includes: one Assistant Attorney General position for Health and Human Services; one Assistant Attorney General position for Tax and Finance; one Assistant Attorney General position for Business Transactions; and one Senior Assistant Attorney General position for Government Services. The Division is experiencing higher caseload work related to: procurement, bonding, expended lottery offerings, litigation agreement implementation, legal sufficiency reviews, and agency administrative rules development. An additional \$258,252 was approved for administratively-authorized limited duration position costs that the agency incurred pending the approval of this request. The revenue to support this request will come from billings to state agencies, which will total \$1.9 million (\$574,288 above the limitation request to account for agency overhead costs).

Two technical adjustments were approved to the Civil Enforcement Division's General Fund appropriation. HB 5015 (2017) eliminated a \$3.2 million General Fund appropriation for enforcement of the Master Tobacco Settlement Agreement (MTSA) as the Department no longer requires the General Fund for defending the state's enforcement actions to the arbitration panel. A portion of the reduction included \$127,059

HB 5201 Å 59 of 62 _____ Agency Request ___X__ Governor's _____ Legislatively Adopted Budget Page 119

General Fund for standard inflation; however, HB 5006 (2017), as part of a statewide adjustment, also included a reduction of \$127,059 for inflation. The Subcommittee's action restores the inflation reduction to provide funding for civil rights enforcement.

The Subcommittee also approved a technical adjustment to transfer \$25,646 General Fund from the Appellate Division to the Civil Enforcement Division to correct for an Oregon Law reference error in HB 5006 (2017).

A technical adjustment to the Child Support Enforcement Automated System (CSEAS) information technology project was approved. The adjustment increases months on six existing positions by 3.17 FTE. This adjustment is self-financed by reducing budgeted services and supplies by \$708,017 and increasing personal services by a corresponding amount. This adjustment aligns budgeted indirect charges for the program with agency practice.

Oregon Military Department

The Subcommittee approved a one-time General Fund appropriation of \$260,724 to cover expenses incurred by the Oregon Military Department for services provided by the Oregon National Guard during and after the total solar eclipse on August 21^t, 2017.

The Other Funds expenditure limitation for the Community Support program was increased, on a one-time basis, by \$5,442,829 to reimburse wildland firefighting expenses incurred by the Oregon Military Department during the 2017 fire season.

The Subcommittee increased the agency's Federal Funds expenditure limitation by \$16,421,308 for lead dust abatement projects at eight armories located throughout Oregon.

Pending federal approval of the agency's proposed indirect cost allocation plan, the Subcommittee recommended \$1,590,544 General Fund be added to the Office of Emergency Management to cover 2017-19 administrative expenses that can no longer be charged to federal grants. The Subcommittee also approved the following budget note:

Budget Note:

The Oregon Military Department - Office of Emergency Management (OEM) is directed to assess and update OEM's processes, policies, and practices for internal control over grants management, separate from and in addition to any external financial or programmatic audits currently underway. The updated practices should align to the Internal Control-Integrated Framework as updated in 2013 by the Committee of Sponsoring Organizations of the Treadway Commission (COSO). The Military Department is to undertake immediate action to correct any identified deficiencies.

HB 5201 A

____ Agency Request

X Governor's

____ Legislatively Adopted

The Military Department is directed to submit a quarterly progress report to the Legislature at each meeting of the Emergency Board in 2018. The Military Department is directed to provide a final written report on the assessment and corresponding updated processes, policies, and procedures to the Joint Committee on Ways and Means during the 2019 legislative session, prior to consideration of the agency's budget for 2019-21.

Department of Public Safety Standards and Training

The Other Funds expenditure limitation for the Operations program was increased, on a one-time basis, by \$623,260 to reimburse the Department of Public Safety Standards and Training for expenses incurred for training and certifying Oregon National Guard members as wildland firefighters during the 2017 fire season.

The Subcommittee increased the Department of Public Safety Standards and Training's Other Funds expenditure limitation by \$400,000 to continue and expand mental health and crisis intervention training for first responders with funding from the Oregon Health Authority.

The Subcommittee increased the agency's Other Funds expenditure limitation by \$3,657,838, and authorized seven permanent positions (4.06 FTE) and six limited duration positions (3.48 FTE) to add five basic police classes and one basic corrections class to the agency's training calendar to meet demand during the 2017-19 biennium.

Department of State Police

The Subcommittee increased the agency's Other Funds expenditure limitation by \$12,770,000 for federally reimbursable expenses incurred during mobilizations coordinated by the State Fire Marshal during the 2017 fire season in Oregon. Additionally, the agency's General Fund appropriation was increased by \$3,255,945 to cover the portion of the Patrol Division's and State Fire Marshal's 2017 fire season expenses that are not eligible for federal reimbursement.

The Department of State Police is undertaking a significant rebalance of its resources between program units to better support the Patrol Division and to minimize the practice of holding trooper positions vacant. The Subcommittee approved \$2,975,558 General Fund and 25 positions (25.00 FTE) to resolve double-filled support positions. This action requires the agency to reduce its 2017-19 appropriation for services and supplies and capital outlay to fund \$1,737,202 of the total cost of these positions, which is \$4,712,760. It is the intention of the Legislature that the agency's services and supplies and capital outlay budgets be restored to current service levels for the 2019-21 budget.

The Subcommittee also approved a net-zero budget action to re-classify 49 positions per classification studies completed by the Department of Administrative Services, Chief Human Resources Office. Three studies reclassified five Automotive Technician 1 positions to Automotive Technician 2s, three Office Specialist 1 positions to Office Specialist 2s, fourteen Administrative Specialist 1 positions to Administrative Specialist 2s, twenty-five Office Specialist 2 positions to Administrative Specialist 1s, and two Office Coordinator positions to Administrative Specialist 1s,

HB 5201 A 61 of 62 _____ Agency Request __X_ Governor's _____ Legislatively Adopted Budget Page 121

Once implemented, these position actions and increased General Fund support will allow the agency to begin to fill trooper positions, with a recruit school class of fourteen troopers anticipated for October 2018, and an additional class of twenty troopers in January 2019.

TRANSPORTATION

Department of Aviation

Other Funds expenditure limitation for the Department of Aviation is increased by \$950,000 on a one-time basis to provide oversight and funding for three unmanned aircraft system test ranges in the state.

Department of Transportation

Other Funds expenditure limitation for the Oregon Department of Transportation (ODOT) is increased by \$117,530,107 to fund implementation of the Transportation Package of 2017 (HB 2017), and includes 179 positions (77.63 FTE).

Other Funds expenditure limitation for ODOT is increased by \$10,000 to implement SB 375 (2017) related to the posting of informational materials about human trafficking at roadside rest areas. This is a one-time adjustment supported by the Transportation Operating Fund.

The Other Funds expenditure limitation for the Local Government Program includes funds for highway safety improvements near the Kenton Line to aid enhanced safety related to trains, pedestrians, and vehicles.

HB 5201 Å

_____ Agency Request

__X__ Governor's

_____ Legislatively Adopted

Legislative Counsel Committee

Agency Summary

The Legislative Counsel Committee was established as a joint committee of the Legislative Assembly in 1953. The committee serves as the governing body of the Office of the Legislative Counsel and establishes policies and provides legislative oversight of the office. The committee selects its full-time executive officer, the Legislative Counsel, who serves as principal legal counsel to the Legislative Assembly. The Legislative Counsel employs other attorneys and publications and administrative staff to carry out the mission of the office.

There are three principal programs -- a General Program, an ORS Publications Program and a Legislative Publications Program:

The <u>General Program</u> consists of drafting measures and amendments for legislators, legislative committees and state agencies, conducting research and writing opinions for legislators and legislative committees, providing general counsel services and informal legal advice, and reviewing administrative rules.

The <u>ORS Publications Program</u> covers the editing, preparing, printing, selling and distributing of the <u>Oregon Revised Statutes</u>, including Annotations and Index; <u>Criminal Code of Oregon</u>; <u>Family Laws of Oregon</u>; <u>Landlord and Tenant Laws of Oregon</u>; and <u>Labor</u>, <u>Employment and Workers</u>' <u>Compensation Laws of Oregon</u>. All proceeds from sales of ORS materials are deposited in the ORS Revolving Account and continuously appropriated for publication and distribution. (ORS 171.275-171.325)

The <u>Legislative Publications Program</u> covers the publication and distribution of the hardbound and constitutionally mandated <u>Oregon Laws</u> (ORS 171.236-171.270), which serves as the permanent official record of the legislative enactments.

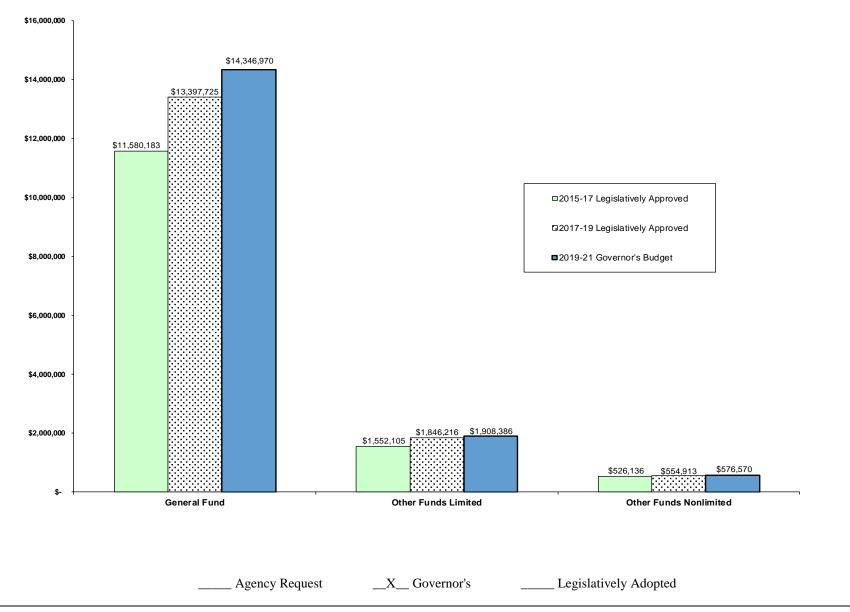
____Agency Request ____X

__X__ Governor's

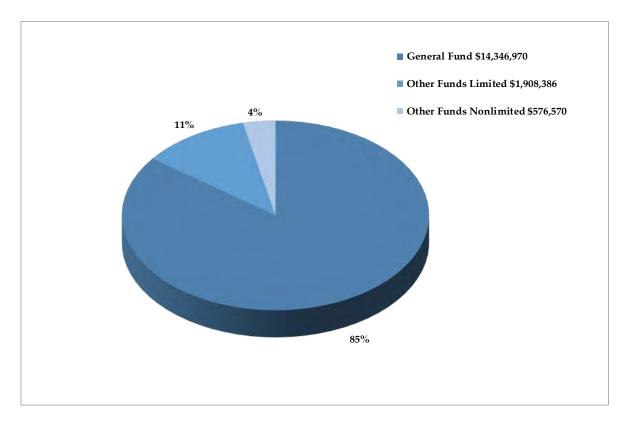
____ Legislatively Adopted

Budget Summary Graphics

Comparison of prior legislative budgets with the 2019-21 Governor's Budget:



2019-21 Governor's Budget allocated by fund type:



Mission Statement & Statutory Authority

Overseen by the Legislative Counsel Committee, the Office of the Legislative Counsel provides legal and publication services to the Legislative Assembly and its members and other agencies of state government. The office drafts measures and amendments for legislators, legislative committees and state agencies; provides legal advice to legislators and legislative committees; reviews state agency rules for legal sufficiency; prepares indexes and tables for legislative publications; edits, publishes, sells and distributes the Oregon Revised Statutes, the official bound session laws and other print and electronic publications. Statutory authority for the Legislative Counsel Committee is found in ORS chapter 173.

For over 65 years, the Office of the Legislative Counsel remains committed to providing the highest quality legal services to the Legislative Assembly and upholding the traditions of bringing all Oregonians reliable, timely and affordable updates to the state's official statutes.

Agency Request _____X_ Governor's _____ Legislatively Adopted

ively Adopted

2019-21 Short-Term Plan

To continue to provide the highest quality legal and publication services to the Legislative Assembly.

Factors that aid and hinder achievement of those desired results:

<u>Ongoing</u>

- The budget is primarily driven by personal services costs. In the 2019-21 Governor's Budget for the general program, personal services costs constitute 87% of general funds needed to continue all current levels of activity. As employees continue to develop skills and remain qualified for annual salary increases, the costs to maintain services increase. Additionally, as health care costs and PERS system costs increase, the budget is driven upward.
- Demand for increased knowledge, skills and availability of staff to respond to increasingly complex requests. Should the demand for LC staff services continue to grow, additional staff resources will be necessary, putting upward pressure on budget needs.
- Demand on office services has increased due to a variety of circumstances, including but not limited to:
 - complexity of drafting requests;
 - frequency and complexity of opinions and legal advice the office provides;
 - compressed, deadline-driven schedule of legislative sessions;
 - work order turnaround and printing deadlines;
 - pressure to keep the cost of LC publications down while maintaining high quality;
 - increased demands from requesters (members, legislative committees, state agencies and other legislative service agencies);
 - legislative member and member support staff turnover; and
 - increased demand to develop and provide training and information to members, agencies and various interest groups.

During Session

• Hours Worked – The number of hours worked per week for staff increase significantly. While none of the legal or editorial continuing staff are overtime eligible, and this does not directly translate into higher personnel expenses, it is critical that employee compensation levels remain very competitive or LC's ability to retain highly qualified, experienced, and skilled professionals will be compromised. The skills necessary to perform

____ Agency Request

__X__ Governor's

___ Legislatively Adopted

consistently at a very high level, under considerable time pressure and with little supervision are hard to find and take years to develop. A key to continued LC success in carrying out its mission is the ability to maintain skilled and experienced professionals.

Criteria for 2019-21 Budget Development

The Governor's Budget request for 2019-21 continues funding current operations at the current service level. Essential packages were used to adjust the base budget. Detail regarding the essential packages is included in the program narratives.

Issues pertinent to 2019-21 budget development include:

Maintaining Experienced Staff

A major change relates to the loss of experience and expertise of legal staff. The office strives to hire lawyers with significant legal work experience. In our view, however, it takes an additional six years of work at LC before an attorney masters the specialty of legislative lawyering. During this 2019 legislative session, 11 staff members in our office will have had no prior legislative session experience: four Staff Attorneys, four Editors, a Publication Specialist and an Executive Support Specialist. With the addition of these new staff members, the average tenure in Legislative Counsel is currently 9.39 years.

Technology

The office is deeply invested in and heavily reliant on information technology to perform its duties in an accurate, timely and efficient manner. Much of the information technology used by the office is highly customized and automated. The office has a continuing need to upgrade and improve the technology it uses, while effectively leveraging the automation and customization it already uses to at least maintain existing functionalities and efficiencies in an evolving technology environment.

Workload Complexity

Bill drafts and amendments have grown more complex in recent years. The biggest reason for the increased complexity is because of the growing practice of attorneys, interest groups and others attempting to draft mock statutory language and having that comprise all of the materials submitted to Legislative Counsel. While counterintuitive, it takes far longer to prepare a legally adequate bill draft when the request is based on mock statutory language explanation of the problem and the desired solution. In addition, existing laws inevitably become more complicated as exceptions and qualifications are added. Further, Oregon's statutes and federal law continue to become more intertwined. A solid knowledge of Oregon law is only a starting point. Attorneys in the office need to know federal laws and regulations affecting their

____ Agency Request

__X__ Governor's

___ Legislatively Adopted

subject matter areas and are frequently called upon to address the impact of those laws and regulations on Oregon law. The increasing complexity of the workload also affects the office's editors, who need to understand the substance of the bill drafts, amendments and other legal work in order to do their work. Finally, attorneys in the office spend an increasing amount of time researching legal issues and providing legal advice or opinions in response to requests from members and legislative staff.

Actions to Contain Costs and Improve Program Delivery

- Established attorney work groups under which attorneys with loosely related subject area responsibilities meet weekly or bi-weekly for peer monitoring, discussion of topical issues and cross-training.
- Created a secure electronic delivery system to deliver LC work product to legislators and legislative committees electronically.
- Revamped e-Store to improve citizen ability to easily purchase LC publications online.
- Produced and marketed specialty publications targeted to specific interest groups (workers' compensation, landlord and tenant rights, employment law and family law).
- Streamlined process for turning a draft into an introduced measure.
- Developed and streamlined computer processes used to generate legislative publications.
- Developed a peer review process to improve quality of LC drafts.
- Developed an A & R/Conflicts computer program to enable the LC conflicts team to process conflicts checks for committees faster.
- Reorganized legal staff to provide more timely and comprehensive legal services to legislature and members.
- Provided for a secure remote connection to the office computer systems to allow attorneys to telecommute during evenings and weekends.
- Streamlined order processing and accounting procedures while maintaining high integrity of internal fiscal controls.
- Revamped employee performance evaluation process.

Major Budgetary Issues

- Assisting the Legislative Assembly in dealing with complex legal issues and managing the corresponding workload increases.
- Giving requestors (members, legislative committees, state agencies and other legislative service agencies) high quality legal services.
- Providing the citizens of Oregon timely, accurate and economical legislative publications, including online publications.
- Addressing the loss of print publication sales as consumers of legal research services shift from print resources to online resources.
- Improving capacity to provide high quality and timely bill drafts, amendments and other legal work under a new legislative schedule that includes annual sessions and that is more compressed and deadline driven then in past biennia.
- Providing excellent client service to the Legislative Assembly and the Oregon Law Commission.

____ Agency Request

__X__ Governor's

__ Legislatively Adopted

- Retaining staff.
- Establishing an evolutionary path for information technology employed by the office to ensure the technology remains supportable and maximizes office capabilities and efficiencies.

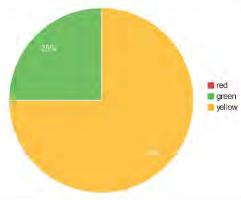
____ Agency Request

__X__ Governor's

____ Legislatively Adopted

Performance Measures

KPINI #	Approved Key Performance Measures (KPMs)
1	Qustomer Service - Percent of customers rating their satisfaction with the agency's customer service as "good" or "excellent": overall, timeliness, accuracy, helpfulness, expertise, information available.
2	Nonpartisanship - Percent of customers rating their satisfaction with the agency's ability to provide services on a fair objective and nonpartisan basis as "good" or "excellent".
3	Confidentiality - Percent of customers rating their satisfaction with the agency's ability to provide confidential services as "good" or "excellent".
4	Quality of Legislative Rublications - Percent of customers rating their satisfaction with the agency's publications as "good" or "excellent".
Proposal	Proposed Key Performance Measures (KPMs)
Delete	Qustomer Service - Percent of customers rating their satisfaction with the agency's customer service as "good" or "excellent": overall, timeliness, accuracy, helpfulness, expertise, information available.
New	Oustomer Service - Percent of customers rating their satisfaction with the agency's customer service as "good" or "excellent": overall, timeliness, accuracy, helpfulness, expertise, information available.
New	Quality of Legal Advice - Percent of customers rating their satisfaction with the agency's quality of legal advice as "good" or "excellent".

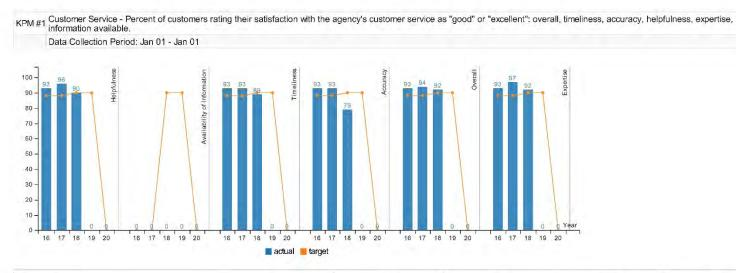


Performance Summary	Green	Yellow	Red
	= Target to -5%	= Target -5% to -15%	= Target > -15%
Summary Stats:	25%	75%	0%

_____ Agency Request

__X__ Governor's

____ Legislatively Adopted



Report Year	2016	2017	2018	2019	2020
Helpfulness					
Actual	93%	96%	90%	No Data	No Data
Target	88%	88%	90%	90%	0%
Availability of Information					
Actual	No Data				
Target	0%	0%	90%	90%	0%
Timeliness					
Actual	93%	93%	89%	No Data	No Data
Target	88%	88%	90%	90%	0%
Accuracy					
Actual	93%	93%	79%	No Data	No Data
Target	88%	88%	90%	90%	0%
Overall					
Actual	93%	94%	92%	No Data	No Data
Target	88%	88%	90%	90%	0%
Expertise					
Actual	93%	97%	92%	No Data	No Data
Target	88%	88%	90%	90%	0%

How Are We Doing

____ Agency Request

__X__ Governor's

____ Legislatively Adopted

LC's goal is to provide premium legal and publication services to the Legislative Assembly. In July 2018, a customer satisfaction survey was conducted to rate the overall service of the agency. The survey was sent to Legislative staff and the lobby. There were 107 respondents who rated the Legislative Counsel section of the survey. The percentage of respondents who rated Customer Service as "Good" or "Excellent" for Timeliness - 89%, Accuracy - 79%; Helpfulness - 90%; Expertise - 92%; Overall Quality of Services - 92%; and Quality of Legal Advice - 92%. Ninety-two percent of respondents answered that the Quality of Services Provided by Legislative Counsel were "Getting Better" or "Staying the Same".

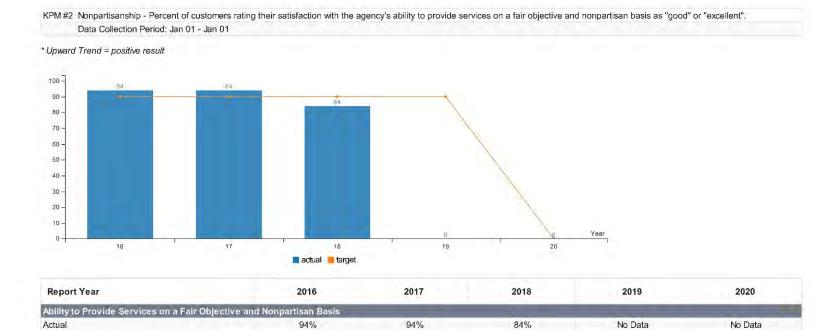
Factors Affecting Results

The Legislative Administrator indicated lobbyists participated in the survey in significantly greater numbers than in years past.

_____ Agency Request

__X__ Governor's

____ Legislatively Adopted



How Are We Doing

Target

The customer satisfaction survey showed 84% of respondents rated their satisfaction with the agency's ability to provide services in a fair, objective and nonpartisan basis as "Good" or "Excellent".

90%

90%

Factors Affecting Results

The Legislative Administrator indicated lobbyists participated in the survey in significantly greater numbers than in years past.

90%

____ Agency Request

__X__ Governor's

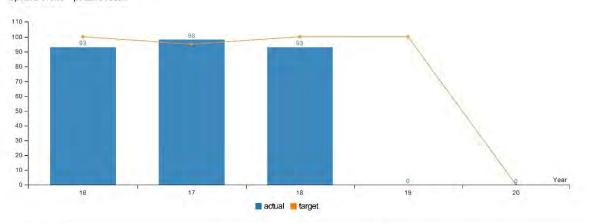
___ Legislatively Adopted

90%

0%

KPM #3 Confidentiality - Percent of customers rating their satisfaction with the agency's ability to provide confidential services as "good" or "excellent". Data Collection Period: Jan 01 - Jan 01

* Upward Trend = positive result



Report Year	2016	2017	2018	2019	2020
Ability to Provide Confidential Servi	ces				
Actual	93%	98%	93%	No Data	No Data
Target	100%	95%	100%	100%	0%

How Are We Doing

LC's goal is to cultivate strong working relationships with our customers to ensure that all requests for legal services are handled in a confidential manner. Ninety-three percent of respondents responded "Good" or "Excellent" when rating Legislative Counsel's success in maintaining confidentiality.

Factors Affecting Results

The Legislative Administrator indicated lobbyists participated in the survey in significantly greater numbers than in years past.

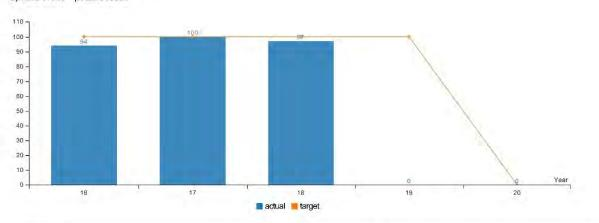
____ Agency Request

```
__X__ Governor's
```

___ Legislatively Adopted

KPM #4 Quality of Legislative Publications - Percent of customers rating their satisfaction with the agency's publications as "good" or "excellent". Data Collection Period: Jan 01 - Jan 01

* Upward Trend = positive result



Report Year	2016	2017	2018	2019	2020
Metric Value					
Actual	94%	100%	97%	No Data	No Data
Target	100%	100%	100%	100%	0%

How Are We Doing

LC strives to provide accurate information in a timely manner. This means producing Oregon Laws, Oregon Revised Statutes and other legislative publications in an accurate, economical and timely manner. Ninety-seven percent of respondents responded "Good" or "Excellent" when rating the quality of the legislative publications produced by Legislative Counsel.

Factors Affecting Results

The Legislative Administrator indicated lobbyists participated in the survey in significantly greater numbers than in years past.

____ Agency Request

```
__X__ Governor's
```

___ Legislatively Adopted

Major Information Technology Projects/Initiatives \$1,000,000+

Not applicable to agency.

____ Agency Request

__X__ Governor's

____ Legislatively Adopted

Summary of 2019-21 Biennium Budget

Legislative Counsel Committee	
Legislative Counsel Committee	
2019-21 Biennium	

Governor's Budget Cross Reference Number: 14200-000-00-00-00000

Description	Positions	Full-Time Equivalent (FTE)	ALL FUNDS	General Fund	Lottery Funds	Other Funds	Federal Funds	Nonlimited Other Funds	Nonlimited Federal Funds
2017-19 Leg Adopted Budget	58	50.84	14,687,015	12,552,965		1,579,137		- 554,913	
2017-19 Emergency Boards			1,111,839	844,760		267,079		-	-
2017-19 Leg Approved Budget	58	50.84	15,798,854	13,397,725		1,846,216		- 554,913	5
2019-21 Base Budget Adjustments									
Net Cost of Position Actions									
Administrative Biennialized E-Board, Phase-Out		0.24	687,643	640,870		46,773			
Estimated Cost of Merit Increase				1 N N		2 - 1 - 7 G			
Base Debt Service Adjustment									
Base Nonlimited Adjustment			21,657					- 21,657	0
Capital Construction									
Subtotal 2019-21 Base Budget	58	51.08	16,508,154	14,038,595		1,892,989		- 576,570	PL
Essential Packages									
010 - Non-PICS Pers Svc/Vacancy Factor									
Vacancy Factor (Increase)/Decrease		8	142,347	142,347		e i sue			
Non-PICS Personal Service Increase/(Decrease)		C 108	57,634	42,375		15,259			c
Subtotal		6 i i	199,981	184,722		15,259			
020 - Phase In / Out Pgm & One-time Cost									
021 - Phase - In		- 18	-						è
022 - Phase-out Pgm & One-time Costs	÷		-						
Subtotal		· •							
030 - Inflation & Price List Adjustments									
Cost of Goods & Services Increase/(Decrease)	-		58,416	58,278		138			
State Gov"t & Services Charges Increase/(Decreas	e)		94,899	94,899					
01/07/19 10:43 AM			Pag	e 1 of 12			В	DV104 - Blenníal I	Budget Summar BDV10

__X__ Governor's

____ Legislatively Adopted

Summary of 2019-21 Biennium Budget

Legislative Counsel Committee Legislative Counsel Committee 2019-21 Biennium						Cross Ref	erence Nun	Gove ber: 14200-000	mor's Budge 0-00-00-0000
Description	Positions	Full-Time Equivalent (FTE)	ALL FUNDS	General Fund	Lottery Funds	Other Funds	Federal Funds	Nonlimited Other Funds	Nonlimited Federal Funds
Subtotal			153,315	153,177		- 138	1		
040 - Mandaled Caseload									
040 - Mandated Caseload	-							-	
050 - Fundshifts and Revenue Reductions									
050 - Fundshifts				5		e) (e)			C 34
060 - Technical Adjustments									
060 - Technical Adjustments									-
Subtotal: 2019-21 Current Service Level	58	51.08	16,861,450	14,376,494		- 1,908,386		576,570	1

01/07/19 10:43 AM		Page 2 of 12					
				BDV104			
	Agency Request	X Governor's	Legislatively Adopted	Budget Page 12			

Summary of 2019-21 Biennium Budget

Description	Positions	Full-Time Equivalent (FTE)	ALL FUNDS	General Fund	Lottery Funds	Other Funds	Federal Funds	Nonlimited Other Funds	Nonlimited Federal Funds
Subtotal: 2019-21 Current Service Level	58	51.08	16,861,450	14,376,494		1,908,386	1	576,570	
070 - Revenue Reductions/Shortfall									
070 - Revenue Shortfalls					- 14				
Modified 2019-21 Current Service Level	58	51.08	16,861,450	14,376,494		1,908,386		576,570	5
080 - E-Boards									
080 - May 2018 E-Board									
Subtotal Emergency Board Packages									
Policy Packages									
081 - September 2018 Emergency Board	-	-	-	-	-	-			
090 - Analyst Adjustments		-				-			
091 - Statewide Adjustment DAS Chgs		-	(29,142)	(29,142)	-	-			
092 - Statewide AG Adjustment	- 5	1.	(382)	(382)		- DE			
Subtotal Policy Packages	\$		(29,524)	(29,524)	×	×			
Total 2019-21 Governor's Budget	58	51.08	16,831,926	14,346,970	-	1,908,386		576,570	<u>r</u>
Percentage Change From 2017-19 Leg Approved Budge	t >-	0.47%	6.54%	7.09%		3.37%	-	3.90%	
Percentage Change From 2019-21 Current Service Leve	Ū.	-	-0.18%	-0.21%	-			-	

01/07/19		Page 3 of	12	BDV104 - Biennial Budget Summary
10:43 AM				BDV104
	Agency Request	X Governor's	Legislatively Adopted	Budget Page 139

Governor's Budget

Legislative Counsel Committee

and the second second

Summary of 2019-21 Biennium Budget

Description	Positions	Full-Time Equivalent (FTE)	ALL FUNDS	General Fund	Lottery Funds	Other Funds	Federal Funds	Nonlimited Other Funds	Nonlimited Federal Funds
2017-19 Leg Adopted Budget	46	45.76	13,375,873	12,552,965		- 822,908	-	e	-
2017-19 Emergency Boards			1,102.098	844,760		- 257,338			
2017-19 Leg Approved Budget	46	45.76	14,477,971	13,397,725		- 1,080,246			
2019-21 Base Budget Adjustments									
Net Cost of Position Actions									
Administrative Biennialized E-Board, Phase-Out		0.24	669,103	640,870		- 28,233			
Estimated Cost of Merit Increase			-						
Base Debt Service Adjustment						é - 1 - 200			
Base Nonlimited Adjustment				c) (4)					
Capital Construction			-			•			
Subtotal 2019-21 Base Budget	46	46.00	15,147,074	14,038,595		- 1,108,479		с — ж	
Essential Packages									
010 - Non-PICS Pers Svc/Vacancy Factor									
Vacancy Factor (Increase)/Decrease			142,347	142,347		÷		£	
Non-PICS Personal Service Increase/(Decrease)	~		56.414	42,375		- 14,039			
Subtotal			198,761	184,722		- 14,039			
020 - Phase In / Out Pgm & One-time Cost									
021 - Phase - In	~	- 18	C	1					
022 - Phase-out Pgm & One-time Costs		-	-			-			
Subtotal	÷	<							
030 - Inflation & Price List Adjustments									
Cost of Goods & Services Increase/(Decrease)			58,416	58,278		- 138			
State Gov"t & Services Charges Increase/(Decrease	2)		94,899	94,899					
01/07/19			Pag	e 4 of 12			в	DV104 - Biennial E	ludget Summa

__X__ Governor's

____ Legislatively Adopted

Budget Page 140

107BF02

Summary of 2019-21 Biennium Budget

Legislative Counsel Committee General Program 2019-21 Biennium						Cross Ref	erence Num	Gover ber: 14200-001	mor's Budget I-00-00-00000
Description	Positions	Full-Time Equivalent (FTE)	ALL FUNDS	General Fund	Lottery Funds	Other Funds	Federal Funds	Nonlimited Other Funds	Nonlimited Federal Funds
Subtotal			153,315	153,177		- 138			-
040 - Mandated Caseload									
040 - Mandated Caseload		=	-			÷			-
050 - Fundshifts and Revenue Reductions									
050 - Fundshifts	,								
060 - Technical Adjustments									
060 - Technical Adjustments						ê lê			
Subtotal: 2019-21 Current Service Level	46	46.00	15,499,150	14,376,494		- 1,122,656		-a	-

01/07/19 10:43 AM		Page 5 of	12	BDV104 - Biennial Budget Summary BDV104
10:43 AM				
	Agency Request	X Governor's	Legislatively Adopted	Budget Page 141

Summary of 2019-21 Biennium Budget

Description	Positions	Full-Time Equivalent (FTE)	ALL FUNDS	General Fund	Lottery Funds	Other Funds	Federal Funds	Nonlimited Other Funds	Nonlimited Federal Funds
Subtotal: 2019-21 Current Service Level	46	46.00	15,499,150	14,376,494	\rightarrow	1,122,656	1	2 2	
070 - Revenue Reductions/Shortfall					-				
070 - Revenue Shortfalls					- 14	(
Modified 2019-21 Current Service Level	46	46.00	15,499,150	14,376,494		1,122,656		<	
080 - E-Boards									
080 - May 2018 E-Board									
Subtotal Emergency Board Packages		(-J+5			
Policy Packages									
081 - September 2018 Emergency Board	-	-		-		-			
090 - Analyst Adjustments			-						
091 - Statewide Adjustment DAS Chgs		-	(29,142)	(29,142)		-			
092 - Statewide AG Adjustment		- (F	(382)	(382)		(÷	
Subtotal Policy Packages			(29,524)	(29,524)	~	— ×			
Total 2019-21 Governor's Budget	46	46.00	15,469,626	14,346,970		1,122,656			
Percentage Change From 2017-19 Leg Approved Budge	t -	0.52%	6.85%	7.09%		3.93%			
Percentage Change From 2019-21 Current Service Leve	t -	-	-0.19%	-0.21%	-				

01/07/19 10:43 AM		Page 6 of	12	BDV104 - Biennial Budget Summary BDV104	
	Agency Request	X Governor's	Legislatively Adopted	Budget Page 1	42

107BF02

Governor's Budget

Legislative Counsel Committee

Summary of 2019-21 Biennium Budget

Description	Positions	Full-Time Equivalent (FTE)	ALL FUNDS	General Fund	Lottery Funds	Other Funds	Federal Funds	Nonlimited Other Funds	Nonlimited Federal Funds
2017-19 Leg Adopted Budget	12	5.08	1.272,142			756,229	100 million (100 million)	515,913	
2017-19 Emergency Boards			9,741			9,741			
2017-19 Leg Approved Budget	12	5.08	1,281,883		1	765,970		- 515,913	1
2019-21 Base Budget Adjustments									
Net Cost of Position Actions									
Administrative Biennialized E-Board, Phase-Out			18,540	1.0	~	18,540		- 18	
Estimated Cost of Merit Increase				-					
Base Debt Service Adjustment						-		-	
Base Nonlimited Adjustment			19,657	1	-	- (e)	0	- 19,657	
Capital Construction				-					
Subtotal 2019-21 Base Budget	12	5.08	1,320,080			784,510	2	- 535,570	1
Essential Packages									
010 - Non-PICS Pers Svc/Vacancy Factor									
Vacancy Factor (Increase)/Decrease		-				101 J.H.B.			
Non-PICS Personal Service Increase/(Decrease)		-	1,220	- 12		1,220			
Subtotal			1,220	e -		1,220			
020 - Phase In / Out Pgm & One-time Cost									
021 - Phase - In		~		14					
022 - Phase-out Pgm & One-time Costs		-	-	-					
Subtotal			-					é	
030 - Inflation & Price List Adjustments									
Cost of Goods & Services Increase/(Decrease)	+	~		-	~	<			
Subtotal					-				
01/07/19 10:43 AM			Page	e 7 of 12			B	DV104 - Biennial E	Sudget Summ BDV1

____ Agency Request

__X__ Governor's

____ Legislatively Adopted

Summary of 2019-21 Biennium Budget

Description	Positions	Full-Time Equivalent (FTE)	ALL FUNDS	General Fund	Lottery Funds	Other Funds	Federal Funds	Nonlimited Other Funds	Nonlimited Federal Funds
040 - Mandated Caseload									
040 - Mandated Caseload	-							-	
050 - Fundshifts and Revenue Reductions									
050 - Fundshifts	-	-	-	-					
060 - Technical Adjustments									
060 - Technical Adjustments	-	0.000							
Subtotal: 2019-21 Current Service Level	12	5.08	1,321,300	c		785,730	1	535,570	1

01/07/19 10:43 AM		Page 8 of 12	BDV104 - Biennial Budget Summary BDV104
	Agency Request	X Governor's Legislatively	Adopted Budget Page 144

Summary of 2019-21 Biennium Budget

ORS Publications 2019-21 Biennium							erence nun	nber: 14200-00	
Description	Positions	Full-Time Equivalent (FTE)	ALL FUNDS	General Fund	Lottery Funds	Other Funds	Federal Funds	Nonlimited Other Funds	Nonlimited Federal Funds
Subtotal: 2019-21 Current Service Level	12	5.08	1,321,300			- 785,730		- 535,570	1 2 1
070 - Revenue Reductions/Shortfall						- 20			
070 - Revenue Shortfalls	7	<				· · ·		s	
Modified 2019-21 Current Service Level	12	5.08	1,321,300		1	- 785,730		- 535,570	1
080 - E-Boards									
080 - May 2018 E-Board	1			č (44				÷	
Subtotal Emergency Board Packages		-							
Policy Packages									
081 - September 2018 Emergency Board						-0			
090 - Analyst Adjustments						÷		÷ -	
091 - Statewide Adjustment DAS Chgs								2 a	
092 - Statewide AG Adjustment		č							
Subtotal Policy Packages	-	- -		1		~ ×		e	_
Total 2019-21 Governor's Budget	12	5.08	1,321,300		-3	- 785,730		- 535,570	5 C
Percentage Change From 2017-19 Leg Approved Budge	e .		3.07%			2,58%		- 3.81%	1
Percentage Change From 2019-21 Current Service Leve									

01/07/19 10:43 AM		Page 9 of 1	12	BDV104 – Biennial Budget Summary BDV104
	Agency Request	X Governor's	Legislatively Adopted	Budget Page 145

Governor's Budget

Summary of 2019-21 Biennium Budget

Description	Positions	Full-Time Equivalent (FTE)	ALL FUNDS	General Fund	Lottery Funds	Other Funds	Federal Funds	Nonlimited Other Funds	Nonlimited Federal Funds
2017-19 Leg Adopted Budget			39,000					39,000	
2017-19 Emergency Boards						× *			
2017-19 Leg Approved Budget	-		39,000			- N		39,000	÷
2019-21 Base Budget Adjustments									
Net Cost of Position Actions									
Administrative Biennialized E-Board, Phase-Out			-	1.1			(i i i i		
Estimated Cost of Merit Increase				-	1	-		-	
Base Debt Service Adjustment									
Base Nonlimited Adjustment			2,000		-			- 2,000	
Capital Construction				-					
Subtotal 2019-21 Base Budget		1	41,000			· · · · · · · · · · · · · · · · · · ·	c	41,000	
020 - Phase In / Out Pgm & One-time Cost									
021 - Phase - In	-	a 64	-						
022 - Phase-out Pgm & One-time Costs	-	-	(i i i i i i i i i i i i i i i i i i i					1 - L	
Subtotal						· · · · · ·			
030 - Inflation & Price List Adjustments									
Cost of Goods & Services Increase/(Decrease)						1.1			
Subtotal		1.1.1	-	1		() () () () () () () () () ()			
040 - Mandated Caseload									
040 - Mandated Caseload	-	-	-		-				
050 - Fundshifts and Revenue Reductions									
050 - Fundshifts			-		-	2			
060 - Technical Adjustments									
11/07/19 0:43 AM			Page	10 of 12			В	DV104 - Blennial B	udget Summa BDV10

__X__ Governor's

____ Legislatively Adopted

Summary of 2019-21 Biennium Budget

Legislative Counsel Committee Legislative Publications 2019-21 Biennium						Cross Ref	erence Num	Gover ber: 14200-004	mor's Budgel 1-00-00-00000
Description	Positions	Full-Time Equivalent (FTE)	COLORE CONCIDENCE	General Fund	Lottery Funds	Other Funds	Federal Funds	Nonlimited Other Funds	Nonlimited Federal Funds
060 - Technical Adjustments	•		2			8 - B		÷	
Subtotal: 2019-21 Current Service Level		<	41,000			-5 - 58		41,000	-

01/07/19 10:43 AM		Page 11 of	12	BDV104 - Biennial Budget Summary BDV104	
	Agency Request	X Governor's	Legislatively Adopted	Budget Page 14	47

Summary of 2019-21 Biennium Budget

Description	Positions	Full-Time Equivalent (FTE)	ALL FUNDS	General Fund	Lottery Funds	Other Funds	Federal Funds	Nonlimited Other Funds	Nonlimited Federal Funds
Subtotal: 2019-21 Current Service Level			41,000				-	41,000	1
070 - Revenue Reductions/Shortfall 070 - Revenue Shortfalls			20				· · · ·		
Nodified 2019-21 Current Service Level		-	41,000			8 X		- 41,000	1
080 - E-Boards 080 - May 2018 E-Board						-		-	
Subtotal Emergency Board Packages		Ø	-			~ ~		~	x
Policy Packages									
081 - September 2018 Emergency Board	-	-		-				-	
090 - Analyst Adjustments			-						
091 - Statewide Adjustment DAS Chgs	-	-		-					
092 - Statewide AG Adjustment	-	-	-						
Subtotal Policy Packages		0. DH		0. Jet		1 H		· ·	
Fotal 2019-21 Governor's Budget			41,000	-		А.		41,000	
			41,000					 - 41,000	
nange From 2017-19 Leg Approved Budget		-	5.13%					- 5.13%	
Percentage Change From 2019-21 Current Service Level	a -			-					

01/07/19 10:43 AM		Page 12 of	112	BDV104 - Blennial Budget Summary BDV104
	Agency Request	X Governor's	Legislatively Adopted	Budget Page 148

PROGRAM PRIORITIZATION FOR 2019-21

gency Na 19-21 Bier																Agency Nur	nber:	14200		1	
_	-				Agency-Wide	Priorities for	2019-21 Bienni	ium			_						_	-			
1	2	3	1 4	5	Û Û	7	8 1	9	10	11 1	12	13	14	15	16	1 17.	18	19	20	21	.22
(ranked w	ority ith highest ty first)	Agency Initials	Program or Activity Initials	Program Unit/Activity Description	Identify Key Performance Measure(s)	Primary Purpose Program- Activity Code	GF	LF	OF	NL-OF	FE	NL-FF	TOTAL FUNDS	Pos.	FTE	New or Enhanced Program (Y/N)	Included as Reduction Option (Y/N)	Legal Req. Code (C, D, FM, FO, S)	Legal Citation	Explain What is Mandatory (for C, FM, and FO Only)	Comments on Propose Changes to CSL include In Agency Request
Agey	Prgm/ Div												a0	_	-					Ì	
642	00101	LC	General Program	The General Program consists of drahing measures for legislators and legislative commissies, conducting research and writing contains for legislators and legislatoric committees, providing general commissi advice and services, and rowewing administrative rules, Logal and support services are also provided to the Legislative Coursel Committee (CRS 173,111-173,200).	Agency Mission		14,546.970		723,952				\$ 15.070.922	46	46.00	61:					
442	002.01	-10	oRS Program	The ORS Publications Program covers adding, preparing, printing, saliting and distributing the Strong Reimed Studies, including Annotations and Index Communi- canderia Annotations and Index Communi- lands and Tenant, Davis of Orienze, and tables, Emidement and Workster Commensions Laws of Dream, All proceeds from sales of DRS moteries are deposited in the ORS Revolving Account and continuously appropriate for publication and distribution (ORS 111.275, 111.255)	Agency Mission				785,730	535,570			\$ 1.x21.400	12	8.08	ţi.	-fi-	16			
142	004.01	- LC:	PUBS Program	Ladislative Public intons Praorani - covers the publication and distribution of itto hardbound <u>Oredon Laws</u> , (ORS 171,295- 171,270)	Agency Mitsion					41,000			\$ 41,000			DL.	-TA-	Ø			
142	001-02	1¢	General Program - Agency Drating -	Agency Bill Division) - vitilité divists mezsaren for state agencies	Ağénűy Mission				904 404				\$ 398.704			19:	'N	ŝ			
_							14 346.970		1,908,385	576 570		-	\$ 16.831.926	10	51.08	-			-		

	Commandy Development
\$	Consumer Protection
ŧ.	Administrative Function
è	Criminal Jorning
ŝ	Economic Development
ĥ.	Education & Skill Development
	Enwygency Services
	Erwennmertal Projection
	Public Hoally
	Recreation, Nercares or Catheral
	Social Support

Promise dans program attendy to the Agency as a whole

Document criteria used to prioritize activities:

107BF23

____ Agency Request

__X__ Governor's

____ Legislatively Adopted

al (ouce kan chooce to bruichige/ carpiu (indrications) anei) Ini

PROGRAM PRIORITIZATION FOR 2019-21

	-21 Bier		Legi	innuive C	lourise) Committee										-	-	Agency N	umber:	14200			
	ral Proc			_					-								0.1			-		
						Program/Divi	ision Prio	rities for 201	9-21 Bien	nium					-		_			1		
1	2	1 3		4 1	5	6	7 1	8	9	10	11	12	13	14	15	16	17	18	19	20	21	22
(rani ighe	iority ked with st priority first)	Agenci	A	gram or ctivity nitials	Program Unit/Activity Description	Identify Key Performance Measure(s)	Primary Purpose Program- Activity Code	GF	LF	OF	NL-OF	FF	NL-FF	TOTAL FUNDS	Pos.	FTE	Program	Included as Reduction Option (Y/N)	Legai Req. Code (C, D, FM, FO, S)	Legal Citation	Explain What is Mandatory (fer C, FM, and FO Only)	Comments on Proposed Changes to C included in Agency Request
gcy	Div	1										-		¥								
142	061-0	i LC		o burgi k gram p gram s r	The General Program comults of franting measures for legislators and legislators committeen, conducting research and writing opinions for working general councel advice end retwinding general council advice end to the Legislator Councel committee (OPS 173 111-175 (40)).	Agency Minston		14,348,970		723 (852				15,070,922	ΔĒ	46.00	Ð.	4				
142	001-0	e iç	Prop Draf	neral gram - A illing r vides	Agency Bill Draiting - office drafts measures for state agencies	Agency Mission				398,704				\$ 398,704			ы	N	-44-			
		-	-											5								
_	1			-		-		14 346 970		1.122/858	1.11		1.1.1.1	\$ 15,469,626	46	46.00				-		[m.

7. Primary Purpose Program/Activity Exists

1-Civil Justice 2 Community Development 5 Consumer Protection 4 Administrative Function 5 Criminal Justice 6 Economic Development 7 Education & Skill Developments 8 Emergency Services 9 Environmentei Photection 10 Public Health 1.1 Recreation, Hentage, or Cultural 12 Social Support

Within with Program/Division area, primitize each Budget Program Unit (Activities) by detail budget level in ORBITS

Document criteria used to prioritize activities:

19. Legal Requirement Code

13. Ecga requirement code C Constitutorial D Defi Savice FM Federal - Mantatory FM Federal - Mantatory FD Federal - Optional (area you choose to participate, outcom requirements want) S Statutory

1078F23

Agency Request

__X__ Governor's

Legislatively Adopted

PROGRAM PRIORITIZATION FOR 2019-21

ncy Name: -21 Blennium Program	-cedimente	Counsel Committee				_	_						_	Agency N	lumber:	14200	_	-	
Program			Program/Div	ision Prid	orities fo	r 2019-2	1 Bienniu	m					_			- 1	in the second se	1	
2 3	4	5	6					11	12	13	. 14	15	16	17	18	19	20	21	22
iority ked with st priority first)		Program Unit/Activity Description	Identify Key Performance Measure(s)	Primary Purpose Program- Activity Code	GF	Ŀ	OF	NL-OF	FF	NL-FF	TOTAL FUNDS	Pos.	FTE	New or Enhanced Program (Y/N)	Included as Reduction Option (Y/N)	Legal Req. Code (C. D. FM. FO. S)	Legal Citation	Explain What is Mandatory (for C, FM, and FO Only)	Comments on Proposed Changes to CS included in Agency Request
Prgm/ Div							_										1		
007-01 LC	ORS Program	The DRS Publications Program overs editing prepands, ninting, selling and distributing the Organization sell. Statutes, including Ampotations and index, Command Cate of Oregon Family Lansi of Oregon, Landlerd and Tennit, Lansi of Oregon; and Lados, Emitowent and Wolhars; Compensation Laws of Oregon; All proceeds from sales of ORS Reliability are deposited in the ORS Reliability for publication and distribution. (ORS 111,275-111325)	Agancy Mission				785,730	535,570			\$ 1.32),300	12	÷ (18	W	N				
1	1.1.1.1				1 - 2 - 1		785,750	535,570			\$ 1.321,300	12	5.08			1			
	all bludget løve	1 area, primitize sach Burgal Frögram Un 1 m ORBITS to prioritize activities :	nt (40 thothes)		12345678901	Civil Just Communi Consume Agrinistra Cominata Economic Education Emargenc Environm Public He	ce ty Developmin r Protection abvé Functio Unifice : Developmen rá Stell Deve sy Services ental Protect auth n, Flentage, 1	n kiosment ion	xists			E FM FO	Constitut Debt Ser Fodenti	Wce Mendatory - Distributal (er		sé to parti	sonale, cartain req	urrements evist)	

_____ Agency Request

__X__ Governor's

___ Legislatively Adopted

Budget Page 151

1078F23

PROGRAM PRIORITIZATION FOR 2019-21

	1 Bienr		s Program				_			_					_	Agency N	umbert	14200	-		
gisia	tive Pu	nication	s Program		Program/Div	ision Pri	orities fo	or 2019-	21 Bienni	ium								-			
1	2 1	3	4	5	6	7	8	9	10	1 11 1	12	13	14	15	16	17	18	19	20	21	22
Pric (ranke ighest fin	d with priority	Agency Initials	Program or Activity Initials	Program Unit/Activity Description	Identify Key Performance Measure(s)	Primary Purpose Program- Activity Code	GF	LF	OF	NL-OF	FF	NL-FF	TOTAL FUNDS	Pos.	FTE	New or Enhanced Program (V/N)	Included as Reduction Option (Y/N)	Legal Req. Code (C, D, FM, FO, S)	Legal Citation	Explain What is Mandatory (for C. FM, and FO Only)	Comments on Proposed Changes to CS included in Agency Request
gcy	Prgm/ Div		1										s .				1				
142	004-01	ic	Legislative Publications Program	Learstative Publications Program – povers the publication and distribution of the handbound <u>Oregon Laws</u> , (ORS 171 236-171-270)	Agency Mission					-41,000			\$ 41,000	0	0.00	ŵ	Ň	<i>10</i> ,			
_													401- 620 10								
-													-	-							
-		_					-	-	-	41.000	-	-	\$ 41,000		0.00	-	-	1			

7. Primary Purpose Program/Activity Exists

Divit Justice
 Community Development
 Consume Protection
 Administrative Function
 Schemmer Protection
 Schemen Justice
 Economic Development
 Emergency Service
 Benvironmental Protection
 Public Heath
 If Recreasion, Heritage, or Cultural
 Social Support

Within each Program/Division area, prioritzle each Budget Program Unit (Activities) by detail budget level in ORBITS

Document criteria used to prioritize activities:

1078F23

____ Agency Request

__X__ Governor's

____ Legislatively Adopted

19. Legal Requirement Code

FM Federal - Mandatory FO Federal - Optional (once you choose to participate, certain requirements exist)

C Constitutional

D Debt Service

5. Stetulery

019 -	-2021 B	iennium				_										
			-	Detail of Reductions to 2019-21 Cu	rrent Service L	evel Budge	et (\$14,376,49	4 GF)					1	-	-	
1	2	3	4	5	6	7	8	9	10	11		12	13	14	15	16
anked	ority i most to referred)	Agency	SCR or Activity Initials	Program Unit/Activity Description	GF	LF	OF	NL-OF	FF	NL-FF	тот	AL FUNDS	Pos.	FTE	Used in Gov. Budget Yes / No	Impact of Reduction on Services and Outcome
Pept	Prgm/		17 C												-	
			1		1		1	1		1	5	- 2/1			1	
		14200	001-01	Reduce Office Expenses (Account 4175)	233,578						\$	233,578	o	0.00	No	The savings from this account are currently used to double editor positions in Publication Services, staff attorney posit and Administrative Services positions.
		14200	001-01	Reduce IT Expendable Property (Account 4715)	100,000						\$	100,000	0	0.00	No	See commeni above.
		14200.	001-01	Elminale ISS6	198,725						\$	198,725		1.00	No	This position supports the computer applications used by Legislative Counsel. The position is vacant while the Legislative Drafting, Publishing and Management System (DPMS) project leam identifies the systems inat will replace the skilles needed to support those systems. Not having in-house systems expert to support the bill drafting, researc and publishing systems could lengthen the time needed to produce drafts, changes to drafts, amendments, introduces measures, engrossing and engrollings. Savings from this vacancy are being used to double fill editor positions and Administrative Services positions.
		14200	001-01	Elminate Edilor	186,522						s	186,522	1	1.00	N	This reduction would lengthen the time needed to produce drafts, changes to drafts, amendments, hitroduced measu engrossings and enrollings, and limit the depth of editorial review within Publication Services. It would increase the workload of remaining editing staff. This option would also impact ORS compliation, resulting in delays in producing drafts for even-year sessions and in the printing of the OR and other legislative publications.
_				5% Reductions \$718,825	718,825			·			5	718,825	2	2.00		
	-			5% Reductions AND							5		-			
											5	2				
		14200	001-01	Eliminate Editor	186,522						\$	186,522		1.00	N	This reduction would lengthen the time needed to produce drafts, changes to drafts, amendments, hitroduced measu engrossings and enrollings, and limit the depth of editorial review within Publication Services. It would increase the workload of remaining editing staft. This option would also impact ORS compliation, resulting in delays in producing drafts for even-year sessions and in the printing of the OR and other legistative publications.

INFISEAL/Eudget/19/21/Reductions/19/21 Agency 14200 Reduction Options

_____ Agency Request

__X__ Governor's

___ Legislatively Adopted

	_		Detail of Reductions to 2019-21 Cur		evel Budge	1 (\$14,376,48					_	_		
1 2	3	4	5	6	7	8	9	10	11	12	13	14	15	16
Priority anked most to ast preferred)	Agency	SCR or Activity Initials	Program Unit/Activity Description	GF	LF	OF	NL-OF	FF	NL-FF	TOTAL FUNDS	Pos.	FTE	Used in Gov. Budget Yes / No	Impact of Reduction on Services and Outcome
Dept Prgm/ Div														
	14200	001-01	Elminate Executive Support Specialist II	186,522						\$ 186,522	1	1.00	No	This reduction would impact the services provided at the Fr Desk, including keeping the office open during the lunch ho answering phones and fielding questions, greeting visitors, and delikering draft concepts, am endments, opinions and research requests to requesters. It would increase the time needed to process proposed changes to Origon Administrative Rules, bil agencies for drafting services, shi legistative publications to subscribers (e.g., ORS, Oregon Laws and specially publications) and support staff needs.
	14200	001-01	Eliminate Staff Attorney	205,245						\$ 205,245	т	1.00	No	This reduction would increase the time needed to perform drafting, contract review and other legal services. It would increase the workload of the remaining legal staff. This act would likely into the depth of legal analysis, research and drafting provided by the office.
	14200	001-01	Reduce Agency Program Related S&S (Account 4575)	140.535						\$ 140,535	٥	0.00	No	
			10% Reductions \$1,437,649	1,437,649						\$ 1,437,649	- 6	5.00		

Target Difference \$ 1,437,649

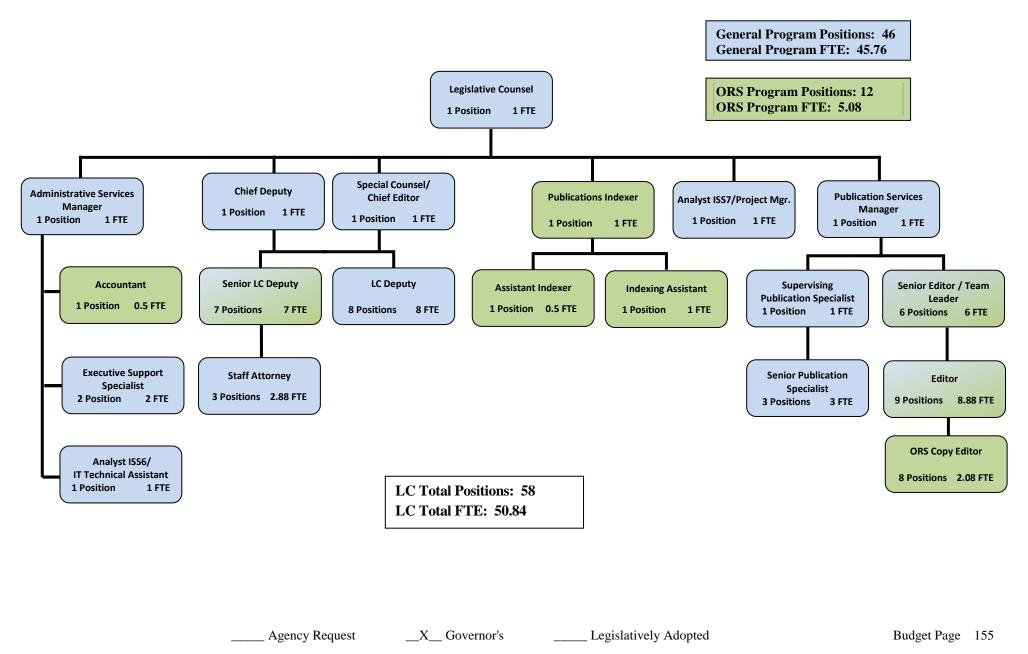
InclumatuBudget 19/21/Reductions/19/21 Agency 14/200 Reduction Option-

_____ Agency Request

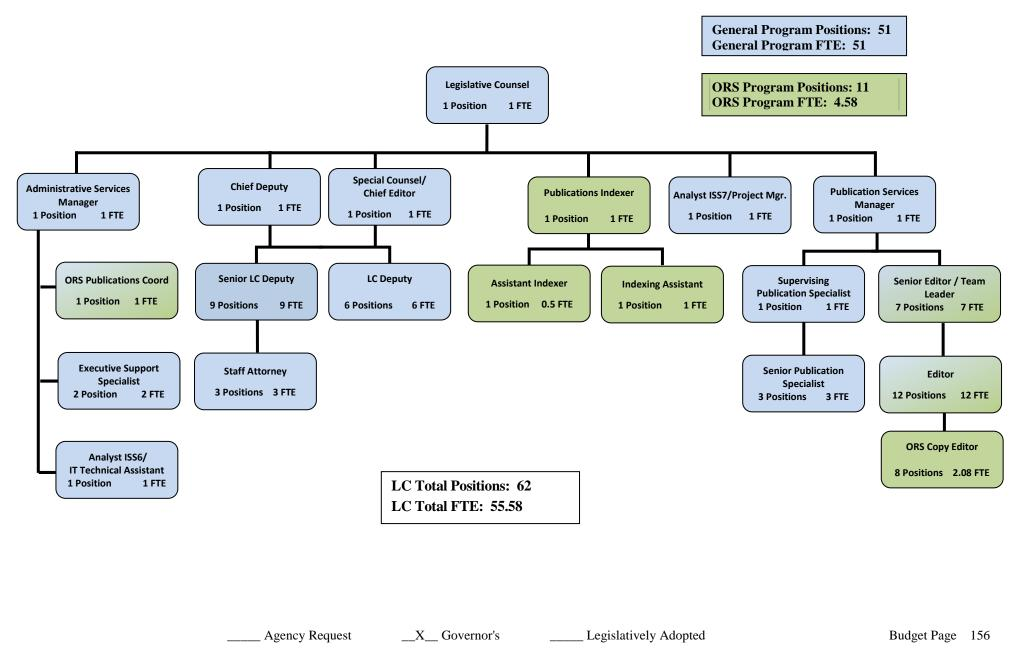
__X__ Governor's

___ Legislatively Adopted

Organizational Chart for 2017-19:



Organizational Chart for 2019-21:



Legislative Counsel Committee

Agency Number: 14200

Version: Y - 01 - Governor's Budget

Agencywide Program Unit Summary 2019-21 Biennium

2019-21 2019-21 Leg. **Cross Reference Description** 2015-17 2017-19 Leg 2017-19 Leg 2019-21 Summary Cross Reference Actuals Adopted Approved Agency Governor's Adopted Audit Request Number Budget Budget Budget Budget 001-00-00-00000 **General Program** General Fund 10,511,999 12,552,965 13,397,725 14,376,494 14,346,970 Other Funds 589,451 822,908 1,080,246 1,122,656 1,122,656 All Funds 14,477,971 11,101,450 13,375,873 15,499,150 15,469,626 002-00-00-00000 **ORS** Publications Other Funds 936,359 1,272,142 1,281,883 1,321,300 1,321,300 004-00-00-00000 Legislative Publications 29,524 39,000 39,000 41,000 41,000 Other Funds . . TOTAL AGENCY General Fund 10.511.999 12,552,965 13,397,725 14,376,494 14,346,970 Other Funds 1,555,334 2,134,050 2,401,129 2,484,956 2,484,956 All Funds 14,687,015 12,067,333 15,798,854 16,861,450 16,831,926

Agencywide Program Unit Summary - BPR010

____ Agency Request

__X__ Governor's

____ Legislatively Adopted

This Page Intentionally Left Blank

____ Agency Request

__X__ Governor's

____ Legislatively Adopted

Revenue Discussion

ORS and Legislative Publications Sales

For the six months following sine die of the odd-numbered year regular session, LC staff focuses on publishing newly enacted laws in the *Oregon Laws* publication and preparing the updated codified statutes in the official edition of the *Oregon Revised Statutes* (ORS). The office delivers the earliest and only official version of Oregon's statutes. Over 18,000 pages of statutory law, 21 volumes in all, are carefully edited, proofread, annotated and indexed before being sent to a printer and then delivered to customers at cost. The office also publishes and distributes four other legal specialty publications, including the *Criminal Code of Oregon*.

Revenues for 2019-21 in the amount of \$1,624,375 are estimated from the sales of *Oregon Revised Statutes (ORS)* and Legislative Assembly publications produced by Legislative Counsel Committee. The 2019-21 estimates are based on previous biennial receipts. The 2017-19 revenues were estimated at \$1,732,500. As of December 2018, the on-going publication sales for 2017-19 biennium has generated \$1,438,856 in revenue.

Legislative Counsel's publications include:

Oregon Laws; Oregon Revised Statutes; Criminal Code of Oregon; Labor, Employment and Workers' Compensation Laws of Oregon; Family Laws of Oregon; and Landlord and Tenant Laws of Oregon.

Nearly all revenues will be expended to meet the costs associated with compiling, printing and distributing these publications.

In the ORS Program, any unexpended and unobligated balance more than \$500,000 on July 1 of any odd-numbered year must be transferred to the General Fund. In June 2017, the ending balance for 2015-17 was \$569,610.

Charges for Agency Drafting Services

Pursuant to ORS 173.130, the Office of the Legislative Counsel has the authority to charge officers and agencies of executive and judicial branches for drafting services. Federal Funds are not accepted in payment for drafting services. Appropriation bills and bills introduced due to legislative direction are not subject to the charge.

_____Agency Request _____X___ Governor's ______Legislatively Adopted Budget Page 159

Beginning June 1st of the even-numbered year, the office receives and begins work on approximately 500 requests for legislative measures that are requested by state agencies for consideration by the Legislative Assembly during the next odd-numbered year regular session.

As of December 2018, charges for the 2017-19 biennium had generated \$298,379 in receipts. Agency drafting receipts for 2019-21 are estimated at \$273,700.

____ Agency Request

__X__ Governor's

____ Legislatively Adopted

egislative Counsel Committee Agency Nu 019-21 Biennium Cross Reference Number: 14200-00										
Source	2015-17 Actuals	2017-19 Leg Adopted Budget	2017-19 Leg Approved Budget	2019-21 Agency Request Budget	2019-21 Governor's Budget	2019-21 Leg. Adopted Audit				
Other Funds										
Charges for Services	301,896	200,000	200,000	273,700	273,700	-				
Transfer In - Intrafund	1,841,538	2,288,493	2,305,572	2,333,634	2,333,634	-				
Transfer In - Indirect Cost	-	-	7,338	-	-	-				
Transfer Out - Intrafund	(686,005)	(845,709)	(845,709)	(823,952)	(823,952)	-				
Transfer Out - Indirect Cost		-	(7,338)	-	-	-				
Total Other Funds	\$1,457,429	\$1,642,784	\$1,659,863	\$1,783,382	\$1,783,382					
Nonlimited Other Funds										
Sales Income	1,601,155	1,732,500	1,732,500	1,624,375	1,624,375	-				
Transfer In - Intrafund		59,154	59,154	-	-	-				
Transfer Out - Intrafund	(1,155,533)	(1,501,938)	(1,519,017)	(1,509,682)	(1,509,682)	-				
Total Nonlimited Other Funds	\$445,622	\$289,716	\$272,637	\$114,693	\$114,693	-				

Detail of LF, OF, and FF Revenues - BPR012

_____ Agency Request

__X__ Governor's

____ Legislatively Adopted

Legislative Counsel Committee 2019-21 Biennium	Agency Number: 1420 Cross Reference Number: 14200-001-00-0000								
Source	2015-17 Actuals	2017-19 Leg Adopted Budget	2017-19 Leg Approved Budget	2019-21 Agency Request Budget	2019-21 Governor's Budget	2019-21 Leg. Adopted Audit			
Other Funds		•	•			•			
Charges for Services	301,896	200,000	200,000	273,700	273,700	-			
Transfer In - Intrafund	586,005	686,555	686,555	723,952	723,952				
Transfer In - Indirect Cost	-	-	7,338	-	-	-			
Total Other Funds	\$887,901	\$886,555	\$893,893	\$997,652	\$997,652				

Detail of LF, OF, and FF Revenues - BPR012

_____ Agency Request

__X__ Governor's

____ Legislatively Adopted

Agency Numl Agency Numl Cross Reference Number: 14200-002-00 Cross Reference Number: 14200-002-00									
Source	2015-17 Actuals	2017-19 Leg Adopted Budget	2017-19 Leg Approved Budget	2019-21 Agency Request Budget	2019-21 Governor's Budget	2019-21 Leg. Adopted Audit			
Other Funds					••				
Transfer In - Intrafund	1,255,533	1,601,938	1,619,017	1,609,682	1,609,682	-			
Transfer Out - Intrafund	(686,005)	(845,709)	(845,709)	(823,952)	(823,952)				
Transfer Out - Indirect Cost		-	(7,338)	-	-	-			
Total Other Funds	\$569,528	\$756,229	\$765,970	\$785,730	\$785,730				
Nonlimited Other Funds									
Sales Income	1,594,645	1,700,000	1,700,000	1,600,000	1,600,000	×			
Transfer In - Intrafund		59,154	59,154	-	-	-			
Transfer Out - Intrafund	(1,155,533)	(1,501,938)	(1,519,017)	(1,509,682)	(1,509,682)	-			
Total Nonlimited Other Funds	\$439,112	\$257,216	\$240,137	\$90,318	\$90,318	-			

Detail of LF, OF, and FF Revenues - BPR012

_____ Agency Request

__X__ Governor's

____ Legislatively Adopted

Agency Number: 14 2019-21 Biennium Cross Reference Number: 14200-004-00-00-00								
Source	2015-17 Actuals	2017-19 Leg Adopted Budget	2017-19 Leg Approved Budget	et Request Budget 2019-21 Governor's 2019-21 L Request Budget Adopted A				
Nonlimited Other Funds								
Sales Income	6,510	32,500	32,500	24,375	24,375	-		
Total Nonlimited Other Funds	\$6,510	\$32,500	\$32,500	\$24,375	\$24,375	-		

Detail of LF, OF, and FF Revenues - BPR012

_____ Agency Request

__X__ Governor's

____ Legislatively Adopted

Source Fund		ORBITS		2017-19		2019-21			
	Revenue 2015-17 Acct Actual		Legislatively Adopted	2017-19 Estimated	Agency Request	Govemor's	Legislatively Adopted		
Agency Drafting	3400 – Other Funds Ltd	0410 – Charges for Services	\$301,896	\$200.000	\$200.000	\$273.700			
ORS Program	3200 Other Funds	0705 – Sales Income	\$1,594,645	\$1,700,000	\$1,700,000	\$1,600,000			
Legislative Publications Program	3200- Other Funds	0705- Sales Income	\$6,510	\$32,500	\$32,500	\$24,375			

_____ Agency Request

__X__ Governor's

____ Legislatively Adopted

This Page Intentionally Left Blank

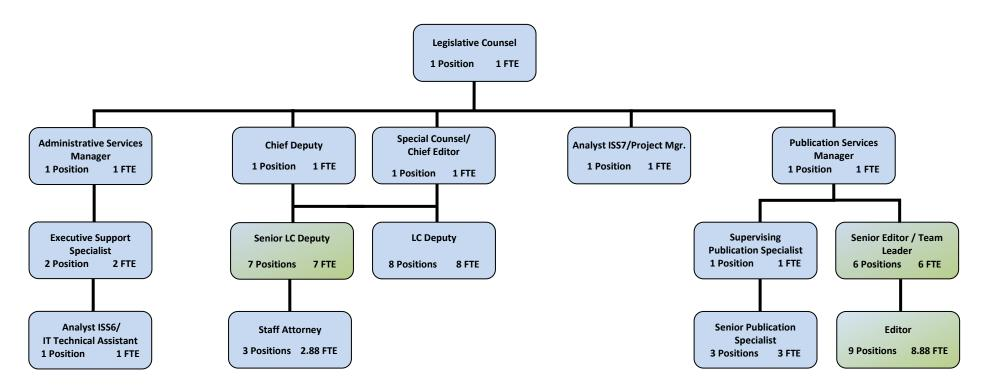
____ Agency Request

__X__ Governor's

____ Legislatively Adopted

General Program

2017-19 General Program Organizational Chart:



General Program Total Positions: 46 General Program Total FTE: 45.76

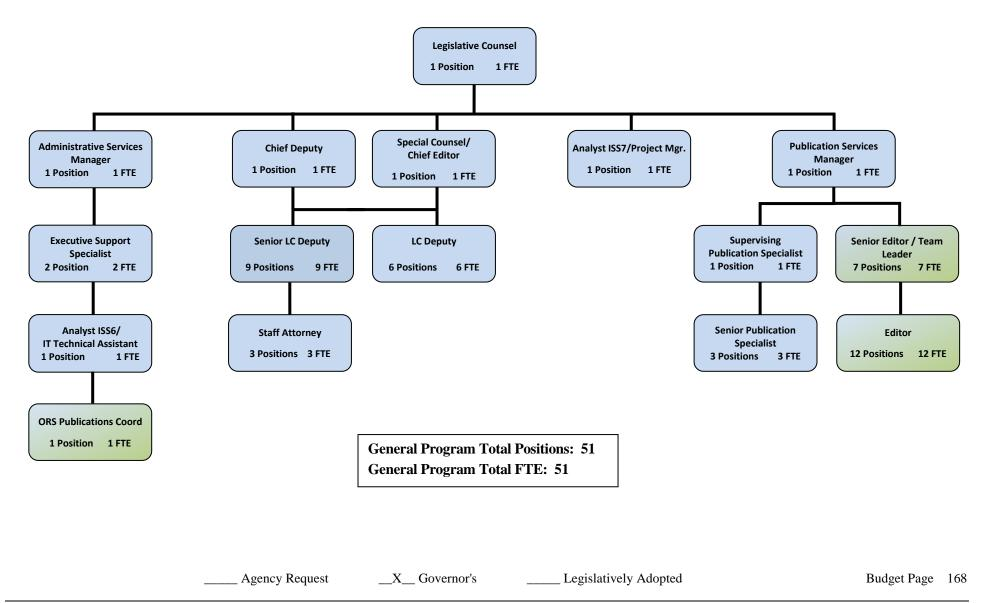
____ Agency Request

__X__ Governor's

_____ Legislatively Adopted

General Program

2019-21 General Program Organizational Chart:



Bill Drafting Services

The principal function of the Office of the Legislative Counsel is the drafting of legislative measures at the request of members of the legislature, legislative committees or state agencies. The following table shows for each of the last nine regular legislative sessions, the number of LC draft requests received, the number of final drafts prepared, the number of measures introduced and the number of amendments prepared.

Legal Opinions, Research and Other Legal Services

The Office of the Legislative Counsel performs legal services at the request of legislators, legislative committees and legislative staff, including preparing legal opinions, legal research and ballot explanations, and performing contract review. For the period from the end of the 2015 session until the end of the 2017 session, LC produced 390 legal opinions, 30 legal research requests, prepared ballot explanations for 5 measures and performed 10 contract reviews.

The Office of Legislative Counsel also takes a lead role in assisting other legislative branch offices in responding to public records requests, including corresponding with the requester, advising on what records to gather, advising on available exemptions and ensuring that each target office reviews records before delivery to the requester. For the 2015 to 2017 biennium, Legislative Counsel processed 172 public records requests.

Legislative Publications and Services

The Office of the Legislative Counsel prepares indexes and tables of all measures introduced during each legislative session, for publication in the legislative calendars and journals. In addition to the preparation of session-filed introduced measures, engrossings and enrollings, the Legislative Counsel may accept measures in advance of legislative sessions by legislators, legislative committees and state agencies, and cause measures filed to be printed and distributed. The costs of printing and distributing are paid from the appropriations for legislative expenses for the session. (ORS 171.130)

Administrative Rule Review

The office reviews all administrative rules adopted by state agencies to ensure that a rule is within the intent and scope of the enabling legislation and is otherwise constitutional. The office reviews about 1,000 rules annually.

_____ Agency Request

__X__ Governor's

_ Legislatively Adopted

Legal Proceedings

When authorized by the Legislative Counsel Committee, the Office of the Legislative Counsel participates in legal proceedings necessary to protect the official interest of the Legislative Assembly, its committees and members. For example, in 2018 LC prepared and filed a brief on behalf of the Legislative Assembly, appearing *amicus curiae*, in <u>AAA Oregon/Idaho Auto Source LLC v. Oregon</u>, 363 Or. 411 (2018).

DRAFTING ACTIVITY OF OFFICE OF LEGISLATIVE COUNSEL 2001-2017

	<u>2001</u>	<u>2003</u>	<u>2005</u>	<u>2007</u>	<u>2009</u>	<u>2011</u>	<u>2013</u>	<u>2015</u>	<u>2017</u>
LC Draft Requests Received	4385	3624	3938	4541	3673	5209	3795	4040	4051
Final Drafts	3779	3341	3651	4016	3406	4867	3584	3805	3821
Measures Introduced	3297	2922	3141	2920	2782	3021	2679	2799	2829
Measures Enrolled	1075	869	914	982	980	807	854	921	811
Amendments Drafted	5133	4569	4202	4365	4413	3629	3941	4106	3758
Opinions Drafted	177	153	133	176	243	193	152	384	390
Research Requests Drafted	220	99	75	43	59	27	14	34	30

_____ Agency Request

__X__ Governor's

____ Legislatively Adopted

General Program

010 Non-PICS Personal Services / Vacancy Factor

Package Description: This package includes personal services rate adjustments for non-PICS accounts such as the pension bond obligation, mass transit taxes, temporary appointments and unemployment assessments for the 2019-21 biennium as provided by the Department of Administrative Services.

2021-23 Fiscal Impact: No 2021-23 fiscal impact.

031 Inflation & Price List Adjustments

Package Description: This package includes the standard biennial inflation factor of 3.8 percent applied to the cost of Services and Services and adjustments to State Government & Service Charges.

2021-23 Fiscal Impact: No 2021-23 fiscal impact.

091 Statewide Adjustment to State Government Service Charge Assessments and DAS Service Charges

Package Description: This package includes the S.G.S.C. assessments that were adjusted in account 4225 and DAS charges for services in 4990.

2021-23 Fiscal Impact: No 2021-23 fiscal impact.

092 Statewide Adjustment to Attorney General Charges

Package Description: This package includes the adjustments to the AG line item 4325 based on an adjusted rate resulting from statewide reductions.

2021-23 Fiscal Impact: No 2021-23 fiscal impact.

____ Agency Request

__X__ Governor's

___ Legislatively Adopted

ESSENTIAL AND POLICY PACKAGE FISCAL IMPACT SUMMARY

Legislative Counsel Committee Pkg: 010 - Non-PICS PsnI Svc / Vacancy Factor

Cross Reference Name: General Program Cross Reference Number: 14200-001-00-00-00000

Description	General Fund	Lottery Funds	Other Funds	Federal Funds	Nonlimited Other Funds	Nonlimited Federal Funds	All Funds
Revenues							
General Fund Appropriation	184,722		-	-		÷ ÷	184,722
Transfer In - Intrafund	-	-	1,826	-	-	а — <u>–</u>	1,826
Total Revenues	\$184,722	-	\$1,826	-	-		\$186,548
Personal Services							
Temporary Appointments	3		11,325	-	-		11,325
Overtime Payments	349	-		-	-	-	349
Public Employees' Retire Cont	59	-	-	-	-	· -	59
Pension Obligation Bond	32,018	-	1,631	-	-	· -	33,649
Social Security Taxes	27	-	866	-	-	· -	893
Unemployment Assessments	3,307	-	-	-	-		3,307
Mass Transit Tax	6,615	-	217	-	-		6,832
Vacancy Savings	142,347	-	-	-	-		142,347
Total Personal Services	\$184,722	-	\$14,039	-	-	· -	\$198,761
Services & Supplies							
State Gov. Service Charges	-	-	-	-	-	-	-
Total Services & Supplies	-	-	-	-		· _	
Total Expenditures							
Total Expenditures	184,722	-	14,039	-	-	. <u>-</u>	198,761
Total Expenditures	\$184,722	-	\$14,039	-	-	· -	\$198,761

Essential and Policy Package Fiscal Impact Summary - BPR013

_____ Agency Request

__X__ Governor's

____ Legislatively Adopted

ESSENTIAL AND POLICY PACKAGE FISCAL IMPACT SUMMARY

Legislative Counsel Committee Pkg: 010 - Non-PICS PsnI Svc / Vacancy Factor

Cross Reference Name: General Program Cross Reference Number: 14200-001-00-00-00000

Description	General Fund	Lottery Funds	Other Funds	Federal Funds	Nonlimited Other Funds	Nonlimited Federal Funds	All Funds
Ending Balance							
Ending Balance	-	÷	(12,213)	-		÷	(12,213)
Total Ending Balance	-	-	(\$12,213)	-	-	-	(\$12,213)

Essential and Policy Package Fiscal Impact Summary - BPR013

_____ Agency Request

__X__ Governor's

____ Legislatively Adopted

ESSENTIAL AND POLICY PACKAGE FISCAL IMPACT SUMMARY

Legislative Counsel Committee Pkg: 031 - Standard Inflation

Cross Reference Name: General Program Cross Reference Number: 14200-001-00-00-00000

	General Fund	Lottery Funds	Other Funds	Federal Funds	Nonlimited Other Funds	Nonlimited Federal Funds	All Funds
Description					T unus	T unus	
Revenues						•	
General Fund Appropriation	153,177		н	-	8		153,177
Total Revenues	\$153,177	-	-	-	-	-	\$153,177
Services & Supplies							
Instate Travel	4		×	-	-	•	4
Out of State Travel	62	÷	-	-	-	· · ·	62
Employee Training	1,572	-	-	-	-	-	1,572
Office Expenses	24,334	-	~	-	-	-	24,334
Telecommunications	1,853	-	-	-	-	· ·	1,853
State Gov. Service Charges	94,899	-	-	-	-	-	94,899
Data Processing	2,503	-	-	-	-		2,503
Professional Services	41	-	-	-	-		41
Attorney General	1,076	-	-	-	-		1,076
Employee Recruitment and Develop	237	-			-	-	237
Dues and Subscriptions	2,731	-	-		-		2,731
Agency Program Related S and S	12,746	-	75		-	-	12,821
Other Services and Supplies	Э	+	63	8	-		63
Expendable Prop 250 - 5000	4,404	-	~	-		. <u>.</u>	4,404
IT Expendable Property	6,715	-	-	-	-	-	6,715
Total Services & Supplies	\$153,177		\$138	-	-	. .	\$153,315

Essential and Policy Package Fiscal Impact Summary - BPR013

_____ Agency Request

__X__ Governor's

____ Legislatively Adopted

Legislative Counsel Committee Pkg: 031 - Standard Inflation

Cross Reference Name: General Program Cross Reference Number: 14200-001-00-00-00000

Description	General Fund	Lottery Funds	Other Funds	Federal Funds	Nonlimited Other Funds	Nonlimited Federal Funds	All Funds
Total Expenditures							
Total Expenditures	153,177	÷	138		8		153,315
Total Expenditures	\$153,177	-	\$138		-	-	\$153,315
Ending Balance							
Ending Balance	-		(138)	-	-	•	(138)
Total Ending Balance	-	-	(\$138)	-	-	· -	(\$138)

Essential and Policy Package Fiscal Impact Summary - BPR013

_____ Agency Request

__X__ Governor's

___ Legislatively Adopted

Legislative Counsel Committee Pkg: 091 - Statewide Adjustment DAS Chgs

Cross Reference Name: General Program Cross Reference Number: 14200-001-00-00-00000

Description	General Fund	Lottery Funds	Other Funds	Federal Funds	Nonlimited Other Funds	Nonlimited Federal Funds	All Funds
Revenues							
General Fund Appropriation	(29,142)	e	18	8	-	÷ ÷	(29,142)
Total Revenues	(\$29,142)	-	-	-	-	· -	(\$29,142)
Services & Supplies							
Office Expenses	(5,856)		-	-	-		(5,856)
State Gov. Service Charges	(20,788)		-	-	-		(20,788)
Data Processing	(2,498)		-	-		·	(2,498)
Total Services & Supplies	(\$29,142)	-	-	-	-		(\$29,142)
Total Expenditures							
Total Expenditures	(29,142)	-	-	-	-		(29,142)
Total Expenditures	(\$29,142)	-	-	-	-		(\$29,142)
Ending Balance							
Ending Balance							
Total Ending Balance			2004				

Essential and Policy Package Fiscal Impact Summary - BPR013

_____ Agency Request

__X__ Governor's

___ Legislatively Adopted

Legislative Counsel Committee Pkg: 092 - Statewide AG Adjustment

Cross Reference Name: General Program Cross Reference Number: 14200-001-00-00-00000

Description	General Fund	Lottery Funds	Other Funds	Federal Funds	Nonlimited Other Funds	Nonlimited Federal Funds	All Funds
Revenues							
General Fund Appropriation	(382)		18	-		-	(382)
Total Revenues	(\$382)	-	-	-	-		(\$382)
Services & Supplies							
Attorney General	(382)	-	-	-		-	(382)
Total Services & Supplies	(\$382)	-	-	-		-	(\$382)
Total Expenditures							
Total Expenditures	(382)		-	-	-		(382)
Total Expenditures	(\$382)	-		-	-		(\$382)
Ending Balance							
Ending Balance	-	-			-		
Total Ending Balance	-	-		-	-	-	-

Essential and Policy Package Fiscal Impact Summary - BPR013

_____ Agency Request

__X__ Governor's

___ Legislatively Adopted

DETAIL OF LOTTERY FUNDS, OTHER FUNDS, AND FEDERAL FUNDS REVENUE

Legislative Counsel Committee 2019-21 Biennium				Cross Refere	Agene ence Number: 1420	cy Number: 14200 0-001-00-00-00000
Source	2015-17 Actuals	2017-19 Leg Adopted Budget	2017-19 Leg Approved Budget	2019-21 Agency Request Budget	2019-21 Governor's Budget	2019-21 Leg. Adopted Audit
Other Funds			•			•
Charges for Services	301,896	200,000	200,000	273,700	273,700	-
Transfer In - Intrafund	586,005	686,555	686,555	723,952	723,952	-
Transfer In - Indirect Cost	-	-	7,338	-	-	-
Total Other Funds	\$887,901	\$886,555	\$893,893	\$997,652	\$997,652	

Detail of LF, OF, and FF Revenues - BPR012

_____ Agency Request

__X__ Governor's

____ Legislatively Adopted

DETAIL OF LOTTERY FUNDS, OTHER FUNDS, AND FEDERAL FUNDS REVENUE (107BF07)

		ORBITS		2017-19			2019-21	
Source	Fund Revenue Acct	2015-17 Actual	Legislatively Adopted	2017-19 Estimated	Agency Request	Governor's	Legislatively Adopted	
Agency Drafting	3400 – Other Funds Ltd	0410 Charges for Services	\$301,896	\$200,000	\$200,000	\$273,700		

_____ Agency Request

__X__ Governor's

____ Legislatively Adopted

This Page Intentionally Left Blank

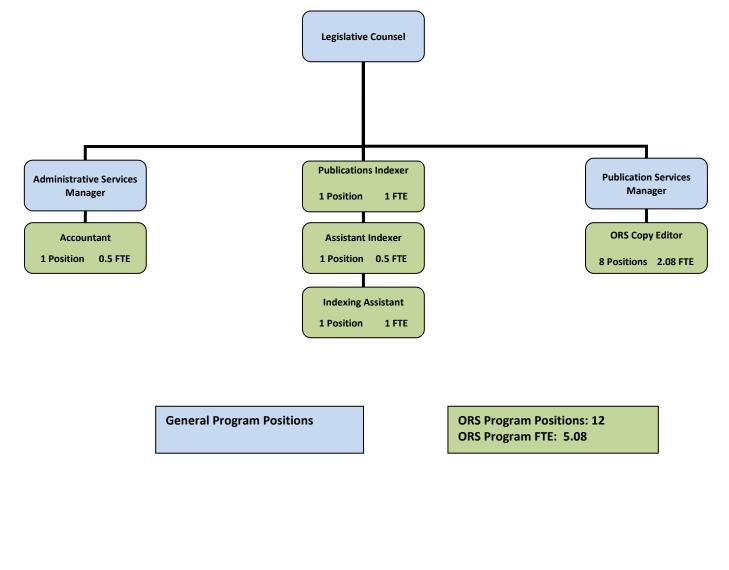
____ Agency Request

__X__ Governor's

____ Legislatively Adopted

ORS Program

2017-19 ORS Program Organizational Chart:



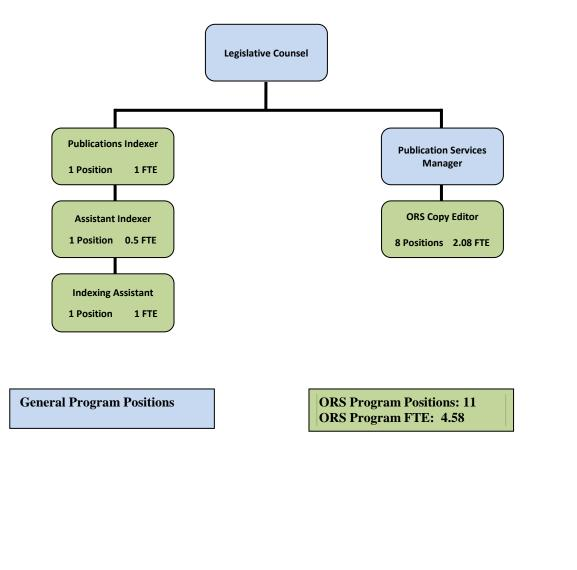
Agency Request

__X__ Governor's

____ Legislatively Adopted

ORS Program

2019-21 ORS Program Organizational Chart:



____ Agency Request

__X__ Governor's

___ Legislatively Adopted

Oregon Revised Statutes

For the six months following sine die of the odd-numbered year regular session, LC staff prepares the updated codified statutes in the official edition of the *Oregon Revised Statutes* (ORS). The office delivers the earliest and only official version of Oregon's statutes. Over 18,000 pages of statutory law, 21 volumes in all, are carefully edited, proofread, annotated and indexed before being sent to a printer and then delivered to customers at cost. The office also publishes and distributes four other legal specialty publications, including the *Criminal Code of Oregon*.

For even-numbered year sessions, the office produces a session law publication that contains all legislation passed by the Legislative Assembly during that session and supplemental inserts for each ORS volume indicating legislative modification of existing law. Because voters have now required the Legislative Assembly to meet annually, LC includes the even-year supplement as a part of the full ORS subscription.

Costs incurred in editing the ORS and costs involved in preparing the printer's copy, printing and distributing are borne by purchasers of ORS. The prices of current volumes and other specialty publications sold are fixed by the Legislative Counsel to recover, in so far as possible, actual costs of editing, printing and distribution. Experience since publication of the first (1953) edition of *ORS* indicates that this objective has been achieved.

Any unexpended and unobligated balance in the revolving account in excess of \$500,000 as of July 1 of any odd-numbered year must be transferred to the General Fund. (ORS 171.305) The estimated 2017-20 ending balance for the ORS Revolving Account will be just over \$500,000.

Specialty Publications

The printing and distribution costs of other publications, such as the *Criminal Code of Oregon, Family Laws of Oregon, Landlord and Tenant Laws of Oregon,* and *Labor, Employment and Workers' Compensation Laws of Oregon* are paid from the ORS Revolving Account, and receipts from sales are deposited in the account.

Gratis copies of each of these Specialty Publications are distributed to the Oregon State Library Core Docs (10 copies each).

____ Agency Request

__X__ Governor's

____ Legislatively Adopted

ORS Publications Program

010 Non-PICS Personal Services / Vacancy Factor

Package Description: This package includes personal services rate adjustments for non-PICS accounts such as the pension bond obligation, mass transit taxes and vacancy savings (if needed) for the 2019-21 biennium.

2021-23 Fiscal Impact: No 2021-23 fiscal impact.

031 Standard Inflation

Package Description: This package includes the standard biennial inflation factor of 3.8 percent applied to the cost of Services and Services and adjustments to State Government & Service Charges.

2021-23 Fiscal Impact: No 2021-23 fiscal impact.

____ Agency Request

__X__ Governor's

____ Legislatively Adopted

Legislative Counsel Committee Pkg: 010 - Non-PICS PsnI Svc / Vacancy Factor

Cross Reference Name: ORS Publications Cross Reference Number: 14200-002-00-00-00000

Description	General Fund	Lottery Funds	Other Funds	Federal Funds	Nonlimited Other Funds	Nonlimited Federal Funds	All Funds
Revenues							
Transfer In - Intrafund							
	-		5	-		-	-
Total Revenues	-	-	-	-	-	-	-
Personal Services							
Temporary Appointments			-	-	-		
Pension Obligation Bond	-		1,080	-	-	-	1,080
Social Security Taxes	-	-		-	-	. <u>-</u>	
Mass Transit Tax	-		140	-	-	. <u>-</u>	140
Vacancy Savings	-	-	-	-	-	-	-
Total Personal Services	-	-	\$1,220	-	-	-	\$1,220
Total Expenditures							
Total Expenditures	-		1,220	-	-	-	1,220
Total Expenditures	-	-	\$1,220	-	-	-	\$1,220
Ending Balance							
Ending Balance	-	-	(1,220)	-	-	-	(1,220)
Total Ending Balance	-	-	(\$1.000)	-	-	-	(\$1,220)

Essential and Policy Package Fiscal Impact Summary - BPR013

_____ Agency Request

__X__ Governor's

____ Legislatively Adopted

Legislative Counsel Committee Pkg: 031 - Standard Inflation

Cross Reference Name: ORS Publications Cross Reference Number: 14200-002-00-00-00000

Description	General Fund	Lottery Funds	Other Funds	Federal Funds	Nonlimited Other Funds	Nonlimited Federal Funds	All Funds
Services & Supplies							
Instate Travel	8		18	8	8		
Office Expenses	-	-	-	-	-	-	
Publicity and Publications		-	-	-	-	-	
Professional Services		-	-	-	-	-	
Facilities Rental and Taxes	-	-	-	-	-	-	
Other Services and Supplies		-	-	-	-		
Total Services & Supplies	-	-	-	-	-	-	
Total Expenditures							
Total Expenditures		-	-	-	-	-	
Total Expenditures	-	-		-	-	-	
Ending Balance							
Ending Balance	-	-	-	-	-	-	
Total Ending Balance		-	-	-	-	-	

Essential and Policy Package Fiscal Impact Summary - BPR013

_____ Agency Request

__X__ Governor's

___ Legislatively Adopted

DETAIL OF LOTTERY FUNDS, OTHER FUNDS, AND FEDERAL FUNDS REVENUE

Legislative Counsel Committee 2019-21 Biennium				Cross Refere	Agen ence Number: 1420	cy Number: 1420 0-002-00-00-0000
Source	2015-17 Actuals	2017-19 Leg Adopted Budget	2017-19 Leg Approved Budget	2019-21 Agency Request Budget	2019-21 Governor's Budget	2019-21 Leg. Adopted Audit
Other Funds					II	
Transfer In - Intrafund	1,255,533	1,601,938	1,619,017	1,609,682	1,609,682	
Transfer Out - Intrafund	(686,005)	(845,709)	(845,709)	(823,952)	(823,952)	
Transfer Out - Indirect Cost		-	(7,338)	-	-	
Total Other Funds	\$569,528	\$756,229	\$765,970	\$785,730	\$785,730	
Nonlimited Other Funds						
Sales Income	1,594,645	1,700,000	1,700,000	1,600,000	1,600,000	
Transfer In - Intrafund		59,154	59,154	-	-	
Transfer Out - Intrafund	(1,155,533)	(1,501,938)	(1,519,017)	(1,509,682)	(1,509,682)	
Total Nonlimited Other Funds	\$439,112	\$257,216	\$240,137	\$90,318	\$90,318	

Detail of LF, OF, and FF Revenues - BPR012

_____ Agency Request

__X__ Governor's

____ Legislatively Adopted

DETAIL OF LOTTERY FUNDS, OTHER FUNDS, AND FEDERAL FUNDS REVENUE (107BF07)

				2017-19	2017-19 Estimated		2019-21	
Source Fund	Fund		2015-17 Actual	Legislatively Adopted		Agency Request	Governor's	Legislatively Adopted
ORS Program	3200 – Other Funds	0705 – Sales Income	\$1,594,645	\$1,700,000	\$1,700,000	\$1,600,000		

_____ Agency Request

__X__ Governor's

____ Legislatively Adopted

Legislative Publications Program

Oregon Laws

The Legislative Publications Program consists of the publication and distribution of *Oregon Laws*. Receipts from sales of this publication are deposited in a Legislative Publications Account and used to pay the costs of printing and distribution.

Gratis sets are distributed to members of the Legislative Assembly (90 sets), Chief Clerk's Office (1 set), Secretary of Senate's Office (2 sets), Legislative Revenue (1 set), Legislative Fiscal (10 sets), Legislative Policy and Research (3 sets), Oregon Congressional Delegation (7 sets), State Supreme Court judges(7 sets), Court of Appeals judges (2 sets), Oregon Tax Court (1 set), the State of Oregon Law Library (2 sets) and the Oregon State Library Core Docs (10 sets).

031 Standard Inflation

Package Description: This package includes the standard biennial inflation factor of 3.8 percent applied to the cost of Services and Services and adjustments to State Government & Service Charges.

2021-23 Fiscal Impact: No 2021-23 fiscal impact.

____ Agency Request

__X__ Governor's

____ Legislatively Adopted

Legislative Counsel Committee Pkg: 031 - Standard Inflation

Cross Reference Name: Legislative Publications Cross Reference Number: 14200-004-00-00-00000

Description	General Fund	Lottery Funds	Other Funds	Federal Funds	Nonlimited Other Funds	Nonlimited Federal Funds	All Funds
Services & Supplies						I	
Office Expenses		-	13	-	8		-
Publicity and Publications	-	-	-	-	-	-	-
Facilities Rental and Taxes	-	-	-	-	-	-	-
Agency Program Related S and S	-	-	-	-	-	-	-
Total Services & Supplies	-	-		-	-	-	
Total Expenditures							
Total Expenditures	-	-	-	-	-	-	-
Total Expenditures	-	-		-	-	-	
Ending Balance Ending Balance					-		
Total Ending Balance	-	-		-	-		

Essential and Policy Package Fiscal Impact Summary - BPR013

_____ Agency Request

__X__ Governor's

___ Legislatively Adopted

DETAIL OF LOTTERY FUNDS, OTHER FUNDS, AND FEDERAL FUNDS REVENUE

Legislative Counsel Committee 2019-21 Biennium				Cross Refere	Agen ence Number: 1420	cy Number: 14200 00-004-00-00-00000
Source	2015-17 Actuals	2017-19 Leg Adopted Budget	2017-19 Leg Approved Budget	2019-21 Agency Request Budget	2019-21 Governor's Budget	2019-21 Leg. Adopted Audit
Nonlimited Other Funds	•					
Sales Income	6,510	32,500	32,500	24,375	24,375	-
Total Nonlimited Other Funds	\$6,510	\$32,500	\$32,500	\$24,375	\$24,375	-

Detail of LF, OF, and FF Revenues - BPR012

_____ Agency Request

__X__ Governor's

____ Legislatively Adopted

DETAIL OF LOTTERY FUNDS, OTHER FUNDS, AND FEDERAL FUNDS REVENUE (107BF07)

		ORBITS		2017-19			2019-21	
Source Fund	Revenue 2015-17 Acct Actual	and the second	Legislatively Adopted	2017-19 Estimated	Agency Request	Governor's	Legislatively Adopted	
Legislative Publications Program	3200- Other Funds	0705- Sales Income	\$6,510	\$32,500	\$32,500	\$24,375		

_____ Agency Request

__X__ Governor's

____ Legislatively Adopted

AFFIRMATIVE ACTION REPORT

The Legislative Counsel Committee continues to encourage and promote affirmative action efforts. The Legislative Counsel is responsible for the success of the affirmative action goals, achieving individual program goals and identifying problem areas.

The Committee, through the Office of the Legislative Counsel and the Legislative Administration Committee, disseminates job announcements to minority bars and other minority organizations. A central file of applicants representing protected class groups is maintained to provide recruiting assistance to appointing authorities of the Legislative Assembly.

2019-21 GOALS

As part of the effort to achieve the committee's goal of increasing the minority work force, the knowledge, skills and abilities essential to perform the job are detailed in recruiting announcements. Vacancies are routinely advertised statewide. Managers and supervisors are encouraged to interview minority applicants who possess the minimum qualifications required of the position.

The goal to remove roadblocks in the career advancement of minority employees requires the Legislative Counsel to evaluate training programs and monitor hiring and promotion patterns within the office.

2019-21 ONGOING GOALS

- Continue to promote a positive nondiscriminatory work environment.
- Continue concentrated affirmative action recruiting efforts.
- Increase representation of protected class individuals in all salary ranges.
- Ensure information regarding affirmative action goals is disseminated to employees.
- Evaluate management and supervisory employees on effectiveness in achieving affirmative action goals.
- Ensure hiring practices throughout the office are in compliance with Affirmative Action and Equal Employment Opportunity guidelines.

____ Agency Request

__X__ Governor's

__ Legislatively Adopted

This Page Intentionally Left Blank

____ Agency Request

__X__ Governor's

____ Legislatively Adopted

Budget Page 194

٠

Legislative Counsel Committee

Summary Cross Reference Listing and Packages 2019-21 Biennium

Agency Number: 14200 BAM Analyst: Morse-Miller, Haylee

Cross Reference Number	Cross Reference Description	Package Number	Priority	Package Description	Package Group
01-00-00-00000	General Program	010	0	Non-PICS Psnl Svc / Vacancy Factor	Essential Packages
01-00-00-00000	General Program	021	0	Phase - In	Essential Packages
01-00-00-00000	General Program	022	0	Phase-out Pgm & One-time Costs	Essential Packages
01-00-00-00000	General Program	031	0	Standard Inflation	Essential Packages
01-00-00-00000	General Program	032	0	Above Standard Inflation	Essential Packages
01-00-00-00000	General Program	033	0	Exceptional Inflation	Essential Packages
01-00-00-00000	General Program	040	0	Mandated Caseload	Essential Packages
01-00-00-00000	General Program	081	0	September 2018 Emergency Board	Policy Packages
00-00-00000	General Program	090	0	Analyst Adjustments	Policy Packages
01-00-00-00000	General Program	091	0	Statewide Adjustment DAS Chgs	Policy Packages
01-00-00-00000	General Program	092	0	Statewide AG Adjustment	Policy Packages
02-00-00-00000	ORS Publications	010	0	Non-PICS Psnl Svc / Vacancy Factor	Essential Packages
02-00-00-00000	ORS Publications	021	0	Phase - In	Essential Packages
02-00-00-00000	ORS Publications	022	0	Phase-out Pgm & One-time Costs	Essential Packages
02-00-00-00000	ORS Publications	031	Ō	Standard Inflation	Essential Packages
02-00-00-00000	ORS Publications	032	Ö	Above Standard Inflation	Essential Packages
02-00-00-00000	ORS Publications	033	0	Exceptional Inflation	Essential Packages
02-00-00-00000	ORS Publications	040	0	Mandated Caseload	Essential Packages
02-00-00-00000	ORS Publications	081	0	September 2018 Emergency Board	Policy Packages
02-00-00-00000	ORS Publications	090	0	Analyst Adjustments	Policy Packages
02-00-00-00000	ORS Publications	091	0	Statewide Adjustment DAS Chgs	Policy Packages
02-00-00-00000	ORS Publications	092	0	Statewide AG Adjustment	Policy Packages

01/07/19 10:42 AM

Page 1 of 2

Summary Cross Reference Listing and Packages BSU-003A

____ Agency Request

__X__ Governor's

_ Legislatively Adopted


107BF02

Legislative Counsel Committee

Summary Cross Reference Listing and Packages 2019-21 Biennium

Agency Number: 14200 BAM Analyst: Morse-Miller, Haylee

Cross Reference Number	Cross Reference Description	Package Number	1 State 1 Stat	Package Description	Package Group
004-00-00-00000	Legislative Publications	010	0	Non-PICS PsnI Svc / Vacancy Factor	Essential Packages
004-00-00-00000	Legislative Publications	021	0	Phase - In	Essential Packages
004-00-00-00000	Legislative Publications	022	0	Phase-out Pgm & One-time Costs	Essential Packages
04-00-00-00000	Legislative Publications	031	0	Standard Inflation	Essential Packages
04-00-00-00000	Legislative Publications	032	0	Above Standard Inflation	Essential Packages
04-00-00-00000	Legislative Publications	033	0	Exceptional Inflation	Essential Packages
04-00-00-00000	Legislative Publications	040	0	Mandated Caseload	Essential Packages
004-00-00-00000	Legislative Publications	081	0	September 2018 Emergency Board	Policy Packages
04-00-00-00000	Legislative Publications	090	0	Analyst Adjustments	Policy Packages
04-00-00-00000	Legislative Publications	091	0	Statewide Adjustment DAS Chgs	Policy Packages
04-00-00-00000	Legislative Publications	092	0	Statewide AG Adjustment	Policy Packages



Legislative Counsel Committee

Policy Package List by Priority 2019-21 Biennium

Agency Number: 14200 BAM Analyst: Morse-Miller, Haylee Budget Coordinator: Coates, Diane - (503)986-1250

Priority	Policy Pkg Number	Policy Pkg Description	Summary Cross Reference Number	Cross Reference Description
0	081	September 2018 Emergency Board	D01-D0-00-00000	General Program
			002-00-00-00000	ORS Publications
			004-00-00-00000	Legislative Publications
	090	Analyst Adjustments	001-00-00000	General Program
			002-00-00-00000	ORS Publications
			004-00-00-00000	Legislative Publications
	091	Statewide Adjustment DAS Chgs	001-00-000000	General Program
			002-00-00-00000	ORS Publications
			004-00-00-00000	Legislative Publications
	092	Statewide AG Adjustment	001-00-00-00000	General Program
			002-00-000000	ORS Publications
			004-00-00-00000	Legislative Publications

01/07/19 10:43 AM		Page 1 of 1	Policy Package List by Priority BSU-004A
	Agency Request	X Governor's Legislatively Ado	pted Budget Page 197

This Page Intentionally Left Blank

____ Agency Request

__X__ Governor's

____ Legislatively Adopted

Legislative Counsel Committee

Agency Number: 14200

Cross Reference Number: 14200-000-00-00-00000

Budget Support - Detail Revenues and Expenditures 2019-21 Biennium Legislative Counsel Committee

Description	2015-17 Actuals	2017-19 Leg Adopted Budget	2017-19 Leg Approved Budget	2019-21 Agency Request Budget	2019-21 Governor's Budget	2019-21 Leg. Adopted Audit
BEGINNING BALANCE				0		
0025 Beginning Balance						
3200 Other Funds Non-Ltd	724,978	625,232	625,232	602,218	602,218	
3400 Other Funds Ltd	602,890	602,891	602,891	901,341	901,341	
All Funds	1,327,868	1,228.123	1,228,123	1,503,559	1,503,559	
0030 Beginning Balance Adjustment						
3200 Other Funds Non-Ltd	(102,417)		-			
BEGINNING BALANCE						
3200 Other Funds Non-Ltd	622,561	625,232	625,232	602,218	602,218	
3400 Other Funds Ltd	602,890	602,891	602,891	901,341	901,341	
TOTAL BEGINNING BALANCE	\$1,225,451	\$1,228,123	\$1,228,123	\$1,503,559	\$1,503,559	
REVENUE CATEGORIES						
GENERAL FUND APPROPRIATION						
0050 General Fund Appropriation						
8000 General Fund	11,580,183	12,552,965	13,397,725	14,376,494	14,346,970	
CHARGES FOR SERVICES						
0410 Charges for Services						
3400 Other Funds Ltd	301,896	200,000	200,000	273,700	273,700	
SALES INCOME						
0705 Sales Income						
3200 Other Funds Non-Ltd	1,601,155	1,732,500	1,732,500	1,624,375	1,624,375	
TRANSFERS IN						
1010 Transfer In - Intrafund						
01/07/19 10:43 AM		Page 1 of 25		BDV103A - Budg	et Support - Detail Re	venues & Expenditur BDV10:

____ Agency Request

__X__ Governor's

____ Legislatively Adopted

Legislative Counsel Committee

Agency Number: 14200

Cross Reference Number: 14200-000-00-00-00000

Budget Support - Detail Revenues and Expenditures 2019-21 Biennium Legislative Counsel Committee

Description	2015-17 Actuals	2017-19 Leg Adopted Budget	2017-19 Leg Approved Budget	2019-21 Agency Request Budget	2019-21 Governor's Budget	2019-21 Leg. Adopted Audit
3200 Other Funds Non-Ltd		59,154	59,154	e de la composición de la comp	-	
3400 Other Funds Ltd	1,841,538	2,288,493	2,305,572	2,333,634	2,333,634	
All Funds	1,841,538	2,347,647	2,364,726	2,333,634	2,333,634	
1020 Transfer In - Indirect Cost						
3400 Other Funds Ltd			7,338	-		
TRANSFERS IN						
3200 Other Funds Non-Ltd		59,154	59,154	(
3400 Other Funds Ltd	1,841,538	2,288,493	2,312,910	2,333,634	2,333,634	
TOTAL TRANSFERS IN	\$1,841,538	\$2,347,647	\$2,372,064	\$2,333,634	\$2,333,634	
REVENUE CATEGORIES						
8000 General Fund	11,580,183	12,552,965	13,397,725	14,376,494	14,346,970	
3200 Other Funds Non-Ltd	1,601,155	1,791,654	1,791,654	1,624,375	1,624,375	
3400 Other Funds Ltd	2,143,434	2,488,493	2,512,910	2,607,334	2,607,334	
TOTAL REVENUE CATEGORIES	\$15,324,772	\$16,833,112	\$17,702,289	\$18,608,203	\$18,578,679	11
TRANSFERS OUT						
2010 Transfer Out - Intrafund						
3200 Other Funds Non-Ltd	(1,155,533)	(1,501,938)	(1,519,017)	(1,509,682)	(1,509,682)	
3400 Other Funds Ltd	(686,005)	(845,709)	(845,709)	(823,952)	(823,952)	
All Funds	(1,841,538)	(2,347,647)	(2,364,726)	(2,333,634)	(2,333,634)	
2020 Transfer Out - Indirect Cost						
3400 Other Funds Ltd	4	-	(7,338)			
TRANSFERS OUT						
3200 Other Funds Non-Ltd	(1,155,533)	(1,501,938)	(1,519,017)	(1,509,682)	(1,509,682)	
01/07/19 10:43 AM		Page 2 of 25		BDV103A - Budg	et Support - Detail Re	venues & Expenditur BDV10

Agency Request

__X__ Governor's

Budget Page 200

Legislatively Adopted

Legislative Counsel Committee

Agency Number: 14200

Cross Reference Number: 14200-000-00-00-00000

Budget Support - Detail Revenues and Expenditures 2019-21 Biennium Legislative Counsel Committee

Description	2015-17 Actuals	2017-19 Leg Adopted Budget	2017-19 Leg Approved Budget	2019-21 Agency Request Budget	2019-21 Governor's Budget	2019-21 Leg. Adopted Audit
3400 Other Funds Ltd	(686,005)	(845,709)	(853,047)	(823,952)	(823,952)	
TOTAL TRANSFERS OUT	(\$1,841,538)	(\$2,347,647)	(\$2,372,064)	(\$2,333,634)	(\$2,333,634)	
AVAILABLE REVENUES				1.0.00		
8000 General Fund	11,580,183	12,552,965	13,397,725	14,376,494	14,346,970	
3200 Other Funds Non-Ltd	1,068,183	914,948	897,869	716,911	716,911	
3400 Other Funds Ltd	2,060,319	2,245,675	2,262,754	2,684,723	2,684,723	
TOTAL AVAILABLE REVENUES	\$14,708,685	\$15,713,588	\$16,558,348	\$17,778,128	\$17,748,604	
EXPENDITURES		and the second sec	10 A.			
PERSONAL SERVICES						
SALARIES & WAGES						
3110 Class/Unclass Sal. and Per Diem						
8000 General Fund	6,859,086	7,666,917	7,719,820	8,296,482	8,296,482	
3400 Other Funds Ltd	694,495	993,264	998,144	1,049,316	1,049,316	
All Funds	7,553,581	8,660,181	8,717,964	9,345,798	9,345,798	
3160 Temporary Appointments						
8000 General Fund	1,891					
3200 Other Funds Non-Ltd	4,042	11,201	11,201	11,627	11,627	
3400 Other Funds Ltd		178,621	373,021	384,346	384,346	
All Funds	5,933	189,822	384,222	395,973	395,973	
3170 Overtime Payments						
8000 General Fund	343	9,181	9,181	9,530	9,530	
3190 All Other Differential						
8000 General Fund	436			÷		
01/07/19		Page 3 of 25		BDV103A - Budg	et Support - Detail Re	venues & Expenditur

10:43 AM

____ Agency Request

__X__ Governor's

____ Legislatively Adopted

Budget Page 201

BDV103A

107BF02

Legislative Counsel Committee

Agency Number: 14200

Cross Reference Number: 14200-000-00-00-00000

Budget Support - Detail Revenues and Expenditures 2019-21 Biennium Legislative Counsel Committee

Description	2015-17 Actuals	2017-19 Leg Adopted Budget	2017-19 Leg Approved Budget	2019-21 Agency Request Budget	2019-21 Governor's Budget	2019-21 Leg. Adopted Audi
SALARIES & WAGES						
8000 General Fund	6,861,756	7,676,098	7,729,001	8,306,012	8,306,012	
3200 Other Funds Non-Ltd	4,042	11,201	11,201	11,627	11,627	
3400 Other Funds Ltd	694,495	1,171,885	1,371,165	1,433,662	1,433,662	
TOTAL SALARIES & WAGES	\$7,560,293	\$8,859,184	\$9,111,367	\$9,751,301	\$9,751,301	
OTHER PAYROLL EXPENSES						
3210 Empl. Rel. Bd. Assessments						
8000 General Fund	1,981	2,453	2,453	2,640	2,640	
3400 Other Funds Ltd	246	501	501	536	536	
All Funds	2,227	2,954	2,954	3,176	3,176	
3220 Public Employees' Retire Cont						
8000 General Fund	1,047,217	1,465,367	1,492,874	1,409,530	1,409,530	
3400 Other Funds Ltd	128,650	189,617	192,116	178,075	178,075	
All Funds	1,175,867	1,654,984	1,684,990	1,587,605	1,587,605	
3221 Pension Obligation Bond						
8000 General Fund	409,123	418,069	436,087	468,105	468,105	
3400 Other Funds Ltd	41,627	57,646	56,428	59,139	59,139	
All Funds	450,750	475,715	492,515	527,244	527,244	
3230 Social Security Taxes						
8000 General Fund	503,909	572,130	572,130	620,497	620,497	
3200 Other Funds Non-Ltd	309	857	857	889	889	
3400 Other Funds Ltd	52,001	89,654	104,526	109,679	109,679	
All Funds	556,219	662,641	677,513	731,065	731,065	
//19		Page 4 of 25		BOV103A - Budg	et Support - Detail Re	venues & Expenditu

01/07/19 10:43 AM

____ Agency Request

__X__ Governor's

___ Legislatively Adopted

Budget Page 202

BDV103A

Legislative Counsel Committee

Agency Number: 14200

Cross Reference Number: 14200-000-00-00-00000

Budget Support - Detail Revenues and Expenditures 2019-21 Biennium Legislative Counsel Committee

Description	2015-17 Actuals	2017-19 Leg Adopted Budget	2017-19 Leg Approved Budget	2019-21 Agency Request Budget	2019-21 Governor's Budget	2019-21 Leg. Adopted Audi
3240 Unemployment Assessments						
8000 General Fund	14,914	87,017	87,017	90,324	90,324	
3250 Worker's Comp. Assess. (WCD)						
8000 General Fund	2,505	2,968	2,968	2,504	2,504	
3200 Other Funds Non-Ltd	4	a				
3400 Other Funds Ltd	265	606	606	520	520	2
All Funds	2,774	3,574	3,574	3,024	3,024	
3260 Mass Transit Tax						
8000 General Fund	41,170	43,219	43,219	49,834	49,834	
3200 Other Funds Non-Ltd	25	63	63	63	63	
3400 Other Funds Ltd	4,167	7,011	8,177	8,534	8,534	
All Funds	45,362	50,293	51,459	58,431	58,431	
3270 Flexible Benefits						
8000 General Fund	1,222,614	1,433,448	1,486,596	1,521,708	1,521,708	
3400 Other Funds Ltd	134,082	294,468	305,386	310,792	310,792	
All Funds	1,356,696	1,727,916	1,791,982	1,832,500	1,832,500	
3280 Other OPE						
8000 General Fund		7,656	7,656	7,656	7,656	
3400 Other Funds Ltd		43,419	80,656	80,656	80,656	
All Funds	-	51,075	88,312	88,312	88,312	
OTHER PAYROLL EXPENSES						
8000 General Fund	3,243,433	4,032,327	4,131,000	4,172,798	4,172,798	
3200 Other Funds Non-Ltd	338	920	920	952	952	
/19		Page 5 of 25		BDV103A - Budg	et Support - Detail Re	venues & Expendit

01/07/19 10:43 AM

____ Agency Request

___X__ Governor's

____ Legislatively Adopted

Budget Page 203

BDV103A

107BF02

Legislative Counsel Committee

Agency Number: 14200

Cross Reference Number: 14200-000-00-00-00000

Budget Support - Detail Revenues and Expenditures 2019-21 Biennium Legislative Counsel Committee

Description	2015-17 Actuals	2017-19 Leg Adopted Budget	2017-19 Leg Approved Budget	2019-21 Agency Request Budget	2019-21 Governor's Budget	2019-21 Leg. Adopted Audit
3400 Other Funds Ltd	361,038	682,922	748,396	747,931	747,931	
TOTAL OTHER PAYROLL EXPENSES	\$3,604,809	\$4,716,169	\$4,880,316	\$4,921,681	\$4,921,681	
P.S. BUDGET ADJUSTMENTS		and the second sec				
3455 Vacancy Savings						
8000 General Fund		(142,347)	(142.347)			
3400 Other Funds Ltd	4	(276,978)	(276,978)	(276,978)	(276,978)	
All Funds	-	(419,325)	(419,325)	(276,978)	(276,978)	
3465 Reconciliation Adjustment						
8000 General Fund	-	(64,436)	(64,436)			
P.S. BUDGET ADJUSTMENTS						
8000 General Fund		(206,783)	(206,783)	1 A 1 A 1	-	
3400 Other Funds Ltd	-	(276,978)	(276,978)	(276,978)	(276,978)	
TOTAL P.S. BUDGET ADJUSTMENTS	-	(\$483,761)	(\$483,761)	(\$276,978)	(\$276,978)	
PERSONAL SERVICES	1	C.08				
8000 General Fund	10,105,189	11,501,642	11,653,218	12,478,810	12,478,810	
3200 Other Funds Non-Ltd	4,380	12,121	12,121	12,579	12,579	
3400 Other Funds Ltd	1,055,533	1,577,829	1,842,583	1,904,615	1,904,615	
TOTAL PERSONAL SERVICES	\$11,165,102	\$13,091,592	\$13,507,922	\$14,396,004	\$14,396,004	
SERVICES & SUPPLIES						
4100 Instate Travel						
8000 General Fund	124	109	109	113	113	
3200 Other Funds Non-Ltd	73	80	80	83	83	
All Funds	197	189	189	196	196	
/07/19 :43 AM		Page 6 of 25		BDV103A - Budge	et Support - Detail Re	venues & Expenditur BDV10

____ Agency Request

___X__ Governor's

____ Legislatively Adopted

Legislative Counsel Committee

Agency Number: 14200

Cross Reference Number: 14200-000-00-00-00000

Budget Support - Detail Revenues and Expenditures 2019-21 Biennium Legislative Counsel Committee

Description	2015-17 Actuals	2017-19 Leg Adopted Budget	2017-19 Leg Approved Budget	2019-21 Agency Request Budget	2019-21 Governor's Budget	2019-21 Leg. Adopted Audit
4125 Out of State Travel						
8000 General Fund	9,005	1,641	1,641	1,703	1,703	
4150 Employee Training						
8000 General Fund	21,044	41,375	41,375	42,947	42,947	
4175 Office Expenses						
8000 General Fund	72,709	207,190	640,374	664,708	658,852	
3200 Other Funds Non-Ltd	56,122	65,000	65,000	67,280	67,280	
All Funds	128,831	272,190	705,374	731,988	726,132	
4200 Telecommunications						
8000 General Fund	30,542	48,775	48,775	50,628	50,628	
4225 State Gov. Service Charges						
8000 General Fund	155,577	233,915	233,915	328,814	308,026	
3200 Other Funds Non-Ltd	1,626	a - 1994				
3400 Other Funds Ltd	33					
All Funds	157,236	233,915	233,915	328,814	308,026	
4250 Data Processing						
8000 General Fund	3,774	65,861	65,861	68,364	65,866	
3200 Other Funds Non-Ltd	41					
All Funds	3,815	65,861	65,861	68,364	65,866	
4275 Publicity and Publications						
3200 Other Funds Non-Ltd	374,287	428,000	428,000	445,200	445,200	
4300 Professional Services						
8000 General Fund	3,301	985	985	1,026	1,026	
/19		Page 7 of 25		BOV103A - Buda	et Support - Detail Re	venues & Expenditu

01/07/19 10:43 AM

____ Agency Request

__X__ Governor's

____ Legislatively Adopted

Budget Page 205

BDV103A

Legislative Counsel Committee

Agency Number: 14200

Cross Reference Number: 14200-000-00-00-00000

Budget Support - Detail Revenues and Expenditures 2019-21 Biennium Legislative Counsel Committee

Description	2015-17 Actuals	2017-19 Leg Adopted Budget	2017-19 Leg Approved Budget	2019-21 Agency Request Budget	2019-21 Governor's Budget	2019-21 Leg. Adopted Audi
3200 Other Funds Non-Ltd		13,712	13,712	14,288	14,288	
All Funds	3,301	14,697	14,697	15,314	15,314	
4315 IT Professional Services						
8000 General Fund	2,788		-	· · · · ·	÷	
3200 Other Funds Non-Ltd	26,972	5	-		-	
All Funds	29,760	0	-	÷ .	,	
4325 Attorney General						
8000 General Fund	5,793	5,341	5,341	6,417	6,035	£
4375 Employee Recruitment and Develop						
8000 General Fund	455	6,234	6,234	6,471	6,471	
4400 Dues and Subscriptions						
8000 General Fund	27,819	71,869	71,869	74,600	74,600	
4425 Facilities Rental and Taxes						
3200 Other Funds Non-Ltd	17,160	12,000	12,000	12,380	12,380	
4575 Agency Program Related S and S						
8000 General Fund	1,346	75,425	335,425	348,171	348,171	
3200 Other Funds Non-Ltd		4,000	4,000	4,000	4,000	
3400 Other Funds Ltd	Sec. 2	713	1,973	2,048	2,048	
All Funds	1,346	80,138	341,398	354,219	354,219	
4650 Other Services and Supplies						
8000 General Fund	768	a				
3200 Other Funds Non-Ltd	14,779	20,000	20,000	20,760	20,760	
3400 Other Funds Ltd	3,413	595	1,660	1,723	1,723	
/19		Page 8 of 25		BDV103A - Budg	et Support - Detail Re	venues & Expenditu

01/07/19 10:43 AM

____ Agency Request

__X__ Governor's

___ Legislatively Adopted

Budget Page 206

BDV103A

107BF02

Legislative Counsel Committee

Agency Number: 14200

Cross Reference Number: 14200-000-00-00-00000

Budget Support - Detail Revenues and Expenditures 2019-21 Biennium Legislative Counsel Committee

Description	2015-17 Actuals	2017-19 Leg Adopted Budget	2017-19 Leg Approved Budget	2019-21 Agency Request Budget	2019-21 Governor's Budget	2019-21 Leg. Adopted Audit
All Funds	18,960	20,595	21,660	22,483	22,483	
4700 Expendable Prop 250 - 5000						
8000 General Fund	9,458	115,887	115,887	120,291	120,291	
4715 IT Expendable Property						
8000 General Fund	62,307	176,716	176,716	183,431	183,431	
3200 Other Funds Non-Ltd	915	distant and the second				
All Funds	63,222	176,716	176,716	183,431	183,431	
SERVICES & SUPPLIES						
8000 General Fund	406,810	1,051,323	1,744,507	1,897,684	1,868,160	
3200 Other Funds Non-Ltd	491,975	542,792	542,792	563,991	563,991	
3400 Other Funds Ltd	3,446	1,308	3,633	3,771	3,771	
TOTAL SERVICES & SUPPLIES	\$902,231	\$1,595,423	\$2,290,932	\$2,465,446	\$2,435,922	
EXPENDITURES						
8000 General Fund	10,511,999	12,552,965	13,397,725	14,376,494	14,346,970	
3200 Other Funds Non-Ltd	496,355	554,913	554,913	576,570	576,570	
3400 Other Funds Ltd	1,058,979	1,579,137	1,846,216	1,908,386	1,908,386	
TOTAL EXPENDITURES	\$12,067,333	\$14,687,015	\$15,798,854	\$16,861,450	\$16,831,926	
REVERSIONS						
9900 Reversions						
8000 General Fund	(1,068,184)				,	
ENDING BALANCE						
3200 Other Funds Non-Ltd	571,828	360,035	342,956	140,341	140,341	
3400 Other Funds Ltd	1,001,340	666,538	416,538	776,337	776,337	
01/07/19 10:43 AM		Page 9 of 25		BDV103A - Budg	et Support - Detail Re	venues & Expenditur BDV10

____ Agency Request

__X__ Governor's

_ Legislatively Adopted

Legislative Counsel Committee


Agency Number: 14200

Budget Support - Detail Revenues and Expenditures 2019-21 Biennium

Cross Reference Number: 14200-000-00-00-00000

Legislative Counsel Committee

Description	2015-17 Actuals	2017-19 Leg Adopted Budget	2017-19 Leg Approved Budget	2019-21 Agency Request Budget	2019-21 Governor's Budget	2019-21 Leg. Adopted Audit
TOTAL ENDING BALANCE	\$1,573,168	\$1,026,573	\$759,494	\$916,678	\$916,678	1
AUTHORIZED POSITIONS						
8150 Class/Unclass Positions	57	58	58	58	58	
TOTAL AUTHORIZED POSITIONS	57	58	58	58	58	1
AUTHORIZED FTE				· · · · · · · · · · · · · · · · · · ·		
8250 Class/Unclass FTE Positions	47.60	50.84	50.84	51.08	51.08	
TOTAL AUTHORIZED FTE	47.60	50.84	50.84	51.08	51.08	P



Legislative Counsel Committee

Agency Number: 14200

Cross Reference Number: 14200-001-00-00-00000

Budget Support - Detail Revenues and Expenditures 2019-21 Biennium General Program

2015-17 Actuals	2017-19 Leg Adopted Budget	2017-19 Leg Approved Budget	2019-21 Agency Request Budget	2019-21 Governor's Budget	2019-21 Leg. Adopted Audit
			0		
602,890	602,891	602,891	901,341	901,341	
11,580,183	12,552,965	13,397,725	14,376,494	14,346,970	
301,896	200.000	200,000	273,700	273,700	
586,005	686,555	686,555	723,952	723,952	
	-	7,338	÷		
586,005	686,555	693,893	723,952	723,952	
\$586,005	\$686,555	\$693,893	\$723,952	\$723,952	1
11,580,183	12,552,965	13,397,725	14,376,494	14,346,970	
887,901	886,555	893,893	997,652	997,652	
\$12,468,084	\$13,439,520	\$14,291,618	\$15,374,146	\$15,344,622	5
	Page 11 of 25		BDV103A - Budg	et Support - Detail Re	venues & Expenditu
	602,890 11,580,183 301,896 586,005 586,005 586,005 11,580,183 887,901	Adopted Budget 602,890 602,891 11,580,183 12,552,965 301,896 200,000 586,005 686,555 586,005 686,555 586,005 5866,555 11,580,183 12,552,965 11,580,183 12,552,965 586,005 686,555 11,580,183 12,552,965 867,901 886,555 \$12,468,084 \$13,439,520	Adopted Budget Approved Budget 602,890 602,891 602,891 11,580,183 12,552,965 13,397,725 301,896 200,000 200,000 586,005 686,555 686,555 586,005 686,555 683,893 586,005 686,555 5693,893 11,580,183 12,552,965 13,397,725 586,005 686,555 5693,893 586,005 5686,555 5693,893 11,580,183 12,552,965 13,397,725 887,901 886,555 893,893 \$11,2468,084 \$13,439,520 \$14,291,618	Adopted Budget Approved Budget Request Budget 602,890 602,891 602,891 901,341 11,580,183 12,552,965 13,397,725 14,376,494 301,896 200,000 200,000 273,700 586,005 686,555 686,555 723,952 - - 7,338 - 586,005 686,555 893,893 723,952 586,005 686,555 \$693,893 723,952 11,580,183 12,552,965 13,397,725 14,376,494 586,005 686,555 \$693,893 723,952 11,580,183 12,552,965 13,397,725 14,376,494 887,901 886,555 893,893 997,652 \$11,580,183 12,552,965 13,397,725 14,376,494 887,901 886,555 893,893 997,652 \$12,468,084 \$13,439,520 \$14,291,618 \$15,374,146	Adopted Budget Approved Budget Request Budgét Governor's Budget 602,890 602,891 602,891 901,341 901,341 11,580,183 12,552,965 13,397,725 14,376,494 14,346,970 301,896 200,000 200,000 273,700 273,700 586,005 686,565 896,555 723,952 723,952 586,005 686,565 893,893 723,952 723,952 586,005 686,565 \$993,893 723,952 723,952 586,005 686,555 \$993,893 \$723,952 723,952 11,580,183 12,552,965 13,397,725 14,376,494 14,346,970 586,005 686,555 \$993,893 \$723,952 \$723,952 11,580,183 12,552,965 13,397,725 14,376,494 14,346,970 887,901 886,655 893,893 997,652 997,652 \$11,580,183 12,552,965 13,397,725 14,376,494 14,346,970 887,901 886,655 893,893 99

____ Agency Request

__X__ Governor's

_ Legislatively Adopted

Budget Page 209

107BF02

Legislative Counsel Committee

Agency Number: 14200

Cross Reference Number: 14200-001-00-00-00000

Budget Support - Detail Revenues and Expenditures 2019-21 Biennium General Program

Description	2015-17 Actuals	2017-19 Leg Adopted Budget	2017-19 Leg Approved Budget	2019-21 Agency Request Budget	2019-21 Governor's Budget	2019-21 Leg. Adopted Audit
8000 General Fund	11,580,183	12,552,965	13,397,725	14,376,494	14,346,970	
3400 Other Funds Ltd	1,490,791	1,489,446	1,496,784	1,898,993	1,898,993	
TOTAL AVAILABLE REVENUES	\$13,070,974	\$14,042,411	\$14,894,509	\$16,275,487	\$16,245,963	
EXPENDITURES						
PERSONAL SERVICES						
SALARIES & WAGES						
3110 Class/Unclass Sal. and Per Diem						
8000 General Fund	6,859,086	7,666,917	7,719,820	8,296,482	8,296,482	
3400 Other Funds Ltd	388,844	445,992	448,945	478,494	478,494	
All Funds	7,247,930	8,112,909	8,168,765	8,774,976	8,774,976	
3160 Temporary Appointments						
8000 General Fund	1,891				+	
3400 Other Funds Ltd		103,621	298,021	309,346	309,346	
All Funds	1,891	103,621	298,021	309,346	309,346	
3170 Overtime Payments						
8000 General Fund	343	9,181	9,181	9,530	9,530	
3190 All Other Differential						
8000 General Fund	436	0 ÷				
SALARIES & WAGES						
8000 General Fund	6,861,756	7,676,098	7,729,001	8,306,012	8,306,012	
3400 Other Funds Ltd	388,844	549,613	746,966	787,840	787,840	
TOTAL SALARIES & WAGES	\$7,250,600	\$8,225,711	\$8,475,967	\$9,093,852	\$9,093,852	1

01/07/19 10:43 AM Page 12 of 25

BDV103A - Budget Support - Detail Revenues & Expenditures BDV103A

__X__ Governor's

Legislatively Adopted

Legislative Counsel Committee

Agency Number: 14200

Budget Support - Detail Revenues and Expenditures 2019-21 Biennium General Program

Description	2015-17 Actuals	2017-19 Leg Adopted Budget	2017-19 Leg Approved Budget	2019-21 Agency Request Budget	2019-21 Governor's Budget	2019-21 Leg. Adopted Audi
3210 Empl. Rel. Bd. Assessments						
8000 General Fund	1,981	2,453	2,453	2,640	2,640	
3400 Other Funds Ltd	114	155	155	166	166	
All Funds	2,095	2,608	2,608	2,806	2,806	
3220 Public Employees' Retire Cont						
8000 General Fund	1,047,217	1,465,367	1,492,874	1,409,530	1,409,530	
3400 Other Funds Ltd	72,403	85,145	86,678	81,205	81,205	
All Funds	1,119,620	1,550,512	1 579,552	1,490,735	1,490,735	
3221 Pension Obligation Bond						
8000 General Fund	409,123	418,069	436,087	468,105	468,105	
3400 Other Funds Ltd	23,781	25,884	25,337	26,968	26,968	
All Funds	432,904	443,953	461,424	495,073	495,073	
3230 Social Security Taxes						
8000 General Fund	503,909	572,130	572,130	620,497	620,497	
3400 Other Funds Ltd	29,169	42,048	56,920	60,273	60,273	
All Funds	533,078	614,178	629,050	680,770	680,770	
3240 Unemployment Assessments						
8000 General Fund	14,914	87,017	87,017	90,324	90,324	
3250 Worker's Comp. Assess. (WCD)						
8000 General Fund	2,505	2,968	2,968	2,504	2,504	
3400 Other Funds Ltd	134	188	188	164	164	
All Funds	2,639	3,156	3,156	2,668	2,668	
3260 Mass Transit Tax						
19 AM		Page 13 of 25		BDV103A - Budg	et Support - Detail Re	venues & Expendit BDV

Cross Reference Number: 14200-001-00-00-00000

____ Agency Request

___X__ Governor's

___ Legislatively Adopted

Legislative Counsel Committee

Agency Number: 14200

Budget Support - Detail Revenues and Expenditures 2019-21 Biennium General Program

43,219 3,276 46,495	43,219 4,442	49,834		
Street.	4,442		49,834	
46,495		4,659	4,659	
	47,661	54,493	54,493	
1,433,448	1,486,596	1,521,708	1,521,708	
91,674	95,073	96,756	96,756	
1,525,122	1,581,669	1,618,464	1,618,464	
7,656	7,656	7,656	7,656	
23,617	60,854	60,854	60,854	
31,273	68,510	68,510	68,510	
4,032,327	4,131,000	4,172,798	4,172,798	
271,987	329,647	331,045	331,045	
\$4,304,314	\$4,460,647	\$4,503,843	\$4,503,843	
(142,347)	(142,347)			
(64,436)	(64,436)			
(206,783)	(206,783)	÷	~	
(\$206,783)	(\$206,783)	+		
	1	(\$206,783) (\$206,783)	(\$206,783) (\$206,783)	(\$206,783) (\$206,783) -

Cross Reference Number: 14200-001-00-00-00000

____ Agency Request

__X__ Governor's

_ Legislatively Adopted

Legislative Counsel Committee

Agency Number: 14200

Cross Reference Number: 14200-001-00-00-00000

Budget Support - Detail Revenues and Expenditures 2019-21 Biennium **General Program**

Description	2015-17 Actuals	2017-19 Leg Adopted Budget	2017-19 Leg Approved Budget	2019-21 Agency Request Budget	2019-21 Governor's Budget	2019-21 Leg. Adopted Audit
PERSONAL SERVICES						
8000 General Fund	10,105,189	11,501,642	11,653,218	12,478,810	12,478,810	
3400 Other Funds Ltd	586,005	821,600	1,076,613	1,118,885	1,118,885	
TOTAL PERSONAL SERVICES	\$10,691,194	\$12,323,242	\$12,729,831	\$13,597,695	\$13,597,695	
SERVICES & SUPPLIES						
4100 Instate Travel						
8000 General Fund	124	109	109	113	113	
4125 Out of State Travel						
8000 General Fund	9,005	1,641	1,641	1,703	1,703	
4150 Employee Training						
8000 General Fund	21,044	41,375	41,375	42,947	42,947	
4175 Office Expenses						
8000 General Fund	72,709	207,190	640,374	664,708	658,852	
4200 Telecommunications						
8000 General Fund	30,542	48,775	48,775	50,628	50,628	
4225 State Gov. Service Charges						
8000 General Fund	155,577	233,915	233,915	328,814	308,026	
3400 Other Funds Ltd	33					
All Funds	155,610	233,915	233,915	328,814	308,026	
4250 Data Processing						
8000 General Fund	3,774	65,861	65,861	68,364	65,866	
4300 Professional Services						
8000 General Fund	3,301	985	985	1,026	1,026	
07/19 43 AM		Page 15 of 25		BDV103A - Budge	et Support - Detail Re	venues & Expenditu BDV10

Agency Request

__X__ Governor's

Legislatively Adopted

Legislative Counsel Committee

Agency Number: 14200

Budget Support - Detail Revenues and Expenditures 2019-21 Biennium General Program

Description	2015-17 Actuals	2017-19 Leg Adopted Budget	2017-19 Leg Approved Budget	2019-21 Agency Request Budget	2019-21 Governor's Budget	2019-21 Leg. Adopted Audit
4315 IT Professional Services				0		
8000 General Fund	2,788	1 (E)	-			
4325 Attorney General						
8000 General Fund	5,793	5,341	5,341	6,417	6,035	
4375 Employee Recruitment and Develop						
8000 General Fund	455	6,234	6,234	6,471	6,471	
4400 Dues and Subscriptions						
8000 General Fund	27,819	71,869	71,869	74,600	74,600	
4575 Agency Program Related S and S						
8000 General Fund	1,346	75,425	335,425	348,171	348,171	
3400 Other Funds Ltd		713	1,973	2,048	2,048	
All Funds	1,346	76,138	337,398	350,219	350,219	×
4650 Other Services and Supplies						
8000 General Fund	768	C				
3400 Other Funds Ltd	3,413	595	1,660	1,723	1,723	
All Funds	4,181	595	1,660	1,723	1,723	
4700 Expendable Prop 250 - 5000						
8000 General Fund	9,458	115,887	115,887	120,291	120,291	
4715 IT Expendable Property						
8000 General Fund	62,307	176,716	176,716	183,431	183,431	
ERVICES & SUPPLIES						
8000 General Fund	406,810	1,051,323	1,744,507	1,897,684	1,868,160	
3400 Other Funds Ltd	3,446	1,308	3,633	3,771	3,771	
7/19 3 AM		Page 16 of 25		BDV103A - Budg	et Support - Detail Re	venues & Expenditu BDV1

Cross Reference Number: 14200-001-00-00-00000

____ Agency Request

___X__ Governor's

__ Legislatively Adopted

Legislative Counsel Committee

Agency Number: 14200

Cross Reference Number: 14200-001-00-00-00000

Budget Support - Detail Revenues and Expenditures 2019-21 Biennium General Program

2015-17 Actuals 2017-19 Leg 2017-19 Leg 2019-21 Agency 2019-21 2019-21 Leg. Adopted Budget Approved **Request Budget** Governor's Adopted Audit Description Budget Budget TOTAL SERVICES & SUPPLIES \$410,256 \$1.052,631 \$1,748,140 \$1,901.455 \$1,871,931 EXPENDITURES 8000 General Fund 10,511,999 12,552,965 13,397,725 14,376,494 14,346,970 3400 Other Funds Ltd 589,451 822,908 1,080,246 1,122,656 1,122,656 TOTAL EXPENDITURES \$11,101,450 \$13,375,873 \$14,477,971 \$15,499,150 \$15,469,626 REVERSIONS 9900 Reversions (1,068,184) 8000 General Fund ENDING BALANCE 901,340 666,538 416,538 776,337 776,337 3400 Other Funds Ltd TOTAL ENDING BALANCE \$901,340 \$666,538 \$416,538 \$776,337 \$776,337 AUTHORIZED POSITIONS 8150 Class/Unclass Positions 45 46 46 46 46 TOTAL AUTHORIZED POSITIONS 45 46 46 46 46 AUTHORIZED FTE 42.52 8250 Class/Unclass FTE Positions 45.76 45.76 46.00 46.00 TOTAL AUTHORIZED FTE 42.52 45.76 45.76 46.00 46.00

9-21				107BF02
	Agency Request	X Governor's	Legislatively Adopted	Budget Page 21
10;43 AM				BDV103A
01/07/19		Page 17 of 25	BDV103A - Budget Suppor	t - Detail Revenues & Expenditures

Legislative Counsel Committee

Agency Number: 14200

Cross Reference Number: 14200-002-00-00-00000

Budget Support - Detail Revenues and Expenditures	
2019-21 Biennium	
ORS Publications	

599,746			-		
599,746					
599,746					
	500,000	500,000	500,000	500,000	
(102,417)				-	
497,329	500,000	500,000	500,000	500,000	
\$497,329	\$500,000	\$500,000	\$500,000	\$500,000	1
1,594,645	1,700,000	1,700,000	1,600,000	1,600,000	
	59,154	59,154			
1,255,533	1,601,938	1,619,017	1,609,682	1,609,682	
1,255,533	1,661,092	1,678,171	1,609,682	1,609,682	
1,594,645	1,759,154	1,759,154	1,600,000	1,600,000	
1,255,533	1,601,938	1,619,017	1,609,682	1,609,682	
\$2,850,178	\$3,361,092	\$3,378,171	\$3,209,682	\$3,209,682	
	Page 18 of 25		BOUIDIA Bude	al Support - Datall Par	venues & Evoenditur
	1,594,645 1,255,533 1,255,533 1,594,645 1,255,533	1,594,645 1,700,000 . 59,154 1,255,533 1,601,938 1,255,533 1,661,092 1,594,645 1,759,154 1,255,533 1,601,938 \$2,850,178 \$3,361,092	1,594,645 1,700,000 1,700,000 . 59,154 59,154 1,255,533 1,601,938 1,619,017 1,255,533 1,661,092 1,678,171 1,594,645 1,759,154 1,759,154 1,255,533 1,601,938 1,619,017 \$2,850,178 \$3,361,092 \$3,378,171	1,594,645 1,700,000 1,700,000 1,600,000 . 59,154 59,154 - 1,255,533 1,601,938 1,619,017 1,609,682 1,255,533 1,661,092 1,678,171 1,609,682 1,594,645 1,759,154 1,759,154 1,600,000 1,255,533 1,601,938 1,619,017 1,609,682 \$2,850,178 \$3,361,092 \$3,378,171 \$3,209,682	1,594,645 1,700,000 1,700,000 1,600,000 1,600,000 . 59,154 59,154 . . 1,255,533 1,601,938 1,619,017 1,609,682 1,609,682 1,255,533 1,661,092 1,678,171 1,609,682 1,609,682 1,594,645 1,759,154 1,759,154 1,600,000 1,600,000 1,255,533 1,601,938 1,619,017 1,609,682 1,609,682 1,594,645 1,759,154 1,759,154 1,609,682 1,600,000 1,255,533 1,601,938 1,619,017 1,609,682 1,609,682 1,255,533 1,601,938 1,619,017 1,609,682 1,609,682 1,255,533 1,601,938 1,619,017 1,609,682 1,609,682 \$2,850,178 \$3,361,092 \$3,378,171 \$3,209,682 \$3,209,682

____ Agency Request

__X__ Governor's

_Legislatively Adopted

Legislative Counsel Committee

Agency Number: 14200

Cross Reference Number: 14200-002-00-00-00000

Budget Support - Detail Revenues and Expenditures 2019-21 Biennium ORS Publications

Description	2015-17 Actuals	2017-19 Leg Adopted Budget	2017-19 Leg Approved Budget	2019-21 Agency Request Budget	2019-21 Governor's Budget	2019-21 Leg. Adopted Audit
3200 Other Funds Non-Ltd	(1,155,533)	(1,501,938)	(1,519,017)	(1,509,682)	(1,509,682)	
3400 Other Funds Ltd	(686,005)	(845,709)	(845,709)	(823,952)	(823,952)	
All Funds	(1,841,538)	(2,347,647)	(2,364,726)	(2,333,634)	(2,333,634)	
2020 Transfer Out - Indirect Cost						
3400 Other Funds Ltd	(e	-	(7,338)	-		
TRANSFERS OUT						
3200 Other Funds Non-Ltd	(1,155,533)	(1,501,938)	(1,519,017)	(1,509,682)	(1,509,682)	
3400 Other Funds Ltd	(686,005)	(845,709)	(853,047)	(823,952)	(823,952)	
TOTAL TRANSFERS OUT	(\$1,841,538)	(\$2,347,647)	(\$2,372.064)	(\$2,333,634)	(\$2,333,634)	
AVAILABLE REVENUES						
3200 Other Funds Non-Ltd	936,441	757,216	740,137	590,318	590,318	
3400 Other Funds Ltd	569,528	756,229	765,970	785,730	785,730	
TOTAL AVAILABLE REVENUES	\$1,505,969	\$1,513,445	\$1,506,107	\$1,376,048	\$1,376,048	
EXPENDITURES						
PERSONAL SERVICES						
SALARIES & WAGES						
3110 Class/Unclass Sal. and Per Diem						
3400 Other Funds Ltd	305,651	547,272	549,199	570,822	570,822	
3160 Temporary Appointments						
3200 Other Funds Non-Ltd	4,042	11,201	11,201	11,627	11,627	
3400 Other Funds Ltd		75,000	75,000	75,000	75,000	
All Funds	4,042	86,201	86,201	86,627	86,627	
SALARIES & WAGES	Q.1				19 M - 20	
01/07/19 10:43 AM		Page 19 of 25		BDV103A - Budg	et Support - Detail Re	venues & Expenditur BDV10:
and the form						

____ Agency Request

__X__ Governor's

___ Legislatively Adopted

Legislative Counsel Committee

Agency Number: 14200

Budget Support - Detail Revenues and Expenditures 2019-21 Biennium ORS Publications

Description	2015-17 Actuals	2017-19 Leg Adopted Budget	2017-19 Leg Approved Budget	2019-21 Agency Request Budget	2019-21 Governor's Budget	2019-21 Leg. Adopted Audi
3200 Other Funds Non-Ltd	4,042	11,201	11,201	11,627	11,627	1
3400 Other Funds Ltd	305,651	622,272	624,199	645,822	645,822	
TOTAL SALARIES & WAGES	\$309,693	\$633,473	\$635,400	\$657,449	\$657,449	
OTHER PAYROLL EXPENSES						
3210 Empl. Rel. Bd. Assessments						
3400 Other Funds Ltd	132	346	346	370	370	
3220 Public Employees' Retire Cont						
3400 Other Funds Ltd	56,247	104,472	105,438	96,870	96,870	
3221 Pension Obligation Bond						
3400 Other Funds Ltd	17,846	31,762	31,091	32,171	32,171	
3230 Social Security Taxes						
3200 Other Funds Non-Ltd	309	857	857	889	889	
3400 Other Funds Ltd	22,832	47,606	47,606	49,406	49,406	
All Funds	23,141	48,463	48,463	50,295	50,295	
3250 Worker's Comp. Assess. (WCD)						
3200 Other Funds Non-Ltd	4	1.1				
3400 Other Funds Ltd	131	418	418	356	356	
All Funds	135	418	418	356	356	
3260 Mass Transit Tax						
3200 Other Funds Non-Ltd	25	63	63	63	63	
3400 Other Funds Ltd	1,834	3,735	3,735	3,875	3,875	
All Funds	1,859	3,798	3,798	3,938	3,938	
3270 Flexible Benefits						
19 AM		Page 20 of 25		BDV103A - Budge	et Support - Detail Re	venues & Expenditu BDV1

Cross Reference Number: 14200-002-00-00-00000

____ Agency Request

__X__ Governor's

___ Legislatively Adopted

Legislative Counsel Committee

Agency Number: 14200

Cross Reference Number: 14200-002-00-000000

Budget Support - Detail Revenues and Expenditures 2019-21 Biennium **ORS** Publications

Description	2015-17 Actuals	2017-19 Leg Adopted Budget	2017-19 Leg Approved Budget	2019-21 Agency Request Budget	2019-21 Governor's Budget	2019-21 Leg. Adopted Audit
3400 Other Funds Ltd	64,855	202,794	210,313	214,036	214,036	1
3280 Other OPE						
3400 Other Funds Ltd		19,802	19,802	19,802	19,802	
OTHER PAYROLL EXPENSES						
3200 Other Funds Non-Ltd	-338	920	920	952	952	
3400 Other Funds Ltd	163,877	410,935	418,749	416,886	416,886	
TOTAL OTHER PAYROLL EXPENSES	\$164,215	\$411,855	\$419,669	\$417,838	\$417,838	1
P.S. BUDGET ADJUSTMENTS						
3455 Vacancy Savings						
3400 Other Funds Ltd		(276,978)	(276,978)	(276,978)	(276,978)	
PERSONAL SERVICES						
3200 Other Funds Non-Ltd	4,380	12,121	12,121	12,579	12,579	
3400 Other Funds Ltd	469,528	756,229	765,970	785,730	785,730	
TOTAL PERSONAL SERVICES	\$473,908	\$768,350	\$778,091	\$798,309	\$798,309	
SERVICES & SUPPLIES						
4100 Instate Travel						
3200 Other Funds Non-Ltd	73	80	80	83	83	
4175 Office Expenses						
3200 Other Funds Non-Ltd	56,122	60,000	60,000	62,280	62,280	
4225 State Gov. Service Charges						
3200 Other Funds Non-Ltd	1,626		-		-	
4250 Data Processing						
3200 Other Funds Non-Ltd	- 41	- P.				
/07/19		Page 21 of 25		BOV103A - Budg	et Support - Detail Re	venues & Expenditu BDV1(

Agency Request

___X__ Governor's

Legislatively Adopted

Legislative Counsel Committee

Agency Number: 14200

Cross Reference Number: 14200-002-00-000000

Budget Support - Detail Revenues and Expenditures 2019-21 Biennium ORS Publications

Description	2015-17 Actuals	2017-19 Leg Adopted Budget	2017-19 Leg Approved Budget	2019-21 Agency Request Budget	2019-21 Governor's Budget	2019-21 Leg. Adopted Audit
4275 Publicity and Publications						
3200 Other Funds Non-Ltd	345,750	400,000	400,000	415,200	415,200	
4300 Professional Services						
3200 Other Funds Non-Ltd	-	13,712	13,712	14,288	14,288	
4315 IT Professional Services						
3200 Other Funds Non-Ltd	25,985	2 () () () ()				
4425 Facilities Rental and Taxes						
3200 Other Funds Non-Ltd	17,160	10,000	10,000	10,380	10,380	
4650 Other Services and Supplies						
3200 Other Funds Non-Ltd	14,779	20,000	20,000	20,760	20,760	
4715 IT Expendable Property						
3200 Other Funds Non-Ltd	915	-		1	-	
SERVICES & SUPPLIES						
3200 Other Funds Non-Ltd	462,451	503,792	503,792	522,991	522,991	
TOTAL SERVICES & SUPPLIES	\$462,451	\$503,792	\$503,792	\$522,991	\$522,991	
EXPENDITURES						
3200 Other Funds Non-Ltd	466,831	515,913	515,913	535,570	535,570	
3400 Other Funds Ltd	469,528	756,229	765,970	785,730	785,730	
TOTAL EXPENDITURES	\$936,359	\$1,272,142	\$1,281,883	\$1,321,300	\$1,321,300	
ENDING BALANCE		- 1,				
3200 Other Funds Non-Ltd	469,610	241,303	224,224	54,748	54,748	
3400 Other Funds Ltd	100,000					
TOTAL ENDING BALANCE	\$569,610	\$241,303	\$224,224	\$54,748	\$54,748	T
				-		
01/07/19		Page 22 of 25		BUVIUSA - Budg	et Support - Detail Re	venues & Expenditur

01/07/19 10:43 AM

3DV103A - Budget Support - Detail Revenues & Expenditures BDV103A

____ Agency Request

__X__ Governor's

Legislatively Adopted


Legislative Counsel Committee

Agency Number: 14200

Budget Support - Detail Revenues and Expenditures 2019-21 Biennium **ORS** Publications

Cross Reference Number: 14200-002-00-00-00000

Description	2015-17 Actuals	2017-19 Leg Adopted Budget	2017-19 Leg Approved Budget	2019-21 Agency Request Budget	2019-21 Governor's Budget	2019-21 Leg. Adopted Audit
AUTHORIZED POSITIONS						
8150 Class/Unclass Positions	12	12	12	12	12	
TOTAL AUTHORIZED POSITIONS	12	12	12	12	12	
AUTHORIZED FTE						
8250 Class/Unclass FTE Positions	5.08	5.08	5.08	5.08	5.08	
TOTAL AUTHORIZED FTE	5.08	5.08	5.08	5.08	5.08	F



Legislative Counsel Committee

Agency Number: 14200

Budget Support - Detail Revenues and Expenditures 2019-21 Biennium Legislative Publications

Description	2015-17 Actuals	2017-19 Leg Adopted Budget	2017-19 Leg Approved Budget	2019-21 Agency Request Budget	2019-21 Governor's Budget	2019-21 Leg. Adopted Audit
BEGINNING BALANCE						
0025 Beginning Balance						
3200 Other Funds Non-Ltd	125,232	125,232	125,232	102,218	102.218	
REVENUE CATEGORIES						
SALES INCOME						
0705 Sales Income						
3200 Other Funds Non-Ltd	6,510	32,500	32,500	24,375	24,375	
AVAILABLE REVENUES						
3200 Other Funds Non-Ltd	131,742	157,732	157,732	126,593	126,593	
TOTAL AVAILABLE REVENUES	\$131,742	\$157,732	\$157,732	\$126,593	\$126,593	
EXPENDITURES						
SERVICES & SUPPLIES						
4175 Office Expenses						
3200 Other Funds Non-Ltd		5,000	5,000	5,000	5,000	
4275 Publicity and Publications						
3200 Other Funds Non-Ltd	28,537	28,000	28,000	30,000	30,000	
4315 IT Professional Services						
3200 Other Funds Non-Ltd	987					
4425 Facilities Rental and Taxes						
3200 Other Funds Non-Ltd		2,000	2,000	2,000	2,000	
4575 Agency Program Related S and S						
3200 Other Funds Non-Ltd	-	4,000	4,000	4,000	4,000	
SERVICES & SUPPLIES						
01/07/19 10:43 AM		Page 24 of 25	1	BDV103A - Budge	et Support - Detail Re	venues & Expenditu BDV10

Cross Reference Number: 14200-004-00-00-00000

____ Agency Request

__X__ Governor's

___ Legislatively Adopted


Legislative Counsel Committee

Agency Number: 14200

Budget Support - Detail Revenues and Expenditures 2019-21 Biennium Legislative Publications

Cross Reference Number: 14200-004-00-00-00000

Description	2015-17 Actuals	2017-19 Leg Adopted Budget	2017-19 Leg Approved Budget	2019-21 Agency Request Budget	2019-21 Governor's Budget	2019-21 Leg. Adopted Audit
3200 Other Funds Non-Ltd	29,524	39,000	39,000	41,000	41,000	
TOTAL SERVICES & SUPPLIES	\$29,524	\$39,000	\$39,000	\$41,000	\$41,000	
ENDING BALANCE		and the second s				
3200 Other Funds Non-Ltd	102,218	118,732	118,732	85,593	85,593	
TOTAL ENDING BALANCE	\$102,218	\$118,732	\$118,732	\$85,593	\$85,593	



This Page Intentionally Left Blank

____ Agency Request

__X__ Governor's

_ Legislatively Adopted

Legislative Counsel Committee

Agency Number: 14200

Version / Column Comparison Report - Detail 2019-21 Biennium General Program

			Column 1	Column 1 to Column 2
	Column 1	Column 2		
BEGINNING BALANCE				
0025 Beginning Balance				
3400 Other Funds Ltd	901,341	901,341	0	-
REVENUE CATEGORIES				
GENERAL FUND APPROPRIATION				
0050 General Fund Appropriation				
8000 General Fund	14,038,595	14,038,595	0	
CHARGES FOR SERVICES				
0410 Charges for Services				
3400 Other Funds Ltd	273,700	273,700	0	
TRANSFERS IN				
1010 Transfer In - Intrafund				
3400 Other Funds Ltd	722,126	722,126	0	
TOTAL REVENUES				
8000 General Fund	14,038,595	14,038,595	0	
3400 Other Funds Ltd	995,826	995,826	0	
TOTAL REVENUES	\$15,034,421	\$15,034,421	0	
AVAILABLE REVENUES				
8000 General Fund	14,038,595	14,038,595	0	
3400 Other Funds Ltd	1,897,167	1,897,167	0	
TOTAL AVAILABLE REVENUES	\$15,935,762	\$15,935,762	0	
EXPENDITURES				
PERSONAL SERVICES				
SALARIES & WAGES				
1/07/19	Page 1 of 1	1	ANA100A - Version / Col	lumn Comparison Report - Deta
0:43 AM	- To 10			ANA100

Cross Reference Number:14200-001-00-00-00000

____ Agency Request

__X__ Governor's

__ Legislatively Adopted

Legislative Counsel Committee

Agency Number: 14200

Cross Reference Number:14200-001-00-00-00000

Version / Column Comparison Report - Detail 2019-21 Biennium General Program

Description	Agency Request Budget (V-01) 2019-21 Base Budget	Governor's Budget (Y-01) 2019-21 Base Budget	Column 2 minus Column 1	% Change from Column 1 to Column 2
	Column 1	Column 2		
3110 Class/Unclass Sal. and Per Diem				
8000 General Fund	8,296,482	8,296,482	0	
3400 Other Funds Ltd	478,494	478,494	0	
All Funds	8,774,976	8,774,976	0	
3160 Temporary Appointments				
3400 Other Funds Ltd	298,021	298,021	0	
3170 Overtime Payments				
8000 General Fund	9,181	9,181	0	
TOTAL SALARIES & WAGES				
8000 General Fund	8,305,663	8,305,663	0	
3400 Other Funds Ltd	776,515	776,515	0	
TOTAL SALARIES & WAGES	\$9,082,178	\$9,082,178	0	
OTHER PAYROLL EXPENSES				
3210 Empl. Rel. Bd. Assessments				
8000 General Fund	2,640	2,640	0	
3400 Other Funds Ltd	166	166	0	
All Funds	2,806	2,806	0	
3220 Public Employees' Retire Cont				
8000 General Fund	1,409,471	1,409,471	0	
3400 Other Funds Ltd	81,205	81,205	0	
All Funds	1,490,676	1,490,676	0	
3221 Pension Obligation Bond				
8000 General Fund	436,087	436,087	0	
3400 Other Funds Ltd	25,337	25,337	0	
9	Page 2 of 1	1	ANA100A - Version / Co	lumn Comparison Report - De

10:43 AM

_____ Agency Request

___X__ Governor's

_ Legislatively Adopted

Budget Page 226

ANA100A

Legislative Counsel Committee

Agency Number: 14200

Cross Reference Number:14200-001-00-00-00000

Version / Column Comparison Report - Detail 2019-21 Biennium General Program

Description	Agency Request Budget (V-01) 2019-21 Base Budget	Governor's Budget (Y-01) 2019-21 Base Budget	Column 2 minus Column 1	% Change from Column 1 to Column 2
	Column 1	Column 2		
All Funds	461,424	461,424	0.	
3230 Social Security Taxes				
8000 General Fund	620,470	620,470	0	
3400 Other Funds Ltd	59,407	59,407	0	
All Funds	679,877	679,877	0	
3240 Unemployment Assessments				
8000 General Fund	87,017	87,017	0	
3250 Worker's Comp. Assess. (WCD)				
8000 General Fund	2,504	2,504	0	
3400 Other Funds Ltd	164	164	0	
All Funds	2,668	2,668	0	
3260 Mass Transit Tax				
8000 General Fund	43,219	43,219	0	
3400 Other Funds Ltd	4,442	4,442	0	
All Funds	47,661	47,661	0	
3270 Flexible Benefits				
8000 General Fund	1,521,708	1,521,708	0	
3400 Other Funds Ltd	96,756	96,756	0	
All Funds	1,618,464	1,618,464	0	
3280 Other OPE				
8000 General Fund	7,656	7,656	0	
3400 Other Funds Ltd	60,854	60,854	0	
All Funds	68,510	68,510	0	
TOTAL OTHER PAYROLL EXPENSES				
9	Page 3 of 1	1	ANA100A - Version / Co	lumn Comparison Report - Del

10:43 AM

_____ Agency Request

__X__ Governor's

_ Legislatively Adopted

ANA100A

Legislative Counsel Committee

Agency Number: 14200

Cross Reference Number:14200-001-00-00-00000

Version / Column Comparison Report - Detail 2019-21 Biennium General Program

Description	Agency Request Budget (V-01) 2019-21 Base Budget	Governor's Budget (Y-01) 2019-21 Base Budget	Column 2 minus Column 1	% Change from Column 1 to Column 2
	Column 1	Column 2		
8000 General Fund	4,130,772	4,130,772	0	
3400 Other Funds Ltd	328,331	328,331	0	
TOTAL OTHER PAYROLL EXPENSES	\$4,459,103	\$4,459,103	0	
P.S. BUDGET ADJUSTMENTS				
3455 Vacancy Savings				
8000 General Fund	(142,347)	(142,347)	0	
TOTAL PERSONAL SERVICES				
8000 General Fund	12,294,088	12,294,088	0	
3400 Other Funds Ltd	1,104,846	1,104,846	0	
TOTAL PERSONAL SERVICES	\$13,398,934	\$13,398,934	0	
SERVICES & SUPPLIES				
4100 Instate Travel				
8000 General Fund	109	109	0	
4125 Out of State Travel				
8000 General Fund	1,641	1,641	0	
4150 Employee Training				
8000 General Fund	41,375	41,375	0	
4175 Office Expenses				
8000 General Fund	640,374	640,374	0	
4200 Telecommunications				
8000 General Fund	48,775	48,775	0	
4225 State Gov. Service Charges				
8000 General Fund	233,915	233,915	0	
4250 Data Processing				
7/19	Page 4 of 1	1	ANA100A - Version / Co	lumn Comparison Report - De

10:43 AM

ANATODA - Version / Column Comparison Report - Datan ANATODA

____ Agency Request

___X__ Governor's

_ Legislatively Adopted

Legislative Counsel Committee

Agency Number: 14200

Cross Reference Number:14200-001-00-00-00000

Version / Column Comparison Report - Detail 2019-21 Biennium **General Program**

Description	Agency Request Budget (V-01) 2019-21 Base Budget	Governor's Budget (Y-01) 2019-21 Base Budget	Column 2 minus Column 1	% Change from Column 1 to Column 3
	Column 1	Column 2		
8000 General Fund	65,861	65,861	0	
4300 Professional Services				
8000 General Fund	985	985	0	
4325 Attorney General				
8000 General Fund	5,341	5,341	0	
4375 Employee Recruitment and Develop				
8000 General Fund	6,234	6,234	0	
4400 Dues and Subscriptions				
8000 General Fund	71,869	71,869	0	
4575 Agency Program Related S and S				
8000 General Fund	335,425	335,425	0	
3400 Other Funds Ltd	1,973	1,973	0	
All Funds	337,398	337,398	0	
4650 Other Services and Supplies				
3400 Other Funds Ltd	1,660	1,660	0	
4700 Expendable Prop 250 - 5000				
8000 General Fund	115,887	115,887	0	
4715 IT Expendable Property				
8000 General Fund	176,716	176,716	0	
TOTAL SERVICES & SUPPLIES				
8000 General Fund	1,744,507	1,744,507	0	
3400 Other Funds Ltd	3,633	3,633	Ó	
TOTAL SERVICES & SUPPLIES	\$1,748,140	\$1,748,140	0	C
LEXPENDITURES				
19	Page 5 of 1	1	ANA100A - Version / Co	lumn Comparison Report - De

10:43 AM

Agency Request

__X__ Governor's

Legislatively Adopted

Legislative Counsel Committee

Agency Number: 14200

Cross Reference Number:14200-001-00-000000

Version / Column Comparison Report - Detail 2019-21 Biennium General Program

Governor's Budget Agency Request Budget (V-01) (Y-01) % Change from Column 2 minus Description 2019-21 Base Budget 2019-21 Base Budget Column 1 to Column 2 Column 1 Column 1 Column 2 14,038,595 14,038,595 8000 General Fund 0 3400 Other Funds Ltd 1,108,479 1,108,479 0 \$15,147,074 \$15,147,074 TOTAL EXPENDITURES 0 ENDING BALANCE 788,688 788,688 3400 Other Funds Ltd 0 AUTHORIZED POSITIONS 8150 Class/Unclass Positions 46 46 0 AUTHORIZED FTE 46.00 46.00 8250 Class/Unclass FTE Positions 0

9-21				107BF02
	Agency Request	X Governor's	Legislatively Adopted	Budget Page 230
				100 C 100
10:43 AM				ANA100A
01/07/19		Page 6 of 11	ANA100A - Version /	Column Comparison Report - Detail

Legislative Counsel Committee

Agency Number: 14200

Cross Reference Number:14200-002-00-000000

Version / Column Comparison Report - Detail 2019-21 Biennium **ORS** Publications

Description	Agency Request Budget (V-01) 2019-21 Base Budget	Governor's Budget (Y-01) 2019-21 Base Budget	Column 2 minus Column 1	% Change from Column 1 to Column 2
	Column 1	Column 2		
BEGINNING BALANCE				
0025 Beginning Balance				
3200 Other Funds Non-Ltd	500,000	500,000	0	
REVENUE CATEGORIES				
SALES INCOME				
0705 Sales Income				
3200 Other Funds Non-Ltd	1,600,000	1,600,000	0	
TRANSFERS IN				
1010 Transfer In - Intrafund				
3400 Other Funds Ltd	1,609,682	1,609,682	0	
TOTAL REVENUES				
3200 Other Funds Non-Ltd	1,600,000	1,600,000	0	
3400 Other Funds Ltd	1,609,682	1,609,682	0	
TOTAL REVENUES	\$3,209,682	\$3,209,682	0	-
TRANSFERS OUT				
2010 Transfer Out - Intrafund				
3200 Other Funds Non-Ltd	(1,509,682)	(1,509,682)	0	
3400 Other Funds Ltd	(823,952)	(823,952)	0	
All Funds	(2,333,634)	(2,333,634)	0	
AVAILABLE REVENUES				
3200 Other Funds Non-Ltd	590,318	590,318	0	
3400 Other Funds Ltd	785,730	785,730	0	
TOTAL AVAILABLE REVENUES	\$1,376,048	\$1,376,048	0	
EXPENDITURES				
01/07/19	Page 7 of 1	1	ANA100A - Version / Co	lumn Comparison Report - Deta
10:43 AM				ANA100

Agency Request

__X__ Governor's

Legislatively Adopted

Legislative Counsel Committee

Agency Number: 14200

Cross Reference Number:14200-002-00-000000

Version / Column Comparison Report - Detail 2019-21 Biennium **ORS** Publications

Description	Agency Request Budget (V-01) 2019-21 Base Budget	Governor's Budget (Y-01) 2019-21 Base Budget	Column 2 minus Column 1	% Change from Column 1 to Column 2
	Column 1	Column 2		
PERSONAL SERVICES				
SALARIES & WAGES				
3110 Class/Unclass Sal. and Per Diem				
3400 Other Funds Ltd	570,822	570,822	σ	
3160 Temporary Appointments				
3200 Other Funds Non-Ltd	11,627	11,627	0	
3400 Other Funds Ltd	75,000	75,000	0	
All Funds	86,627	86,627	0	
TOTAL SALARIES & WAGES				
3200 Other Funds Non-Ltd	11,627	11,627	0	
3400 Other Funds Ltd	645,822	645,822	0	
TOTAL SALARIES & WAGES	\$657,449	\$657,449	0	
OTHER PAYROLL EXPENSES				
3210 Empl. Rel. Bd. Assessments				
3400 Other Funds Ltd	370	370	0	
3220 Public Employees' Retire Cont				
3400 Other Funds Ltd	96,870	96,870	0	
3221 Pension Obligation Bond				
3400 Other Funds Ltd	31,091	31,091	0	
3230 Social Security Taxes				
3200 Other Funds Non-Ltd	889	889	0	
3400 Other Funds Ltd	49,406	49,406	0	
All Funds	50,295	50,295	0	
3250 Worker's Comp. Assess. (WCD)				
/19	Page 8 of 1	1	ANA100A - Version / Col	umn Comparison Report - Det

Agency Request

__X__ Governor's

Legislatively Adopted

Legislative Counsel Committee

Agency Number: 14200

Cross Reference Number:14200-002-00-000000

Version / Column Comparison Report - Detail 2019-21 Biennium ORS Publications

Description	Agency Request Budget (V-01) 2019-21 Base Budget	Governor's Budget (Y-01) 2019-21 Base Budget	Column 2 minus Column 1	% Change from Column 1 to Column 2
	Column 1	Column 2		
3400 Other Funds Ltd	356	356	0	
3260 Mass Transit Tax				
3200 Other Funds Non-Ltd	63	63	0	-
3400 Other Funds Ltd	3,735	3,735	0	
All Funds	3,798	3,798	0	
3270 Flexible Benefits				
3400 Other Funds Ltd	214,036	214,036	0	-
3280 Other OPE				
3400 Other Funds Ltd	19,802	19,802	0	
TOTAL OTHER PAYROLL EXPENSES				
3200 Other Funds Non-Ltd	952	952	0	~
3400 Other Funds Ltd	415,666	415,666	0	-
TOTAL OTHER PAYROLL EXPENSES	\$416,618	\$416,618	0	
P.S. BUDGET ADJUSTMENTS				
3455 Vacancy Savings				
3400 Other Funds Ltd	(276,978)	(276,978)	0	-
TOTAL PERSONAL SERVICES				
3200 Other Funds Non-Ltd	12,579	12,579	0	
3400 Other Funds Ltd	784,510	784,510	0	
TOTAL PERSONAL SERVICES	\$797,089	\$797,089	0	
SERVICES & SUPPLIES				
4100 Instate Travel				
3200 Other Funds Non-Ltd	83	83	0	
4175 Office Expenses				
07/19 13 AM	Page 9 of 1	1	ANA100A - Version / Col	umn Comparison Report - Deta ANA100

__X__ Governor's

Legislative Counsel Committee

Agency Number: 14200

Gross Reference Number:14200-002-00-000000

Version / Column Comparison Report - Detail 2019-21 Biennium ORS Publications

Description	Agency Request Budget (V-01) 2019-21 Base Budget	Governor's Budget (Y-01) 2019-21 Base Budget	Column 2 minus Column 1	% Change from Column 1 to Column 2
	Column 1	Column 2		
3200 Other Funds Non-Ltd	62,280	62,280	٥	
4275 Publicity and Publications				
3200 Other Funds Non-Ltd	415,200	415,200	0	
4300 Professional Services				
3200 Other Funds Non-Ltd	14,288	14,288	0	
4425 Facilities Rental and Taxes				
3200 Other Funds Non-Ltd	10,380	10,380	0	
4650 Other Services and Supplies				
3200 Other Funds Non-Ltd	20,760	20,760	0	
TOTAL SERVICES & SUPPLIES				
3200 Other Funds Non-Ltd	522,991	522,991	0	
TOTAL EXPENDITURES				
3200 Other Funds Non-Ltd	535,570	535,570	0	
3400 Other Funds Ltd	784,510	784,510	0	
TOTAL EXPENDITURES	\$1,320,080	\$1,320,080	D	
ENDING BALANCE				
3200 Other Funds Non-Ltd	54,748	54,748	0	
3400 Other Funds Ltd	1,220	1,220	0	
TOTAL ENDING BALANCE	\$55,968	\$55,968	0	C =
AUTHORIZED POSITIONS				
8150 Class/Unclass Positions	12	12	0	
AUTHORIZED FTE				
8250 Class/Unclass FTE Positions	5.08	5.08	Q	
01/07/19	Page 10 of	11	ANA100A - Version / Co	lumn Comparison Report - Deta

01/07/19 10:43 AM

____ Agency Request

__X__ Governor's

____ Legislatively Adopted

Budget Page 234

ANA100A

Legislative Counsel Committee

Agency Number: 14200

Version / Column Comparison Report - Detail 2019-21 Biennium Legislative Publications

Column 1 102,218 24,375 126,593	Column 2 102,218 24,375 126,593	0 0 0	
24,375	24,375	o	
24,375	24,375	o	
24,375	24,375	o	
126,593	126,593	0	
126,593	126,593	0	
5,000	5,000	0	
30,000	30,000	0	
2,000	2,000	0	
4,000	4,000	0	-
41,000	41,000	0	
85,593	85,593	0	0
		ANA100A - Version / Col	lumn Comparison Report - Deta
	85,593	85,593 85,593	85,593. 85,593. 0

Cross Reference Number:14200-004-00-00-00000

_ Agency Request

__X__ Governor's

____ Legislatively Adopted

This Page Intentionally Left Blank

____ Agency Request

__X__ Governor's

__ Legislatively Adopted

Package Comparison Report - Detail 2019-21 Biennium General Program		Cross Reference Number: 14200-001-00-00000 Package: Non-PICS Psnl Svc / Vacancy Factor Pkg Group: ESS Pkg Type: 010 Pkg Number: 010				
Description	Agency Request Budget (V-01)	Agency Request Budget Governor's Budget (Y-01) (V-01)		% Change from Column 1 to Column 2		
Plant management	Column 1	Column 2				
REVENUE CATEGORIES						
GENERAL FUND APPROPRIATION						
0050 General Fund Appropriation						
8000 General Fund	184,722	184,722	Q	0.00%		
TRANSFERS IN						
1010 Transfer in - Intrafund						
3400 Other Funds Ltd	1,826	1,826	0	0.00%		
REVENUE CATEGORIES						
8000 General Fund	184,722	184,722	0	0.00%		
3400 Other Funds Ltd	1,826	1,826	0	0.00%		
TOTAL REVENUE CATEGORIES	\$186,548	\$186,548	\$0	0.00%		
AVAILABLE REVENUES			1.1			
8000 General Fund	184,722	184,722	Q	0.00%		
3400 Other Funds Ltd	1,826	1,826	0	0.00%		
TOTAL AVAILABLE REVENUES	\$186,548	\$186,548	\$0	0.00%		
EXPENDITURES						
PERSONAL SERVICES						
SALARIES & WAGES						
3160 Temporary Appointments						
11/07/19	Pag	e 1 of 12	ANA101A - P	ackage Comparison Report - Detai		
10:44 AM				ANA101A		
01/07/19 10;44 AM	Pag	e 1 of 12	ANA101A - P			
Agency	RequestX Governor'	s Legislatively	Adopted	Budget Pag		

ieral Program		Cross Reference Number: 14200-001-00-00-00000 Package: Non-PICS PsnI Svc / Vacancy Factor Pkg Group: ESS Pkg Type: 010 Pkg Number: 010				
Description	Agency Request Budget (V-01)	Governor's Budget (Y-01)	Column 2 Minus Column 1	% Change from Column 1 to Column 2		
	Column 1	Column 2				
3400 Other Funds Ltd	11,325	11,325	0	0.00%		
3170 Overtime Payments						
8000 General Fund	349	349	0	0.00%		
SALARIES & WAGES						
8000 General Fund	349	349	0	0.00%		
3400 Other Funds Ltd	11,325	11,325	0	0.00%		
TOTAL SALARIES & WAGES	\$11,674	\$11,674	\$0	0.00%		
OTHER PAYROLL EXPENSES	A 100 10 1					
3220 Public Employees Retire Cont						
8000 General Fund	59	59	Q	0.00%		
3221 Pension Obligation Bond						
8000 General Fund	32,018	32,018	Ø	0.00%		
3400 Other Funds Ltd	1,631	1,631	Q	0.00%		
All Funds	33,649	33,649	0	0.00%		
3230 Social Security Taxes						
8000 General Fund	27	27	Ō	0.00%		
3400 Other Funds Ltd	866	866	0	0.00%		
All Funds	893	893	Q	0.00%		
3240 Unemployment Assessments						
7/19	Pag	e 2 of 12	ANA101A - P	ackage Comparison Report - Detai		
1 AM				ANA101/		

0 0

ackage Comparison Report - Detail 019-21 Biennium ieneral Program		Cross Reference Number: 14200-001-00-000000 Package: Non-PICS PsnI Svc / Vacancy Factor Pkg Group: ESS Pkg Type: 010 Pkg Number: 010				
Description	Agency Request Budget (V-01)	Agency Request Budget Governor's Budget (Y-01) (V-01)		% Change from Column 1 to Column 2		
	Column 1	Column 2				
8000 General Fund	3,307	3,307	0	0.00%		
3260 Mass Transit Tax						
8000 General Fund	6,615	6,615	0	0.00%		
3400 Other Funds Ltd	217	217	0	0.00%		
All Funds	6,832	6,832	0	0.00%		
OTHER PAYROLL EXPENSES						
8000 General Fund	42,026	42,026	0	0.00%		
3400 Other Funds Ltd	2,714	2,714	Ò	0.00%		
TOTAL OTHER PAYROLL EXPENSES	\$44,740	\$44,740	\$0	0.00%		
P.S. BUDGET ADJUSTMENTS						
3455 Vacancy Savings						
8000 General Fund	142,347	142,347	0	D.00%		
PERSONAL SERVICES						
8000 General Fund	184,722	184,722	0	0.00%		
3400 Other Funds Ltd	14,039	14,039	0	0.00%		
TOTAL PERSONAL SERVICES	\$198,761	\$198,761	\$0	0.00%		
XPENDITURES				2.10		
8000 General Fund	184,722	184,722	0	0.00%		
3400 Other Funds Ltd	14,039	14,039	0	0.00%		
/07/19	Pag	e 3 of 12	ANA101A - P	ackage Comparison Report - Detai		
0:44 AM				ANA101A		

Legislative Counsel Committee				Agency Number: 14200
Package Comparison Report - Detail 2019-21 Biennium General Program		Pk	Package: Non-PIC:	ber: 14200-001-00-00-0000 S Psnl Svc / Vacancy Facto e: 010 Pkg Number: 010
Description	Agency Request Budget (V-01)	Governor's Budget (Y-01)	Column 2 Minus Column 1	% Change from Column 1 to Column 2
No. of the second se	Column 1	Column 2		
TOTAL EXPENDITURES	\$198,761	\$198,761	\$0	0.00%
ENDING BALANCE			Τ.	
8000 General Fund	÷		0	0.00%
3400 Other Funds Ltd	(12,213)	(12,213)	0	0.00%
TOTAL ENDING BALANCE	(\$12,213)	(\$12,213)	\$0	0.00%

9-21				107B	F02
	Agency Request	X Governor's	Legislatively Adopted	Budget Page	240
10;44 AM					
		1. The second		ANA101A	
01/07/19		Page 4 of 12		ANA101A - Package Comparison Report - Detail	

Package Comparison Report - Detail 2019-21 Biennìum General Program		Cross Reference Number: 14200-001-00-00000 Package: Standard Inflation Pkg Group: ESS Pkg Type: 030 Pkg Number: 031				
Description	Agency Request Budget Governor's Budget (Y-01) (V-01)		Column 2 Minus Column 1	% Change from Column 1 to Column 2		
	Column 1	Column 2				
REVENUE CATEGORIES						
GENERAL FUND APPROPRIATION						
0050 General Fund Appropriation						
8000 General Fund	153,177	153,177	0	0.00%		
REVENUE CATEGORIES						
8000 General Fund	153,177	153,177	0	0.00%		
TOTAL REVENUE CATEGORIES	\$153,177	\$153,177	\$0	0.00%		
AVAILABLE REVENUES						
8000 General Fund	153,177	153,177	0	0.00%		
TOTAL AVAILABLE REVENUES	\$153,177	\$153,177	\$0	0.00%		
EXPENDITURES						
SERVICES & SUPPLIES						
4100 Instate Travel						
8000 General Fund	4	4	0	0.00%		
4125 Out of State Travel						
8000 General Fund	62	62	0	0.00%		
4150 Employee Training						
8000 General Fund	1,572	1,572	0	0.00%		
4175 Office Expenses						
1/07/19	Pag	e 5 of 12	ANA101A - P	ackage Comparison Report - Detai		
0:44 AM				ANA101/		
Agency	RequestX Governor'	s Legislatively	Adopted	Budget Page		

ckage Comparison Report - Detail 19-21 Biennium neral Program		Cross Reference Number: 14200-00 Package: Star Pkg Group: ESS Pkg Type: 030 Pkg				
Description	tion (V-01) Agency Request Budget Governor's Budget (Y-0		Column 2 Minus Column 1	% Change from Column 1 to Column 2		
	Column 1	Column 2				
8000 General Fund	24,334	24,334	0	0.00%		
4200 Telecommunications						
8000 General Fund	1,853	1,853	0	0.00%		
4225 State Gov. Service Charges						
8000 General Fund	94,899	94,899	0	0.00%		
4250 Data Processing						
8000 General Fund	2,503	2,503	0	0.00%		
4300 Professional Services						
8000 General Fund	41	41	0	0,00%		
4325 Attorney General						
8000 General Fund	1,076	1,076	O	0.00%		
4375 Employee Recruitment and Develop						
8000 General Fund	237	237	0	0.00%		
4400 Dues and Subscriptions						
8000 General Fund	2,731	2,731	0	0.00%		
4575 Agency Program Related S and S						
8000 General Fund	12,746	12,746	O	D.00%		
3400 Other Funds Ltd	75	75	0	0.00%		
All Funds	12,821	12,821	o	0.00%		
7/19	Pag	e 6 of 12	ANA101A - P	ackage Comparison Report - Deta		
4 AM				ANA10		

____ Agency Request

__X__ Governor's

____ Legislatively Adopted

Package Comparison Report - Detail 2019-21 Biennium General Program		Pkg		ber: 14200-001-00-00-0000 Package: Standard Inflation e: 030 Pkg Number: 03
Description	Agency Request Budget G (V-01)			% Change from Column 1 to Column 2
	Column 1	Column 2		
4650 Other Services and Supplies				
3400 Other Funds Ltd	63	63	Q	0.00%
4700 Expendable Prop 250 - 5000				
8000 General Fund	4,404	4,404	Q	0.00%
4715 IT Expendable Property				
8000 General Fund	6,715	6,715	0	0.00%
SERVICES & SUPPLIES				
8000 General Fund	153,177	153,177	0	0.00%
3400 Other Funds Ltd	138	138	O	0.00%
TOTAL SERVICES & SUPPLIES	\$153,315	\$153,315	\$0	0.00%
EXPENDITURES	1000			
8000 General Fund	153,177	153,177	Q	0.00%
3400 Other Funds Ltd	138	138	0	0.00%
TOTAL EXPENDITURES	\$153,315	\$153,315	\$0	0.00%
ENDING BALANCE				2
8000 General Fund	-	-	0	0.00%
3400 Other Funds Ltd	(138)	(138)	o	0.00%
TOTAL ENDING BALANCE	(\$138)	(\$138)	\$0	0.00%
01/07/19	Page 7	of 12	ANA101A - P	ackage Comparison Report - Deta

10:44 AM

Agency Request

__X__ Governor's

Legislatively Adopted

Package Comparison Report - Detail 2019-21 Biennium General Program	Cross Reference Number: 14200-001-00-0000 Package: Statewide Adjustment DAS Cho Pkg Group: POL Pkg Type: 090 Pkg Number: 09				
Description	Agency Request Budget Governor's Budget (Y-01) (V-01)		Column 2 Minus Column 1	% Change from Column 1 to Column 2	
	Column 1	Column 2			
REVENUE CATEGORIES					
GENERAL FUND APPROPRIATION					
0050 General Fund Appropriation					
8000 General Fund		(29,142)	(29,142)	100.00%	
REVENUE CATEGORIES					
8000 General Fund	-	(29,142)	(29,142)	100.00%	
TOTAL REVENUE CATEGORIES		(\$29,142)	(\$29,142)	100.00%	
AVAILABLE REVENUES		and the second se			
8000 General Fund		(29,142)	(29,142)	100.00%	
TOTAL AVAILABLE REVENUES		(\$29,142)	(\$29,142)	100.00%	
EXPENDITURES					
SERVICES & SUPPLIES					
4175 Office Expenses					
8000 General Fund		(5,856)	(5,856)	100.00%	
4225 State Gov, Service Charges					
8000 General Fund		(20,788)	(20,788)	100.00%	
4250 Data Processing					
8000 General Fund		(2,498)	(2,498)	100.00%	
SERVICES & SUPPLIES					
01/07/19	Pag	e 8 of 12	ANA101A - P	ackage Comparison Report - Detai	
10;44 AM				ANA1014	
Agency	RequestX Governor	s Legislatively	Adopted	Budget Page	

244

Legislative Counsel Committee				Agency Number: 14200
Package Comparison Report - Detail 2019-21 Biennium General Program		Pk	Package: State	nber: 14200-001-00-00-00000 wide Adjustment DAS Chgs de: 090 Pkg Number: 091
Description	Agency Request Budget (V-01)	Governor's Budget (Y-01)	Column 2 Minus Column 1	% Change from Column 1 to Column 2
	Column 1	1 Column 2		
8000 General Fund		(29,142)	(29,142)	100.00%
TOTAL SERVICES & SUPPLIES		(\$29,142)	(\$29,142)	100.00%
EXPENDITURES				
8000 General Fund	-	(29,142)	(29,142)	100.00%
TOTAL EXPENDITURES	d =	(\$29,142)	(\$29,142)	100.00%
ENDING BALANCE				
8000 General Fund	-		o	0.00%
TOTAL ENDING BALANCE	~		\$0	0.00%

01/07/19		Page 9 of 12		ANA101A - Package Comparison Report - Detail ANA101A
10:44 AM				ANA101A
	Agency Request	X Governor's	Legislatively Adopted	Budget Page 2

Package Comparison Report - Detail 2019-21 Biennium General Program	Cross Reference Number: 14200-001-00-00000 Package: Statewide AG Adjustment Pkg Group: POL Pkg Type: 090 Pkg Number: 092									
Description	Agency Request Budget (V-01)	Governor's Budget (Y-01)	Column 2 Minus Column 1	% Change from Column 1 to Column 2						
	Column 1	Column 2								
REVENUE CATEGORIES										
GENERAL FUND APPROPRIATION										
0050 General Fund Appropriation										
8000 General Fund		(382)	(382)	100.00%						
REVENUE CATEGORIES										
8000 General Fund		(382)	(382)	100.00%						
TOTAL REVENUE CATEGORIES		(\$382)	(\$382)	100.00%						
AVAILABLE REVENUES										
8000 General Fund	×	(382)	(382)	100.00%						
TOTAL AVAILABLE REVENUES		(\$382)	(\$382)	100.00%						
EXPENDITURES										
SERVICES & SUPPLIES										
4325 Attorney General										
8000 General Fund	~	(382)	(382)	100.00%						
SERVICES & SUPPLIES										
8000 General Fund	.*	(382)	(382)	100.00%						
TOTAL SERVICES & SUPPLIES		(\$382)	(\$382)	100,00%						
EXPENDITURES				1. A.L.						
8000 General Fund	<u></u>	(382)	(382)	100.00%						
1/07/19	Page	a 10 of 12	ANA101A - Package Comparison Report - Detail							
10,44 AM				ANA101A						

Legislative Counsel Committee			ency Number: 14200							
Package Comparison Report - Detail 2019-21 Biennium General Program		Cross Reference Number: 14200-001-00-00000 Package: Statewide AG Adjustment Pkg Group: POL Pkg Type: 090 Pkg Number: 092								
Description	Agency Request Budget (V-01)	Governor's Budget (Y-01)	Column 2 Minus Column 1	% Change from Column 1 to Column 2						
	Column 1	Column 2								
TOTAL EXPENDITURES	1	(\$382)	(\$382)	100.00%						
ENDING BALANCE										
8000 General Fund			0	0.00%						
TOTAL ENDING BALANCE			\$0	0.00%						

9-21				107B	F02
	Agency Request	X Governor's	Legislatively Adopted	Budget Page	247
10;44 AM					
10.11.00				ANA101A	
01/07/19		Page 11 of 12		ANA101A - Package Comparison Report - Detail	

Package Comparison Report - Detail 2019-21 Biennium ORS Publications		Pk	Package: Non-PIC	nber: 14200-002-00-00-00000 S Psnl Svc / Vacancy Factor be: 010 Pkg Number: 010
Description	Agency Request Budget (V-01)	Governor's Budget (Y-01)	Column 2 Minus Column 1	% Change from Column 1 to Column 2
	Column 1	Column 2		
EXPENDITURES				
PERSONAL SERVICES				
OTHER PAYROLL EXPENSES				
3221 Pension Obligation Bond				
3400 Other Funds Ltd	1,080	1,080	O I	0.00%
3260 Mass Transit Tax				
3400 Other Funds Ltd	140	140	0	0.00%
OTHER PAYROLL EXPENSES				
3400 Other Funds Ltd	1,220	1,220	O	0.00%
TOTAL OTHER PAYROLL EXPENSES	\$1,220	\$1,220	\$0	0.00%
ENDING BALANCE				
3400 Other Funds Ltd	(1,220)	(1.220)	O	0.00%
TOTAL ENDING BALANCE	(\$1,220)	(\$1,220)	\$0	0.00%

19-21				1071	BF0 2
	Agency Request	X Governor's	Legislatively Adopted	Budget Page	248
10:44 AM				ANA101A	
01/07/19		Page 12 of 12		ANA101A - Package Comparison Report - Detail	

DEPT. OF ADMIN. SVCS. -- PPDE PICS SYSTEM

PAGE 2019-21 PROD FILE PICS SYSTEM: BUDGET PREPARATION

1

REPORT: SUMMARY LIST BY PKG BY SUMMARY XREF AGENCY:14200 LEGISLATIVE COUNSEL COMMITTEE SUMMARY XREF:001-01-00 000 General Program

01/07/19 REPORT NO.: PFDPLBUDCL

			POS			AVERAGE	GF	OF	FF	LF	AF
PKG CLAS	SS COMP	DESCRIPTION	CNT	FTE	MOS	RATE	SAL	SAL	SAL	SAL	SAL
DOO LMM 1	19760 AP	LEGISLATIVE COUNSEL	1	1.00	24.00	16,532.00	396,768				396,768
00 LMM 1	L9761 AP	CHIEF DEPUTY LC	2	2,00	48,00	13,279,50	637,416				637,416
00 LMM I	L9765 AP	UNIT MANAGER	2	2.00	48.00	8,796,50	422,232				422,232
00 LSMSI	19762 AP	SR DEPUTY LC	7	7.00	168.00	10,585.00	1,643,928	134,352			1,778,280
00 LSMSI	159763 AP	DEPUTY LC	8	8.00	192,00	9,609.37	1,845,000				1,845,000
00 LSMSI	19767 AP	EXECUTIVE SUPPORT SPECIALIST-2	2	2.00	48.00	5,313,00	255,024				255,024
00 LSMSI	19769 AF	SENIOR PUBLICATIONS SPECIALIST	з	3.00	72.00	4,606,33	331,656				331,656
00 LSMSI	19770 AP	SUPERVISING PUBLICATIONS SPEC	1	1.00	24.00	6,897.00	165,528				165,528
00 LSMSI	L9775 AP	STAFF ATTORNEY	3	3.00	72.00	6,742.33	485,448				485,448
00 LSMSI	19777 AP	SENIOR EDITOR/TEAM LEADER	6	6.00	144.00	6,897.00	744,876	248,292			993,168
00 LSMSI	L9778 AP	EDITOR	9	9.00	216.00	5,245.11	1,037,094	95,850			1,132,944
00 LSMSI	L9886 IP	INFORMATION SYSTEMS SPEC 6	1	1.00	24.00	5,464.00	131,136				131,136
00 LSMSI	19887 IP	INFORMATION SYSTEMS SPEC 7	1	1.00	24.00	8,349.00	200,376				200,376
00			46	46.00	1104.00	7,948.34	8,296,482	478,494			8,774,97€
			46	46,00	1104.00	7,948.34	8,296,482	478,494			8,774,976

____ Agency Request

__X__ Governor's

___ Legislatively Adopted

GENCY:14200 LEGISLAT	BY PKG BY SUMMARY XREF		DEPI	. OF ADMIN.	. SVCS, PPDF	A PICS SYSTEM		PICS SYSTEM:	2019-21 BUDGET PREPARA	PAGE PROD FIL TION
		POS			AVERAGE	GF	OF	FF	LF	AF
KG CLASS COMP	DESCRIPTION	CNT	FTE	MOS	RATE	SAL	SAL	SAL	SAL	SAL
000 LAMML9779 AP COPY	EDITOR	8	2.08	50.00	3,389.00		169,230			169,230
000 LSMSL9764 AP PUBLI	ICATIONS INDEXER	1	1,00	24,00	8,783.00		210,792			210,792
00 LSMSL9768 AF ACCOU	JNTANT 1	1	.50	12.00	4,159,00		49,908			49,908
00 LSMSL9788 AP INDE?	KING ASSISTANT	i	1.00	24.00	3,791.00		90,984			90,984
00 LSMSL9789 AF ASSIS	STANT INDEXER	1	.50	12.00	4,159.00		49,908			49,908
00		12	5,08	122.00	4,000.33		570,822			570,822
		12	5:08	122.00	4,000.33		570,822			570,822
		58	51.08	1226.00	7,131.51	8,296,482	1,049,316			9,345,798

____ Agency Request

__X__ Governor's

____ Legislatively Adopted

AGENCY:14200 LEGISLAN	PPDPLBUDCL BY PKG BY SUMMARY XREF TIVE COUNSEL COMMITTEE 10 000 ORS Publications		DEPI	. OF ADMIN.	SVCS, PPDE	PICS SYSTEM		PICS SYSTE	2019-21 M: BUDGET PRE	PARATION	PAGE 3 PROD FILE
		POS			AVERAGE	GF	OF	FF	LF	AF	
PKG CLASS COMP	DESCRIPTION	CNT	FTE	MOS	RATE	SAL	SAL	SAL	SAL	SAL	
		58	51.08	1226,00	7,131.51	8,296,482	1,049,316			9,345	,798

____ Agency Request

_

__X__ Governor's

____ Legislatively Adopted

This Page Intentionally Left Blank

____ Agency Request

__X__ Governor's

__ Legislatively Adopted

1/07/19 REPORT NO.: PPDPLAGYCL EPORT: SUMMARY LIST BY PKG BY AGENCY GENCY:14200 LEGISLATIVE COUNSEL COMMITTEE				SVCS, PPDF			PICS SYST	2019-21 EM: BUDGET PREPARATION	PAGE PROD FILE
KG CLASS COMP DESCRIPTION	POS CNT	FTE	MOS	AVERAGE RATE	GF SAL	OF SAL	FF SAL	LF AF SAL SAL	
00 LAMML9779 AP COPY EDITOR	8	2.08	50.00	3,389,00		169,230		16	9,230
00 LMM 19760 AP LEGISLATIVE COUNSEL	1.	1.00	24.00	16,532.00	396,768			39	6,768
00 LMM L9761 AP CHIEF DEPUTY LC	5	2.00	48.00	13,279.50	637,416			63	7,416
00 LMM 19765 AP UNIT MANAGER	2	2.00	48.00	8,796.50	422,232			42	2,232
00 LSMSL9762 AP SR DEPUTY LC	7	7.00	168.00	10,585.00	1,643,928	134,352		1,77	8,280
00 LEMSL9763 AP DEPUTY LC	8	8.00	192.00	9,609.37	1,845,000			1,84	5,000
00 LSMSL9764 AP PUBLICATIONS INDEXER	1	1.00	24.00	8,783.00		210,792		21	0,792
00 LSMSL9767 AP EXECUTIVE SUPPORT SPECIALIST-2	2	2:00	48:00	5,313.00	255,024			25	5,024
00 LSMSL9768 AF ACCOUNTANT 1	1	.50	12.00	4,159.00		49,908		4	9,908
00 LSMSL9769 AP SENIOR PUBLICATIONS SPECIALIST	3	3.00	72.00	4,605.33	331,656			33	1,656
00 LSMSL9770 AP SUPERVISING PUBLICATIONS SPEC	1	1.00	24.00	6,897.00	165,528			16	5,528
00 LSMSL9775 AP STAFF ATTORNEY	3	3.00	72.00	6,742.33	485,448			48	5,448
00 LSMSL9777 AF SENIOR EDITOR/TEAM LEADER	6	6.00	144.00	6,897.00	744,876	248,292		99	3,168
00 LSMSL9778 AP EDITOR	9	9.00	216.00	5,245.11	1,037,094	95,850		1,13	2,944
00 LSMSL9788 AP INDEXING ASSISTANT	ì	1.00	24.00	3,791.00		90,984		9	0,984
00 LSMSL9789 AP ASSISTANT INDEXER	1	,50	12.00	4,159,00		49,908		4	9,908
00 LSMSL9886 IF INFORMATION SYSTEMS SPEC 6	ĩ	1.00	24,00	5,464,00	131,136			13	1,136
00 LSMSL9887 IP INFORMATION SYSTEMS SPEC 7	1	1.00	24.00	8,349.00	200,376			30	0,376
	58	51.08	1226.00	7,131.51	8,296,482	1,049,316		9,34	5,798

____ Agency Request

__X__ Governor's

___ Legislatively Adopted

01/07/19 REFORT NO.: REPORT: SUMMARY LIST AGENCY:14200 LEGISLA			DEPI	. OF ADMIN.	. SVCS, PPDP	B PICS SYSTEM		PICS SYSTE	2019-21 M: BUDGET PREI	PARATION	PAGE 2 PROD FILE
		POS			AVERAGE	GF	OF	FF	LF	AF	
PKG CLASS COMP	DESCRIPTION	CNT	FTE	MOS	RATE	SAL	SAL	SAL	SAL	SAL	
		58	51.08	1226.00	7,131,51	8,296,482	1,049,316			9,345	5,798

____ Agency Request

__X__ Governor's

____ Legislatively Adopted