# TEACHER STANDARDS AND PRACTICES COMMISSION 2019-21 Governor's Budget

#### **TABLE OF CONTENTS**

### **Introductory Information**

Table of Contents	i
Table of ContentsGB Certification	1
Legislative Action	
Budget Reports and Measure Summary - 79 <sup>th</sup> Legislative Assembly	2
Agency Summary	
Budget Summary Graphics	9
Environmental Factors	12
Mission Statement and Statutory Authority	13
Agency Strategic Plans	15
Agency Program Descriptions	20
2019-21 Agency Initiatives and Accomplishments	20
Criteria for 2019-21 Budget Development	21
Summary of 2019-21 Biennium Budget (ORBITS BDV104)	22
Program Prioritization for 2019-21	31
Reduction Options	34
2017-19 Organizational Chart	37
2019-21 Organizational Chart	38
Agency-Wide Program Unit Summary (ORBITS BPR010)	39

### **TABLE OF CONTENTS (Cont.)**

#### Revenues

Revenue Forecast Narrative	40
ORBITS Detail of Lottery Funds, Other Funds, and Federal Funds Revenue (ORBITS BPR012)	47
Detail of Lottery Funds, Other Funds, and Federal Funds Revenue (107BF07)	50
Program Units	
2017-19 Organizational Chart	51
2019-21 Organizational Chart	52
Program Unit: Executive Summary and Program Summary	53
Essential and Policy Packages	
Essential Packages Narrative	75
Policy Option Package 101 - Narrative	76
Essential and Policy Package Fiscal Impact Summary (BPR013)	78
Package Fiscal Impact Report (PPDPFISCAL)	89
ORBITS Detail of Lottery Funds, Other Funds, and Federal Funds Revenue (BPR012)	90
Detail of Lottery Funds, Other Funds, and Federal Funds Revenue (107BF07)	93
Special Reports	
Annual Performance Progress Report	94
Affirmative Action Plan	102
ORBITS Reports	
Summary Cross References Listing and Packages (BSU003A)	125
Policy Package List by Priority (BSU004A)	127
Budget Support – Detail Revenues and Expenditures (BDV103A)	128
Version/Column Comparison Report – Detail (ANA100A)	146
Package Comparison Report – Detail (ANA101A)	154

2019-21 Governor's Budget Teacher Standards and Practices Commission Budget Page ii

#### 

# **CERTIFICATION**

I hereby certify that the accompanying summary and detailed statements are true and correct to the best of my knowledge and belief and that the accuracy of all numerical information has been verified.

Teacher Standards and Pract	ices Commission	250 Division Street NE,	Salem, Oregon 97301
AGENCY NAME	100 y 1 100 y	AGENCY ADDRESS	
Mary U	)-	Chair 	
Notice: Requests of agencies headed by a board or commission must be approved by official action of those bodies and signed by the board or commission chairperson. The requests of other agencies must be approved and signed by the agency director or administrator.	Agency Request_	<u>X</u> Governor's Budget	Legislatively Adopted

#### HB 5038 A BUDGET REPORT and MEASURE SUMMARY

#### **Joint Committee On Ways and Means**

**Action Date:** 06/16/17

**Action:** Do pass the A-Eng bill.

**Senate Vote** 

Yeas: 11 - DeBoer, Devlin, Frederick, Hansell, Johnson, Manning Jr, Monroe, Roblan, Steiner Hayward, Thomsen, Winters

Nays: 1 - Girod

**House Vote** 

Yeas: 11 - Gomberg, Holvey, Huffman, McLane, Nathanson, Rayfield, Smith G, Smith Warner, Stark, Whisnant, Williamson

Prepared By: Lisa Pearson, Department of Administrative Services

Reviewed By: Doug Wilson, Legislative Fiscal Office

**Teacher Standards and Practices Commission** 2017-19

Carrier: Sen. Thomsen

Budget Summary*	Legis	2015-17 latively Approved Budget <sup>(1)</sup>	Cı	2017-19 urrent Service Level	Re	2017-19 Committee ecommendation	С	ommittee Change f Leg. Approv	
								\$ Change	% Change
General Fund	\$	200,000	\$	-	\$	-	\$	(200,000)	(100.0%)
Other Funds Limited	\$	6,874,833	\$	6,654,885	\$	7,476,138	\$	601,305	8.7%
Total	\$	7,074,833	\$	6,654,885	\$	7,476,138	\$	401,305	5.7%
Position Summary									
Authorized Positions		27		21		26		(1.00)	
Full-time Equivalent (FTE) positions		24.88		20.50		24.71		(0.17)	

<sup>&</sup>lt;sup>(1)</sup> Includes adjustments through December 2016

### **Summary of Revenue Changes**

The Teacher Standards and Practices Commission (TSPC) is entirely supported by Other Funds from licensing and other fees paid by the regulated professionals. With the adoption of the Subcommittee recommendation, the agency's estimated 2017-19 ending balance represents the equivalent of between three and four months of operating expenditures.

### **Summary of Education Subcommittee Action**

TSPC ensures public school students' education is delivered by qualified competent professional educators, accredited universities and colleges are held to educator preparation standards set by the Commission and federal government, and educators who engage in misconduct are investigated and where merited, disciplined. The Subcommittee recommended a total budget of \$7,476,138 Other Funds expenditure limitation for the 2017-19 biennium, which is 8.7 percent more than the legislatively approved spending level (Other Funds) for the 2015-17 biennium. The recommendation includes 26 positions and 24.71 FTE; this is a decrease from the 2015-17 biennium levels of one position and 0.17 FTE.

#### **General Program**

This program establishes rules and standards for licensure and charter school registration and issues licenses or registrations to public school teachers, administrators, school counselors, school psychologists and school nurses. It maintains professional standards of competent and ethical performance and proper assignment of licensed educators. It also adopts standards for approval of college and university teacher

<sup>\*</sup> Excludes Capital Construction expenditures

education programs that lead to licensure and approves such programs that seek to license educators in the state of Oregon. The Subcommittee approved a total funds budget of \$7,476,138 and 26 positions (24.71 FTE).

The Subcommittee approved Package 090, Analyst Adjustments. This package increases Other Funds expenditure limitation by \$342,710 for action taken by the Emergency Board in December 2016, to reflect actual experience in the 2015-17 biennium. The updated estimates included fingerprinting costs (\$139,272), merchant fees (\$109,668) and increased Attorney General use (\$93,770). Fingerprinting costs reflect a greater than anticipated number of licensees during 2015-17, and there is no reason to expect this trend to change. The increase due to merchant fees reflects the implementation of an electronic licensee payment system during 2015-17 where merchant fees must be paid by the commission. Finally, the number of complaints and investigations increased during 2015-17, leading to further use of the Department of Justice's attorney assigned to the agency for investigations and hearings.

Package 101, Customer Service, was approved. This package adds \$571,913 Other Funds limitation and three positions (2.96 FTE). This includes two limited duration Public Service Representative 4 positions (2.00 FTE), which will continue through the 2017-19 biennium. These positions have been effective in assisting permanent staff in responding to the greater number of emails and phone calls and reducing the response time and number of dropped calls. The positions are recommended as limited duration since the volume of calls and emails may be reduced as the on-line licensing system is fully implemented and the new licensing structure has been in place for a longer period. A permanent Information Services Specialist 6 position (0.96 FTE) is also included. Since this position is new, the recommended FTE reflects the phase-in of the position. This position should also be able to develop a case management system for the investigations unit based on previously completed work. The need for this proposed position is clear for the 2017-19 biennium. Many of the proposed responsibilities and projects for this position are short term in nature and may be completed during the 2017-19 biennium. For this reason, the Legislature should evaluate the ongoing need for this position during the development of the 2019-21 budget.

The Subcommittee approved Package 102, Investigations. This package increases Other Funds limitation by \$197,630, continues two positions (1.25 FTE) that were limited duration in the 2015-17 biennium and reclassifies two existing positions. The two reclassifications reflect a desk audit performed for each position and are recommended at no cost for the 2017-19 biennium. One of the continued positions is an investigator position, which will remain limited duration for the 2017-19 biennium. Even with the assistance of this position during 2015-17, a backlog of investigation continues. If the current trend continues, this position may not be required for 2019-21. The other continued limited duration position has been scanning case files to electronic format; this position is recommended at half time for one year (0.25 FTE). The agency believes the scanning can be completed in one year.

Package 801, LFO Analyst Adjustments, was approved. This package reduces Services and Supplies by \$90,000. After reviewing the actual and planned spending patterns for 2017-19, a few expenditure categories would have significant unspent balances at the end of the biennium. Even given some planned investments in 2017-19, it is likely the agency will have excess Other Funds limitation.

#### **Teacher Education Program Accreditation**

This program provides grants to educator preparation programs to assist in obtaining national accreditation. It was established in 2015, under Senate Bill 78, with \$200,000 General Fund. Other Funds limitation was established so the funding would be available in 2017-19 if the grants were not entirely awarded in 2015-17. Because all the intended grants were awarded in the 2015-17 biennium, the Subcommittee eliminated \$201,000 of Other Funds limitation for the 2017-19 biennium in Package 801.

#### **Summary of Performance Measure Action**

See attached Legislatively Adopted 2017-19 Key Performance Measures form.

#### **DETAIL OF JOINT COMMITTEE ON WAYS AND MEANS ACTION**

Teachers Standards and Practices Commission Lisa Pearson -- 503-373-7501

				OTHE	RFUND	os	FEDERAL	FUNDS	TOTAL		
DESCRIPTION	GENERAL FUND	LOTTERY FUNDS		LIMITED	N	ONLIMITED	LIMITED	NONLIMITED	ALL FUNDS	POS	FTE
2015-17 Legislatively Approved Budget at Dec 2016 * 2017-19 Current Service Level (CSL)*	\$ 200,000 \$		- \$ - \$	6,874,833 6,654,885		- \$ - \$	-		7,074,833 6,654,885	27 21	24.88 20.50
SUBCOMMITTEE ADJUSTMENTS (from CSL) SCR 001 - General Program Package 090: Analyst Adjustments											
Services and Supplies	\$ - \$		- \$	342,710	\$	- \$	-	\$ - \$	342,710		
Package 101: Customer Service											
Personal Services	\$ - \$		- \$	482,635		- \$	-			3	2.96
Services and Supplies	\$ - \$		- \$	89,278	\$	- \$	-	\$ - \$	89,278		
Package 102: Investigations											
Personal Services	\$ - \$		- \$	169,334		- \$	-			2	1.25
Services and Supplies	\$ - \$		- \$	28,296	\$	- \$	-	\$ - \$	28,296		
Package 801: LFO Analyst Adjustmetns											
Services and Supplies	\$ - \$		- \$	(90,000	\$	- \$	-	\$ - \$	(90,000)		
SCR 002 - Teacher Education Program Accreditation Package 801: LFO Analyst Adjustmetns											
Special Payments	\$ - \$		- \$	(201,000	\$	- \$	-	\$ - \$	(201,000)		
TOTAL ADJUSTMENTS	\$ - \$		- \$	821,253	\$	- \$	-	\$ - \$	821,253	5	4.21
SUBCOMMITTEE RECOMMENDATION *	\$ - \$		- \$	7,476,138	\$	- \$	-	\$ - \$	7,476,138	26	24.71
% Change from 2015-17 Leg Approved Budget	(100.0%)	0	0.0%	8.7%		0.0%	0.0%	0.0%	5.7%	(3.7%)	(0.7%)
% Change from 2017-19 Current Service Level	0.0%	0	0.0%	12.3%		0.0%	0.0%	0.0%	12.3%	23.8%	20.5%

<sup>\*</sup>Excludes Capital Construction Expenditures

## Legislatively Approved 2017 - 2019 Key Performance Measures

Published: 6/8/2017 8:32:56 AM

Agency: Teacher Standards and Practices Commission

#### Mission Statement:

To establish, uphold and enforce professional standards of excellence and communicate those standards to the public and educators for the benefit of Oregon's students.

Legislatively Approved KPMs	Metrics	Agency Request	Last Reported Result	Target 2018	Target 2019
1. EMAIL CUSTOMER SERVICE - Percent of emails responded to within 3 days.		Approved	No Data	85%	85%
2. APPLICANT CUSTOMER SERVICE - Percent of license applications initially processed within 30 days.		Approved	3.21%	60%	65%
3. INVESTIGATION SPEED - Percent of investigated cases resolved in 180 days (unless pending in another forum).		Approved	30%	75%	75%
4. PHONE CUSTOMER SERVICE - Percent of phone calls responded to that are not abandoned.		Approved	No Data	85%	85%
5. CUSTOMER SERVICE - Percent of customers rating their satisfaction with the agency's customer service as "good" or "excellent" overall customer service, timeliness, accuracy, helpfulness, expertise and availability of information.		Approved	44.60%	80%	80%
1. PHONE/EMAIL CUSTOMER SERVICE - Percent of phone calls and email responded to within 3 days.		Legislatively Deleted	90.10%	60%	TBD

#### LFO Recommendation:

The Teacher Standards and Practices Commission (TSPC) has generally not been able to meet its targets for Key Performance Measures (KPM). Factors challenging TSPC include staffing levels, past management practices, and in some cases KPMs that don't necessarily measure the actual tasks or functions performed. For this last factor, LFO recommends changing or replacing two of the four KPMs.

- 1. The current KPM #1 measures performance on two types of communications that licensees and others access the TSPC staff email and phone. The KPM works for email, but not for phone calls since the agency doesn't have an option for callers to leave messages on the call center phone system. A better alternative would be to measure how many calls are responded to prior to the caller just hanging up (abandoned call). Based on this, LFO recommends that KPM #1 be changed to reflect only emails and a new KPM #4 be established to measure how many calls are responded to prior to the caller hanging up. Performance on the existing KPM has lagged significantly under the targets in recent years; but so far in 2017, the performance on the email has exceeded 90%. For both of these new or revised KPMs, LFO recommends targets of 85%.
- 2. The current KPM #2 measures the percent of completed applications processed in 20 days. Since TSPC systems only measure calendar days and not business days, the 20 days represents approximately 15 business days. In addition, beyond the initial review by TSPC staff, the processing can be delayed for a variety of reasons beyond the control of the staff including missing information that must be reviewed and verified to complete the application process. If a licensee does not promptly reply with the necessary missing information, it is almost impossible to process an application within the 20 days. LFO recommends first increasing the number of days to 30 calendar days which actually reflects 20 or so business days. Also recommended, is to measure the time between when the application is submitted and when it is initially reviewed by the TSPC staff. This period is under the control of TSPC and not dependent on applicants getting information back to TSPC to completely process the application. Performance on this KPM has been dismal, partially due to dependence on applicants responding with missing information, but also the number of expedited processing requests. With likely legislative changes, the number of expedited requests should decrease, so performance on the overall application pool should improve. LFO recommends increasing the current targets given the change in the meterics of the KPM.
- 3. The current KPM #3 measures the percentage of investigated cases resolved in 180 days unless pending in another forum such as a administrative hearing or a court hearing. Performance has been improving (so far in 2017 30% of the cases has met this 180 day threshold) but it still has significant room for improvement. The continuation of the limited duration investigator position should help. Also, if HB 3351 passes that should delay the number of cases opened by TSPC until after such time that a district has responded to the complaint. It will not necessarily reduce the number of patron sourced cases initially, but it should increase the ability of the agency to investigate and resolve a case more quickly due to more detailed information being received from the district investigation process. LFO recommends leaving the target at 75% at this point to see how these two factors affect the performance. 2019-21 Governor's Budget

The ACTIVE #Stating Part of the Common transfer of the Common transf

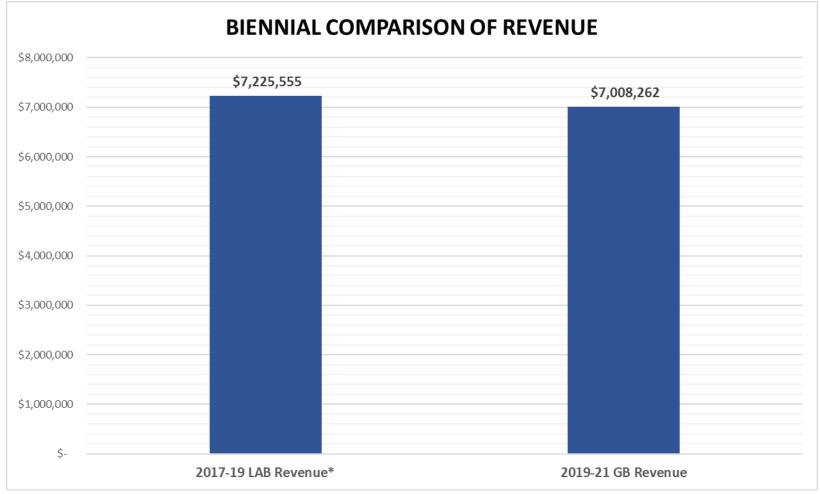
management and increased staffing all should improve performance on this KPM.

#### SubCommittee Action:

The Subcommittee approved the LFO recommendation. The Subcommittee instructed the agency to explore a potential KPM that measured the number or percentage of license applications that are completely processed with a specific time period. The time period discussed was 90 days.

#### a. BUDGET SUMMARY GRAPHICS

Budget Summary Graphic No. 1: Comparison of Revenue ~ 2017-19 Legislatively Approved Budget and 2019-21 Governor's Budget

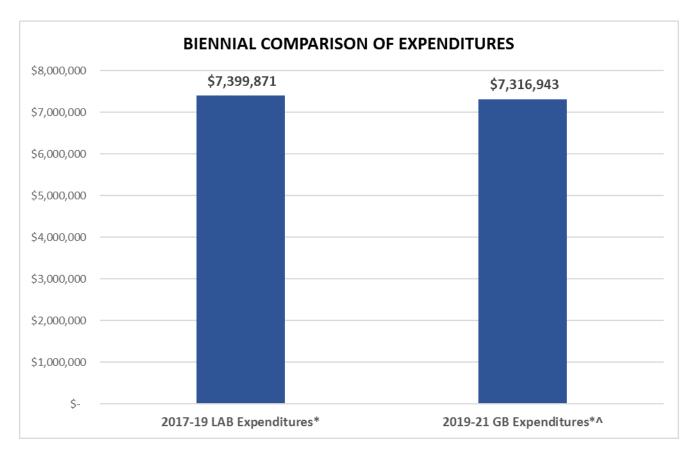


<sup>\*</sup>Excludes Teacher Education Program Accreditation (National Board Certification Fund).

Note: Revenue projections are continuously monitored and will be updated for the Legislatively Adopted Budget.

<sup>^</sup>Includes GB Policy Option Package 101.

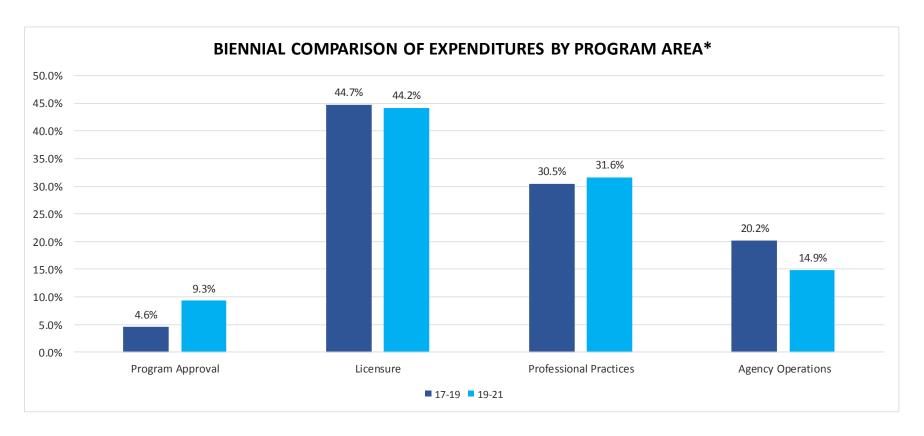
Budget Summary Graphic No. 2: Comparison of Expenditures ~ 2017-19 Legislatively Approved Budget and 2019-21 Agency Request Budget



<sup>\*</sup>Excludes Teacher Education Program Accreditation (National Board Certification Fund).

<sup>^</sup>Includes GB Policy Option Package 101.

Budget Summary Graphic No 3: Biennial Comparison of Expenditures by TSPC Program Areas.



<sup>\*</sup>Excludes Teacher Education Program Accreditation (National Board Certification Fund)

<sup>^</sup>Includes GB Policy Option Package 101.

#### **Environmental Factors:**

- Economic Climate: Application fee revenue is highly dependent on the hiring practices of the school districts. If the school districts have more funding, they will tend to hire more teachers. If their funding is flat or reduced, they will not have robust hiring. State economist are predicting a level revenue forecast for the 2019-21 biennium. If this comes to past, applications for licensure will probably remain steady, meaning that the agency should not expect significant increases in revenue.
- **Technology:** Technology is affecting work productivity, costs and decision-making. TSPC is developing a case management system for disciplinary actions, an application processing system, and supporting the work of ODE on the Statewide Longitudinal Data System (SLDS). These new systems should provide the agency with efficiencies and information to allow for data-based policy decisions. Implementation of the latter phases of the agency e-licensing system has been delayed beyond original go-live date, therefore the realization of anticipated efficiencies in license processing has also been delayed. Implementation is now expected by the end of the current biennium. The TSPC website is being updated to improve functionality and ease of use by agency stakeholders.
- Customer Expectations: Customers expect state government to meet their needs efficiently, quickly and cost effectively. They expect highly trained and competent staff that communicate effectively and provide quality customer service. The agency is currently holding 1 PSR (LD) position vacant to reduce costs. The absence of this position has resulted in an email backlog of approximately of six weeks. Public service representatives have been directed to prioritize answering the phones. (Please refer to the licensure section of the program summary for more information.) In addition, the agency currently has a four-week application backlog, based on the 30 day processing KPM goal. The four-week backlog is an improvement over previous biennia. With the addition of the LD investigator, the agency was also able to make progress on reducing the backlog of cases by completing more investigations (254) than complaints received (232) in 2017.
- Ethical Standards: Educator misconduct and professional standards continues to be an important and relevant issues. TSPC plans to work with educator preparation programs to ensure all new teachers receive the necessary training in the ethical standards of their profession. In addition, TSPC will be reviewing the professional standards requirements for licensed educators.
- Barriers: Eliminating barriers to licensure is an important step in assuring the educator workforce represents all students in Oregon's public education system. TSPC is working with stakeholders to determine which aspects of the licensure system are presenting the greatest issues and to develop creative solutions to remove these barriers, while maintaining rigorous standards.
- Licensure Redesign: The agency has simplified and combined the teaching license structure. Prior to 2016, the agency operated under two parallel teaching license systems. This caused great confusion with educators and school districts. Now all teachers and educators are licensed under the same system, with the same type of endorsements. This simplified system has begun to lessen the workload on the agency, with fewer telephone calls received and an application processing time of less than 8 weeks. The agency will continue with the redesign process by completing administrator licenses in January 2019 and personnel service licenses in November 2019.
- Measure 98 Funding: Measure 98 identifies three areas for school district investment: career and Technical Education (CTE) programs; college-ready educational opportunities and drop-out prevention strategies. In 2017-18, school districts started to receive Measure 98 funding. Around the same time, TSPC began seeing an increase in applications for CTE licenses and endorsements. In light of this, the agency worked closely with the Oregon Department of Education to streamline the CTE licensure and endorsement process, to help districts meet their need for new CTE teachers. In addition, preparation programs are reporting that their recent school counselor completers are being hired quickly by school districts. At this point, it is probably too early to tell the how Measure 98 will impact the demand for TSPC licensure. The agency plans to continue to monitor the Measure 98 areas and make adjustments to TSPC policies and procedures, as needed.

#### b. MISSION STATEMENT and STATUTORY AUTHORITY

#### **Mission Statement:**

The mission of the Teachers Standards and Practices Commission is to establish, uphold and enforce professional standards of excellence and communicate those standards to the public and educators for the benefit of Oregon's students.

#### **Statutory Authority:**

The statutory authority for the agency resides in ORS 342.120 to 342.430; 342.455 to 342.495 and 342.530.

The agency has three primary statutory responsibilities:

- 1. Issuing Licenses, Registrations and Certifications:
  - <u>Educator Licensure:</u> *ORS 342.121(1)* The Teacher Standards and Practices Commission shall issue licenses to teachers and administrators who possess the minimum competencies, knowledge and skills to teach and administer in the public schools of this state.
  - <u>Charter School Registration</u>: **ORS 342.125(4)** The Teacher Standards and Practices Commission shall establish a public charter school teacher and administrator registry.
  - <u>School Nurse Certification</u>: *ORS 342.475 (2)* The Teacher Standards and Practices Commission shall issue a certificate as a school nurse to a person who complies with the rules established by the commission for the certification and practice of school nursing or who has been certified by the Oregon State Board of Nursing as a school nurse practitioner.
- 2. Maintaining and Enforcing Professional Standards and Proper Assignment of Licensed Educators:
  - <u>Educator Discipline</u> *ORS 342.175(1)* The Teacher Standards and Practices Commission may suspend or revoke the license or registration of a teacher or administrator, discipline a teacher or administrator, or suspend or revoke the right of any person to apply for a license or registration.
  - <u>School District Sanctions</u> *ORS 342.173* Any school district or education service district that employs any person not properly licensed or registered by the Teacher Standards and Practices Commission, or licensed by the commission but not assigned in accordance with rules of the commission, shall be subject to sanctions imposed by the commission.
- 3. Approving Educator Preparation Providers and Programs:
  - **ORS 342.147(1)** The Teacher Standards and Practices Commission shall establish by rule standards for approval of educator preparation providers and educator preparation programs.

To fulfill these statutory responsibilities, the legislature has established:

1. **The Teacher Standards and Practices Commission:** *ORS 342.350* There is created a Teacher Standards and Practices Commission consisting of 17 members appointed by the Governor subject to confirmation by the Senate in the manner provided in ORS 171.562 and 171.565.

The Commission must consist of:

Four elementary teachers;

- Four middle school or high school teachers;
- One elementary school administrator;
- One middle school or high school administrator;
- One superintendent of a school district;
- One superintendent of an education service district;
- One member from the faculty of an approved educator preparation provider within a private college or university in Oregon;
- One member from the faculty of an approved educator preparation provider within a public university listed in ORS 352.002;
- One member who is also a member of a district school board; and
- Two members of the general public.
- 2. **Rulemaking Authority:** *ORS 342.165(1)* The Teacher Standards and Practices Commission shall adopt rules necessary for the issuance, denial, continuation, renewal, lapse, revocation, suspension or reinstatement of licenses or registrations issued under ORS 342.120 to 342.430. The commission shall also adopt rules establishing means in addition to those prescribed by law whereby teachers are able to add additional endorsements to their teaching licenses.

In establishing rules, the commission must consider:

- Its responsibilities to represent the public interest in the development of educational policies;
- The capabilities of Oregon educator preparation providers to prepare educators;
- The norms required for the educator assignments;
- The improvement of teaching and student learning;
- The adequacy of the supply of licensed educators;
- The value of experience or nonacademic learning;
- The responsibilities imposed upon school districts by geographic and demographic conditions; and
- Other matters that tend to improve education.

The agency's rules reside in Chapter 584 of the Oregon Administrative Rules.

#### 3. Fee Authority:

ORS 342.127(1) The Teacher Standards and Practices Commission shall establish and collect:

- (a) A fee not to exceed \$350 for evaluation of the initial application for each educator license for which application is made. If the applicant is eligible for the educator license for which application is made, the commission shall issue the license without additional charge.
- (b) A fee not to exceed \$350 for the renewal of each educator license and a fee not to exceed \$50 for each official paper license. If the educator is certified by a national professional organization for teaching standards recognized by the commission, the commission shall renew the license without charge.
- (c) A fee not to exceed \$800 for a beginning educator assessment conducted in lieu of an approved preparation program required for licensure.
- (d) A fee not to exceed \$350 for registration as a public charter school teacher or administrator that includes any fee charged pursuant to rules adopted under ORS 181A.195.

- (e) A fee not to exceed \$350 for renewal of a registration as a public charter school teacher or administrator that includes any fee charged pursuant to rules adopted under ORS 181A.195.
- (2) In addition to the fee required by subsection (1) of this section for the issuance of an educator license, the commission shall collect a fee not to exceed \$150 for the evaluation of an applicant requesting licensing based upon completion of an educator preparation program other than an Oregon approved educator preparation program.
- (3) In addition to the fees required by subsection (1) of this section, the commission shall collect a late application fee not to exceed \$40 per month up to a maximum of \$200 from an applicant who fails to make timely application for renewal of the license or registration. The actual amount of the fee shall be determined in accordance with rules of the commission.

#### c. AGENCY STRATEGIC PLANS: Two-Year and Long-Term Plans

#### Agency Operations: Strategic Two-year and Long-term Plans

Strategic Two-year and Long-term Plans Agency Operations	Agency High Level Outcome	Performance Measures
To improve agency relations and support of external partners.	Agency Mission and Governor's Priority	Activity 1: Develop stronger relationships with district superintendents in order to mutually support the efficiency goals of TSPC and school districts.  Activity 2: Investigate implementing a regional service area model for licensure, professional practices, and educator program support to improve licensure processing and district outreach.
		Activity 3: Collaborate at least bi-weekly with external partner agencies (ODE, HECC, Chief Education Office, etc.) Activity 4: Visit each Education Program Provider at least once each year to gain feedback and provide support to

		Activity 5: Develop a monthly newsletter to be distributed to licensees across the state to inform them of TSPC practice updates and educator growth opportunities.
To improve agency efficiency in meeting the needs of Oregon's public school students, educators, schools, and districts by implementing recommendations provided in the previous agency audit.	Mission	Activity 1: Analyze the existing procedures and practices related to licensure production, professional practices (investigations) and program approval to determine existing opportunities for improved efficiency.  Activity 2: Engage current agency staff and external partners in determining opportunities to implement best practices.  Activity 3: Revise agency procedures, practices and protocols designed to improve efficiency. Monitor progress and identify any unintended consequences to new procedures and revise accordingly.

### Licensure: Strategic Two-year and Long-term Plans

Strategic Two-year and Long-term Plans Licensure	Agency High Level Outcome	Performance Measures
To contribute to the recruitment, development, and success of Oregon's professional workforce.	Mission and Governor's Priority	Activity 1: As a standing member of the Educator Advancement Council, advocate for support of educator recruitment efforts aimed at excellence and diversity

		of the Oregon education workforce.  Activity 2: Work with the Education Cabinet to review and consider educator preparation and licensing practices to contribute to the state's "future-ready" initiative.  Activity 3: Complete the administrative and personnel service licensure redesign.
To improve customer service provided by the agency staff.	Mission	Activity 1: Implement an agency personnel evaluation system designed to increase individual and agency capacity.  Activity 2: Determine professional development needs for all agency employees and provide opportunities for professional growth based on identified needs.  Activity 3: Complete TSPC website redesign to better provide access and resources to educators and the public.  Activity 4: Continuously monitor agency revenues and expenditures to maximize efficiency and maintain fiscal viability and develop a process for keeping Commissioners informed of agency financial health and agency operations.
To meet Key Performance Measures (KPMs) related to licensure customer	Mission and	Activity 1: Respond to emails within three
service.	Key Performance Measures	days.  Activity 2: Initially process license

2019-21 Governor's Budget Teacher Standards and Practices Commission Budget Page 17

		applications within 30 days.  Activity 3: Maintain high level of phone call response rate.
To streamline and automate licensing application and processing systems. Implement second phase of the e-licensing system.	Mission and Key Performance Measures	Activity 1. To implement the second phase of the e-licensing system.  Activity 2: Provide technical assistance to stakeholders and applicants on e-licensing system to assure maximum benefit of the automated system.

#### State Approval of Educator Preparation Providers: Strategic Two-year and Long-term Plans

Strategic Two-year and Long-term Plans State Approval of Educator Preparation Providers	Agency High Level Outcomes	Performance Measures
To continue implementation of national accreditation standards for all Oregon Educator Preparation Programs (EPP) that ensure quality educators in classrooms and schools.	Mission and Governor's Priorities	Activity 1: Continuously monitor the CAEP accreditation process through an agreement with CAEP that includes participation of the Executive Director in reviewing CAEP activities and holding CAEP accountable for consistency and accountability in services.
		Activity 2: Work with Oregon Department of Education, the Chief Education Office, Higher Education Coordinating Commission, and other agencies to roll out a State Longitudinal Data system which meets the needs of TSPC and Education Preparation Providers to collect, analyze, and apply data regarding the efficacy of program completers in improving student learning.

Activity 3: Review the TSPC organizations structure as it relates to program approval and accreditation and revise staffing and protocols to improve the support of preparation programs and adherence to program and unit standard
adherence to program and unit standard for educator preparation.
Tor educator preparation.

### **Professional Practices: Strategic Two-year and Long-term Plans**

Strategic Two-year and Long-term Plans Professional Practices	Agency High Level Outcome	Performance Measures
To improve timeliness and efficiency of professional standards violations.	Mission and	Activity 1: Work with Education
	Governor's Priorities	Preparation Providers to assure Oregon
		ethical educator standards are
		incorporated within education preparation
		programs, as well as the process for
		reporting violations of professional
		standards.
		Activity 2: Complete development of the case management system to improve assignment, tracking and collection of information on professional practices caseloads.
		Activity 3: Develop a standard protocol to
		share with districts regarding the
		process of professional practice
		investigations and the expectations of
		districts to report possible violations and
		timely respond to TSPC requests for
		information.

#### AGENCY PROGRAM DESCRIPTIONS

The agency has four program areas:

- <u>Licensure</u>: Manages all licensure, registration and certification processing, customer service for applicants, and development of policy and data systems to support these responsibilities.
- <u>State Approval of Oregon's Educator Preparation Providers and Programs</u>: Provides support to educator preparation providers, manages approval of all providers and programs, monitors effectiveness of programs and providers, and develops policy and systems to support these responsibilities
- <u>Professional Practices</u>: Implements the process, policy and procedures related to educator background checks, educator discipline and school district sanctions.
- <u>Agency Operations:</u> Manages all agency program areas, manages agency human resources, provides governmental and external communications, coordinates statewide initiatives and policies, coordinates legislative activities, supports the work of the Governor's office, serves as a standing agency member of the Educator Advancement Council, and collaborates with stakeholders and other state agencies.

#### 2019-2021 Agency Initiatives and Accomplishments

#### Agency Initiatives for the 19-21 Budget:

#### Licensure:

- 1. Implement an agency personnel evaluation system designed to increase individual and agency capacity.
- 2. Determine professional development needs for all agency employees and provide opportunities for professional growth based on identified needs.
- 3. Incorporate professional development into the agency budget and allocate resources as they are available.
- 4. Integrate existing software and databases with the new application system currently being developed in contract with NIC USA and continue to work with technological solutions with the Chief Education office and DAS.
- 5. Review and modify licensure and preparation program rules and practices, as appropriate, to promote the diversification of the educator workforce.
- 6. Complete Licensure Redesign Process for all licenses, including administrative, and personnel services; (KPM 1, 2, 4 and 5)
- 7. Expand newsletter communications to include all stakeholders and licensees;
- 8. Improve customer service and agency processing timelines for licensure and professional practices; (KPM 2, 3 and 5)
- 9. Improve customer service relating to phone wait times and email response rates; (KPM 1 and 4)

#### **Agency Operations:**

- 1. Analyze the existing procedures and practices related to licensure production, professional practices (investigations) and program approval to determine existing opportunities for improved efficiency.
- 2. Engage current agency staff and external partners in determining opportunities to implement best practices.
- 3. Revise agency procedures, practices and protocols designed to improve efficiency. Monitor progress and identify any unintended consequences to new procedures and revise accordingly.

- 4. Establish ongoing website updates and maintenance with improved communications across all units of the agency (licensure, professional practices and program accreditation) and communications with education partners, stakeholders and commissioners.
- 5. Complete development of overall agency security plan.

#### **Professional Practices:**

- 1. Establish electronic case management system and monitor data;
- 2. Adopt Model Code of Educator Ethics and continue to provide guidance to educators regarding appropriate conduct with social media and other electronic access vehicles (cell phone, texts, etc.);
- 3. Continue to improve professional practices production; (KPM 3 and 5)
- 4. Continue Scanning investigative files in off-site storage.

#### State Approval of Educator Preparation Providers and National Accreditation:

- 1. Evaluate all preparation standards to better align with the state's equity and workforce development goals.
- 2. Continue to engage stakeholders in best practices in educator preparation.
- 3. Institute administrator preparation standards to help ensure that Oregon's school and district leadership is able to meet the needs of all Oregon preK-12 students.
- 4. Engage EPP leadership and OACTE membership in revising the existing program approval and program review process to align with national standards.
- 5. Engage external agencies and partners to develop a data collection/reporting system designed to provide required data for continuous improvement of educator preparation programs.
- 6. Revise current agency website to incorporate current and relevant information for educator preparation programs and interested candidates.

#### d. CRITERIA FOR 2019-2021 BUDGET DEVELOPMENT

TSPC used the following criteria for selecting policy option packages for the 2019-21 budget development:

- 1. Commission's mission and goals;
- 2. Customer service feedback;
- 3. Internal performance monitoring;
- 4. Key Performance Measures;
- 5. Revenue outlook;
- 6. Governor's priorities; and
- 7. Legislative initiatives.

Teacher Standards & Practices Comm Teacher Standards & Practices Comm 2019-21 Biennium Governor's Budget Cross Reference Number: 58400-000-00-00-00000

Description	Positions	Full-Time Equivalent (FTE)	ALL FUNDS	General Fund	Lottery Funds	Other Funds	Federal Funds	Nonlimited Other Funds	Nonlimited Federal Funds
2017-19 Leg Adopted Budget	27	25.71	10,661,470	1,700,000	-	8,961,470			-
2017-19 Emergency Boards	-	-	144,940	-	-	144,940			-
2017-19 Leg Approved Budget	27	25.71	10,806,410	1,700,000	-	9,106,410	-	- <u>-</u>	
2019-21 Base Budget Adjustments									
Net Cost of Position Actions									
Administrative Biennialized E-Board, Phase-Out	(4)	(3.21)	(141,575)	-	-	(141,575)	-		-
Estimated Cost of Merit Increase			-	-	-		-		-
Base Debt Service Adjustment			-	-	-	-	-	-	-
Base Nonlimited Adjustment			-	-	-	-	-		-
Capital Construction			-	-	-	-	-		-
Subtotal 2019-21 Base Budget	23	22.50	10,664,835	1,700,000	-	8,964,835	-	- <u>-</u>	-
Essential Packages									
010 - Non-PICS Pers Svc/Vacancy Factor									
Vacancy Factor (Increase)/Decrease	-	-	122,424	-	-	122,424			-
Non-PICS Personal Service Increase/(Decrease)	-	-	(1,409)	-	-	(1,409)	-		-
Subtotal	-	-	121,015	-	-	121,015	-	- <u>-</u>	•
020 - Phase In / Out Pgm & One-time Cost									
021 - Phase - In	-	-	-	-	-	-	-		-
022 - Phase-out Pgm & One-time Costs	-	-	(1,936,273)	(1,700,000)	-	(236,273)	-		-
Subtotal	-	-	(1,936,273)	(1,700,000)	-	(236,273)	-	- <u>-</u>	•
030 - Inflation & Price List Adjustments									
Cost of Goods & Services Increase/(Decrease)	-	-	229,488	-	-	229,488	-		-
State Gov"t & Services Charges Increase/(Decrease	e)		(15,400)	-	-	(15,400)			-

Page 1 of 9

1:38 PM 2019-21 Governor's Budget

Teacher Standards and Practices Commission

Budget Page 22

12/17/18

BDV104 - Biennial Budget Summary BDV104

Teacher Standards & Practices Comm Teacher Standards & Practices Comm 2019-21 Biennium

Governor's Budget Cross Reference Number: 58400-000-00-00-00000

Description	Positions	Full-Time Equivalent (FTE)	ALL FUNDS	General Fund	Lottery Funds	Other Funds	Federal Funds	Nonlimited Other Funds	Nonlimited Federal Funds
Subtotal	-	-	214,088	-		- 214,088		- <u>-</u>	-
040 - Mandated Caseload									
040 - Mandated Caseload	-	-	-	-					-
050 - Fundshifts and Revenue Reductions									
050 - Fundshifts	-	-	-	-					-
060 - Technical Adjustments									
060 - Technical Adjustments	-	-	-	-					-
Subtotal: 2019-21 Current Service Level	23	22.50	9,063,665	-		- 9,063,665		- <u>-</u>	-

#### Teacher Standards & Practices Comm Teacher Standards & Practices Comm 2019-21 Biennium

Governor's Budget Cross Reference Number: 58400-000-00-00-00000

Description	Positions	Full-Time Equivalent (FTE)	ALL FUNDS	General Fund	Lottery Funds	Other Funds	Federal Funds	Nonlimited Other Funds	Nonlimited Federal Funds
Subtotal: 2019-21 Current Service Level	23	22.50	9,063,665	_		- 9,063,665			
070 - Revenue Reductions/Shortfall									
070 - Revenue Shortfalls	-	-	-	-					
Modified 2019-21 Current Service Level	23	22.50	9,063,665	-		- 9,063,665		- <b>-</b>	
080 - E-Boards									
080 - May 2018 E-Board	-	-	-	-					
Subtotal Emergency Board Packages	-	-	-	-				- <b>-</b>	
Policy Packages									
081 - September 2018 Emergency Board	-	-	-	-					
090 - Analyst Adjustments	-	-	-	-					
091 - Statewide Adjustment DAS Chgs	-	-	(42,287)	-		- (42,287)			
092 - Statewide AG Adjustment	-	-	(34,802)	-		- (34,802)			
101 - Professional Practices and Program Approval Supp	ort -	-	(44,891)	-		- (44,891)			
Subtotal Policy Packages	-	-	(121,980)	-		- (121,980)			
Total 2019-21 Governor's Budget	23	22.50	8,941,685	-		- 8,941,685		<u>-</u>	
Percentage Change From 2017-19 Leg Approved Budget	-14.81%	-12.49%	-17.26%	-100.00%		1.81%			
Percentage Change From 2019-21 Current Service Level	-		-1.35%	-		1.35%			

12/17/18 1:38 PM Page 3 of 9

BDV104 - Biennial Budget Summary BDV104

2019-21 Governor's Budget Teacher Standards and Practices Commission Budget Page 24

**Teacher Standards & Practices Comm General Program 2019-21 Biennium** 

**Governor's Budget** Cross Reference Number: 58400-001-00-00-00000

Description	Positions	Full-Time Equivalent (FTE)	ALL FUNDS	General Fund	Lottery Funds	Other Funds	Federal Funds	Nonlimited Other Funds	Nonlimited Federal Funds
2017-19 Leg Adopted Budget	26	24.71	7,261,470	-		- 7,261,470			-
2017-19 Emergency Boards	-	-	138,401	-		- 138,401			-
2017-19 Leg Approved Budget	26	24.71	7,399,871	-		- 7,399,871			-
2019-21 Base Budget Adjustments									
Net Cost of Position Actions									
Administrative Biennialized E-Board, Phase-Out	(4)	(3.21)	(152,075)	-		(152,075)			-
Estimated Cost of Merit Increase			-	-					-
Base Debt Service Adjustment			-	-					-
Base Nonlimited Adjustment			-	-					-
Capital Construction			-	-					-
Subtotal 2019-21 Base Budget	22	21.50	7,247,796	-		- 7,247,796			-
Essential Packages									
010 - Non-PICS Pers Svc/Vacancy Factor									
Vacancy Factor (Increase)/Decrease	-	-	122,424	-		122,424			-
Non-PICS Personal Service Increase/(Decrease)	-	-	(2,141)	-		- (2,141)			-
Subtotal	-	-	120,283	-		- 120,283		- <b>-</b>	-
020 - Phase In / Out Pgm & One-time Cost									
021 - Phase - In	-	-	-	-					-
022 - Phase-out Pgm & One-time Costs	-	-	(88,976)	-		(88,976)			-
Subtotal	-	-	(88,976)	-		- (88,976)		. <b>.</b>	-
030 - Inflation & Price List Adjustments									
Cost of Goods & Services Increase/(Decrease)	-	-	175,220	-		175,220			-
State Gov"t & Services Charges Increase/(Decrease	·)		(15,400)	-		(15,400)			-

12/17/18 1:38 PM Page 4 of 9

**BDV104 - Biennial Budget Summary BDV104** 

2019-21 Governor's Budget Teacher Standards and Practices Commission Budget Page 25

Teacher Standards & Practices Comm General Program 2019-21 Biennium Governor's Budget Cross Reference Number: 58400-001-00-00-00000

Description	Positions	Full-Time Equivalent (FTE)	ALL FUNDS	General Fund	Lottery Funds	Other Funds	Federal Funds	Nonlimited Other Funds	Nonlimited Federal Funds
Subtotal	-	-	159,820	-		159,820	-	-	-
040 - Mandated Caseload									
040 - Mandated Caseload	-	-	-	-	-	-	-	-	-
050 - Fundshifts and Revenue Reductions									
050 - Fundshifts	-	-	-	-	-	-	-	-	-
060 - Technical Adjustments									
060 - Technical Adjustments	-	-	-	-	-	-	-	-	-
Subtotal: 2019-21 Current Service Level	22	21.50	7,438,923			7,438,923	-	-	-

12/17/18 1:38 PM Page 5 of 9

BDV104 - Biennial Budget Summary BDV104

#### Teacher Standards & Practices Comm General Program 2019-21 Biennium

Governor's Budget Cross Reference Number: 58400-001-00-00-00000

Description	Positions	Full-Time Equivalent (FTE)	ALL FUNDS	General Fund	Lottery Funds	Other Funds	Federal Funds	Nonlimited Other Funds	Nonlimited Federal Funds
Subtotal: 2019-21 Current Service Level	22	21.50	7,438,923	-		- 7,438,923			
070 - Revenue Reductions/Shortfall									
070 - Revenue Shortfalls	-	-	-	-					
Modified 2019-21 Current Service Level	22	21.50	7,438,923	-		- 7,438,923			
080 - E-Boards									
080 - May 2018 E-Board	-	-	-	-					
Subtotal Emergency Board Packages	-	-	-	-					
Policy Packages									
081 - September 2018 Emergency Board	-	-	-	-					
090 - Analyst Adjustments	-	-	-	-					
091 - Statewide Adjustment DAS Chgs	-	-	(42,287)	-		- (42,287)			
092 - Statewide AG Adjustment	-	-	(34,802)	-		- (34,802)			
101 - Professional Practices and Program Approval Supp	ort -	-	(44,891)	-		- (44,891)			
Subtotal Policy Packages	-	-	(121,980)	-		- (121,980)		<u>-</u>	
Total 2019-21 Governor's Budget	22	21.50	7,316,943	-		- 7,316,943			
Percentage Change From 2017-19 Leg Approved Budget	-15.38%	-12.99%	-1.12%	-		1.12%			
Percentage Change From 2019-21 Current Service Level	-	-	-1.64%	-		1.64%			

12/17/18 1:38 PM Page 6 of 9

BDV104 - Biennial Budget Summary BDV104

2019-21 Governor's Budget Teacher Standards and Practices Commission Budget Page 27

#### **Teacher Standards & Practices Comm Teacher Education Program Accreditation 2019-21 Biennium**

**Governor's Budget** Cross Reference Number: 58400-002-00-00-00000

Description	Positions	Full-Time Equivalent (FTE)	ALL FUNDS	General Fund	Lottery Funds	Other Funds	Federal Funds	Nonlimited Other Funds	Nonlimited Federal Funds
2017-19 Leg Adopted Budget	1	1.00	3,400,000	1,700,000		- 1,700,000		-	
2017-19 Emergency Boards	-	-	6,539	-		- 6,539			
2017-19 Leg Approved Budget	1	1.00	3,406,539	1,700,000		- 1,706,539		- <u>-</u>	
2019-21 Base Budget Adjustments									
Net Cost of Position Actions									
Administrative Biennialized E-Board, Phase-Out	-	-	10,500	-		- 10,500		-	
Estimated Cost of Merit Increase			-	-					
Base Debt Service Adjustment			-	-					
Base Nonlimited Adjustment			-	-					
Capital Construction			-	-					
Subtotal 2019-21 Base Budget	1	1.00	3,417,039	1,700,000		- 1,717,039			
Essential Packages									
010 - Non-PICS Pers Svc/Vacancy Factor									
Non-PICS Personal Service Increase/(Decrease)	-	-	732	-		- 732		-	
Subtotal	-	-	732	-		- 732			
020 - Phase In / Out Pgm & One-time Cost									
021 - Phase - In	-	-	-	-					
022 - Phase-out Pgm & One-time Costs	-	-	(1,847,297)	(1,700,000)		- (147,297)		-	
Subtotal	-	-	(1,847,297)	(1,700,000)		- (147,297)		. <u>-</u>	
030 - Inflation & Price List Adjustments									
Cost of Goods & Services Increase/(Decrease)	-	-	54,268	-		- 54,268			
Subtotal	-	-	54,268	-		- 54,268			
040 - Mandated Caseload									

12/17/18 1:38 PM Page 7 of 9

**BDV104 - Biennial Budget Summary BDV104** 

#### Teacher Standards & Practices Comm Teacher Education Program Accreditation 2019-21 Biennium

Governor's Budget Cross Reference Number: 58400-002-00-00000

Description	Positions	Full-Time Equivalent (FTE)	ALL FUNDS	General Fund	Lottery Funds	Other Funds	Federal Funds	Nonlimited Other Funds	Nonlimited Federal Funds
040 - Mandated Caseload	-	-	-	-	- -	-	-	-	-
050 - Fundshifts and Revenue Reductions									
050 - Fundshifts	-	-	-	-		_	-		-
060 - Technical Adjustments									
060 - Technical Adjustments	-	-	-	-	-	-	-		-
Subtotal: 2019-21 Current Service Level	1	1.00	1,624,742	•		1,624,742	-	-	-

#### **Teacher Standards & Practices Comm Teacher Education Program Accreditation 2019-21 Biennium**

**Governor's Budget** Cross Reference Number: 58400-002-00-00-00000

Description	Positions	Full-Time Equivalent (FTE)	ALL FUNDS	General Fund	Lottery Funds	Other Funds	Federal Funds	Nonlimited Other Funds	Nonlimited Federal Funds
Subtotal: 2019-21 Current Service Level	1	1.00	1,624,742	-		- 1,624,742		- <u>-</u>	
070 - Revenue Reductions/Shortfall									
070 - Revenue Shortfalls	-	-	-	-					
Modified 2019-21 Current Service Level	1	1.00	1,624,742	-		- 1,624,742			
080 - E-Boards									
080 - May 2018 E-Board	-	-	-	-					
Subtotal Emergency Board Packages	-	-	-	-				- <b>-</b>	
Policy Packages									
081 - September 2018 Emergency Board	-	-	-	-					
090 - Analyst Adjustments	-	-	-	-					
091 - Statewide Adjustment DAS Chgs	-	-	-	-					
092 - Statewide AG Adjustment	-	-	-	-					
101 - Professional Practices and Program Approval Sup	port -	-	-	-					
Subtotal Policy Packages	-	-	-	-				- <b>-</b>	
Total 2019-21 Governor's Budget	1	1.00	1,624,742	-		- 1,624,742			
Percentage Change From 2017-19 Leg Approved Budget			-52.31%	-100.00%		4.79%			
Percentage Change From 2019-21 Current Service Level	-	-	-52.5170			-4.79%			

12/17/18 1:38 PM Page 9 of 9

**BDV104 - Biennial Budget Summary BDV104** 

										ograi		or itiza	ition for 2	019-	-,ı.						
genc	j Name:	Teacher S	tandards and	l Practices Commission																	
	Biennium														Agency	Number:	584				
депсу-і	vide					n · · · · ·															
					Agency-wide	Prioritie											10	- 40		21	
1	2	3	4	5	6	7	8	9	10	11	12	13	14	15	16	17	18	19	20	21	22
ranked	ority with highest ity first)	Agency Initials	Program or Activity Initials	Program Unit/Activity Description	Identify Key Performance Measure(s)	Primary Purpose Program- Activity Code	GF	LF	OF	NL-OF	FF	NL-FF	TOTAL FUNDS	Pos.	FTE	New or Enhanced Program (Y/N)	Included as Reduction Option (Y/N)	Legal Req. Code (C, D, FM, FO, S)	Legal Citation	Explain What is Mandatory (for C, FM, and FO Only)	Comments on Proposed Changes CSL included in Agency Reques
gcy	Prgm/ Div															•	•				
584	1	TSPC	L	Licensure	1,2,4,5	3,7			4,858,831			i	\$ 4,858,831	11	10.50	Y	Y	S	ORS 342.121-		Maintains 1 FTE PSR 4 LD position
584	2	TSPC	PP	Professional Practices	3,5	3			2,312,154				\$ 2,312,154	7	6.80	Y	Y	s	342.430 ORS 342.121- 342.430		customer service.  Changes Director of Profession. Practices from a PEM E to a PEM Maintains 1 LD investigator positio investigation processing.
584	3	TSPC	PA	Program Approval	5	3,4			680,476				\$ 680,476	2	2.00	Y	Y	s	ORS 342.147		Adds a Director of Program Approv a PEM D Changes Deputy Director position
584	4	TSPC	AO	Agency Operations	1,2,3,4,5	4			1,090,224				\$ 1,090,224	5	3.20	Y	Y	s	ORS 342.121- 342.430		Changes Deputy Director position: a PEM E to a PEM D
		<b>.</b>	ļ			ļ		ļ				. <b> </b> -	\$ -			ļ	ļ	<b></b>			
		<del> </del>	<del> </del>	<b></b>	<del> </del>	<del> </del>		<del> </del>				<del> </del>	\$ -	<b></b>		<b> </b>	<del> </del>	<del> </del>			
†		<b>†</b>			1	· <del> </del>		İ				†	\$ -				<del> </del>	<del> </del>			
							-	-	8,941,685	-	-	-	\$ 8,941,685	25	22.50						
							1 2 3 4 5	Civil Justi Communi Consumer Administr Criminal	ty Development Protection ative Function	/Activity	Exists			C D FM FO	Constitu Debt Ser Federal	vice Mandatory Optional (one		participate,	certain requiremer	nts exist)	

Within each Program/Division area, prioritize each Budget Program Unit (Activities) by detail budget level in ORBITS

Document criteria used to prioritize activities:

/	Education & blain Development
8	Emergency Services
9	Environmental Protection
10	Public Health
11	Recreation, Heritage, or Cultural
12	Social Support

	Biennium														Agency	Number: 5	84				
eneral I	rogram																				
1	2	3	4		Program-wie	de Priorit	1es for :	<b>2019-21</b>	Biennium	11	12	13	14	15	16	17	18	19	20	21	22
1 ;	2	3	4	5	. 0	7	0	9	10	11	12	13	14	15	10	1/	10	19	20	21	22
(ranked	ority with highest ity first)	Agency Initials	Program or Activity Initials	Program Unit/Activity Description	Identify Key Performance Measure(s)	Primary Purpose Program- Activity Code	GF	LF	OF	NL-OF	FF	NL-FF	TOTAL FUNDS	Pos.	FTE	New or Enhanced Program (Y/N)	Included as Reduction Option (Y/N)	Legal Req. Code (C, D, FM, FO, S)	Legal Citation	Explain What is Mandatory (for C, FM, and FO Only)	Comments on Proposed Changes CSL included in Agency Reques
Agcy	Prgm/ Div					•				· ·					•						
584	1	TSPC	L	Licensure	1,2,4,5	3,7			3,234,089				\$ 3,234,089	10	9.50	Y	Y	S	ORS 342.121- 342.430		Maintains 1 FTE PSR 4 LD positio
584	2	TSPC	PP	Professional Practices	3,5	3,7			2,312,154				\$ 2,312,154	7	6.80	Y	Y	s	ORS 342.121- 342.430		customer service. Changes Director of Profession Practices from a PEM E to a PEM Maintains 1 LD investigator positio investigation processing.
584	3	TSPC	PA	Program Approval	5	3,4,7			680,476				\$ 680,476	2	2.00	Y	Y	S	ORS 342.147		Adds a Director of Program Appro
584	4	TSPC	AO	Agency Operations	1,2,3,4,5	4.7			1,090,224				\$ 1,090,224 \$ -	5	3.20	Y	Y	S	ORS 342.121- 342.430		a PEM D  Changes Deputy Director position a PEM E to a PEM D
					<b></b>			ļ					\$ -		ļ						
					<del> </del>	<del> </del>		<del> </del>					\$ - \$ -	<b> </b>	ļ Ī		<b></b>				
							-	-	7,316,943	-	-	-	\$ 7,316,943	24	21.50						
							1 2 3 4 5	Civil Justic Communit Consumer Administr Criminal J	y Development Protection ative Function	Activity l	Exists			D FM FO	Constitu Debt Ser Federal	vice · Mandatory · Optional (onc		participate,	certain requiremen	ats exist)	

Within each Program/Division area, prioritize each Budget Program Unit (Activities) by detail budget level in ORBITS

Document criteria used to prioritize activities:

8	Emergency Services
9	Environmental Protection
10	Public Health
11	Recreation, Heritage, or Cultural
12	Social Support

								Pro	ogram	Prio	ritiz	ation for 2	2019-	21						
aencu Name	Touchor S	tandarde and	l Practices Commission															1	I	ı
019-21 Biennium	reactier 3	tanuarus anc	rractices commission											Agency	Number: 5	84				
	gram Ac	creditation	- National Board Certification												· · · · · · · · · · · · · · · · · · ·					
				Program-wi																
1 2	3	4	5	6	7	8	9	10	11	12	13	14	15	16	17	18	19	20	21	22
Priority ranked with highest priority first)	Agency Initials	Program or Activity Initials	Program Unit/Activity Description	Identify Key Performance Measure(s)	Primary Purpose Program- Activity Code	GF	LF	OF	NL-OF	FF	NL- FF	TOTAL FUNDS	Pos.	FTE	New or Enhanced Program (Y/N)	Included as Reduction Option (Y/N)	Legal Req. Code (C, D, FM, FO, S)	Legal Citation	Explain What is Mandatory (for C, FM, and FO Only)	Comments on Proposed Chang CSL included in Agency Requ
agcy Prgm/Div	TSPC	NBCT	Licensure -National Board				I I				i [	\$ 1624.742	I .					ORS 342.121-		
584 1	TSPC	NBCT	Certification Fund	1,2,4,5	3,7			1,624,742	<u> </u>			\$ 1,624,742 \$ -	1	1.00	N	Y	S	342.430		
												\$ - \$ -								
						-	   -	1,624,742	<u> </u>	-		\$ - \$ 1,624,742	1	1.00						
	-	udget level in				1 2 3 4 5 6 7 8 9	Civil Justice Community Consumer Administra Criminal Ju Economic I Education Emergency Environme Public Heal	y Development Protection tive Function ustice Development & Skill Developm Services ntal Protection th , Heritage, or Cul	ent	xists			C D FM FO	Constitu Debt Ser Federal -	vice - Mandatory - Optional (one		participate	, certain requireme	nts exist)	
			rioritize each Budget Program Unit	t (Activities)																
Document c	riteria u	sed to pri	oritize activities:									l								
											- 1									

2019-21 Governor's Budget Teacher Standards and Practices Commission Budget Page 33

107BF23

# REDUCTION OPTION NARRATIVE

The agency's Current Service Level (CSL) budget is \$9,063,665. A ten percent (10%) reduction from the agency's CSL equals \$906,367.

1. Activity: Reduce Services and Supplies – Agency Operations

**Describe Reduction:** Reduces the services and supplies across all programs.

Amount: \$105,001 OF Rank: Number 1.

**Justification:** Least effect on licensure processing and professional practices.

2. Activity: Eliminate 0.5 FTE Operations and Policy Analyst Position – Agency Operations

Describe Reduction: Would eliminate position created in 2015-2017 to support agency operations and administration with rule writing, budget preparation and other critical

policy functions. **Amount:** \$162,694 OF **Rank:** Number 2.

Justification: One of the newest positions formed in the agency. Would have substantial impact on agency administrative leadership positons.

3. Activity: Eliminate 1.0 FTE ISS 5 position - Agency Operations

Describe Reduction: Would require these duties to be assumed by the agency's ISS 6 position.

Amount: \$242,727 OF Rank: Number 3.

Justification: Would have least impact on agency licensure and investigative services. Moves the technical and IT support services to the ISS 6 position.

**4. Activity:** Eliminate (1) FTE Investigator 3 Position – Professional Practices Unit

**Describe Reduction:** Would eliminate position created to reduce the amount of legal fees spent on discipline cases based on having staff write legal notices, negotiate settlements and represent the agency during administrative hearings. May increase attorney fees.

Amount: \$204,813 OF Rank: Number 4.

Justification: Would keep current full investigator staffing at three to reduce the possibility of slowing down investigations that are reviewed by the Commission at each meeting.

5. Activity: Reduce National Board Certification Fund. Eliminate I.O FTE Administrative Specialist 2. – Licensure

**Describe Reduction:** Would eliminate position created to facilitate the distribution of national board certification reimbursements. Would reduce funding available to nationally board certified teachers to recoup costs associated with obtaining certification. Would also eliminate assistance to the front office staff.

Amount: \$204,813 OF Rank: Number 5.

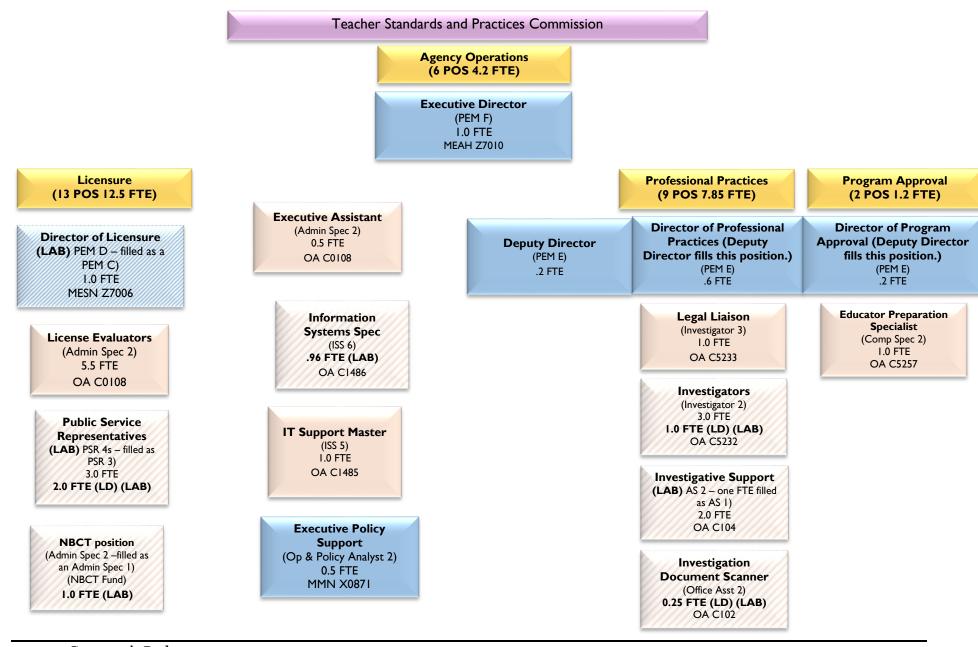
Justification: Would have least impact on the ability of agency to process licenses.

Total Reductions Proposed: \$906,367; \$247,727 of which is included in the Governor's Budget (strikethrough, Item 3, above).

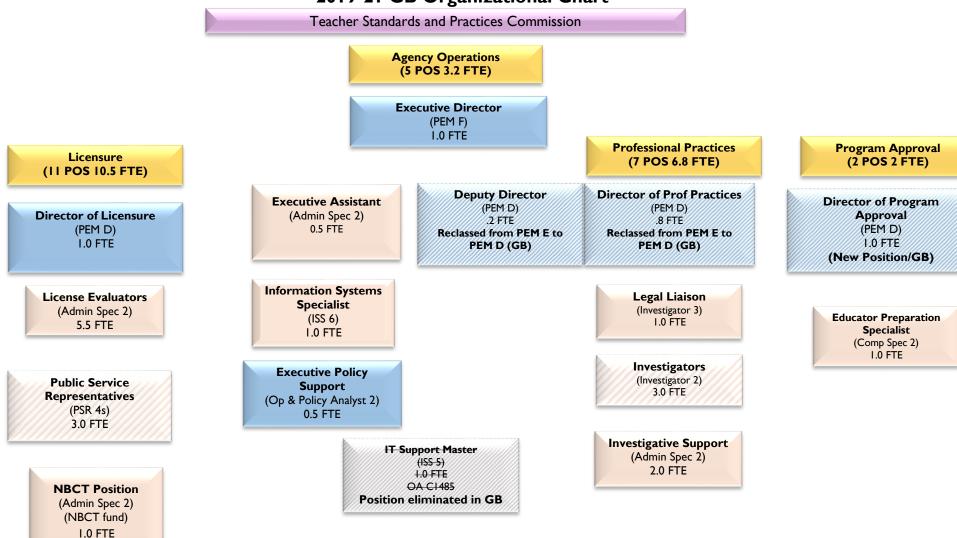
ACTIVITY OR PROGRAM	DESCRIBE REDUCTION	AMOUNT AND FUND TYPE	RANK AND JUSTIFICATION
(WHICH PROGRAM OR ACTIVITY WILL NOT BE UNDERTAKEN)	(DESCRIBE THE EFFECTS OF THIS REDUCTION. INCLUDE POSITIONS AND FTE IN 2019-21 AND 2021-23)	(GF, LF, OF, FF. IDENTIFY REVENUE SOURCE FOR OF, FF)	(RANK THE ACTIVITIES OR PROGRAMS NOT UNDERTAKEN IN ORDER OF LOWEST COST FOR BENEFIT OBTAINED)
1. Agency Operations	Reduce Service and Supplies across all programs.	\$105,001 OF	Least impact on services.
2. Agency Operations	Eliminate 0.5 FTE Operations and Policy Analyst Position. Adds significant technical and legal workload to Executive Director reducing administrative efficiencies.	\$162,694 OF	Would have least impact on agency licensure and investigative services.  Moves rule-making, budget preparation, and commission administration to Executive Director's desk.
3. Agency Operations	Eliminate 1.0 FTE ISS 5 position.  Would require these duties to be assumed by the agency's ISS 6 position.	\$242,727 OF	Would have least impact on agency licensure and investigative services.  Moves the technical and IT support services to the ISS 6 position.
4. Professional Practices	Eliminate 1.0 FTE Investigator 3. Slows down speed with which post- investigation cases could be processed for hearing or settlement, transfers more work to the Attorney General's office, slows down settlement of cases, places burden on other investigators to attend hearings.	\$233,460 OF	Would maintain the three investigators processing open cases.

5. Licensure	Reduce national board certification fund by 10%. Eliminate I.0 FTE Admin Spec 2 position. Reduces funds available to reimburse educators who obtain national certification. Reduces the customer service available to educators seeking	\$162,474 OF	Would have least impact on the ability of agency to process licenses.
	reimbursement. Reduces assistance to agency front office staff.		
TOTAL REDUCTION		\$906,356 OF;	
Source of Funds		\$247,727 of which is included in the	
		Governor's Budget (strikethrough,	
		Item 3, above).	
		(Licensure Fees and NBCT Fund)	

# 2017-2019 LAB Organizational Chart



# 2019-21 GB Organizational Chart



# **Teacher Standards & Practices Comm**

Agencywide Program Unit Summary 2019-21 Biennium

Agency Number: 58400

Version: Y - 01 - Governor's Budget

Summary Cross Reference Number	Cross Reference Description	2015-17 Actuals	2017-19 Leg Adopted Budget	2017-19 Leg Approved Budget	2019-21 Agency Request Budget	2019-21 Governor's Budget	2019-21 Leg. Adopted Audit
001-00-00-00000	General Program			·	·		·
	Other Funds	6,376,293	7,261,470	7,399,871	7,729,414	7,316,943	-
002-00-00-0000	Teacher Education Program Acc	reditation					
	General Fund	200,000	1,700,000	1,700,000	-	-	-
	Other Funds	199,998	1,700,000	1,706,539	1,624,742	1,624,742	-
	All Funds	399,998	3,400,000	3,406,539	1,624,742	1,624,742	-
TOTAL AGENCY							
	General Fund	200,000	1,700,000	1,700,000	-	-	-
	Other Funds	6,576,291	8,961,470	9,106,410	9,354,156	8,941,685	-
	All Funds	6,776,291	10,661,470	10,806,410	9,354,156	8,941,685	-

\_\_\_\_ Agency Request \_\_\_\_ Governor's Budget \_\_\_\_ Legislatively Adopted
2019-21 Biennium Page \_\_\_\_\_ Agencywide Program Unit Summary - BPR010
2019-21 Governor's Budget

Teacher Standards and Practices Commission Budget Page 39

#### **REVENUE FORECAST SUMMARY:**

General Program (Licensure, Professional Practices, Program Approval, Agency Operations)

**BEGINNING BALANCE (19-21):** \$1,976,958

**REVENUE ESTIMATE (19-21):** \$6,972,262 (fee revenue)

TOTAL AVAILABLE RESOURCES (19-21): \$8,949,220

TOTAL EXPENDITURES \$7,316,943

ENDING BALANCE (19-21): \$1,632,277

**Teacher Education Program Accreditation** (National Board Certification Fund)

**BEGINNING BALANCE (19-21):** \$ 1,600,936

REVENUE ESTIMATE (19-21): \$ 36,000 (interest)

TOTAL AVAILABLE RESOURCES (19-21): \$1,636,936

TOTAL EXPENDITURES \$1,624,742

ENDING BALANCE (19-21): \$12,194

Note: Revenue projections are continuously monitored and will be updated for the Legislatively Adopted Budget.

#### **SOURCE OF FUNDS:**

Other funds: 1. Licensure f

- 1. Licensure fees and fingerprint fees. The agency's primary fees are:
  - \$140 for renewals;
  - \$140 for new application;
  - \$190 for out-of-state evaluation;
  - \$55 for fingerprinting;
  - \$149 for expedited service;
  - \$40 per month (\$200 max) for late fees; and
  - \$200 reinstatement fee.
  - Note: While not included as other fund revenue, license applicants also pay a \$10 convenience fee to NIC USA for each application submitted to support the development and maintenance of the e-licensing system by NIC USA. It is anticipated that this fee will be reconsidered at such time system development costs have been fully recovered.

2. National Board Certification Fund. \$1,700,000 GF allocation (17-19 LAB)

Required Matching Funds: None

Agency Programs Funded with the Revenue: All areas: Licensure; Program Approval; Professional Practices; Agency Operations

General Limits on Use of Funds: Limited to providing the administrative services of the agency and reimbursing

educators who obtain national teacher certification.

**Proposed Changes in Revenue Sources or Fees:** None

# **19-21 REVENUE ESTIMATE:**

#### **General Program:**

The revenue source of the Teacher Standards and Practices Commission (TSPC) is licensing (application) fees. Thus, the number of applications received each year is fundamental to the agency's ability to provide satisfactory customer service, meet its statutory responsibilities, and fulfill its mission for the

benefit of Oregon's school teachers and students. Each biennium, the number of applications can vary based on numerous factors, such as K-12 school funding and the number of program completers. (See the section below, *Other Assumptions, Explanatory Notes and Trends*, for more information on impacts to revenue.) At this point in the budget cycle, the agency is projecting that fee revenue will be flat between the 17-19 and 19-21 biennia. As such, the GB 19-21 revenue of \$6.97 million is based on 17-19 revenue (actual and projected). (See tables below.)

17-18	\$3,576,712 (actual)
18-19	\$3,395,550 (projected)
19-21	\$6,972,262 (ARB Fee Revenue)

2017/2018	17-Jul	17-Aug	17-Sep	17-Oct	17-Nov	17-Dec	18-Jan	18-Feb	18-Mar	18-Apr	18-May	18-Jun	Total
	Actual												
New (Oregon)	209580	190540	139440	125720	88480	86100	127680	102200	109760	153495	173600	243180	1749775
New (Out-of- State)	38380	37430	23370	12730	16530	14820	33440	25460	31920	39710	36480	38000	348270
Expedited	2384	9387	3576	2980	1490	894	1937	1192	894	2980	1639	596	29949
Finger Printing	30250	31020	24970	16445	13145	13970	23210	14355	19525	23432	28822	27284	266428
Late Fees	4000	4680	2600	3560	2160	3560	3520	5000	5080	5160	6480	4760	50560
Renewal	74060	76820	121380	102900	78960	68460	101080	90720	95070	109060	100520	112700	1131730
17-18 Total													3,576,712
2018/2019	18-Jul	18-Aug	18-Sep	18-Oct	18-Nov	18-Dec	19-Jan	19-Feb	19-Mar	19-Apr	19-May	19-Jun	Total
	Actual	Actual	Actual	Actual	Actual	Actual	Proj.						
New (Oregon)	192080	195020	114520	116340	94500	89320	127680	102200	109760	153495	173600	243180	1711695
New (Out-of- State)	42560	40470	20900	17860	11780	15960	33440	25460	31920	39710	36480	38000	354540
Expedited	1192	14304	5215	1490	1937	1490	1937	1192	894	2980	1639	596	34866
Finger Printing	28325	37785	21065	15455	13035	13255	23210	14355	19525	23432	28822	27284	265548
Late Fees	4040	6440	6360	4680	4640	5000	3520	5000	5080	5160	6480	4760	61160
Renewal	77840	68790	62440	63000	51240	43820	92541	90720	95070	109060	100520	112700	967741
18-19 Total													3,395,550

#### Other Assumptions, Explanatory Notes and Trends:

# **Number of Applications: Past 10 years**

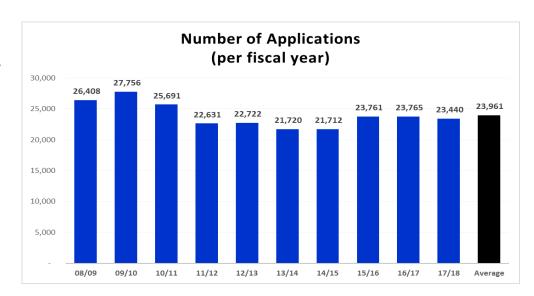
Over the past decade, TSPC has received between 21,712 (14/15) and 27,756 (09/10) applications per year. Since 2008, the average number of applications received in a fiscal year is 23,961.

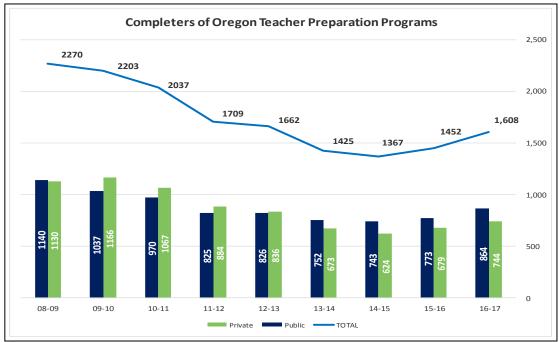
Even with the ten-year application history, it is still difficult to predict how many educators will apply for licensures, registration and certificates in a biennium because of the numerous variables that affect the demand for licensure. These variables include:

- Number of Oregon program completers;
- Number of out-of-state applications;
- Demand for classroom teachers, administrators and other licensed school personnel;
- Measure 98 Funding;
- Agency fee requirements; and
- Agency licensure structure.

# **Number of Oregon program completers:**

Since 2008, the annual number of new Oregon-prepared teachers has decreased. In 2014-15, however, the decline seemed to turn a corner. While the state has not returned to the 2008 level, the most recent figures indicate that 1,608 candidates completed Oregon teacher preparation in 2016-17. Another interesting note is that more candidates are completing programs at public universities, which is a change from the recent past.





Along with a drop-off in completers, Oregon is also experiencing a decrease in the number of educator preparation programs. Since 2011, Oregon has lost six teaching programs:

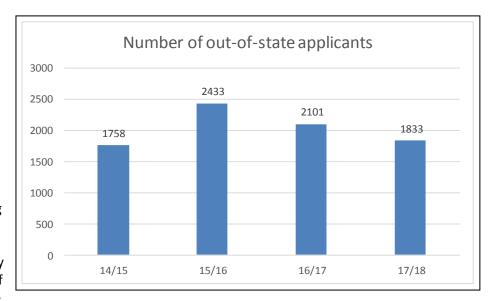
- Cascade College (closed in 2011);
- Lesley University (closed in 2012),
- Willamette University (closed in 2014);
- University of Phoenix (closed in 2015);
- Multnomah (closed in 2018); and
- Marylhurst (closed in 2018).

In light of these factors, it is difficult for the agency to predict if Oregon will see an increase or decrease in preparation program completers during the 19-21 biennium. At this time, we are projecting the number to remain steady into the following budget period.

<u>Number of out-of-state applicants</u>: The number of out-of-state applicants varies from year to year. Over the past four years, the agency has received from 1,758 to 2,433 out-of-state applications per year, with an average of 2,031.

The agency based the 19-21 ARB fee revenue on the number of 17-18 out-of-state applications. In 17-18, the agency received 1,833 out-of-state applications. As the table illustrates, it is difficult for the agency to predict how many out-of-state educators will apply for Oregon licensure in a given year. However, at this point, we are not seeing any growth indicators for out-of-state applications and are forecasting this category to remain flat for the next biennium.

<u>K-12 School Funding</u> The demand for educator licensure is inextricably linked to amount allocated to the State School Fund each biennium. If schools receive more funding, they will hire more licensed staff. If the



State School Fund is reduced or flat, schools will have limited hiring, resulting in fewer TSPC applications.

<u>Measure 98 Funding</u> As school districts develop new programs for CTE education, college-level education opportunities and drop-out prevention strategies, they may require new licensed CTE teachers, school social workers or school counselors to implement these programs. This could result in more license applications for the agency.

#### **Agency Fee Requirements:**

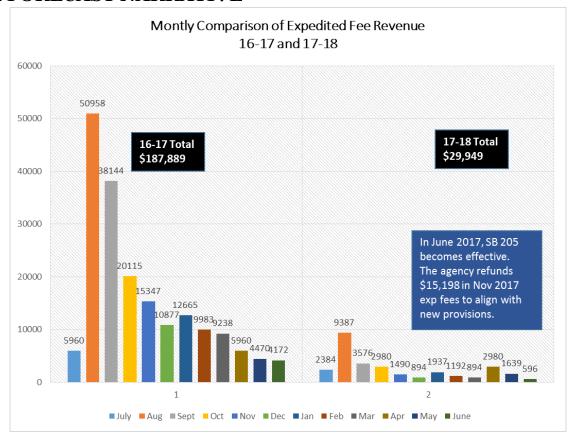
In 2017, TSPC experienced two statutory fee changes that may impact the overall revenue picture.

#### SB 205/Expedited Service Fee:

The 2017 Legislature passed SB 205 that allows school districts to employ educators with pending applications for 90 days without a license and limited expedited process to substitute licenses. (The ability to offer expedited service to all licenses was restored in the 2018 session. The agency, however, has seen only a small bump in expedited requests based on this change.)

In addition, the agency is now processing licenses within eight weeks or less. This reduction in processing time has also resulted in fewer expedited processing requests.

As illustrated in the table, the SB 205 provisions and the reduction of licensure backlog has resulted in an annual loss of over \$160,000 in expedited fee revenue. The 19-21 ARB budget assumes that the lower demand for expedited process will continue and contains only \$23,000 annual revenue from this area.



# National Board Certified Teachers - Free Renewals:

The 2017 Legislature passed HB 2763 that allows teachers holding a National Board Certification to renew their license without charge. During the 17-19 biennium, the agency will probably renew 100 or fewer licenses without charging a renewal fee. As the population of NBCT teachers increases, this new law will have a more significant impact on renewal revenue.

# **Agency licensure structure**

In 2016, TSPC redesigned the teaching licensing structure, in accordance with HB 2411 (2015). As part of this redesign, many teaching license holders will move from a three-year to a five-year license. The initial impact of the conversion will begin in January 2019, and continue into the 19-21 biennium. The exact impact of this conversion on revenue is difficult to ascertain. The current fee revenue estimate utilized in development of the 19-21 ARB does not include consideration of this possible impact. Starting in January 2019, the agency will begin monitoring the implications of this change and determine if any action is required. Any significant decrease in revenues due to this conversion in the 19-21 biennium will likely require the agency to implement interim cost reduction measures or request consideration of revenue generating opportunities or other support from the legislature.

Teacher Standards & Practices Comm

Agency Number: 58400
2019-21 Biennium

Cross Reference Number: 58400-000-00-00000

Source	2015-17 Actuals	2017-19 Leg Adopted Budget	2017-19 Leg Approved Budget	2019-21 Agency Request Budget	2019-21 Governor's Budget	2019-21 Leg. Adopted Audit
Other Funds						
Business Lic and Fees	6,070,432	7,218,016	7,218,016	6,297,550	6,297,550	-
Admin and Service Charges	1,168,471	-	-	674,712	674,712	-
Interest Income	7	1,000	1,000	36,000	36,000	-
Other Revenues	331	-	6,539	-	-	-
Transfer In - Intrafund	200,000	-	-	-	-	-
Transfer from General Fund	200,000	1,700,000	1,700,000	-	-	-
Transfer Out - Intrafund	(200,000)	-	-	-	-	-
Total Other Funds	\$7,439,241	\$8,919,016	\$8,925,555	\$7,008,262	\$7,008,262	-

\_\_\_\_Agency Request
2019-21 Biennium
2019-21 Governor's Budget
Teacher Standards and Practices Commission
Budget Page 47

\_\_\_X\_\_ Governor's Budget Page \_\_\_\_47\_\_\_ Legislatively Adopted
Detail of LF, OF, and FF Revenues - BPR012

Teacher Standards & Practices Comm

Agency Number: 58400
2019-21 Biennium

Cross Reference Number: 58400-001-00-00000

Source	2015-17 Actuals	2017-19 Leg Adopted Budget	2017-19 Leg Approved Budget	2019-21 Agency Request Budget	2019-21 Governor's Budget	2019-21 Leg. Adopted Audit
Other Funds	•	•	-			
Business Lic and Fees	6,070,432	7,218,016	7,218,016	6,297,550	6,297,550	-
Admin and Service Charges	1,168,471	-	-	674,712	674,712	-
Other Revenues	331	-	-	-	-	-
Total Other Funds	\$7,239,234	\$7,218,016	\$7,218,016	\$6,972,262	\$6,972,262	-

\_\_\_X\_\_ Governor's
Budget Page \_\_\_48\_\_

Teacher Standards & Practices Comm

Agency Number: 58400
2019-21 Biennium

Cross Reference Number: 58400-002-00-00000

Source	2015-17 Actuals	2017-19 Leg Adopted Budget	2017-19 Leg Approved Budget	2019-21 Agency Request Budget	2019-21 Governor's Budget	2019-21 Leg. Adopted Audit
Other Funds			•			
Interest Income	7	1,000	1,000	36,000	36,000	-
Other Revenues	-	-	6,539	-	-	-
Transfer In - Intrafund	200,000	-	-	-	-	-
Transfer from General Fund	200,000	1,700,000	1,700,000	-	-	-
Transfer Out - Intrafund	(200,000)	-	-	-	-	-
Total Other Funds	\$200,007	\$1,701,000	\$1,707,539	\$36,000	\$36,000	-

\_\_\_\_Agency Request

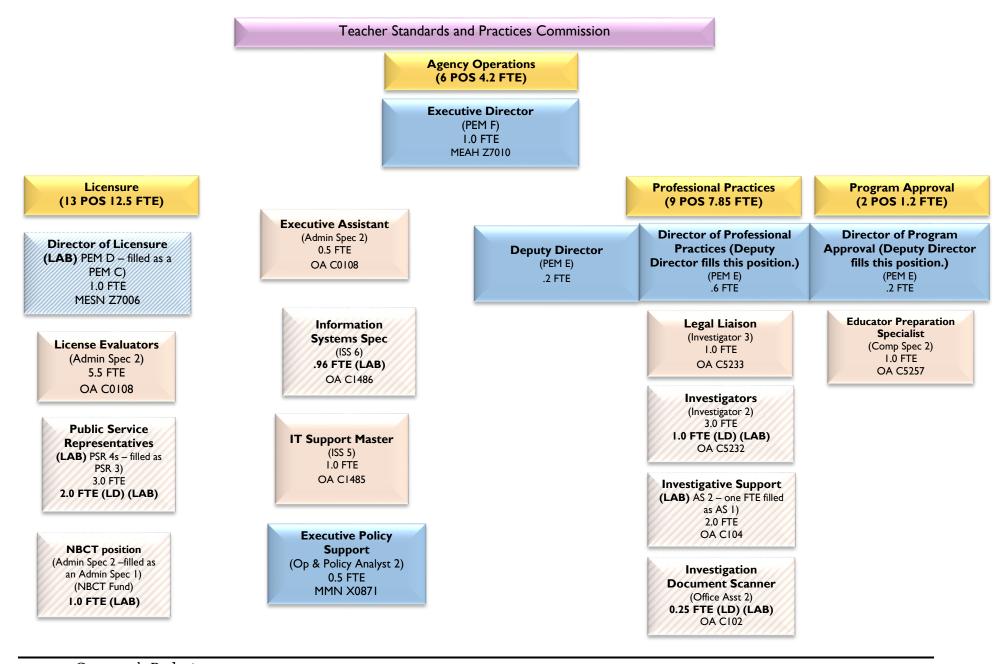
2019-21 Biennium
2019-21 Governor's Budget
Teacher Standards and Practices Commission
Budget Page 49

\_\_\_X\_\_ Governor's
Budget Page \_\_\_\_49\_\_\_

Legislatively Adopted
Detail of LF, OF, and FF Revenues - BPR012

		ORBITS		2017-19			2019-21	
Source	Fund	Revenue Acct	2015-2017 Actual	Legislatively Adopted	2017-19 Estimated	Agency Request	Governor's	Legislatively Adopted
Beginning Balance			1,082,795	1,498,000		3,577,894	3,577,894	
General Fund Appropriation:			200,000	1,700,000				
Business Lic and Fees			6,070,432	7,218,016		6,297,550	6,297,550	
Admin and Service Charges:			1,168,471			674,712	674,712	
Interest Income:			7	1,000		36,000	36,000	
Other Funds Ltd.			331	6,539				
Subtotal:			7,639,241			7,008,262	7,008,262	
Transfer In			400,000	1,700,000				
Transfer Out			(200,000)					
Available Revenue			\$8,722,036	\$12,123,555		\$10,586,156	\$10,586,156	

# 2017-2019 LAB Organizational Chart



#### 2019-21 GB Organizational Chart Teacher Standards and Practices Commission **Agency Operations** (5 POS 3.2 FTE) **Executive Director** (PEM F) 1.0 FTÉ **Professional Practices** Program Approval Licensure (7 POS 6.8 FTE) (2 POS 2 FTE) (11 POS 10.5 FTE) **Director of Prof Practices Deputy Director Executive Assistant Director of Program** (PEM D) (PEM D) **Director of Licensure Approval** (Admin Spec 2) .2 FTE .8 FTE (PEM D) 0.5 FTE (PEM D) Reclassed from PEM E to Reclassed from PEM E to 1.0 FTÉ 1.0 FTE PEM D (GB) PEM D (GB) (New Position/GB) Information Systems **License Evaluators** Legal Liaison **Specialist** (Admin Spec 2) (Investigator 3) **Educator Preparation** (ISS 6) 1.0 FTE 5.5 FTE Specialist I.0 FTE (Comp Spec 2) I.O FTE **Investigators Executive Policy** (Investigator 2) **Public Service** Support 3.0 FTE Representatives (Op & Policy Analyst 2) (PSR 4s) 0.5 FTE 3.0 FTE **Investigative Support** IT Support Master (Admin Spec 2) (ISS 5) 2.0 FTE 1.0 FTE

OA C1485

Position eliminated in GB

**NBCT Position** 

(Admin Spec 2) (NBCT fund) I.0 FTE

#### A. Program Executive Summary

The Teacher Standards and Practices Commission (Commission) establishes, upholds and enforces professional standards of excellence for over 60,000 licensed Oregon educators.

#### **Core Functions:**

The Commission establishes rules for educator licensing; issues licenses, registrations and certificates to teachers, administrators, school counselors, school social worker, school psychologists, school nurses and other school professionals; provides state approval to Oregon's 16 educator preparation programs; and is responsible for investigating complaints of educator ethical violations. The purpose of the Commission is to help assure that Oregon public school students are taught by high quality, competent and ethical professional educators.

Requested Funding Level: \$7,316,943 OF (General Program) and \$1,624,742 (National Board Certification Fund)

#### **Expected Performance if Funding Level Approved:**

Approving the agency at the requested funding level will assist the agency to:

- Reach and maintain customer service KPMs;
- Process applications in a timely manner;
- Provide timely reimbursements to NBCT teachers;
- Process professional practices cases in a timely manner;
- Strengthen ethical and professional practices standards and misconduct reporting requirements;
- Conduct outreach to school districts, ESDs, and preparation programs on professional practices standards, with the goal of reducing the incidences of educator misconduct;
- Ensure continuous improvement and oversight of the educator preparation programs; and
- Pursue policy initiatives to support programs and eliminate barriers to licensure to ensure a well-trained, representative, and classroom-ready educator workforce for Oregon's students.

# Partners necessary for the success of the program include:

- Deans of Colleges of Education (16 public and private institutions);
- Oregon Department of Education;
- Chief Education Office;
- Government to Government;
- Higher Education Coordinating Commission;
- Early Childhood Education;

- National Board Certified Teachers;
- Stakeholders and education associations; and
- School Districts, Charter Schools and Education Service Districts.

Funding Stream: Other Funds: Licensure Application Fees and National Board Certification Fund

<u>Dedicated Source:</u> The General Program (Licensure, Professional Practices, Program Approval and Agency Operations) is supported through dedicated educator licensure and fingerprint fees. Nature of Dedicated Source: Statutory: (See, ORS 342.430 and 342.127.)

**<u>Primary Program Contact:</u>** Dr. Anthony Rosilez, Executive Director (for all program areas)

#### B. Long-term Focus Areas: 10-Year Outcome:

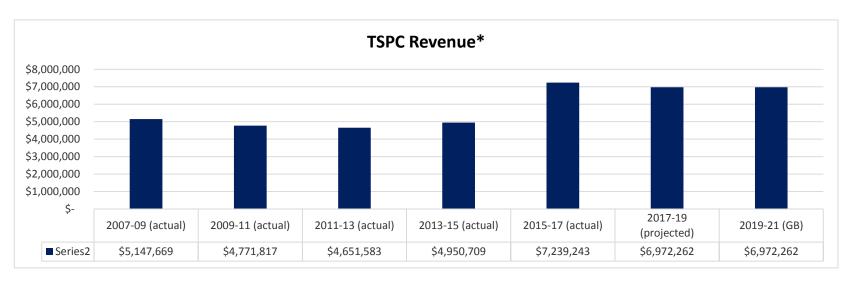
Education Outcome: Oregonians are prepared for lifelong learning, rewarding work, and engaged citizenship.

INDICATOR 2: Ready to apply math and reading skills: Properly licensed and well-prepared educators (teachers, administrators, educational leaders and other licensed personnel) are essential to the achievement of all students developing fluency in reading and understanding, and having a solid foundation in numeracy. The Commission does not have any current data regarding the impact of the educator's preparation on student achievement, however, we do know that underprepared educators have a significant impact on student achievement. More of this information will be available upon full completion of the longitudinal data system currently being developed by the Oregon Department of Education and the Chief Education Office.

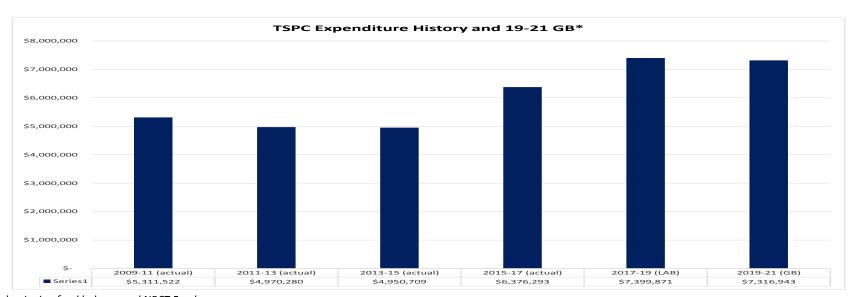
**INDICATOR 3:** On track to earn a diploma: A safe environment in which to learn (educator professional conduct), a strong emphasis on equitable opportunities to learn, in addition to well-prepared and effective educators will contribute to less chronic sixth grade absenteeism. Well-prepared and properly licensed educators with sound equity preparation are key to the program standards the Commission oversees in educator preparation programs. These key standards will ensure that well-prepared educators will assist students to stay on track to earn the diploma in grade twelve.

**INDICATOR 4**: Ready for college and career training: Well-prepared, effective, and properly licensed educators will provide opportunities to achieve the Oregon diploma, to deliver college-level credit while in high school, and to engage in high quality career and technical education opportunities. Better prepared students should significantly increase college enrollment as well as enrollment in career trade programs.

## C. Graphical representations



<sup>\*</sup>Excludes beginning fund balance, federal funds and NBCT Fund.



<sup>\*</sup>Excludes beginning fund balance and NBCT Fund.

**D.** <u>Program Overview:</u> The TSPC General Program is responsible for the core functions of the agency. The purpose of the program is to assure competent 2019-21 Governor's Budget
Teacher Standards and Practices Commission

**Budget Page 55** 

and ethical teachers are providing instruction to Oregon's public school students. The agency accomplishes its mission through four service areas: Licensure, State Approval of Educator Preparation Programs, Professional Practices and Agency Operations.

#### E. <u>Program Description</u>:

The agency serves its mission and clients through the following sections: General Program (Licensure, Professional Practices, Program Approval and Agency Operations) and Teacher Education Program Accreditation (National Board Certification Fund.

# General Program – Licensure, Professional Practices, Program Approval and Agency Operations

#### Licensure

<u>Purpose</u>: To assure educators meet the minimum competencies, knowledge and skills to teach and administer in the public schools of this state. The agency achieves this purpose by setting the standards for licensure as authorized by ORS Chapter 342 and OAR Chapter 584 and by assuring those standards are met through evaluation of licensure applications.

#### **Program Authorization:**

ORS Chapter 342 and OAR Chapter 584 require the Commission **to license** all public school educators:

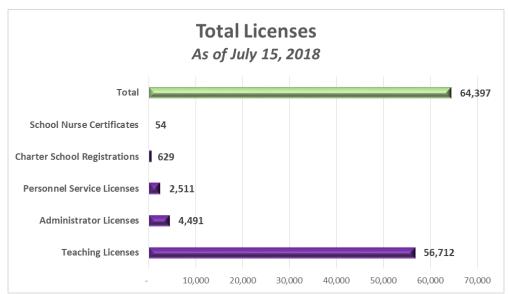
- Who are employees in public schools or education service districts;
- Who have direct responsibility for instruction, coordination of educational programs or supervision or evaluation of teachers; and
- Who are compensated for their services from public funds.

ORS Chapter 342 also requires the Commission **to register** all public charter school educators who are not already licensed by TSPC and **to certify** school nurses who coordinate school nursing programs.

## **Delivery of Program:**

Delivered by 11.5 FTE:

- 1 FTE Director of Licensure
- 5.5 FTE License application evaluators; and



• 5 FTE – Public service representatives. (1 position is currently vacant.) Governor's Budget will reduce this to 3 FTE.

The licensure application and renewal process generally includes:

- Providing evidence of program completion (formal preparation as an educator);
- Fingerprinting and Criminal background checks (This service is performed by the professional practices section.); and
- Monitoring of professional development for renewal of licenses.

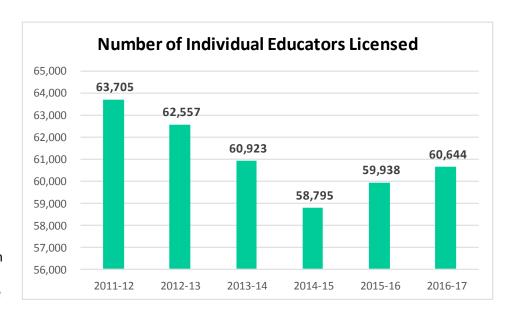
The agency currently has **64,397** active licenses, registrations and certificates. Licenses are renewed every three to five years, depending on the type of licensure.

#### **Clients served:**

- Oregon public school students;
- Licensed educators;
- Oregon public school districts, education service districts, public schools and public charter schools;
  - Oregon educator preparation providers; and
- Other entities who require TSPC licensure, such as private schools or early childhood providers.

At present, **60,644** educators are licensed through TSPC. (*This number differs from the total number of licenses because some educators hold more than one license.*)

According to data collected by the Oregon Department of Education, approximately half of the 60,644 licensed educators are working in Oregon public schools. The remainder are working in Oregon private schools, employed as educators in other states, working in higher education, or are licensed, but not employed in the education field.



#### **Major Costs Drivers:**

Major cost drivers for licensure include the processing costs associated with issuing licenses, registrations and certificates. Prior to 2016, the lack of adequate technology (online applications, payments and adequate image capacity) affected costs. The agency's partnership with NIC USA to develop an online application system has helped decrease some processing costs. The agency has eliminated paper applications, no longer takes in and processes application fees directly (checks and credit cards), and handles 30% fewer documents than before. The agency is currently working with the system developers and the

Office of the State Chief Information Officer (OSCIO) to ensure that the final implementation of the application system provides additional efficiencies, resulting in cost savings. The full implementation of the application processing system is scheduled for January 2019.

Services to districts are another major cost driver. Evaluators spend a portion of each day responding to district questions and issues. The agency does not receive any funding from districts for this service. These district services must be supported through educator application fees.

## **Licensure: Sources of Funding**

• Other Funds: Licensure Application and Fingerprinting Fees

# **Licensure: Program Performance**

**Number of People Served/Items Produced:** In 2017-18, the agency issued 22,706 licenses, registrations and certificates.

Costs per unit: Fees for application processing are:

- \$140 for new license, registration and certification applications;
  - \$190 for out-of-state evaluation;
  - \$140 for renewals;
  - \$55 for fingerprinting;
  - \$149 for expedited service;
  - \$40 per month (\$200 max) for late fees; and
  - \$200 reinstatement fee.

The applicants for licensure, registrations and certificates pay for all fees, except the expedited service fee, which is paid by the employing district.

**Quality/Timeliness:** The agency measure quality and timeliness in the licensure area through:

- Application processing time;
- Phone call answer rate; and
- Email response time.

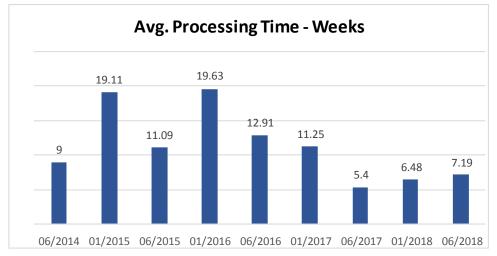


#### **Application Processing Time**

In the 2015-17 biennium, the agency received 2 LD public service representatives to assist the agency to reduce application processing times and improve customer service.

With added staffing and the implementation of the first phase of the online application system in 2015-17, the agency was able to reduce the application processing backlog. At present, applications are processed within 8 weeks or less, with either a license issued or a request for additional information. In addition, because of the online application system, the agency has greater ability to monitor application process time and improve work processes based on that data.

With these added management capabilities, the agency has nearly reached equilibrium with the applications received and the licenses issued each year. The number of applications received will always exceed the number of licenses issued because some applicants never complete their application or are unable to meet licensure requirements.




#### Phone Call Answer Rate:

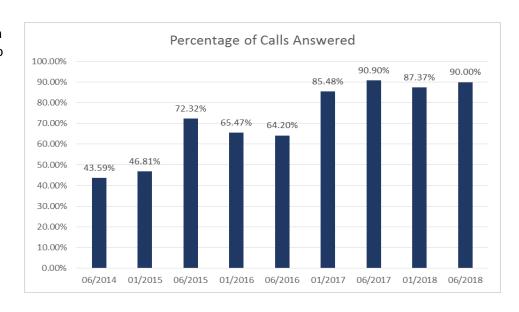
In 2014, the agency had 2 public service representatives who were responsible for answering phone calls, responding to emails, and opening mail. This level of staffing resulted in only a 44% answer rate for phone calls.

In 2015/2016, the agency added 3 public service representatives. This additional staff permitted the agency to improve the phone response rate, even though it was experiencing increased phone volume due to implementation of the online application and teaching license redesign. Both of these initiatives began in January 2016.

As refinements have been made to teaching license redesign and familiarity with the online application grows, the agency is receiving fewer phone calls.

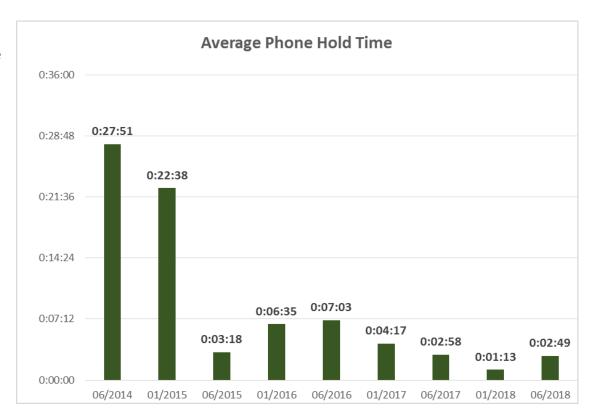
At present the agency has 5 people available to answer phones and perform the other duties, with an average phone response rate of 90 percent. Due to projected fee revenues, the Governor's Budget will reduce the number of public service representatives to 3 people – the CSL prior to the addition of the 2 LD positions for the 2017-2019 biennium. This may have an impact on phone response rate, which may be offset by fewer calls.





# **Phone Hold Times:**

Over the past four years, the agency has greatly improved the length of time a customer waits on hold to speak to a TSPC representative. In June 2014, a customer waited an *average* of nearly 30 minutes on hold. With the addition of three public service representatives, the agency is able to consistently keep the average hold times to four minutes or less.

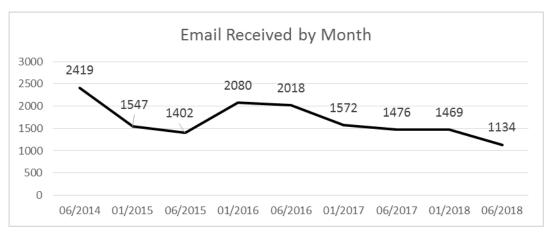


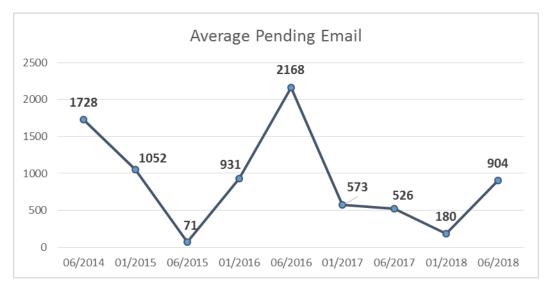
#### **Email Communications:**

Incoming and pending email is highly dependent on the level of front office staffing. When the agency had two public service representatives, the pending email was high, as was the number of emails received, because clients resend emails when they do not receive a timely response. Moreover, the number of incoming emails is affected by the application backlog, as clients send emails requesting the status of their application.

As a specific example, when a PSR left the agency in April 2018, the average pending email immediately rose to over 900 because the remaining PSRs focused on providing a high level of telephone service. (See "Average Pending Email" graph.) This position was not filled upon the employee's departure as a cost saving measure. This limited duration position ends June 2019.

As illustrated in the "Emails Received by Month" graph, since June 2016, efficiencies created by teaching license redesign and the online application system have contributed to a decrease in emails, from emails of over 2,000 per month to approximately 1,400 now.





#### Comparison of 2017-19 LAB and 2019-21 ARB Budget (Licensure)

	2017-19 LAB for Licensure	2019-21 GB for Licensure
Director of Licensure	1 FTE PEM D	1 FTE PEM D
Evaluator Staff	5.5 FTE Admin Spec 2	5.5 Admin Spec 2
Public Service Representatives	5 FTE PSR 4s (Includes 2 LD	3 PRS 4s
	positions)	
Total FTE	11.5 FTE	9.5 FTE

Changes from CSL: The agency is nearing the end of the implementation of the teaching license redesign and online application.\* As such, the agency is receiving fewer customer calls and emails. Due to this lower volume, the agency believes that customer service can be maintained with 4 public service representative positions, rather than the 5 positions provided in the 2017-19 LAB budget. However, anticipated reduced fee revenues in the 2019-2021 biennium, may only support the 3 public service representatives currently within the CSL.

# **Professional Practices**

**Purpose:** To protect students, maintain and enforce professional standards and assure proper assignment of licensed educators.

The purpose of the program is achieved by:

- Investigating all complaints or information received regarding possible licensed educator misconduct from:
  - Members of the public or educators (patron complaints);
  - School districts (Superintendents or chief charter school administrators who discover ethical, criminal, or professional misconduct by licensed educators are required to report the misconduct to TSPC.);
  - o Cross-reporting from the Department of Human Resources; and
  - o Public information (news reports, etc.).
- Prioritizing investigations for the most serious allegations of misconduct which include: sexual misconduct, boundary violations, misuse of social media, assault, anger management and on-duty chemical dependency issues;
- Posting Oregon educators' violations and sanctions on the TSPC website; and
- Posting Oregon educators' violations and sanctions on the national educator clearinghouse to make other states aware of educators' misconduct.

<sup>\*</sup>Though the online application has been implemented, the integration of the online application to the TSPC license evaluation and processing system is not completed. The agency is expecting the system developers will complete this work by March 2019.

#### **Program Authorization:**

<u>Educator Discipline</u> **ORS 342.175(1)** The Teacher Standards and Practices Commission may suspend or revoke the license or registration of a teacher or administrator, discipline a teacher or administrator, or suspend or revoke the right of any person to apply for a license or registration.

<u>School District Sanctions</u> **ORS 342.173** Any school district or education service district that employs any person not properly licensed or registered by the Teacher Standards and Practices Commission, or licensed by the commission but not assigned in accordance with rules of the commission, shall be subject to sanctions imposed by the commission.

#### **Delivery of Program:**

Delivered by 7.85 FTE:

- .6 FTE Director of Professional Practices (TSPC Deputy Director serves in this position.)
- 1.0 FTE Legal Liaison;
- 4.0 FTE Investigators;
- 2.0 FTE Investigative Support;
- .25 FTE Investigation Document Scanner.
- The agency's Assistant Attorney General also provides services to the professional practices area.

The professional practices area is responsible for investigation reports on possible educator misconduct, as well as conducting criminal and character background checks on all applications for licensure. The investigation reports are considered for action by the Commission in executive session. After reviewing the reports, the Commission may take the following actions on the case:

- Dismissal/No further action;
- Private reproval with a monitoring period;
- Public reprimand;
- Probation;
- Suspension or revocation of the educator's license(s); or
- Suspension or revocation of educator's right to apply for licensure.

In 2017, the Commission deliberated on 254 cases of alleged educator misconduct.

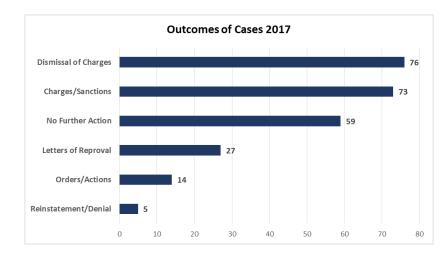
Of these reports, 134 were dismissed or had no further action. The remainder resulted in action. Please refer to the "Outcomes of Cases 2017" graph for more

**New Cases and Investigations Completed** 252257 250 200 150 100 2009 2008 2010 2011 2012 2013 2014 2015 2016 ■ New Cases ■ Investigations

information.

#### **Clients served:**

- Oregon public school students;
- Licensed educators;
- Oregon public school districts, education service districts, public schools and public charter schools;
- Oregon educator preparation providers;
- Other entities who require TSPC licensure, such as private schools or early childhood providers; and
- Other states' licensing agencies.



## Major Costs Drivers/Costs Per Service Unit:

Major cost drivers for the program are the number of complex cases that must

receive significant investigation time and effort, and the number of charged educators requesting a hearing. Attorney general costs have increased from \$387,014 (2013-2015 biennium) to \$556,400 (projected 17-19 biennium). This increase is due to hourly fee increases and a number of hearings that have required expert witnesses and other unusual costs. The agency is attempting to reduce costs through alternative dispute resolution processes for contested cases such as stipulations or settlement agreements. The agency dedicates 1 FTE Investigator 3 position to these cost saving efforts.

# **Sources of Funding**

- Other Funds: Licensure Application and Fingerprinting Fees
- The professional practices area does not impose investigation fees or recoup any costs associated with attorney and/or hearing expenses. The agency does charge fees for fingerprinting, but these fees are passed through to the Oregon State Police department. The costs of other aspects of the background clearance are included in the \$140 application processing fee.

# **Professional Practices: Program Performance**

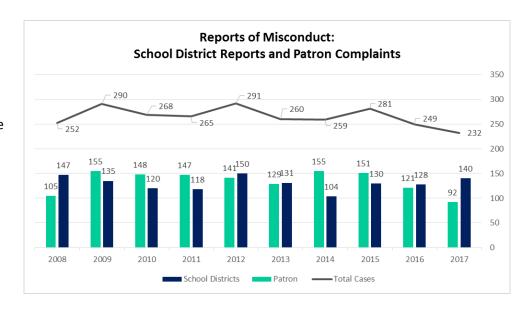
**Number of People Served/Items Produced:** In 2017, the agency received 232 new cases and completed 254 investigations. The number of cases incoming to the agency is a little below the 10-year average. For the second year in a row, the agency has completed more investigations than new cases received. This effort has resulted in a reduction in the backlog of cases. As of June 2018, the agency had 219 pending cases.

# **Quality/Timeliness of services:**

## **Length of Investigations:**

The agency measures the quality and timeliness of services based on the average time to complete investigations. Cases are prioritized based on severity of allegations.

In 2017, the average time to complete investigations: **8.3 months** (from date of complaint to completion of investigation). This a reduction from the average length of investigations in 2015-16 of **12 months.** 



## Number of New Cases:

The agency aims to reduce the number of new cases by improving training for educators and school districts on the ethical and professional standards. At the same time, the agency continues to encourage school districts and patrons to report misconduct in order to assure the safety of our preK-12 students.

In 2017, the agency received 232 reports of misconduct. Patrons (members of the public, educators, internal reports etc.) submitted 92 reports, with the remaining 140 coming from school districts.

In addition, in 2017, state legislators passed HB3351 which granted TSPC the authority to delay investigation of complaints received from patrons (i.e. the public) which did not first go through a school district complaint process. As this legislation took effect in January 2018, it is still too early to know how much impact this legislation will have upon the TSPC investigation case load.

## Comparison of 2017-19 LAB and 2019-21 ARB Budget (Professional Practices)

	2017-19 LAB for Professional	2019-21 GB for Professional Practices
	Practices	
<b>Director of Professional Practices</b>	.6 FTE PEM E	.8 FTE PEM D (reclassed from a PEM E to a PEM D in POP
(Performed by Dep. Director)		101)
Legal Liaison	1.0 FTE Investigator 3	1.0 FTE Investigator 3
Investigators	4.0 FTE Investigator 2 (1.0 FTE is LD	3.0 FTE
	position.)	
Investigative Support	2.0 FTE Admin Spec 2	2.0 FTE Admin Spec 2
Document Scanner	.25 FTE Office Assistant 2	Not included in ARB
FTE Total	7.85 FTE	6.8 FTE

Changes from CSL: The continuation of the LD Investigator position would have contributed to the agency meeting its key performance measures. However, anticipated fee revenues for the 2019-2021 biennium are not anticipated to support this position. The additional investigator would have allowed the agency to continue to process more cases than reports received, eliminate the caseload backlog, and conduct investigations in a timely manner. The agency is not requesting the document scanner in the ARB budget. The scanning of paper investigation documents is 70 % completed, with the remainder to be accomplished by the current support staff. The agency is also requesting the Director of Professional Practices be reclassed from a PEM E to and PEM D. The agency is seeking to restructure the management positions to allow for a Director of Program Approval. Please refer to Policy Package 101 for more information.

# **Program Approval**

<u>Purpose:</u> To ensure that programs and providers are preparing educators to meet the needs of Oregon's students, school districts, and the public.

The purpose of the program is achieved by:

- Conducting on-site reviews within two years for newly approved providers and programs;
- Conducting review of licensure and endorsement programs every seven years;
- Providing state approval to educator preparation providers every seven years;
- Assuring that educator preparation providers are nationally accredited by July 1, 2025;
- Assuring that educator preparation providers meet any newly adopted state standards, such as Dyslexia Instruction Standards (2015).
- Participating in CAEP national accreditation visits;

2019-21 Governor's Budget Teacher Standards and Practices Commission Budget Page 67

- Reviewing additions, modifications and eliminations to an established program;
- Monitoring the closing of a program;
- Monitoring programs and providers to ensure equity and to eliminate barriers to licensure, especially for under-represented communities;
- Reviewing annual reports and squiring the proposals for new educator programs through the Commission approval process;
- Ensuring new educators are well-trained and understand the ethical and professional standards of the education profession;
- Implementing equitable and effective licensure and endorsement examinations;
- Aligning state standards for content areas (math, language arts, chemistry, special education, etc.) with national standards and Oregon Department of Education's curriculum standards;
- Providing training and assistance to implement the teacher preparation performance assessment (edTPA); and
- Fulfilling Oregon's federal higher education act (HEA) Title II reporting requirements.

#### **Program Authorization:**

**ORS 342.147(1)** The Teacher Standards and Practices Commission shall establish by rule standards for approval of educator preparation providers and educator preparation programs.

# **Delivery of Program:**

Delivered by 1.2 FTE:

- .2 FTE Director of Program Approval (TSPC Deputy Director serves in this position.)
- 1.0 FTE Liaison to Higher Education

## **Clients served:**

- Oregon educator preparation providers:
  - o Private universities and colleges; and
  - $\ \, \circ \ \, \text{Public universities and colleges}.$

TSPC has 16 approved educator preparation providers. This is a decrease from 2015-17 when Oregon had 19 providers.

Oregon Educator Preparation Programs					
Concordia University (Oregon)	Northwest Christian University				
Concordia University/COSA (Chicago)	Oregon State University				
Corban University	Pacific University				
Eastern Oregon University	Portland State University				
George Fox University	Southern Oregon University				

Lewis & Clark College	University of Oregon
Linfield College	University of Portland
Western Oregon_University	Warner Pacific College

#### **Major Costs Drivers:**

The agency's responsibilities related to program approval have increased significantly in the past several years:

- In 2012, the Commission revised the standards for educator preparation provider review in 2012. These new review standards require preparation programs to provide evidence that they are engaged in continuous improvement of their programs and to demonstrate that their graduates are making a positive impact on student achievement once they have been employed by Oregon public schools. This type of review requires a deeper level of scrutiny into preparation programs as well as the management and training of additional volunteer review teams.
- In 2015, the Commission began implementing a new statewide assessment (edTPA) for new teacher candidates. The full implementation will be completed in September 2018.
- In 2015 (revised in 2017 and 2018), the Oregon Legislatively Assembly adopted a requirement of all educator preparation providers to be nationally accredited by July 1, 2025. The agency has been assisting colleges and universities to meet this requirement. This assistance has created a substantial increase in workload for the Program Approval staff.

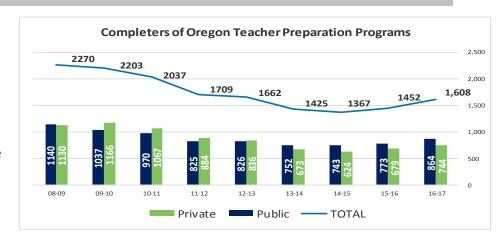
## **Sources of Funding**

- Other Funds: Licensure Application and Fingerprinting Fees
- The agency does not have authority to charge fees to educator preparation providers. The work of this unit is supported though licensure fees.

# State Approval of Programs: Program Performance

**Number of People Served:** The Commission provide state approval to 16 colleges, universities and other educational entities.

In 2016-17, the Oregon educator preparation providers recommended 1,608 new teachers for licensure, with 864 completing programs at public colleges and universities and 744 from private colleges and universities. The 1,608 number of completers is an increase from the two previous years.



**Quality of services/Timeliness:** The agency must approve educator providers

every seven years and review institutional reports annually.

**Cost per service unit:** The agency does not charge the institutions for the state approval process. The agency relies on volunteers and staff time to fulfill its state oversight responsibilities.

# Comparison of 2017-19 LAB and 2019-21 ARB Budget (Program Approval)

	2017-19 LAB for Program Approval	2019-21 GB for Program Approval
Director of Program Approval .2 FTE PEM E (Performed by Dep. Dir.)		1.0 FTE PEM D (Policy Package 101)
Liaison to Higher Education 1.0 FTE Compliance Specialist		1.0 FTE Compliance Specialist
FTE Total	1.2 FTE	2.0 FTE

**Changes from CSL:** The agency is requesting a PEM D position to serve as the Director of Program Approval in Policy Option Package 101. The responsibilities to provide guidance and oversight in the area of program approval is currently shared between the Executive Director and Deputy Director. Please refer to Policy Option Package 101 for more information.

## **Agency Operations**

**Purpose:** To provide executive leadership for the agency and the Commission and to support the initiatives of the Chief Education Office of the Governor.

The purpose of the program is achieved by:

- Facilitating governmental and external communications;
- Supporting statewide efforts to improve education outcomes;
- Coordinating the work of the Commission;
- Serves as a standing director of the Oregon Educator Advancement Council;
- Managing website design, technology and data systems;
- Managing agency budgeting process, legal issues, and human resources; and
- Directing policy development and legislative activities.

2019-21 Governor's Budget Teacher Standards and Practices Commission Budget Page 70

## **Program Authorization:**

ORS 342.410 Executive director; employees. The Teacher Standards and Practices Commission shall appoint a qualified person as executive director and may, subject to the State Personnel Relations Law, employ persons to provide such service as the commission shall require. The executive director shall coordinate with the Chief Education Officer as provided by section 2, chapter 519, Oregon Laws 2011.

# **Delivery of Program:**

Delivered by 4.2 FTE:

- 1.0 FTE Executive Director
- .2 FTE Deputy Director
- .5 FTE Executive Assistant
- 1.0 FTE Information Systems Specialist 6
- 1.0 FTE Information Systems Specialist 5
- .5 FTE Executive Policy Support

## **Clients served:**

- Oregon public school students;
- Licensed educators;
- Oregon public school districts, education service districts, public schools and public charter schools;
- Oregon educator preparation providers;
- Other entities who require TSPC licensure, such as private schools or early childhood providers; and
- Other states' licensing agencies.

# **Major Costs Drivers:**

**Technology:** In 2016, the agency implement an online application, as the first phase of a new application processing system. In the first phase, the online application is still connected to the agency's legacy licensure function developed using Microsoft Access 2004. The second phase of the implementation was originally scheduled for spring 2016. The system's development was delayed due to other state agency projects given a higher priority, and a discovery that use of another state's already developed licensure application system would not suffice for Oregon's needs. This delay has resulted in the agency working through two application systems over the past two years, which has added workload and deferred cost savings efficiencies. At this time, the agency anticipates the new online system to be fully implemented by January 2019. At that time, the agency will phase out the legacy system and should realize costs savings and productivity gains.

# **Sources of Funding**

• Other Funds: Licensure Application and Fingerprinting Fees

## **Agency Operations: Program Performance**

**Number of People Served/Items Produced:** The agency operation section serves 16 educator preparation providers, 198 school districts, over 60,000 licensed educators and members of the public.

**Quality/Timeliness of services:** The agency operation section promptly responds to public and stakeholder inquiries. It utilizes a Rules Advisory Committee for all rule changes. It is in the process of re-designing the website to provide more accessible and timely information.

## Comparison of 2017-19 LAB and 2019-21 ARB Budget (Agency Operations)

	2017-19 LAB for Agency Operations	2019-21 ARB for Agency Operations
<b>Executive Director</b>	1.0 FTE PEM F	1.0 FTE PEM F
Deputy Director	.2 FTE PEM E	.2 FTE PEM D (reclassed from a PEM E
		to a PEM D in POP 101)
Executive Assistant	0.5 FTE Admin Spec 2	0.5 FTE Admin Spec 2
Information Systems Specialist	1.0 FTE ISS 6	1.0 FTE ISS 6
IT Support Master	1.0 FTE ISS 5	Eliminated in in POP 101
Executive Policy Support	0.5 FTE Op and Policy Analyst 2	0.5 FTE Op and Policy Analyst 2
FTE Total	4.2 FTE	3.2 FTE

**Changes from CSL:** The agency is requesting the Deputy Director position be reclassed from a PEM E to PEM D and the ISS 5 position to be eliminated. The current duties of the ISS 5 will be greatly reduced when the agency implements the final phase of the application processing system. The remainder of the duties will be assumed by the ISS 6 position. This restructuring of the agency operation section will assist the agency to provide capacity to the Program Approval area, by offsetting the costs associated with adding a full-time Director of Program Approval. Please refer to Policy Option Package 101 for more information.

# Teacher Education Program Accreditation – National Board Certification Teacher Fund

Purpose: To encourage at least 10% of Oregon licensed to achieve national certification.

The purpose of the program is achieved by:

- Reimbursement to teachers for the direct costs of seeking and obtaining national certification, including reimbursement for component and cohort expenses;
- Establishing rules to govern the distribution of the reimbursements;
- Promoting the benefits of national certification to Oregon educators and school districts;
- Tracking data of the numbers and effects of national board certification funding; and
- Providing staffing to assist educators with the reimbursement process.

<u>Program Authorization</u>: **342.122(5)** The Teacher Standards and Practices Commission may disburse moneys from the National Board Certification Fund to applicants for assistance with the direct costs of seeking and obtaining national board certification, including reimbursement for the costs of each of the components necessary for certification and reimbursement for costs related to participating in a cohort for certification.

## **Delivery of Program:**

Delivered by 1.0 FTE:

• FTE – Administrative Specialist 2

# **Clients/Partners served:**

- Oregon public school students;
- Licensed educators:
- School districts;
- Providers of cohort programs; and
- National Board for Professional Teaching Standards.

# **Major Costs Drivers:**

The number of educators who decide to seek and obtain national board certification. The costs of the components and cohort programs. As provided in OAR 584-200-0110 Disbursements of the National Board Certification Fund, an educator may receive a maximum of \$2,600 for initial certification and \$1,450 for renewal certification.

2019-21 Governor's Budget Teacher Standards and Practices Commission Budget Page 73

## **Sources of Funding**

• Other Funds: National Board Certification Fund (The source was originally general fund, but was transferred to other funds as part of the budget process.)

# **NBCT Fund: Program Performance**

**Number of People Served/Items Produced:** The goal of the National Board Certification Fund is to have 10%, or 3,500, of Oregon teachers obtain national certification. (There are currently approximately 35,000 teachers teaching in Oregon public schools.)

**Quality/Timeliness of services:** The agency is processing reimbursement requests within a week. (The educator does not receive their reimbursement check for 6 to 8 weeks, because the check must be issued through the DAS system.)

# Comparison of 2017-19 LAB and 2019-21 ARB Budget - Teacher Education Accreditation Program (National Board Certification Fund)

	2017-19 LAB for Agency Operations	2019-21 ARB for Agency Operations
NBCT Administrative Assistant	1.0 FTE Admin Specialist 2	1.0 FTE Admin Specialist 2

Changes from CSL: None

## **ESSENTIAL PACKAGES NARRATIVE**

# **Essential Packages**

The Essential Packages represent changes made to the 2017-19 budget that estimate the cost to continue current legislatively approved programs into the 2019-21 biennium.

## Package 010 - Non-PICS Personal Services and Vacancy Factor

The goal of the non-PICS personal services and vacancy factor calculation is to project budget savings reasonably expected from staff turnover in the 2019-21 biennium. The factor is calculated based on the vacancy savings realized by the agency and offset by inflationary factors in the following personal services categories.

Ending Balance: (\$121,015)

# Package 022 - Phase-out Program and One-time Costs

The purpose of program phase-outs and one-time costs are to reduce the 2019-2021 base-budget by 2017-2019 one-time costs. The package phases out the 1.7 million general fund allocation to the National Board Certification Fund and makes other expenditure adjustments.

Ending Balance: \$236,273

# Package 031 - Standard Inflation and State Government Service Charge

This package applies standard inflation as follows:

- Standard Inflation 3.8%
- Professional Services 4.2%
- Rent 3.8% + additional exceptions
- Professional Services 3.8%
- Special Payments 3.8% + additional exceptions
- Attorney General Fees 20.14%

Ending Balance: (\$214,088)

## POLICY OPTION PACKAGE NARRATIVE

# Policy Option Package 101: Professional Practices and Program Approval Support

Amount Requested: (\$44,891) – This package results in a net decrease in expenditures from CSL

#### **Purpose:**

The package adds capacity to the program approval section. This additional staffing will allow the agency to assist colleges and universities to meet national standards in teacher preparation, support new CTE programs to assure an adequate supply of CTE teachers for school programs, provide more expertise in preparation program development and review, help eliminate barriers to licensure, strengthen ethical and professional standards, and support the Commission's, Governor's and legislative education initiatives. The new Director of Program Approval position will also add capacity to the professional practices area, as TSPC currently has only one position managing both areas. The proposed new structure will enable the Director of Professional Practices to consistently visit school districts, programs and ESDs to provide training on professional practices issues, with the goal of reducing the incidences of educator misconduct.

## **How Achieved:**

The addition of a full-time Director of Program Approval will allow the agency to:

- Conduct research on best practices on educator preparation standards;
- Develop policy to eliminate barriers to becoming a teacher, especially for under-represented communities;
- Assist preparation providers to meet national accreditation standards;
- Improve instruction on ethical and professional standards to help reduce the incidences of educator misconduct;
- Ensure rigorous review of programs to verify all programs are utilizing best practices and meeting state standards; and
- Provide support to the Commission's, Governor's and legislative policies related to educator preparation and professional development.

To offset the costs associated with this position, the package reduces the 2019-21 CSL budget, as follows:

- Re-classes the Deputy Director position from a PEM E to a PEM D. The Deputy Director will no longer manage the program approval area. The re-class reflects this realignment of responsibilities.
- Eliminates the ISS 5 position. When the new application processing system is fully implemented, the agency will no longer require a position to manage the legacy data system. The remainder of the ISS 5 position responsibilities will be assumed by the ISS 6 position.

## POLICY OPTION PACKAGE NARRATIVE

## **Staffing Impact:**

Policy Option Package 101	Total	Total S & S	Total Personnel	Position	FTE	Position #
New PEM D STEP 2 (Dir of Program Approval)	237,648	24,776	212,872	0000218	1	1
PEM E reclass to D (red lined)	(15,036)		(15,036)	0000905		
Eliminate ISS 5	(267,503)	(24,776)	(242,727)	0000141	(1)	(1)
POP cost	(44,891)	0	(44,891)		0	0

## **Quantifying Results:**

The agency will qualify results with the following measures:

- Consistent visits to school districts, education service districts and programs to review professional practices standards and best practices, with the goal of reducing the incidences of educator misconduct;
- Implementing new program standards to strengthen the ethical and professional instruction in educator preparation programs;
- Better alignment of state curriculum standards to educator preparation program standards;
- Alignment of the supply of CTE teachers with the demand for CTE teachers in school districts;
- Completion of redesign of administrator and personnel service program standards;
- · Progress on moving educator preparation programs to national accreditation; and
- Implementation of best practices related to educator professional development.

**Revenue Source:** Licensure and Fingerprint Fees

Teacher Standards & Practices Comm Pkg: 010 - Non-PICS Psnl Svc / Vacancy Factor Cross Reference Name: General Program Cross Reference Number: 58400-001-00-00-00000

Description	General Fund	Lottery Funds	Other Funds	Federal Funds	Nonlimited Other Funds	Nonlimited Federal Funds	All Funds
Description					T direct	, unde	
Personal Services							
Temporary Appointments	-	-	438	-	-	-	438
Overtime Payments	-	-	606	-	-	-	606
Public Employees' Retire Cont	-	-	103	-	-	-	103
Pension Obligation Bond	-	-	(3,168)	-	-	-	(3,168)
Social Security Taxes	-	-	. 80	-	-	-	80
Mass Transit Tax	-	-	(200)	-	-	-	(200)
Vacancy Savings	-	-	122,424	-	_	-	122,424
Total Personal Services	-	<u>-</u>	\$120,283	<u>-</u>	<b>-</b>	<u>-</u>	\$120,283
Total Expenditures							
Total Expenditures	-	-	120,283	-	-	-	120,283
Total Expenditures	-		\$120,283	-	-	-	\$120,283
Ending Balance							
Ending Balance	-	-	(120,283)	-	-	-	(120,283)
Total Ending Balance	-	-	(\$120,283)	-	-	-	(\$120,283)

\_\_\_\_ Agency Request
2019-21 Biennium
2019-21 Governor's Budget
Teacher Standards and Practices Commission
Budget Page 78

\_\_X\_\_ Governor's Budget
Page \_\_\_78\_\_\_\_

\_\_\_\_\_ Legislatively Adopted Essential and Policy Package Fiscal Impact Summary - BPR013

**Teacher Standards & Practices Comm** 

Pkg: 022 - Phase-out Pgm & One-time Costs

**Cross Reference Name: General Program** Cross Reference Number: 58400-001-00-00-00000

Legislatively Adopted

Description	General Fund	Lottery Funds	Other Funds	Federal Funds	Nonlimited Other Funds	Nonlimited Federal Funds	All Funds
·							
Services & Supplies							
Instate Travel	-	-	(284)	-	-	-	(284)
Employee Training	-	-	(4,981)	-	-	-	(4,981)
Office Expenses	-	-	(5,827)	-	-	<del>-</del>	(5,827)
Telecommunications	-	-	(5,505)	-	-	-	(5,505)
Data Processing	-	-	(29,088)	-	-	-	(29,088)
IT Professional Services	-	-	(30,000)	-	-	-	(30,000)
Dues and Subscriptions	-	-	(211)	-	-	-	(211)
Other Services and Supplies	-	-	(13,080)	-	-	· -	(13,080)
Total Services & Supplies		-	(\$88,976)	-	-	-	(\$88,976
Total Expenditures							
Total Expenditures	-	-	(88,976)	-	-	. <u>-</u>	(88,976)
Total Expenditures	_		(\$88,976)	-	-	· -	(\$88,976
Ending Balance							
Ending Balance	-	-	88,976	-	-	. <u>-</u>	88,976
Total Ending Balance	-	-	\$88,976	-	-		\$88,976

Agency Request Governor's Budget 2019-21 Biennium 2019-21 Governor's Budget Page \_\_\_\_\_ **Essential and Policy Package Fiscal Impact Summary - BPR013 Teacher Standards and Practices Commission** Budget Page 79

**Teacher Standards & Practices Comm** 

Pkg: 031 - Standard Inflation

Budget Page 80

**Cross Reference Name: General Program** Cross Reference Number: 58400-001-00-00-00000

Legislatively Adopted

Description	General Fund	Lottery Funds	Other Funds	Federal Funds	Nonlimited Other Funds	Nonlimited Federal Funds	All Funds
Description							
Services & Supplies					•		
Instate Travel	-	-	2,166	-	-	<u>-</u>	2,166
Out of State Travel	-	-	377	-	-	-	377
Employee Training	-	-	1,387	-	-	-	1,387
Office Expenses	-	-	3,887	-	-	-	3,887
Telecommunications	-	-	1,742	-	-	. <u>-</u>	1,742
State Gov. Service Charges	-	-	(15,400)	-	-	. <u>-</u>	(15,400)
Data Processing	-	-	9,613	-	-	. <u>-</u>	9,613
Publicity and Publications	-	-	80	-	-	. <u>-</u>	80
Professional Services	-	-	7,517	-	-	-	7,517
IT Professional Services	-	-	955	-	-	-	955
Attorney General	-	-	98,052	-	-	-	98,052
Employee Recruitment and Develop	-	-	175	-	-	. <u>-</u>	175
Dues and Subscriptions	-	-	493	-	-	. <u>-</u>	493
Facilities Rental and Taxes	-	-	12,436	-	-	. <u>-</u>	12,436
Agency Program Related S and S	-	-	22,528	-	-	. <u>-</u>	22,528
Intra-agency Charges	-	-	9	-	-	-	9
Other Services and Supplies	-	-	11,756	-	-	-	11,756
Expendable Prop 250 - 5000	-	-	1,111	-	-	-	1,111
IT Expendable Property			936		<u> </u>	<u> </u>	936
Total Services & Supplies	-	-	\$159,820	-			\$159,820

Agency Request Governor's Budget 2019-21 Biennium 2019-21 Governor's Budget Page \_\_\_\_\_ **Essential and Policy Package Fiscal Impact Summary - BPR013 Teacher Standards and Practices Commission** 

**Teacher Standards & Practices Comm** 

Pkg: 031 - Standard Inflation

Cross Reference Name: General Program
Cross Reference Number: 58400-001-00-00-00000

Description	General Fund	Lottery Funds	Other Funds	Federal Funds	Nonlimited Other Funds	Nonlimited Federal Funds	All Funds
Total Expenditures							
Total Expenditures	-	-	159,820	-	-	-	159,820
Total Expenditures	-	-	\$159,820	-	-	-	\$159,820
Ending Balance							
Ending Balance	-	-	(159,820)	-	-	-	(159,820)
Total Ending Balance	-	-	(\$159,820)	-	-	-	(\$159,820)

\_\_\_\_ Agency Request

2019-21 Biennium
2019-21 Governor's Budget
Teacher Standards and Practices Commission
Budget Page 81

\_ Governor's Budget

Page \_\_\_\_\_

**Teacher Standards & Practices Comm** 

**Cross Reference Name: General Program** Cross Reference Number: 58400-001-00-00-00000 Pkg: 091 - Statewide Adjustment DAS Chgs

<b>D</b>	General Fund	Lottery Funds	Other Funds	Federal Funds	Nonlimited Other Funds	Nonlimited Federal Funds	All Funds
Description					T dildo	runds	
Services & Supplies							
Office Expenses	-	-	(2,789)	-	-	-	(2,789)
State Gov. Service Charges	-	-	(32,101)	-	-	-	(32,101)
Data Processing	-	-	(2,253)	-	-	-	(2,253)
Other Services and Supplies	-	-	(5,144)	-	-	-	(5,144)
Total Services & Supplies	-		(\$42,287)	-	-	<u>-</u>	(\$42,287)
Total Expenditures							
Total Expenditures	-	-	(42,287)	-	-	-	(42,287)
Total Expenditures	-	-	(\$42,287)	-	-		(\$42,287)
Ending Balance							
Ending Balance	-	-	42,287	-	-	-	42,287
Total Ending Balance	-	-	\$42,287	-	-	-	\$42,287

Legislatively Adopted

Agency Request Governor's Budget 2019-21 Biennium 2019-21 Governor's Budget Page \_\_\_\_\_ **Essential and Policy Package Fiscal Impact Summary - BPR013 Teacher Standards and Practices Commission** Budget Page 82

Teacher Standards & Practices Comm Pkg: 092 - Statewide AG Adjustment

Cross Reference Name: General Program Cross Reference Number: 58400-001-00-00-00000

Description	General Fund	Lottery Funds	Other Funds	Federal Funds	Nonlimited Other Funds	Nonlimited Federal Funds	All Funds
Services & Supplies							
Attorney General	-	-	(34,802)	-	-	<del>-</del>	(34,802)
Total Services & Supplies	-	-	(\$34,802)	-	-	-	(\$34,802)
Total Expenditures							
Total Expenditures	-	-	(34,802)	-	-	<del>-</del>	(34,802)
Total Expenditures	-	-	(\$34,802)	-	-	-	(\$34,802)
Ending Balance							
Ending Balance	-	-	34,802	-	-	-	34,802
Total Ending Balance	-	-	\$34,802	-	-	-	\$34,802

\_\_\_\_Agency Request \_\_\_\_\_Governor's Budget

2019-21 Biennium Page \_\_\_\_\_ Essential and 2019-21 Governor's Budget

Teacher Standards and Practices Commission
Budget Page 83

**Teacher Standards & Practices Comm** 

Pkg: 101 - Professional Practices and Program Approval Support

**Cross Reference Name: General Program** Cross Reference Number: 58400-001-00-00-00000

Description	General Fund	Lottery Funds	Other Funds	Federal Funds	Nonlimited Other Funds	Nonlimited Federal Funds	All Funds
Personal Services							
Class/Unclass Sal. and Per Diem	-	-	(36,024)	-	-	-	(36,024)
Empl. Rel. Bd. Assessments	-	-	-	-	-	-	-
Public Employees' Retire Cont	-	-	(6,113)	-	-	-	(6,113)
Social Security Taxes	-	-	(2,756)	-	-	-	(2,756)
Worker's Comp. Assess. (WCD)	-	-	-	-	-	-	-
Mass Transit Tax	-	-	-	-	-	-	-
Flexible Benefits	-	-	-	-	-	-	-
Reconciliation Adjustment	-	-	2	-	-	-	2
Total Personal Services	<u>-</u>		(\$44,891)			<u> </u>	(\$44,891
Services & Supplies							
Instate Travel	-	-	-	-		-	-
Employee Training	-	-	-	-		-	-
Office Expenses	-	-	-	-		-	-
Telecommunications	-	-	-	-		-	-
Data Processing	-	-	-	-	-	-	-
Publicity and Publications	-	-	-	-		-	-
Employee Recruitment and Develop	-	-	-	-		-	-
Dues and Subscriptions	-	-	-	-		<del>-</del>	-
Facilities Rental and Taxes	-	-	-	-	-	-	-
Other Services and Supplies	-	-	-	-	-	-	-
Expendable Prop 250 - 5000		-		-		·	
Total Services & Supplies	-		-				

Agency Request	Governor's Budget	Legislatively Adopted
2019-21 Biennium 2019-21 Governor's Budget Teacher Standards and Practices Commission	Page	Essential and Policy Package Fiscal Impact Summary - BPR013
Budget Page 84		

**Teacher Standards & Practices Comm** 

Pkg: 101 - Professional Practices and Program Approval Support

**Cross Reference Name: General Program** Cross Reference Number: 58400-001-00-00-00000

Legislatively Adopted

Description	General Fund	Lottery Funds	Other Funds	Federal Funds	Nonlimited Other Funds	Nonlimited Federal Funds	All Funds
Total Expenditures							
Total Expenditures	-	-	(44,891)	-	-	-	(44,891)
Total Expenditures	-	-	(\$44,891)	-	-	-	(\$44,891)
Ending Balance							
Ending Balance	-	-	44,891	-	-		44,891
Total Ending Balance	-	-	\$44,891	-	-		\$44,891
Total Positions							
Total Positions							-
Total Positions	-	-		-	-	-	-
Total FTE							
Total FTE							-
Total FTE	-	-		-	-		-

Agency Request Governor's Budget 2019-21 Biennium 2019-21 Governor's Budget Page \_\_\_\_\_ **Essential and Policy Package Fiscal Impact Summary - BPR013 Teacher Standards and Practices Commission** Budget Page 85

Teacher Standards & Practices Comm Pkg: 010 - Non-PICS Psnl Svc / Vacancy Factor Cross Reference Name: Teacher Education Program Accreditation
Cross Reference Number: 58400-002-00-00000

Description	General Fund	Lottery Funds	Other Funds	Federal Funds	Nonlimited Other Funds	Nonlimited Federal Funds	All Funds
•							
Personal Services	•						
Pension Obligation Bond	-	-	241	-	-	-	241
Mass Transit Tax	-	-	491	-	-	-	491
Total Personal Services	-	-	\$732	-	-	-	\$732
Total Expenditures							
Total Expenditures	-	-	732	-	-	-	732
Total Expenditures	-	-	\$732	-	-	-	\$732
Ending Balance							
Ending Balance	-	-	(732)	-	-	-	(732)
Total Ending Balance	-	-	(\$732)	-	-	-	(\$732)

\_\_\_\_ Agency Request

2019-21 Biennium
2019-21 Governor's Budget
Teacher Standards and Practices Commission
Budget Page 86

\_\_ Governor's Budget
Page \_\_\_\_

\_\_\_\_\_ Legislatively Adopted Essential and Policy Package Fiscal Impact Summary - BPR013

**Teacher Standards & Practices Comm** Pkg: 022 - Phase-out Pgm & One-time Costs **Cross Reference Name: Teacher Education Program Accreditation** Cross Reference Number: 58400-002-00-00-00000

Legislatively Adopted

Description	General Fund	Lottery Funds	Other Funds	Federal Funds	Nonlimited Other Funds	Nonlimited Federal Funds	All Funds
Revenues							
General Fund Appropriation	(1,700,000)	-	-	-			(1,700,000)
Total Revenues	(\$1,700,000)	-				-	(\$1,700,000)
Services & Supplies							
Other Services and Supplies	-	-	(210)				(210)
Total Services & Supplies	-	-	(\$210)			-	(\$210)
Special Payments							
Dist to Individuals	-	-	(147,087)	-			(147,087)
Intra-Agency Gen Fund Transfer	(1,700,000)	-	-	-			(1,700,000)
Total Special Payments	(\$1,700,000)	-	(\$147,087)				(\$1,847,087)
Total Expenditures							
Total Expenditures	(1,700,000)	-	(147,297)	-			(1,847,297)
Total Expenditures	(\$1,700,000)	-	(\$147,297)				(\$1,847,297)
Ending Balance							
Ending Balance	-	-	147,297	-			147,297
Total Ending Balance	-	-	\$147,297			- <u>-</u>	\$147,297

Agency Request Governor's Budget 2019-21 Biennium 2019-21 Governor's Budget Page \_ **Essential and Policy Package Fiscal Impact Summary - BPR013** Teacher Standards and Practices Commission Budget Page 87

**Teacher Standards & Practices Comm** 

Pkg: 031 - Standard Inflation

Cross Reference Name: Teacher Education Program Accreditation
Cross Reference Number: 58400-002-00-00000

Description	General Fund	Lottery Funds	Other Funds	Federal Funds	Nonlimited Other Funds	Nonlimited Federal Funds	All Funds
Services & Supplies	-				1	1	
Instate Travel	-	-	11	-		-	11
Employee Training	-	-	54	-	-	-	54
Office Expenses	-	-	68	-	-	-	68
Telecommunications	-	-	60	-		. <u>-</u>	60
Data Processing	-	-	276	-	-	-	276
Publicity and Publications	-	-	8	-	-	-	8
Employee Recruitment and Develop	-	-	8	-	-	-	8
Dues and Subscriptions	-	-	8	-	-	-	8
Other Services and Supplies	-	-	143	-	-	<del>-</del>	143
Expendable Prop 250 - 5000	-	-	48	-	-	<u>-</u>	48
Total Services & Supplies	-	-	\$684			<u>-</u>	\$684
Special Payments							
Dist to Individuals	-	-	53,584	-		-	53,584
Total Special Payments	-	-	\$53,584	-		-	\$53,584
Total Expenditures							
Total Expenditures	-	-	54,268	-	-	-	54,268
Total Expenditures	-	-	\$54,268	-		-	\$54,268
Ending Balance							
Ending Balance	-	-	(54,268)	-		-	(54,268)
Total Ending Balance	-	-	(\$54,268)				(\$54,268

\_\_\_\_ Agency Request
2019-21 Biennium
2019-21 Governor's Budget
Teacher Standards and Practices Commission
Budget Page 88

\_\_\_ Governor's Budget

Page \_\_\_\_\_

\_\_\_\_\_ Legislatively Adopted Essential and Policy Package Fiscal Impact Summary - BPR013

12/17/18 REPORT NO.: PPDPFISCAL	DEPT. OF ADMIN. SVCS PPDB PICS SYSTEM		PAGE 1
REPORT: PACKAGE FISCAL IMPACT REPORT		2019-21	PROD FILE

AGENCY:58400 TEACHER STANDARDS/PRACTICES

SUMMARY XREF:001-00-00 General Program

PACKAGE: 101 - Professional Practices and Pro

PICS SYSTEM: BUDGET PREPARATION

DOGTETON	<del>,</del>		Dog					CIE.	OF	FF	LF	AF
POSITION		ar 1 a a 1 1 1 1 1 1 1 1 1 1 1 1 1 1 1 1	POS		1100			GF				
NUMBER	CLASS COMP	CLASS NAME	CNT	FTE	MOS	STEP	RATE	SAL/OPE	SAL/OPE	SAL/OPE	SAL/OPE	SAL/OPE
0000141	OAS C1485 IP INFO	SYSTEMS SPECIALIST 5	1-	1.00-	24.00-	0.8	6,593.00		158,232-			158,232-
									74,260-			74,260-
0000218	MESNZ7006 AP PRIN	CIPAL EXECUTIVE/MANAGER D	1	1.00	24.00	02	5,937.00		142,488			142,488
									70,383			70,383
0000905	MESNZ7006 AP PRIN	CIPAL EXECUTIVE/MANAGER D	1	1.00	24.00	09	8,332.00		199,968			199,968
									84,536			84,536
0000905	MESNZ7008 AP PRIN	CIPAL EXECUTIVE/MANAGER E	1-	1.00-	24.00-	09	9,177.00		220,248-			220,248-
									89,528-			89,528-
	TOTAL	PICS SALARY							36,024-			36,024-
	TOTAL	PICS OPE							8,869-			8,869-
	TOTAL PICS PERSO	NAL SERVICES =		.00	.00				44,893-			44,893-

Teacher Standards & Practices Comm

Agency Number: 58400
2019-21 Biennium

Cross Reference Number: 58400-000-00-00000

Source	2015-17 Actuals	2017-19 Leg Adopted Budget	2017-19 Leg Approved Budget	2019-21 Agency Request Budget	2019-21 Governor's Budget	2019-21 Leg. Adopted Audit
Other Funds						
Business Lic and Fees	6,070,432	7,218,016	7,218,016	6,297,550	6,297,550	-
Admin and Service Charges	1,168,471	-	-	674,712	674,712	-
Interest Income	7	1,000	1,000	36,000	36,000	-
Other Revenues	331	-	6,539	-	-	-
Transfer In - Intrafund	200,000	-	-	-	-	-
Transfer from General Fund	200,000	1,700,000	1,700,000	-	-	-
Transfer Out - Intrafund	(200,000)	-	-	-	-	-
Total Other Funds	\$7,439,241	\$8,919,016	\$8,925,555	\$7,008,262	\$7,008,262	-

Teacher Standards & Practices Comm

Agency Number: 58400
2019-21 Biennium

Cross Reference Number: 58400-001-00-00000

Source	2015-17 Actuals	2017-19 Leg Adopted Budget	2017-19 Leg Approved Budget	2019-21 Agency Request Budget	2019-21 Governor's Budget	2019-21 Leg. Adopted Audit
Other Funds	•	•	-			
Business Lic and Fees	6,070,432	7,218,016	7,218,016	6,297,550	6,297,550	-
Admin and Service Charges	1,168,471	-	-	674,712	674,712	-
Other Revenues	331	-	-	-	-	-
Total Other Funds	\$7,239,234	\$7,218,016	\$7,218,016	\$6,972,262	\$6,972,262	-

\_\_X\_\_ Governor's Budget
Page \_\_\_\_91\_\_\_

Legislatively Adopted
Detail of LF, OF, and FF Revenues - BPR012

Teacher Standards & Practices Comm

Agency Number: 58400
2019-21 Biennium

Cross Reference Number: 58400-002-00-00000

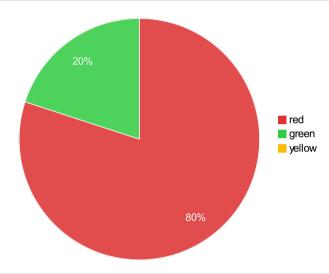
Source	2015-17 Actuals	2017-19 Leg Adopted Budget	2017-19 Leg Approved Budget	2019-21 Agency Request Budget	2019-21 Governor's Budget	2019-21 Leg. Adopted Audit
Other Funds			•			
Interest Income	7	1,000	1,000	36,000	36,000	-
Other Revenues	-	-	6,539	-	-	-
Transfer In - Intrafund	200,000	-	-	-	-	-
Transfer from General Fund	200,000	1,700,000	1,700,000	-	-	-
Transfer Out - Intrafund	(200,000)	-	-	-	-	-
Total Other Funds	\$200,007	\$1,701,000	\$1,707,539	\$36,000	\$36,000	-

		ORBITS		2017-19		2019-21		
Source	Fund	Revenue Acct	2015-2017 Actual	Legislatively Adopted	2017-19 Estimated	Agency Request	Governor's	Legislatively Adopted
Beginning Balance			1,082,795	1,498,000		3,577,894	3,577,894	
General Fund Appropriation:			200,000	1,700,000				
Business Lic and Fees			6,070,432	7,218,016		6,297,550	6,297,550	
Admin and Service Charges:			1,168,471			674,712	674,712	
Interest Income:			7	1,000		36,000	36,000	
Other Funds Ltd.			331	6,539				
Subtotal:			7,639,241			7,008,262	7,008,262	
Transfer In			400,000	1,700,000				
Transfer Out			(200,000)					
Available Revenue			\$8,722,036	\$12,123,555		\$10,586,156	\$10,586,156	

# **Teacher Standards and Practices Commission**

Annual Performance Progress Report
Reporting Year 2018
Published: 9/28/2018 11:21:00 AM

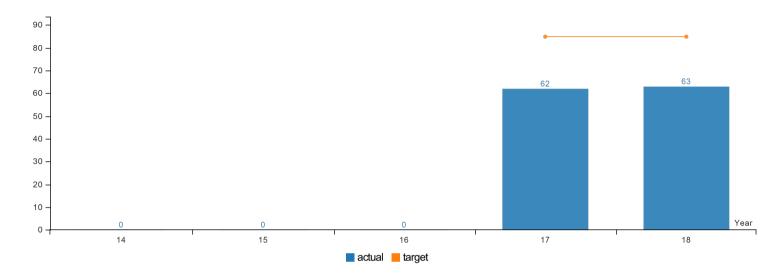
KPM#	Approved Key Performance Measures (KPMs)
1	EWAIL CUSTOMER SERVICE - Percent of emails responded to within 3 days.
2	APPLICANT CUSTOMER SERVICE - Percent of license applications initially processed within 30 days.
3	INVESTIGATION SPEED - Percent of investigated cases resolved in 180 days (unless pending in another forum).
4	PHONE CUSTOMER SERVICE - Percent of phone calls responded to that are not abandoned.
5	CUSTOMER SERVICE - Percent of customers rating their satisfaction with the agency's customer service as "good" or "excellent" overall customer service, timeliness, accuracy, helpfulness, expertise and availability of information.



Performance Summary	Green	Yellow	Red	
	= Target to -5%	= Target -5% to -15%	= Target > -15%	
Summary Stats:	20%	0%	80%	

KPM #1	EMAIL CUSTOMER SERVICE - Percent of emails responded to within 3 days.
	Data Collection Period: Jan 01 - Sep 15

<sup>\*</sup> Upward Trend = positive result



Report Year	2014	2015	2016	2017	2018		
Email Customer Service							
Actual	No Data	No Data	No Data	62%	63%		
Target	TBD	TBD	TBD	85%	85%		

## How Are We Doing

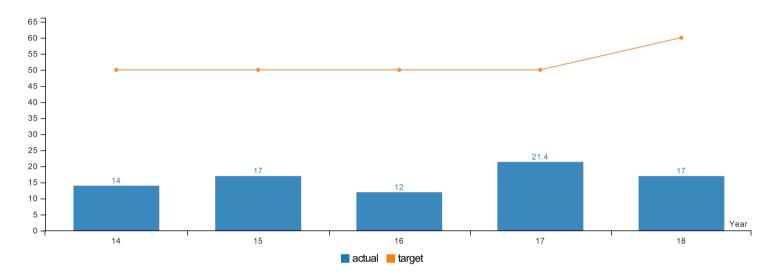
The agency is not able to consistently meet this KPM, but in previous summers, the email backlog has grown to over 2000. Staff managed to keep the total below 1200 during 2018.

#### **Factors Affecting Results**

During the early months of 2018, the agency's Public Service Representative Team was fully staffed with three (3) permanent positions and two (2) Limited Duration positions, for a total of five (5) experienced, knowledgeable staff members. In April of 2018, one Public Service Representative in a Limited Duration position left the agency. Due to revenue concerns and training considerations for a position ending 6/30/2019, management elected not to replace the position. Prior to the loss, the Limited Duration PSR held primary responsibility for the email responses, with some backup from other PSRs. With that FTE loss, a directive to focus on the Phone Customer Service KPM, and the impending busy summer season, the email backlog immediately began to climb. Other licensure staff was assigned to respond to emails for one hour each day, but it wasn't enough. The email backlog grew from 148 pending in early April to over 400 by early May. Over summer, the total grew to over 1100, but immediately began decreasing in September.

KPM #2	APPLICANT CUSTOMER SERVICE - Percent of license applications initially processed within 30 days.
	Data Collection Period: Jan 01 - Sep 15

<sup>\*</sup> Upward Trend = positive result



Report Year	2014	2015	2016	2017	2018		
Percent of applications initially processed in 30 days							
Actual	14%	17%	12%	21.40%	17%		
Target	50%	50%	50%	50%	60%		

## How Are We Doing

In 2017, the agency was typically processing applications within 20 weeks of filing. In 2018, even during August when evaluators' contact with district increases, applications received their "first look" no longer than 12 weeks from submission. In fact, from January 2018 through March 2018, the agency was initially processing applications within about 4 weeks. While we did not maintian the 4 week rate throughout the entire year, the agency stayed close to the target, with initially processing 64% of 2018 applications within 60 days or less.

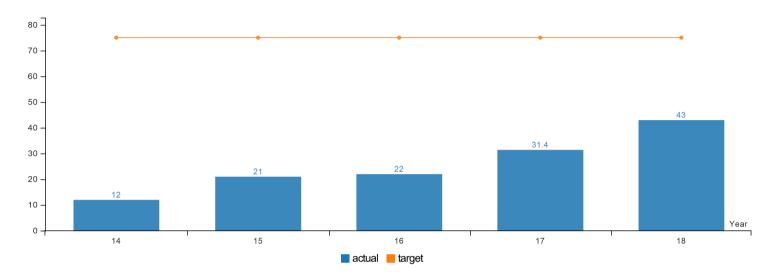
## **Factors Affecting Results**

The agency experienced a delay in implementation of the online database (eLicensing). The system is currently available to educators to submit their application and pay the fee online, but the work of the evaluators is still completed almost entirely in the Legacy database. When an application is submitted, the applicant is directed to a webpage for information about what else must be submitted (e.g. transcripts, a district support letter, fingerprinting). Office practice has been that until those items have been received and an application is considered "complete", the evaluation staff should not review the file. With the implementation of eLicensing, the agency expects the required documents and license status to be much more transparent to applicants and districts. Better informed applicants should be able to submit the required documents in a timely manner, decreasing the overall processing time.

INVESTIGATION SPEED - Percent of investigated cases resolved in 180 days (unless pending in another forum).

Data Collection Period: Jan 01 - Aug 01

<sup>\*</sup> Upward Trend = positive result



Report Year	2014	2015	2016	2017	2018		
Percent of investigated cases resolved in 180 days (unless pending in another forum)							
Actual	12%	21%	22%	31.40%	43%		
Target	75%	75%	75%	75%	75%		

#### How Are We Doing

With eight (8) months of complete data for 2018, TSPC is resolving 43.4% of our Professional Practices cases within 180 days.

TSPC has been making progress in key areas:

- The average length of a TSPC investigation in 2018 is currently 7.2 months.
  - In 2017, the average was reported at 8.8 months
- The 2017 percent of cases completed in 180 days was reported at 31.4%
- To date in 2018, TSPC has improved that number by twelve (12) percentage points.

NOTE ON DATA SET: The data for KPM #3 was collected from January 2018 to August 2018. As August was the latest Commission meeting in 2018, and there will not be another until November, all data collected after the August 2018 Commission meeting is considered incomplete until the conclusion of the November 2018 meeting. For the purposes of this data, the phrase "length of investigation" denotes from the time the initial complaint is received by TSPC to the time the completed TSPC investigation report is submitted to the agency director.

Factors Affecting Results. 2019-21 Governor's Budget TSPC currently has three (3) full time investigators and one (1) limited duration investigator working the investigations caseload. Having four total investigators has proven beneficial in making Teacher Standards and Practices Commission

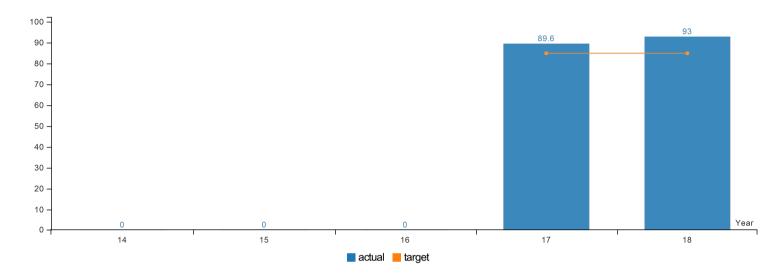
progress toward the agency goal. The backlog of TSPC investigations has been below 200 cases for the entirety of 2018, however individual caseloads for TSPC investigators remain high. The average caseload for a TSPC investigator stands at 56 cases; an ideal caseload per investigator would be 20 to 25 cases per investigator.

Beginning in January 2018, TSPC started to leverage the provisions of HB3351. The law provides TSPC with the authority to require patrons who submit a complaint to TSPC to verify that they have made an attempt to resolve the complaint through the employing school district's complaint process prior to TSPC beginning a full investigation. To date, TSPC has delayed the investigation of 25 patron complaints, and has informed the patrons of the requirement to complete the school district complaint resolution process. As of this report, only three (3) of the 25 complaints have since received a completed TSPC investigation. The remaining 22 complaints reside in a delayed status awaiting patron confirmation that a school district complaint process has been completed.

The performance measure goal of 75% of cases resolved in 180 days is very ambitious, and achieving that mark will be a considerable challenge. There are still numerous variables within the investigation of any given case which are beyond agency control and can push an investigation beyond the 180 day mark. TSPC will continue to work within the agency's capacity to reduce the total number of cases pending investigation, and resolve those cases in the most timely manner possible.

KPM #4	PHONE CUSTOMER SERVICE - Percent of phone calls responded to that are not abandoned.
	Data Collection Period: Jan 01 - Sep 19

<sup>\*</sup> Upward Trend = positive result



Report Year	2014	2015	2016	2017	2018
Phone Customer Service					
Actual	No Data	No Data	No Data	89.60%	93%
Target	TBD	TBD	TBD	85%	85%

#### How Are We Doing

Since January of 2018, agency staff has maintained an abandoned call rate of under 10% on most days. The overall abandoned call rate increased slightly over the busy summer months, but still stayed at or under 10% on most days.

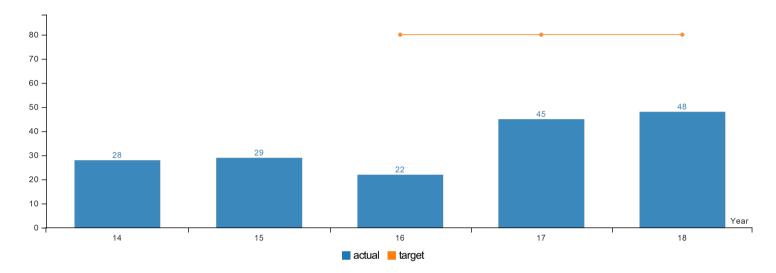
#### **Factors Affecting Results**

In April of 2018, one Public Service Representative in a Limited Duration position (through 6/30/2019) left the agency. Due to revenue concerns and training considerations for a position ending 6/30/2019, management elected not to replace the position. The Public Service Representative Team focuses primarily on phone calls and superior service in entering licensure documents received. The loss of the FTE did not greatly affect the agency's ability to meet this KPM, but it did drastically affect the email backlog.

KPM #5 CUSTOMER SERVICE - Percent of customers rating their satisfaction with the agency's customer service as "good" or "excellent" overall customer service, timeliness, accuracy, helpfulness, expertise and availability of information.

Data Collection Period: Jan 01 - Aug 31

<sup>\*</sup> Upward Trend = positive result



Report Year	2014	2015	2016	2017	2018
Overall					
Actual	28%	29%	22%	45%	48%
Target	TBD	TBD	80%	80%	80%

#### How Are We Doing

When a license is issued, the applicant is offered a link to complete a Customer Service Survey. Overall, the results of the survey are positive, with most responses showing the agency performing at or above "Average". Because of improved online processes, many respondents have no need to interact with agency personnel, but those who do report staff interactions believe staff to be knowledgeable and helpful.

#### **Factors Affecting Results**

Delay of implementation of more online services, i.e. eLicensing, has caused some delay in the continuous improvement of overall customer service. Educators must submit the application and pay the fee through the online portal, but no additional data or functionality is available. The Legacy database ("Happy") remains as the official licensure record and is the tool used by staff to process applications and track all correspondence. Some of the comments in the survey discuss the agency's website, pointing out that it contains a tremendous amount of information and can be difficult to understand. The agency is in the development process to redesign the website to the Sharepoint 4 platform by the end of 2018.

## OREGON TEACHER STANDARDS AND PRACTICES COMMISSION

## AFFIRMATIVE ACTION PLAN 2019-2021 BIENNIUM (DRAFT)



Dr. Anthony Rosilez Executive Director 250 Division St. NE Salem, Oregon 97301

# **Table of Contents**

		Page No.
I.	Description of Agency	7
	A. Mission and Objectives	7
	B. Name of Agency Director/Administrator	7
	C. Name of Governor's Policy Advisor	7
	D. Name of Affirmative Action Representative	7
	E. Name of Diversity and Inclusion Officer	7
	F. Organizational Chart	8
II.	Affirmative Action Plan	9
	A. Agency Affirmative Action Policy Statement/Agency Diversity & Inclusion Statement	9
	B. Policy	10
	a. Agency AA Policy/DI Statement/State and Federal Employment Law Documents	10
	i. Are these items accessible to all employees and partners?	
	ii. Where are they located?	
	iii. How can employees and partners access them?	
	b. Complaint options	10
	i. Formal/informal	
	ii. Contact information	
	iii. Complaint information (intake, processing, timeframe, next steps)	
	C. Employment	10
	a. How does your agency work to implement equity in	
	i. Hiring	

ii. Retention	
iii. Promotion	
iv. Succession Planning	
b. Are your methods effective? If so, how? If not, explain.	11
D. Training, Education, and Development Plan (TEDP)	
Report on access, availability, tracking/monitoring, and return on investment (ROI) of	11
professional development offered agency-wide	
a. Training overview	11
b. Employees	11
c. Volunteers	12
d. Contractors/Vendors	12
E. Leadership Development/Training Program(s)	12
a. EEO data of trainees (job classification by category; include gender, and	
demographic information)	
b. Results of development/training program	
F. Programs (Please describe)	13
a. Internship Program(s)	13
b. Mentorship Program(s)	13
c. Diversity Awareness Program(s)	13
i. Agency-Wide Diversity Council	
ii. Employee Resource Groups (ERGs)/Affinity Groups	
Diversity Presentations, Training and/or Activities	
G. Community Engagement (may include, but not limited to, Career Fairs,	13
Community Events/Festivals, Trade-specific events)	
H. Executive Order 17-11 Updates	13
a. Respectful Leadership Training (Diversity, Equity & Inclusion), and	13
overnor's Budget	
and and and Duastices Commission	

	Sexual Harassment	
	b. Statewide Exit Interview Survey	13
	c. Performance Evaluations of all Management Personnel	13
	I. Status of Contracts to Minority Businesses (ORS 659A.015)	14
III.	Roles for Implementation of Affirmative Action Plan	14
	A. Specific, active engagement, and/or innovative activity of:	14
	a. Commissioners	14
	b. Director/Administrator	14
	c. Managers and Supervisors	14
	d. Affirmative Action Representative	15
	e. Agency Staff	15
IV.	July 1, 2017 - June 30, 2019	16
	A. Accomplishments in goal attainment/progress from the 2017-2019 Biennium Affirmative Action Plan	16
	B. Progress made or lost since previous biennium	16
V.	July 1, 2019 - June 30, 2021	17
	A. Goals for agency Affirmative Action Plan	17
	B. Strategies and timeline for achieving agency goals	17
VI.	Appendix A - State Policy Documentation	18

	(note: available as single PDF; attach as link only	
	http://www.oregon.gov/gov/policy/Documents/State_Affirmative_Action.pdf)	
	A. ADA and Reasonable Accommodation Policy (Statewide Policy 50.020.10)	18
	B. Discrimination and Harassment Free Workplace - (Statewide Policy No. 50.010.01)	19
	C. Employee Development and Implementation of Oregon Benchmarks for Workforce	19
	D. Development (Statewide Policy 50.045.01)	19
	E. Veterans Preference in Employment (105-040-0015)	19
	F. Equal Opportunity and Affirmative Action Rule (105-040-0001)	19
	G. Executive Order 17-11	19
VII.	Appendix B – Federal Documentation	19
	(note: available as single PDF; attach as link only	
	http://www.oregon.gov/gov/policy/Documents/Federal_Affirmative_Action_TitleVII.pdf)	
	A. Age Discrimination in Employment Act of 1967 (ADEA)	19
	B. Disability Discrimination Title I of the Americans with Disability Act of 1990	19
	C. Equal Pay and Compensation Discrimination Equal Pay Act of 1963, and Title VII	19
	of the Civil Rights Act of 1964	
	D. Genetic Information Discrimination Title II of the Genetic Information Nondiscrimination Act of 2008 (GINA)	19
	E. National Origin Discrimination Title VII of the Civil Rights Act of 1964	19
	F. Pregnancy Discrimination Title VII of the Civil Rights Act of 1964	19
	G. Race/Color Discrimination Title VII of the Civil Rights Act of 1964	19
	H. Religious Discrimination Title VII of the Civil Rights Act of 1964	19
	I. Retaliation Title VII of the Civil Agency Affirmative Action Policy	20
	J. Sex-Based Discrimination Title VII of the Civil Rights Act of 1964	20
	K. Sexual Harassment Title VII of the Civil Rights Act of 1964	20

VIII.	Appendix C - Agency Documentation in Support of Its Affirmative Action Plan	20
	To include but not limited to internal policies and procedures for implementation of	
	Affirmative Action Plan goals, particularly around recruitment, retention, and	
	development/advancement.	
IX.	Appendix D – Additional Federal Documentation (Not applicable)	23
	A. Agency-specific Federal reporting requirements (none)	23
	B. Executive Order 11246 (OFCCP regulations) (Not applicable)	23

#### OREGON TEACHER STANDARDS AND PRACTICES COMMISSION

#### I. DESCRIPTON OF AGENCY

#### A. Mission and Objectives

**Mission:** To establish, uphold and enforce professional standards of excellence and communicate those standards to the public and educators for the benefit of Oregon's students.

#### Objectives (Goals):

- 1. Establish high standards for educator preparation excellence and regularly review approved programs for delivery of adopted licensure standards.
- 2. Provide leadership for professional licensure standards including standards for: cultural inclusion; educator dispositions; subject-matter competency.
- 3. To provide timely high quality services to licensees, higher education, and the public.
- 4. Maintain and develop clear, concise and easy to understand administrative rules.
- 5. Establish high standards for educator professional conduct and regularly communicate those standards to the field.

## B. Name of Agency Director/Administrator (and address)

Anthony J. Rosilez, Ph.D., J.D. 250 Division St. NE Salem, OR 97301

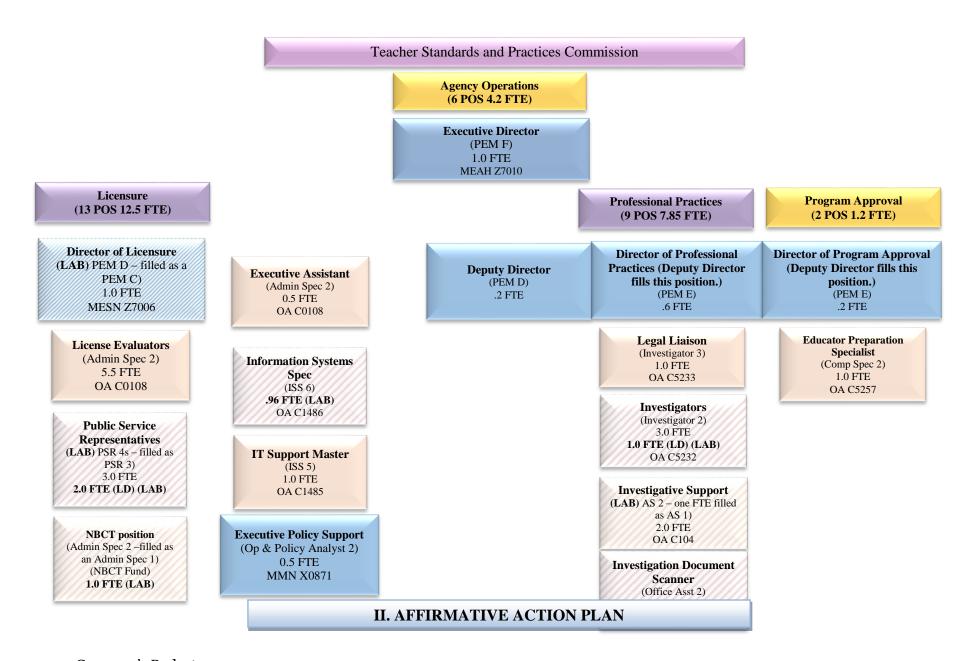
## C. Name of Governor's Policy Advisor for your agency (and phone number)

Lindsey Capps (503) 378-2761

## **D.** Name of Affirmative Action Representative (and phone number)

Trent Danowski, Deputy Director (503) 378-3757

- E. Name of Diversity and Inclusion Officer: There are no FTE with diversity, inclusion, access or equity designations in their working titles.
- F. Organizational Chart (Legislative Approved Budget 2017-2019)



#### A. Agency EEO/AA Policy Statement

It is the policy of the Teacher Standards and Practices Commission that no person be subjected to discrimination on the basis of race, national origin, religion, sex, age, disability, familial status, marital status or sexual orientation in any program, service or activity for which the Commission is responsible. The Commission will comply with the requirements of state and federal law concerning nondiscrimination and will strive by its actions to enhance the dignity and worth of all persons.

Definitions of "Diversity" and "Inclusion"

**Definition of Diversity:** Throughout this document, we define workforce diversity as a collection of individual attributes that together help agencies pursue organizational objectives efficiently and effectively. These include, but are not limited to, characteristics such as national origin, language, race, color, disability, ethnicity, gender, age, religion, sexual orientation, gender identity, socioeconomic status, veteran status, and family structures. The concept also encompasses differences among people concerning where they are from and where they have lived and their differences of thought and life experiences.

**Definition of Inclusion:** We define inclusion as a culture that connects each employee to the organization; encourages collaboration, flexibility, and fairness; and leverages diversity throughout the organization so that all individuals are able to participate and contribute to their full potential.

## Teacher Standards and Practices Commission Diversity and Inclusion Statement

Be the state's model employer by leveraging diversity and fostering inclusion to deliver the best public service, by recruiting, retaining, and developing a diverse, high-performing workforce that draws from all segments of society and values fairness, diversity and inclusion. Additionally, leadership, accountability, measurement, and training are essential and components of the following three diversity and inclusion goals:

- 1. Workforce Diversity. Recruit from a diverse, qualified group of potential applicants to secure a high-performing workforce drawn from all segments of American society;
- 2. Workplace Inclusion. Cultivate a culture that encourages collaboration, flexibility, and fairness to enable individuals to contribute to their full potential and further retention; and
- 3. Sustainability. Develop structures and strategies to equip leaders with the ability to manage diversity, be accountable, measure results, refine approaches on the basis of such data, and institutionalize a culture of inclusion.

## **B.** Policy

a. Agency AA Policy/DI Statement/State and Federal Employment Law Documents

All Affirmative Action Policy documents are available on the agency website. Appropriate state and federal notices related to employment law are posted in the employee break room and are updated annually. In addition to availability on the agency website, employees or partners interested in this information may inquire with the agency's Affirmative Action Officer.

The affirmative action plan is enforced by the Commission in the evaluation of the Executive Director and the Executive Director's evaluation of managers and key staff. The criteria for performance evaluation does include evaluation of support for affirmative action, results in achieving agency goals and promotion of harassment free work environment.

## **b.** Complaint options

If a complaint is filed, the Deputy Director (Human Resource Manager, Affirmative Action Representative) is charged with investigation of complaints. The Deputy Director is responsible for adherence to acceptable, nondiscriminatory investigative procedures and practices to ensure fair and objective investigation of complaints.

The Executive Director has set clear expectations that all managers and employees are responsible for implementation of the Affirmative Action Plan. These expectations are communicated to managers and employees via staff meeting, instructions to selection teams and in performance evaluations.

The agency publishes the Affirmative Action Plan through the Commission meeting process and on the agency website. This distributes the report and plan to all stakeholders, employees, and the general public. All employees have access to email and the Affirmative Action report. The Executive Director establishes the Affirmative Action plan as an agenda item to be reviewed and discussed in an open public meeting.

Managers and supervisors are held accountable for any claims of discrimination and harassment through the performance evaluation process. The Executive Director is held accountable by the Commission who annually requests survey input from employees on the performance of the Executive Director.

## C. Employment

a. How does agency work to implement equity?

The Executive Director has set expectations for hiring supervisors to review all position descriptions and job postings to assure that they use inclusive language and emphasize the agency as an equal opportunity/affirmative action employer. The Executive Director has counseled hiring supervisors on the importance of recruiting diverse candidates and the value diverse employees bring to the agency. The Executive Director has also charged hiring managers to pay particular attention to multicultural practices and cultural sensitivity within the applicant screening, interview, and selection processes. For each candidate recommended for hire, the hiring

supervisor reviews the selection with the Executive Director who evaluates the implementation of the above practices prior to final approval. The Executive Director retains the right to cancel or reopen a search if in his discretion, culturally relevant hiring practices were not adhered to.

b. Are your methods effective?

The agency has had limited job recruitments in the last year. With the exception of the National Board Liaison position, the only job openings have been in the Investigator positions. Unfortunately, the agency continues to have difficulty in recruiting diverse applicants for these positions. Hiring managers are sensitive to the goals of this affirmative action plan, and the hiring selections have been reviewed by the Executive Director. The agency will need to make a stronger effort to research and implement best practices in diversity recruitment in the next several years.

#### D. Training, Education and Development Plan (TEDP)

## a. Training Overview

b. Employees: Training opportunities are available to all staff per the Statewide Employee Development and Implementation of Oregon Benchmarks for Workforce Development Policy 50.045.01. TSPC routinely provides training to staff and Commission members. The TSPC safety and wellness committee plans quarterly training available to all employees. Recent trainings sponsored by the safety committee have included first aid and CPR and wellness. In addition, the agency has supported cross-training between employees at all levels, giving the agency the ability to respond to various demands upon the system. Annually, managers are encouraged to participate in the cultural competency training, conferences or planning meetings, often conducted in cooperation with stakeholders.

By October 2018, all TSPC employees will be required to create annual professional goals. Employees will identify goals and priorities that will benefit TSPC and the employee. Due to TSPC's limited budget, employees will receive professional development through opportunities at little or no cost to the Commission but will be valuable to all employees.

All employees have the opportunity to apply for any advancement in the organization. To assist employees in advancing, TSPC will provide assistance in identifying career paths and offer special assignments to acquire new skills.

Different units with the agency have regular staff meetings, varying from weekly to as needed. The management team meets biweekly. The agency generally conducts an all staff meeting monthly, focusing on some particular training topic.

The Commission also has an annual professional development meeting. This is in addition to the training and orientation provided to new commissioners. TSPC also works closely with the Oregon Leadership Network (OLN). The Executive Director

and one Commissioner participated in an equity training conducted by the National Equity Project (NEP) in conjunction with the OLN.

In October 2016, TSPC sent the Professional Practices Investigative staff to the National Certified Investigator & Inspector Training (NCIT) Basic Training. Staff completed the multi day training, passed a rigorous assessment, and are now recognized as nationally certified investigators.

Employees' performance is reviewed annually. Information from commission meetings are posted on the agency website available to employees and the general public. Minutes from the safety and wellness committee are distributed agency wide to individual email accounts.

The Affirmative Action Plan including the Commission's Affirmative Action Statement is posted on the agency's website and emailed to all employees. The Commissioners also review the agency's affirmative action report.

- c. **Volunteers:** The agency does not utilize volunteers as employees. The Commissioners, by appointment, are considered volunteers. As described above, the Commission is an important partner in the implementation, accountability and evaluation of the Affirmative Action Plan. The plan is discussed annually with the Commission and the Executive Director briefs the Executive Board of the Commission quarterly or as needed bases on employee issues. We conduct annual professional development training for commissioners.
- d. **Contractors/ Vendors:** TSPC does not contract with outside vendors for services. Outside public and private entities can access the Affirmative Action via the agency's website.

#### E. Leadership Development /Training Programs

a. Leadership Development is currently being formalized by agency staff. TSPC has developed a succession plan for management staff.

## F. Programs

TSPC is dedicated to looking for opportunities to bring people into the workforce, creating opportunities for existing staff and promoting an environment that is respectful of all people.

a. Internship: TSPC utilized two summer interns during the summers of 2016 and 2017, and intends to continue this program during the summer months in 2019 and 2020.

- b. Mentorship: Due to the small size of the agency, there is limited ability for a specific mentorship program. However, staff are encouraged to seek guidance and glean experience from team members.
- c. Diversity Awareness: TSPC creates a welcoming environment by encouraging acceptance of people's differences and treating everyone with respect and professionalism. There is not an agency specific program; however, trainings in the state of Oregon iLearn training site are available to all employees.

## **G.** Community Engagement

Community Outreach: TSPC staff does attend several job fairs for educators annually. Staff also attends stakeholder conferences related to diversity and legal issues. TSPC also has a permanent representative on the Government to Government Education cluster working group with the nine recognized tribes of Oregon.

The Affirmative Action Plan is provided to all stakeholders, including higher education institutions, professional associations and the general public and license holders via the agency's website and the annual report to the Commission. The Commission works extensively with stakeholders on issues of diversity, affirmative action and cultural competency in the course of approving programs, establishing standards for educator licensure and in professional standards.

## H. Executive Order 17-11 Updates

- a. **Respectful Leadership Training (Diversity, Equity & Inclusion):** TSPC is committed to the goals of enriching the diversity of the agency and increasing the level of cultural competency. TSPC has not requested or received a Cultural Competency Assessment during the 2015-2017 biennium. TSPC will explore opportunities during this biennium to identify training resources for implementing strategies and procedures which will result in employees of diverse backgrounds effectively working together and appreciating one another's differences.
- b. **Statewide Exit Interview Survey:** TSPC encourages employees who are transferring out or leaving state service to participate in the DAS Statewide Exit Interview Survey.
- c. **Performance Evaluations of all Management Personnel:** Management personnel will be evaluated annually to assess their effectiveness in achieving affirmative action objects in accordance with ORS 659A.012. All TSPC managers are to be evaluated annually by the Executive Director. The Executive Director is evaluated annually by the commission. Affirmative action, diversity and inclusion are to be elements in all the evaluations.
- I. Status of Contracts to Minority Businesses (ORS 659A.015): TSPC does not have any contracts with any businesses.

## III. ROLES FOR IMPLEMENTING AFFIRMATIVE ACTION PLAN

## A. Specific, Active Engagement, and/or Innovative Activity of:

**a.** Commissioners: The Commission will assist the Governor in identifying qualified educators and public members who represent the geographic and ethnic diversity of the state and to meet the criteria for appointment established by statute.

Currently, of the seventeen (17) appointed Commissioners, the diversity is: 18% under-represented persons (3); 82% Anglo-European (14); 53% male (9); and 47% female (8). This compares to 2013-2015 as follows: 19% under-represented persons (3); 81% Anglo-European (14); 59% male (10); and 41% female (7).

- b. Executive Director: The Executive Director is responsible for implementation of the Equal Employment Opportunity policies and the oversight of adherence to Affirmative Action principles. The Executive Director also oversees the implementation of agency policies which reflect best practices with regard to hiring and workplace cultural inclusion. The Executive Director is a Latino born and raised in Southern California with extensive experience teaching and leading in culturally and linguistically diverse schools in several states. The Commission establishes the performance expectations for the Executive Director. It is expected the Executive Director make process on meeting the goals of the Affirmative Action Plan and work with stakeholders in creating standards and practices that support equitable treatment in pre-service programs and equitable education for Oregon students.
- c. Managers and Supervisors: Managers and Supervisors are held responsible for the implementation of the Affirmative Action Plan and compliance with policies and procedures. The Executive Director is held responsible for the recruitment and selection process. As the Affirmative Action representative, he is responsible for conducting the selection process for new hires. Just in time training is provided to supervisors and staff members involved in the hiring process. This training includes discussion of agency goals related to creating a diverse workforce. All managers and a significant number of employees have been involved in recent selection processes and have actively participated in the maintenance of the plan. The Executive Director holds all managers and supervisors accountable through the performance evaluation process on achievement of the goals of the Affirmative Action plan.
- **d. Affirmative Action Representative:** The Deputy Director (Affirmative Action Representative) plays a key role in the development, implementation and maintenance of the plan. He is involved in all selection processes, including developing selection criteria, training of staff and managers in recruitment and selection of staff, conducting reference checks, investigation of any complaints, and recruitment outreach. The Deputy Director is also responsible for overseeing and assisting the Executive Director in the effective retention practices using the affirmative action policies. As stated previously, the Deputy Director is responsible for coordinating and potentially conducting affirmative action training and information sessions for management and

staff. He is also responsible for investigating, addressing and resolving complaints. Since the agency is small, the Executive Director, Deputy Director and the Leadership team all accept responsibility for creating a welcoming environment for all employees. The management team, along with the Affirmative Action Representative, coordinates an annual staff retreat where goals are decisions for creating collaborate with staff to create a positive work environment for all employees. The Deputy Director (Affirmative Action Representative) is considered top management because of the size of the agency. He is held accountable for affirmative action results by the Executive Director in on-going discussions and during the annual performance evaluation.

e. Agency Staff: The Commission employs a staff of 26 FTE with contracted personnel management support provided by the Department of Administrative Service's Human Resource Services Division. The agency interviews qualified applicants who are identified by TSPC recruitment procedures as belonging to an under-represented group. The agency consists of 31% (8) males and 69% (18) females. (Numbers to be updated) Demographically, the staff identifies as 4% Indian/Alaskan Native, 4% Latino, and 92% White and 12% as two or more races. The agency has three executive service staff members who are 33% White male, 33% Latino male (the Executive Director), and 33% White female. Because of the agency's small size, opportunities arise with each vacancy to make a difference. The agency will continue to work toward a more diverse workforce by more active recruitment in the event of staff vacancies.

The Executive Director is a licensed attorney and an expert in cultural competency, social justice education, and civil rights training. We believe that we also must develop the cultural competency skills of the existing staff. Training in this area is an agency commitment over the next biennium.

The agency is committed to maintaining a workplace that is harassment free and culturally inclusive.

#### IV. JULY 1, 2017-JUNE 30, 2019

#### A. Accomplishments in goal attainment/progress from the 2017-2019 Biennium Affirmative Action Plan

TSPC continues to develop and adopted new standards for professional education faculty and candidates in preparation programs. The new standards set a requirement for faculty and candidates to meet certain competencies related to providing culturally responsive pedagogy to

students who are English Language Learners (ELL). The commission also worked with stakeholders on the development of standards for educators in immersion and dual language programs as well as dyslexia instruction.

Additionally, we continue to be active in working with local Oregon Indian Tribes on issues related to education, licensure and language saving measures through participate in the Government-to-Government education cluster meetings.

TSPC continues to work closely with higher education to increase the culturally inclusive standards for both educators and teachers being prepared for education licensure in Oregon (teachers, administrators, school counselors, school social worker and school psychologists).

## B. Progress made or lost since previous biennium

During the 2017-2019 biennium, TSPC has continued to work toward meeting its affirmative action goals. TSPC continually looks to improve its hiring practices to ensure we meet our affirmative action and diversity goals. The Commission appointed a Latino male as its Executive Director in January 2018. The Commission has implemented a goal for the Executive Director for the 2018-2019 year to continue supporting efforts to further diversify the educator workforce. A primary element of this work is addressing barriers that diverse educators face in entering the profession. In June 2018, the Commission provided the charge to specifically address these concerns, and the Executive Director has established a workgroup to suggest recommended rule and policy changes to address these barriers. Commission staff has also worked with stakeholders in considering how to support the social-emotional and learning needs of diverse students within our K-12 system. The Executive Director has participated in several statewide equity workgroups, including the Oregon Educator Equity Advisory Workgroup, and staff have participated with stakeholders in considering how the utilization of school social workers may assist the need for counseling services in schools.

Commission members and staff ratios have remained fairly consistent in terms of the protected classes. TSPC is small and has little staff turnover, except in the limited duration public service representative (PSR) positions. The opportunity for promotion within the agency is limited, but employees are encouraged to cross-train where possible so they may take advantage of those opportunities should they occur. Additionally, staff are encouraged to participate in professional development/training opportunities that are aligned with existing positions and aspirational goals.

The management team continually works to strengthen agency climate and culture. Leadership understands that retention of employees is directly impacted by 1) creating a positive work environment, 2) providing access to quality training programs, 3) ensuring transparency regarding management decisions, 4) focusing on quality customer service and 5) maintaining a supportive structure. This approach is becoming one of the strengths of the agency. Agency staff has been required to complete updated training in sexual harassment prevention and is working with the Commission to consider the adoption of elements of the national Model Code of Ethics for Educators (MCEE) into educator preparation standards. The MCEE standards include consideration of culturally responsive practices in educators' work with students, colleagues, and the public.

#### V. JULY 1, 2019-JUNE 30, 2021

## A. Goals for agency Affirmative Action Plan

## Goals for the 2019-2021 biennium:

- 1. Continue reviewing programs for implementation of cultural competency standards into all education preparation areas: teaching; administration; school counseling and school psychology;
- 2. With the exception of the Executive Director hiring, the Agency has still not been successful at hiring culturally diverse candidates into its staff positions. The agency will continue to recruit diverse staff into agency vacancies, including promotion of diverse staff;
- 3. Provide outreach and technical assistance to educator preparation programs in incorporating ethics standards that adequately address issues arising out of racism, harassment and discrimination;
- 4. Continue work with higher education to implement cultural competency standards into educator preparation programs; and
- 5. Continue work on agency staff cultural awareness.
- 6. Continue the evaluation of management on the achievement of affirmative action goals established by the agency.
- 7. The executive leadership team will participate in state workgroups that consider ways and recommend policy and practices that support a diverse educator workforce.
- 8. TSPC will review and update licensure policy and practices to reduce the barriers faced by diverse candidates seeking to enter the profession.

#### B. Strategies and timeline for achieving agency goals

- 1. The agency is meeting regularly with higher education and redrafting administrative rules to accommodate the new preparation standards;
- 2. Actively recruit qualified persons with disabilities, minorities, woman and other protected classes for position vacancies;
- 3. The agency is reviewing its content standards tests that appear to have a visible adverse impact on under-represented education candidates and contracting with a testing company that creates test with a significantly lower adverse impact; with recommendations provided to the Commission in 2019;
- 4. Continue the promotion of cultural competency development of staff through professional development with professional development plans for all employees being developed by 2019;
- 5. Continue to involve staff in the development of staff activities in the creating a "positive work environment" through team work and trainings;
- 6. Increase staff and Commissioners knowledge and awareness of affirmative action through review and discussion of the Affirmative Action Plan; include review and discussion of Affirmative Action Plan elements at least twice each year;

- 7. Encourage employees to communicate their needs, suggest methods of promoting diversity and identifying ways we can make our organization welcoming to all. Encourage workplace behaviors free of harassment or discrimination;
- 8. Consider volunteer membership for a TSPC Diversity and Inclusion Team to promote multi-cultural activities in the workplace and provide information to staff about cultural activities in the community;
- 9. Support management attendance at affirmative action and diversity-related trainings.

#### Discussion of Current vs. Baseline Analysis for Parity

The G52E306U.CSV report indicates that TSPC is under-represented in the administrative support area by 1.3% with POC, and 1.4% with women in the investigative and compliance category. While TSPC has diverse representation in the administrative support and investigative employment categories, it is recognized emphasis will be placed on unrepresented areas as vacancies arise. In all other areas we meet the required goals. TSPC has recently hired an active service veteran in the investigative and compliance category.

#### VI. APPENDIX A – STATE POLICY DOCUMENTATION

The following policy documents are available at this link: <a href="http://www.oregon.gov/gov/policy/Documents/State\_Affirmative\_Action.pdf">http://www.oregon.gov/gov/policy/Documents/State\_Affirmative\_Action.pdf</a>

- A. ADA and Reasonable Accommodation Policy (Statewide Policy 50.020.10)
- B. Discrimination and Harassment Free Workplace (Statewide Policy No. 50.010.01)
- C. Employee Development and Implementation of Oregon Benchmarks for Workforce
- D. Development (Statewide Policy 50.045.01)
- E. Veterans Preference in Employment (105-040-0015)
- F. Equal Opportunity and Affirmative Action Rule (105-040-0001)

#### G. Executive Order 17-11

#### VII. APPENDIX B – FEDERAL DOCUMENTATION

The following policy documents are available at this link: <a href="http://www.oregon.gov/gov/policy/Documents/Federal\_Affirmative\_Action\_TitleVII.pdf">http://www.oregon.gov/gov/policy/Documents/Federal\_Affirmative\_Action\_TitleVII.pdf</a>

- A. Age Discrimination in Employment Act of 1967 (ADEA)
- B. Disability Discrimination Title I of the Americans with Disability Act of 1990
- C. Equal Pay and Compensation Discrimination Equal Pay Act of 1963, and Title VII of the Civil Rights Act of 1964
- D. Genetic Information Discrimination Title II of the Genetic Information Nondiscrimination Act of 2008 (GINA)
- E. National Origin Discrimination Title VII of the Civil Rights Act of 1964
- F. Pregnancy Discrimination Title VII of the Civil Rights Act of 1964
- G. Race/Color Discrimination Title VII of the Civil Rights Act of 1964
- H. Religious Discrimination Title VII of the Civil Rights Act of 1964
- I. Retaliation Title VII of the Civil Agency Affirmative Action Policy
- J. Sex-Based Discrimination Title VII of the Civil Rights Act of 1964
- K. Sexual Harassment Title VII of the Civil Rights Act of 1964

VII. APPENDIX C – AGENCY DOCUMENTATION

## Agency Documentation in Support of Its Affirmative Action Plan

#### A. Agency Reasonable Accommodation Policy and Complaint Procedure Statement

**Policy:** The Oregon TSPC identified the following goals to develop and maintain a representative workforce:

- 1. Include appropriate representation of females, under-represented populations, and persons with disabilities in all job classifications. Make modifications and accommodations that enable employees with disabilities to receive equal benefits and privileges afforded other employees.
- 2. Provide equal employment opportunity for all applicants.
- 3. Represent the ethnic and geographic diversity of the state, as well as the educational positions and public which have an interest in the Commission's actions.

#### **Procedure:**

- **Step 1:** Any person who requires a reasonable accommodation and believes they have been unfairly denied such accommodation may submit a complaint to the supervisor of the person making the decision to deny or to the Executive Director. This complaint must be submitted in writing and contain the name and address of the person filing the complaint and briefly describe the event.
- **Step 2:** The supervisor along with the Deputy Director will review the complaint, request for accommodation, reason for denial and will make a decision to uphold or overturn the decision. The supervisor will make a decision within five working days of receiving the complaint.
- **Step 3:** If the person filing the complaint is not satisfied with the decision of the supervisor, the person filing the complaint may submit their complaint to the Executive Director who will make a decision to uphold or overturn the decision. The Executive Director may elect to delegate this responsibility to the Deputy Director. The Executive Director or designee will make a decision within five working days of receiving the complaint.
- **Step 4:** If the person filing the complaint is not satisfied with the decision of the Executive Director, the person may submit his or her complaint to the Bureau of Labor and Industries or the US Equal Employment Opportunity Commission. Contact information will be provided by the Executive Director and posted on the bulletin board located in the commons area for all employees to access without directly retrieving this information from the Executive Director.

**Retaliation**-Absolutely no retaliation or adverse action in any form shall be taken against a client or applicant for employment because he/she has filed a complaint alleging unfair denial of reasonable accommodation. It is unacceptable and unlawful conduct for an agency employee to retaliate against a complainant in any manner because he/she had filed a complaint, testified, assisted, or participated in any manner in an investigation, proceeding or hearing conducted in accordance with these procedures.

## 1. Agency Harassment Policy and Complaint Procedure

**Policy:** Harassment or discrimination of any employee, visitor, vendor, or customer of TSPC, will not be tolerated. Workplace harassment is a form of offensive treatment or behavior, which to a reasonable person creates an intimidating, hostile or abusive work environment. It may be sexual, racial, religious or based on a person's age, disability, national origin or status as a member of any protected class.

You should immediately notify your supervisor if you believe you have been harassed. If you are uncomfortable speaking to your supervisor about the harassment you may notify any manager with whom you feel comfortable speaking.

- ♦ Sexual harassment includes any sexual advances, request for sexual favors, and other unwelcome verbal, or physical conduct of a sexual nature.
- Sexual harassment, and any other type of harassment includes:
  - (A) Submission to such conduct is made either explicitly, or implicitly a term or condition of an individual's employment; or
  - (B) Submission to or rejection of such conduct by an individual is used as the basis for employment decisions affecting working environment.
- Such conduct has the purpose or effect of unreasonably interfering with an individual's work performance, or creating an intimidating, hostile, or offensive working environment.

TSPC will not tolerate retaliation of any kind against employees, based upon their allegations regarding discrimination or harassment. If employees or supervisors engage in harassment or discrimination, they may be subject to immediate discipline, including possible termination.

Sexual harassment complaints should be made with accuracy and veracity.

#### **Procedure:**

<u>For discrimination</u>: Anyone who is subject to, or aware of, what he or she believes to be employment-related discrimination may file a complaint with his or her immediate supervisor, another manager, or with the Executive Director. The complaint should be written unless the complainant, due to disability, is unable to file a written complaint. The complaint should be filed with the agency within 30 calendar days of the alleged act. Complaints should include the name of the complainant, the name of the persons alleged to have engaged in the prohibited conduct, a specific and detailed description of the conduct that the employee believes is discriminatory, and a description of the remedy the employee desires.

<u>For harassment:</u> Anyone who is subject to or is aware of harassing behavior should report that information immediately to agency management. If at all possible, the report should be made before the behavior becomes severe. The report may be made orally or in writing to the employee's immediate supervisor or to any other management staff member. If the employee prefers, the report may be given to a manager outside that complainant's work unit or to the Executive Director. All supervisors and managers will report complaints and incidents immediately to the Executive Director.

<u>Investigation</u>: The recipient of a discrimination or harassment complaint shall promptly forward it to the Executive Director, who will coordinate, or delegate responsibility for coordinating, the department's investigation in consultation with the affected employees' supervisor, excluding any supervisor who is potentially part of the problem. The complaint will be given prompt and thorough attention with an impartial investigation. If the complaint is substantiated, immediate and appropriate corrective action will be taken. The affected parties shall be informed that the investigation has concluded and that immediate appropriate corrective action will be taken. All personnel can be assured that complaints will be taken seriously and will be investigated as necessary. They will be dealt with in a discrete and confidential manner to the extent possible.

Nothing in this process precludes any person from filing a formal grievance in accordance with the Bureau of Labor and Industries (BOLI) or the Equal Employment Opportunity Commission (EEOC). Timelines for filing complaints with BOLI and the EEOC are different from those established in this policy. Contact them directly for specific guidance on filing a formal grievance with them.

## 2. Employee and Training Policy

TSPC does not have an established training policy, but does budget for staff development during each budget cycle. TSPC does promote staff training/professional development and provides support to employees by flexing time, reimbursement for coursework directly related to their current assignment, and sponsorship at conference and trainings events. [Beginning fall 2018, the Executive Director will be implementing a formal professional development planning process for each employee. Required Professional Development Plans will require cultural competency as one element.]

## 3. Veterans Preference in Employment

TSPC supports employment of veterans and follows DAS veteran preference policies. TSPC is a small agency and currently has no employees in active or reserved military status.

## IX. APPENDIX D – ADDITIONAL FEDERAL DOCUMENTATION

- A. Agency-specific Federal reporting requirements (none)
- **B.** Executive Order 11246 (OFCCP regulations) (Not applicable)

## **Teacher Standards & Practices Comm**

## **Summary Cross Reference Listing and Packages 2019-21 Biennium**

Agency Number: 58400

**BAM Analyst: Pearson, Lisa** 

Budget Coordinator: Moreland, Katherine - (503)373-0741

Cross Reference Number	Cross Reference Description	Package Number	Priority	Package Description	Package Group
001-00-00-00000	General Program	010	0	Non-PICS Psnl Svc / Vacancy Factor	Essential Packages
001-00-00-00000	General Program	021	0	Phase - In	Essential Packages
001-00-00-00000	General Program	022	0	Phase-out Pgm & One-time Costs	Essential Packages
001-00-00-00000	General Program	031	0	Standard Inflation	Essential Packages
001-00-00-00000	General Program	032	0	Above Standard Inflation	Essential Packages
001-00-00-00000	General Program	033	0	Exceptional Inflation	Essential Packages
001-00-00-00000	General Program	040	0	Mandated Caseload	Essential Packages
001-00-00-00000	General Program	070	0	Revenue Shortfalls	Policy Packages
001-00-00-00000	General Program	081	0	September 2018 Emergency Board	Policy Packages
001-00-00-00000	General Program	090	0	Analyst Adjustments	Policy Packages
001-00-00-00000	General Program	091	0	Statewide Adjustment DAS Chgs	Policy Packages
001-00-00-00000	General Program	092	0	Statewide AG Adjustment	Policy Packages
001-00-00-00000	General Program	101	0	Professional Practices and Program Approval Support	Policy Packages
002-00-00-00000	Teacher Education Program Accreditation	010	0	Non-PICS Psnl Svc / Vacancy Factor	Essential Packages
002-00-00-00000	Teacher Education Program Accreditation	021	0	Phase - In	Essential Packages
002-00-00-00000	Teacher Education Program Accreditation	022	0	Phase-out Pgm & One-time Costs	Essential Packages
002-00-00-00000	Teacher Education Program Accreditation	031	0	Standard Inflation	Essential Packages
002-00-00-00000	Teacher Education Program Accreditation	032	0	Above Standard Inflation	Essential Packages
002-00-00-00000	Teacher Education Program Accreditation	033	0	Exceptional Inflation	Essential Packages
002-00-00-00000	Teacher Education Program Accreditation	040	0	Mandated Caseload	Essential Packages
002-00-00-00000	Teacher Education Program Accreditation	081	0	September 2018 Emergency Board	Policy Packages
002-00-00-00000	Teacher Education Program Accreditation	090	0	Analyst Adjustments	Policy Packages

12/17/18

1:37 PM 2019-21 Governor's Budget **Teacher Standards and Practices Commission** Budget Page 125

Page 1 of 2

Summary Cross Reference Listing and Packages

BSU-003A

## **Teacher Standards & Practices Comm**

# **Summary Cross Reference Listing and Packages** 2019-21 Biennium

Agency Number: 58400

**BAM Analyst: Pearson, Lisa** 

Budget Coordinator: Moreland, Katherine - (503)373-0741

Cross Reference Number	Cross Reference Description	Package Number		Package Description	Package Group
002-00-00-0000	Teacher Education Program Accreditation	091	0	Statewide Adjustment DAS Chgs	Policy Packages
002-00-00-00000	Teacher Education Program Accreditation	092	0	Statewide AG Adjustment	Policy Packages

## **Teacher Standards & Practices Comm**

Policy Package List by Priority 2019-21 Biennium

Agency Number: 58400

**BAM Analyst: Pearson, Lisa** 

Budget Coordinator: Moreland, Katherine - (503)373-0741

Priority	Policy Pkg Number	Policy Pkg Description	Summary Cross Reference Number	Cross Reference Description
0	070	Revenue Shortfalls	001-00-00-0000	General Program
	081	September 2018 Emergency Board	001-00-00-0000	General Program
			002-00-00-0000	Teacher Education Program Accreditation
	090	Analyst Adjustments	001-00-00-0000	General Program
			002-00-00-0000	Teacher Education Program Accreditation
	091	Statewide Adjustment DAS Chgs	001-00-00-00000	General Program
			002-00-00-0000	Teacher Education Program Accreditation
	092	Statewide AG Adjustment	001-00-00-00000	General Program
			002-00-00-0000	Teacher Education Program Accreditation
	101	Professional Practices and Program Approval	001-00-00-00000	General Program

12/17/18 Page 1 of 1 Policy Package List by Priority
1:38 PM BSU-004A

Budget Support - Detail Revenues and Expenditures

**2019-21 Biennium** 

**Teacher Standards & Practices Comm** 

Description	2015-17 Actuals	2017-19 Leg Adopted Budget	2017-19 Leg Approved Budget	2019-21 Agency Request Budget	2019-21 Governor's Budget	2019-21 Leg. Adopted Audit
BEGINNING BALANCE				•	•	
0025 Beginning Balance						
3400 Other Funds Ltd	1,082,795	1,198,000	1,198,000	3,577,894	3,577,894	
0030 Beginning Balance Adjustment						
3400 Other Funds Ltd	-	300,000	300,000	-	-	
BEGINNING BALANCE						
3400 Other Funds Ltd	1,082,795	1,498,000	1,498,000	3,577,894	3,577,894	
TOTAL BEGINNING BALANCE	\$1,082,795	\$1,498,000	\$1,498,000	\$3,577,894	\$3,577,894	
REVENUE CATEGORIES						
GENERAL FUND APPROPRIATION						
0050 General Fund Appropriation						
8000 General Fund	200,000	1,700,000	1,700,000	-	-	
LICENSES AND FEES						
0205 Business Lic and Fees						
3400 Other Funds Ltd	6,070,432	7,218,016	7,218,016	6,297,550	6,297,550	
CHARGES FOR SERVICES						
0415 Admin and Service Charges						
3400 Other Funds Ltd	1,168,471	-	-	674,712	674,712	
INTEREST EARNINGS						
0605 Interest Income						
3400 Other Funds Ltd	7	1,000	1,000	36,000	36,000	
OTHER						
0975 Other Revenues						
12/17/18		Page 1 of 18		BDV103A - Budg	jet Support - Detail Re	venues & Expenditure

1:39 PM 2019-21 Governor's Budget Teacher Standards and Practices Commission Budget Page 128 BDV103A - Budget Support - Detail Revenues & Expenditures BDV103A

Agency Number: 58400

Cross Reference Number: 58400-000-00-00-00000

Budget Support - Detail Revenues and Expenditures

2019-21 Biennium

**Teacher Standards & Practices Comm** 

Description	2015-17 Actuals	2017-19 Leg Adopted Budget	2017-19 Leg Approved Budget	2019-21 Agency Request Budget	2019-21 Governor's Budget	2019-21 Leg. Adopted Audit
3400 Other Funds Ltd	331	-	6,539	-	-	
TRANSFERS IN						
1010 Transfer In - Intrafund						
3400 Other Funds Ltd	200,000	-	-	-	-	
1060 Transfer from General Fund						
3400 Other Funds Ltd	200,000	1,700,000	1,700,000	-	-	-
TRANSFERS IN						
3400 Other Funds Ltd	400,000	1,700,000	1,700,000	-	-	-
TOTAL TRANSFERS IN	\$400,000	\$1,700,000	\$1,700,000	-	-	
REVENUE CATEGORIES						
8000 General Fund	200,000	1,700,000	1,700,000	-	-	-
3400 Other Funds Ltd	7,639,241	8,919,016	8,925,555	7,008,262	7,008,262	-
TOTAL REVENUE CATEGORIES	\$7,839,241	\$10,619,016	\$10,625,555	\$7,008,262	\$7,008,262	
TRANSFERS OUT						
2010 Transfer Out - Intrafund						
3400 Other Funds Ltd	(200,000)	-	-	-	-	
AVAILABLE REVENUES						
8000 General Fund	200,000	1,700,000	1,700,000	-	-	-
3400 Other Funds Ltd	8,522,036	10,417,016	10,423,555	10,586,156	10,586,156	-
TOTAL AVAILABLE REVENUES	\$8,722,036	\$12,117,016	\$12,123,555	\$10,586,156	\$10,586,156	

**EXPENDITURES** 

**PERSONAL SERVICES** 

**SALARIES & WAGES** 

12/17/18
1:39 PM
2019-21 Governor's Budget
Teacher Standards and Practices Commission
Budget Page 129

Page 2 of 18

BDV103A - Budget Support - Detail Revenues & Expenditures
BDV103A

Agency Number: 58400

Cross Reference Number: 58400-000-00-00-00000

**Teacher Standards & Practices Comm** 

Cross Reference Number: 58400-000-00-00-00000

Agency Number: 58400

Description	2015-17 Actuals	2017-19 Leg Adopted Budget	2017-19 Leg Approved Budget	2019-21 Agency Request Budget	2019-21 Governor's Budget	2019-21 Leg. Adopted Audit
3110 Class/Unclass Sal. and Per Diem	•			•		
3400 Other Funds Ltd	2,461,958	2,922,598	3,007,859	3,039,600	2,858,184	
3160 Temporary Appointments						
3400 Other Funds Ltd	-	11,514	11,514	11,952	11,952	
3170 Overtime Payments						
3400 Other Funds Ltd	59,781	15,943	15,943	16,549	16,549	
3180 Shift Differential						
3400 Other Funds Ltd	631	-	-	-	-	
3190 All Other Differential						
3400 Other Funds Ltd	10,102	-	-	-	-	
SALARIES & WAGES						
3400 Other Funds Ltd	2,532,472	2,950,055	3,035,316	3,068,101	2,886,685	
TOTAL SALARIES & WAGES	\$2,532,472	\$2,950,055	\$3,035,316	\$3,068,101	\$2,886,685	
OTHER PAYROLL EXPENSES						
3210 Empl. Rel. Bd. Assessments						
3400 Other Funds Ltd	987	1,480	1,480	1,464	1,342	
3220 Public Employees' Retire Cont						
3400 Other Funds Ltd	322,994	425,631	427,719	518,018	487,231	
3221 Pension Obligation Bond						
3400 Other Funds Ltd	131,835	141,436	166,942	164,015	164,015	
3230 Social Security Taxes						
3400 Other Funds Ltd	189,902	225,720	225,720	234,713	220,834	
3240 Unemployment Assessments						
7/18		Page 3 of 18		BDV103A - Budç	get Support - Detail Re	venues & Expenditur

2019-21 Governor's Budget
Teacher Standards and Practices Commission
Budget Page 130

BDV103A - Budget Support - Detail Revenues & Expenditures
BDV103A

**Teacher Standards & Practices Comm** 

Agency Number: 58400
Cross Reference Number: 58400-000-00-00-00000

Description	2015-17 Actuals	2017-19 Leg Adopted Budget	2017-19 Leg Approved Budget	2019-21 Agency Request Budget	2019-21 Governor's Budget	2019-21 Leg. Adopted Audit
3400 Other Funds Ltd	1,846	-	-	-	-	
3250 Worker's Comp. Assess. (WCD)						
3400 Other Funds Ltd	1,432	1,860	1,860	1,450	1,334	
3260 Mass Transit Tax						
3400 Other Funds Ltd	15,217	17,239	17,239	18,402	17,530	
3270 Flexible Benefits						
3400 Other Funds Ltd	663,936	865,347	897,432	879,600	809,232	
OTHER PAYROLL EXPENSES						
3400 Other Funds Ltd	1,328,149	1,678,713	1,738,392	1,817,662	1,701,518	
TOTAL OTHER PAYROLL EXPENSES	\$1,328,149	\$1,678,713	\$1,738,392	\$1,817,662	\$1,701,518	
P.S. BUDGET ADJUSTMENTS						
3455 Vacancy Savings						
3400 Other Funds Ltd	-	(122,424)	(122,424)	-	-	
3465 Reconciliation Adjustment						
3400 Other Funds Ltd	-	2,372	2,372	-	2	
P.S. BUDGET ADJUSTMENTS						
3400 Other Funds Ltd	-	(120,052)	(120,052)	-	2	
TOTAL P.S. BUDGET ADJUSTMENTS	-	(\$120,052)	(\$120,052)	-	\$2	
PERSONAL SERVICES						
3400 Other Funds Ltd	3,860,621	4,508,716	4,653,656	4,885,763	4,588,205	
TOTAL PERSONAL SERVICES	\$3,860,621	\$4,508,716	\$4,653,656	\$4,885,763	\$4,588,205	

**SERVICES & SUPPLIES** 

4100 Instate Travel

12/17/18

1:39 PM 2019-21 Governor's Budget Teacher Standards and Practices Commission Budget Page 131 Page 4 of 18

BDV103A - Budget Support - Detail Revenues & Expenditures
BDV103A

**Teacher Standards & Practices Comm** 

Agency Number: 58400
Cross Reference Number: 58400-000-00-00-00000

Description	2015-17 Actuals	2017-19 Leg Adopted Budget	2017-19 Leg Approved Budget	2019-21 Agency Request Budget	2019-21 Governor's Budget	2019-21 Leg. Adopted Audit
3400 Other Funds Ltd	69,088	57,567	57,567	60,050	59,460	
4125 Out of State Travel						
3400 Other Funds Ltd	28,671	9,912	9,912	10,289	10,289	
4150 Employee Training						
3400 Other Funds Ltd	42,470	42,899	42,899	42,314	39,359	
4175 Office Expenses						
3400 Other Funds Ltd	53,308	109,919	109,919	111,770	105,258	
4200 Telecommunications						
3400 Other Funds Ltd	77,236	52,927	52,927	52,508	49,224	
4225 State Gov. Service Charges						
3400 Other Funds Ltd	98,786	292,005	292,005	276,605	244,504	
4250 Data Processing						
3400 Other Funds Ltd	206,604	289,341	289,341	271,019	267,889	
4275 Publicity and Publications						
3400 Other Funds Ltd	4,707	2,319	2,319	2,845	2,407	
4300 Professional Services						
3400 Other Funds Ltd	113,987	178,988	178,988	186,505	186,505	
4315 IT Professional Services						
3400 Other Funds Ltd	-	52,728	52,728	23,683	23,683	
4325 Attorney General						
3400 Other Funds Ltd	532,494	486,853	486,853	584,905	550,103	
4375 Employee Recruitment and Develop						
3400 Other Funds Ltd	11,881	4,815	4,815	5,436	4,998	

12/17/18 1:39 PM Page 5 of 18

BDV103A - Budget Support - Detail Revenues & Expenditures
BDV103A

2019-21 Governor's Budget

Teacher Standards and Practices Commission Budget Page 132

**Teacher Standards & Practices Comm** 

Description	2015-17 Actuals	2017-19 Leg Adopted Budget	2017-19 Leg Approved Budget	2019-21 Agency Request Budget	2019-21 Governor's Budget	2019-21 Leg. Adopted Audit
4400 Dues and Subscriptions						
3400 Other Funds Ltd	18,309	13,408	13,408	14,136	13,698	
4425 Facilities Rental and Taxes						
3400 Other Funds Ltd	316,806	327,262	327,262	354,815	339,698	
4525 Medical Services and Supplies						
3400 Other Funds Ltd	134	-	-	-	-	
4575 Agency Program Related S and S						
3400 Other Funds Ltd	503,486	592,845	592,845	615,373	615,373	
4600 Intra-agency Charges						
3400 Other Funds Ltd	-	230	230	239	239	
4650 Other Services and Supplies						
3400 Other Funds Ltd	281,152	326,405	326,405	332,350	319,870	
4700 Expendable Prop 250 - 5000						
3400 Other Funds Ltd	53,681	30,503	30,503	34,290	31,662	
4715 IT Expendable Property						
3400 Other Funds Ltd	102,872	24,642	24,642	25,578	25,578	
SERVICES & SUPPLIES						
3400 Other Funds Ltd	2,515,672	2,895,568	2,895,568	3,004,710	2,889,797	
TOTAL SERVICES & SUPPLIES	\$2,515,672	\$2,895,568	\$2,895,568	\$3,004,710	\$2,889,797	
SPECIAL PAYMENTS						
6035 Dist to Individuals						
3400 Other Funds Ltd	-	1,557,186	1,557,186	1,463,683	1,463,683	
6060 Intra-Agency Gen Fund Transfer						
/17/18		Page 6 of 18		BDV103A - Budg	get Support - Detail Re	venues & Expenditu

Agency Number: 58400

Cross Reference Number: 58400-000-00-00-00000

**Teacher Standards & Practices Comm** 

Agency Number: 58400
Cross Reference Number: 58400-000-00-00-00000

Description	2015-17 Actuals	2017-19 Leg Adopted Budget	2017-19 Leg Approved Budget	2019-21 Agency Request Budget	2019-21 Governor's Budget	2019-21 Leg. Adopted Audit
8000 General Fund	200,000	1,700,000	1,700,000	-	-	
6085 Other Special Payments						
3400 Other Funds Ltd	199,998	-	-	-	-	
SPECIAL PAYMENTS						
8000 General Fund	200,000	1,700,000	1,700,000	-	-	
3400 Other Funds Ltd	199,998	1,557,186	1,557,186	1,463,683	1,463,683	
TOTAL SPECIAL PAYMENTS	\$399,998	\$3,257,186	\$3,257,186	\$1,463,683	\$1,463,683	
EXPENDITURES						
8000 General Fund	200,000	1,700,000	1,700,000	-	-	
3400 Other Funds Ltd	6,576,291	8,961,470	9,106,410	9,354,156	8,941,685	
TOTAL EXPENDITURES	\$6,776,291	\$10,661,470	\$10,806,410	\$9,354,156	\$8,941,685	
ENDING BALANCE						
3400 Other Funds Ltd	1,945,745	1,455,546	1,317,145	1,232,000	1,644,471	
TOTAL ENDING BALANCE	\$1,945,745	\$1,455,546	\$1,317,145	\$1,232,000	\$1,644,471	
AUTHORIZED POSITIONS						
8150 Class/Unclass Positions	26	27	27	25	23	
TOTAL AUTHORIZED POSITIONS	26	27	27	25	23	
AUTHORIZED FTE	-					
8250 Class/Unclass FTE Positions	24.42	25.71	25.71	24.50	22.50	
TOTAL AUTHORIZED FTE	24.42	25.71	25.71	24.50	22.50	

12/17/18
1:39 PM
2019-21 Governor's Budget
Teacher Standards and Practices Commission
Budget Page 134

**General Program** 

2017-19 Leg 2017-19 Leg 2019-21 Agency 2019-21 Leg. 2015-17 Actuals 2019-21 Description Adopted Budget **Approved** Request Budget Governor's Adopted Audit Budget Budget **BEGINNING BALANCE** 0025 Beginning Balance 3400 Other Funds Ltd 1,082,795 998,000 998,000 1,976,958 1,976,958 0030 Beginning Balance Adjustment 3400 Other Funds Ltd 500,000 500,000 **BEGINNING BALANCE** 1.082.795 1.498.000 1.498.000 1.976.958 1.976.958 3400 Other Funds I td **TOTAL BEGINNING BALANCE** \$1,082,795 \$1,498,000 \$1,498,000 \$1,976,958 \$1,976,958 **REVENUE CATEGORIES LICENSES AND FEES** 0205 Business Lic and Fees 3400 Other Funds Ltd 6.070.432 7.218.016 7.218.016 6.297.550 6.297.550 **CHARGES FOR SERVICES** 0415 Admin and Service Charges 3400 Other Funds Ltd 1,168,471 674,712 674,712 **OTHER** 0975 Other Revenues 331 3400 Other Funds Ltd **REVENUE CATEGORIES** 3400 Other Funds Ltd 7,239,234 7,218,016 7,218,016 6,972,262 6,972,262 **TOTAL REVENUE CATEGORIES** \$7,239,234 \$7,218,016 \$7,218,016 \$6,972,262 \$6,972,262 **AVAILABLE REVENUES** 3400 Other Funds Ltd 8,322,029 8,716,016 8,716,016 8,949,220 8,949,220 12/17/18 Page 8 of 18 BDV103A - Budget Support - Detail Revenues & Expenditures 1:39 PM BDV103A

Agency Number: 58400

Cross Reference Number: 58400-001-00-00-00000

**General Program** 

Description	2015-17 Actuals	2017-19 Leg Adopted Budget	2017-19 Leg Approved Budget	2019-21 Agency Request Budget	2019-21 Governor's Budget	2019-21 Leg. Adopted Audit
TOTAL AVAILABLE REVENUES	\$8,322,029	\$8,716,016	\$8,716,016	\$8,949,220	\$8,949,220	
EXPENDITURES						
PERSONAL SERVICES						
SALARIES & WAGES						
3110 Class/Unclass Sal. and Per Diem						
3400 Other Funds Ltd	2,461,958	2,845,678	2,930,006	2,957,784	2,776,368	
3160 Temporary Appointments						
3400 Other Funds Ltd	-	11,514	11,514	11,952	11,952	
3170 Overtime Payments						
3400 Other Funds Ltd	59,781	15,943	15,943	16,549	16,549	
3180 Shift Differential						
3400 Other Funds Ltd	631	-	-	-	-	
3190 All Other Differential						
3400 Other Funds Ltd	10,102	-	-	-	-	
SALARIES & WAGES						
3400 Other Funds Ltd	2,532,472	2,873,135	2,957,463	2,986,285	2,804,869	
TOTAL SALARIES & WAGES	\$2,532,472	\$2,873,135	\$2,957,463	\$2,986,285	\$2,804,869	
OTHER PAYROLL EXPENSES						
3210 Empl. Rel. Bd. Assessments						
3400 Other Funds Ltd	987	1,423	1,423	1,403	1,281	
3220 Public Employees' Retire Cont						
3400 Other Funds Ltd	322,994	415,562	417,650	504,134	473,347	
3221 Pension Obligation Bond						
12/17/18 1:39 PM		Page 9 of 18		BDV103A - Budç	get Support - Detail Re	venues & Expenditure

Agency Number: 58400

Cross Reference Number: 58400-001-00-00-00000

1:39 PM 2019-21 Governor's Budget Teacher Standards and Practices Commission Budget Page 136 **Budget Support - Detail Revenues and Expenditures 2019-21 Biennium General Program** 

Cross Reference Number: 58400-001-00-00-00000

Agency Number: 58400

Description	2015-17 Actuals	2017-19 Leg Adopted Budget	2017-19 Leg Approved Budget	2019-21 Agency Request Budget	2019-21 Governor's Budget	2019-21 Leg. Adopted Audit
3400 Other Funds Ltd	131,835	141,436	162,572	159,404	159,404	
3230 Social Security Taxes						
3400 Other Funds Ltd	189,902	219,836	219,836	228,454	214,575	
3240 Unemployment Assessments						
3400 Other Funds Ltd	1,846	-	-	-	-	
3250 Worker's Comp. Assess. (WCD)						
3400 Other Funds Ltd	1,432	1,791	1,791	1,392	1,276	
3260 Mass Transit Tax						
3400 Other Funds Ltd	15,217	17,239	17,239	17,911	17,039	
3270 Flexible Benefits						
3400 Other Funds Ltd	663,936	832,011	862,860	844,416	774,048	
OTHER PAYROLL EXPENSES						
3400 Other Funds Ltd	1,328,149	1,629,298	1,683,371	1,757,114	1,640,970	
TOTAL OTHER PAYROLL EXPENSES	\$1,328,149	\$1,629,298	\$1,683,371	\$1,757,114	\$1,640,970	
P.S. BUDGET ADJUSTMENTS						
3455 Vacancy Savings						
3400 Other Funds Ltd	-	(122,424)	(122,424)	-	-	
3465 Reconciliation Adjustment						
3400 Other Funds Ltd	-	4,114	4,114	-	2	
P.S. BUDGET ADJUSTMENTS						
3400 Other Funds Ltd	-	(118,310)	(118,310)	-	2	
TOTAL P.S. BUDGET ADJUSTMENTS	-	(\$118,310)	(\$118,310)	-	\$2	

Page 10 of 18

**PERSONAL SERVICES** 

Budget Page 137

12/17/18

1:39 PM 2019-21 Governor's Budget **Teacher Standards and Practices Commission** 

BDV103A - Budget Support - Detail Revenues & Expenditures BDV103A

Budget Support - Detail Revenues and Expenditures 2019-21 Biennium General Program Cross Reference Number: 58400-001-00-00-00000

Agency Number: 58400

Description	2015-17 Actuals	2017-19 Leg Adopted Budget	2017-19 Leg Approved Budget	2019-21 Agency Request Budget	2019-21 Governor's Budget	2019-21 Leg. Adopted Audit
3400 Other Funds Ltd	3,860,621	4,384,123	4,522,524	4,743,399	4,445,841	-
TOTAL PERSONAL SERVICES	\$3,860,621	\$4,384,123	\$4,522,524	\$4,743,399	\$4,445,841	
SERVICES & SUPPLIES						
4100 Instate Travel						
3400 Other Funds Ltd	69,088	57,281	57,281	59,753	59,163	-
4125 Out of State Travel						
3400 Other Funds Ltd	28,671	9,912	9,912	10,289	10,289	-
4150 Employee Training						
3400 Other Funds Ltd	42,470	41,476	41,476	40,837	37,882	-
4175 Office Expenses						
3400 Other Funds Ltd	53,308	108,126	108,126	109,909	103,397	-
4200 Telecommunications						
3400 Other Funds Ltd	77,236	51,345	51,345	50,866	47,582	-
4225 State Gov. Service Charges						
3400 Other Funds Ltd	98,786	292,005	292,005	276,605	244,504	-
4250 Data Processing						
3400 Other Funds Ltd	206,604	282,069	282,069	263,471	260,341	-
4275 Publicity and Publications						
3400 Other Funds Ltd	4,707	2,108	2,108	2,626	2,188	-
4300 Professional Services						
3400 Other Funds Ltd	113,987	178,988	178,988	186,505	186,505	-

52,728

Page 11 of 18

52,728

12/17/18 1:39 PM 2019-21 Governor's Budget

4315 IT Professional Services

3400 Other Funds Ltd

Teacher Standards and Practices Commission

Budget Page 138

BDV103A - Budget Support - Detail Revenues & Expenditures
BDV103A

23,683

23,683

Budget Support - Detail Revenues and Expenditures 2019-21 Biennium General Program

Cross Reference Number: 58400-001-00-00-00000

Agency Number: 58400

Description	2015-17 Actuals	2017-19 Leg Adopted Budget	2017-19 Leg Approved Budget	2019-21 Agency Request Budget	2019-21 Governor's Budget	2019-21 Leg. Adopted Audit
4325 Attorney General	•					
3400 Other Funds Ltd	532,494	486,853	486,853	584,905	550,103	
4375 Employee Recruitment and Develop						
3400 Other Funds Ltd	11,881	4,604	4,604	5,217	4,779	
4400 Dues and Subscriptions						
3400 Other Funds Ltd	18,309	13,197	13,197	13,917	13,479	
4425 Facilities Rental and Taxes						
3400 Other Funds Ltd	316,806	327,262	327,262	354,815	339,698	
4525 Medical Services and Supplies						
3400 Other Funds Ltd	134	-	-	-	-	
4575 Agency Program Related S and S						
3400 Other Funds Ltd	503,486	592,845	592,845	615,373	615,373	
4600 Intra-agency Charges						
3400 Other Funds Ltd	-	230	230	239	239	
4650 Other Services and Supplies						
3400 Other Funds Ltd	281,152	322,439	322,439	328,451	315,971	
4700 Expendable Prop 250 - 5000						
3400 Other Funds Ltd	53,681	29,237	29,237	32,976	30,348	
4715 IT Expendable Property						
3400 Other Funds Ltd	102,872	24,642	24,642	25,578	25,578	
SERVICES & SUPPLIES						
3400 Other Funds Ltd	2,515,672	2,877,347	2,877,347	2,986,015	2,871,102	
TOTAL SERVICES & SUPPLIES	\$2,515,672	\$2,877,347	\$2,877,347	\$2,986,015	\$2,871,102	

1:39 PM 2019-21 Governor's Budget Teacher Standards and Practices Commission Budget Page 139

12/17/18

Page 12 of 18

BDV103A - Budget Support - Detail Revenues & Expenditures
BDV103A

**TOTAL AUTHORIZED FTE** 

Budget Support - Detail Revenues and Expenditures 2019-21 Biennium General Program Cross Reference Number: 58400-001-00-00-00000

Agency Number: 58400

Description	2015-17 Actuals	2017-19 Leg Adopted Budget	2017-19 Leg Approved Budget	2019-21 Agency Request Budget	2019-21 Governor's Budget	2019-21 Leg. Adopted Audit
EXPENDITURES	•				,	
3400 Other Funds Ltd	6,376,293	7,261,470	7,399,871	7,729,414	7,316,943	-
TOTAL EXPENDITURES	\$6,376,293	\$7,261,470	\$7,399,871	\$7,729,414	\$7,316,943	
ENDING BALANCE						
3400 Other Funds Ltd	1,945,736	1,454,546	1,316,145	1,219,806	1,632,277	-
TOTAL ENDING BALANCE	\$1,945,736	\$1,454,546	\$1,316,145	\$1,219,806	\$1,632,277	
AUTHORIZED POSITIONS						
8150 Class/Unclass Positions	26	26	26	24	22	-
TOTAL AUTHORIZED POSITIONS	26	26	26	24	22	
AUTHORIZED FTE						
8250 Class/Unclass FTE Positions	24.42	24.71	24.71	23.50	21.50	-

24.71

24.71

23.50

24.42

21.50

Agency Number: 58400
Cross Reference Number: 58400-002-00-00-00000

**Budget Support - Detail Revenues and Expenditures 2019-21 Biennium** 

**Teacher Education Program Accreditation** 

Description	2015-17 Actuals	2017-19 Leg Adopted Budget	2017-19 Leg Approved Budget	2019-21 Agency Request Budget	2019-21 Governor's Budget	2019-21 Leg. Adopted Audit
BEGINNING BALANCE	•	,		•		
0025 Beginning Balance						
3400 Other Funds Ltd	-	200,000	200,000	1,600,936	1,600,936	
0030 Beginning Balance Adjustment						
3400 Other Funds Ltd	-	(200,000)	(200,000)	-	-	
BEGINNING BALANCE						
3400 Other Funds Ltd	-	-	-	1,600,936	1,600,936	
TOTAL BEGINNING BALANCE	-	-	-	\$1,600,936	\$1,600,936	
REVENUE CATEGORIES						
GENERAL FUND APPROPRIATION						
0050 General Fund Appropriation						
8000 General Fund	200,000	1,700,000	1,700,000	-	-	
INTEREST EARNINGS						
0605 Interest Income						
3400 Other Funds Ltd	7	1,000	1,000	36,000	36,000	
OTHER						
0975 Other Revenues						
3400 Other Funds Ltd	-	-	6,539	-	-	
TRANSFERS IN						
1010 Transfer In - Intrafund						
3400 Other Funds Ltd	200,000	-	-	-	-	
1060 Transfer from General Fund						
3400 Other Funds Ltd	200,000	1,700,000	1,700,000	-	-	
12/17/18		Page 14 of 18		DDV402A Dude	set Support - Detail Re	

12/17/18 1:39 PM Page 14 of 18

BDV103A - Budget Support - Detail Revenues & Expenditures
BDV103A

2019-21 Governor's Budget

Teacher Standards and Practices Commission

Budget Page 141

Agency Number: 58400 **Budget Support - Detail Revenues and Expenditures** Cross Reference Number: 58400-002-00-00-00000

**2019-21 Biennium** 

**Teacher Education Program Accreditation** 

Description	2015-17 Actuals	2017-19 Leg Adopted Budget	2017-19 Leg Approved Budget	2019-21 Agency Request Budget	2019-21 Governor's Budget	2019-21 Leg. Adopted Audit
TRANSFERS IN	•					
3400 Other Funds Ltd	400,000	1,700,000	1,700,000	-	-	
TOTAL TRANSFERS IN	\$400,000	\$1,700,000	\$1,700,000	-	-	
REVENUE CATEGORIES						
8000 General Fund	200,000	1,700,000	1,700,000	-	-	
3400 Other Funds Ltd	400,007	1,701,000	1,707,539	36,000	36,000	
TOTAL REVENUE CATEGORIES	\$600,007	\$3,401,000	\$3,407,539	\$36,000	\$36,000	
TRANSFERS OUT						
2010 Transfer Out - Intrafund						
3400 Other Funds Ltd	(200,000)	-	-	-	-	
AVAILABLE REVENUES						
8000 General Fund	200,000	1,700,000	1,700,000	-	-	
3400 Other Funds Ltd	200,007	1,701,000	1,707,539	1,636,936	1,636,936	
TOTAL AVAILABLE REVENUES	\$400,007	\$3,401,000	\$3,407,539	\$1,636,936	\$1,636,936	
EXPENDITURES						
PERSONAL SERVICES						
SALARIES & WAGES						
3110 Class/Unclass Sal. and Per Diem						
3400 Other Funds Ltd	-	76,920	77,853	81,816	81,816	
OTHER PAYROLL EXPENSES						
3210 Empl. Rel. Bd. Assessments						
3400 Other Funds Ltd	-	57	57	61	61	
3220 Public Employees' Retire Cont						
12/17/18		Page 15 of 18		BDV103A - Budg	get Support - Detail Re	venues & Expenditure
1:39 PM						BDV103

2019-21 Governor's Budget Teacher Standards and Practices Commission Budget Page 142

**Teacher Education Program Accreditation** 

Description	2015-17 Actuals	2017-19 Leg Adopted Budget	2017-19 Leg Approved Budget	2019-21 Agency Request Budget	2019-21 Governor's Budget	2019-21 Leg. Adopted Audit
3400 Other Funds Ltd	-	10,069	10,069	13,884	13,884	-
3221 Pension Obligation Bond						
3400 Other Funds Ltd	-	-	4,370	4,611	4,611	-
3230 Social Security Taxes						
3400 Other Funds Ltd	-	5,884	5,884	6,259	6,259	-
3250 Worker's Comp. Assess. (WCD)						
3400 Other Funds Ltd	-	69	69	58	58	-
3260 Mass Transit Tax						
3400 Other Funds Ltd	-	-	-	491	491	-
3270 Flexible Benefits						
3400 Other Funds Ltd	-	33,336	34,572	35,184	35,184	-
OTHER PAYROLL EXPENSES						
3400 Other Funds Ltd	-	49,415	55,021	60,548	60,548	-
TOTAL OTHER PAYROLL EXPENSES		\$49,415	\$55,021	\$60,548	\$60,548	
P.S. BUDGET ADJUSTMENTS						
3465 Reconciliation Adjustment						
3400 Other Funds Ltd	-	(1,742)	(1,742)	-	-	-
PERSONAL SERVICES						
3400 Other Funds Ltd	-	124,593	131,132	142,364	142,364	-
TOTAL PERSONAL SERVICES		\$124,593	\$131,132	\$142,364	\$142,364	
SERVICES & SUPPLIES						
4100 Instate Travel						
3400 Other Funds Ltd	-	286	286	297	297	-
12/17/18		Page 16 of 18		BDV103A - Bud	get Support - Detail Re	venues & Expenditures

1:39 PM 2019-21 Governor's Budget Teacher Standards and Practices Commission Budget Page 143 BDV103A - Budget Support - Detail Revenues & Expenditures BDV103A

Agency Number: 58400

Cross Reference Number: 58400-002-00-00-00000

**Teacher Education Program Accreditation** 

Agency Number: 58400
Cross Reference Number: 58400-002-00-00-00000

Description	2015-17 Actuals	2017-19 Leg Adopted Budget	2017-19 Leg Approved Budget	2019-21 Agency Request Budget	2019-21 Governor's Budget	2019-21 Leg. Adopted Audit
4150 Employee Training	•	,		•	,	
3400 Other Funds Ltd	-	1,423	1,423	1,477	1,477	-
4175 Office Expenses						
3400 Other Funds Ltd	-	1,793	1,793	1,861	1,861	
4200 Telecommunications						
3400 Other Funds Ltd	-	1,582	1,582	1,642	1,642	
4250 Data Processing						
3400 Other Funds Ltd	-	7,272	7,272	7,548	7,548	
4275 Publicity and Publications						
3400 Other Funds Ltd	-	. 211	211	219	219	
4375 Employee Recruitment and Develop						
3400 Other Funds Ltd	-	. 211	211	219	219	
4400 Dues and Subscriptions						
3400 Other Funds Ltd	-	211	211	219	219	
4650 Other Services and Supplies						
3400 Other Funds Ltd	-	3,966	3,966	3,899	3,899	
4700 Expendable Prop 250 - 5000						
3400 Other Funds Ltd	-	1,266	1,266	1,314	1,314	
SERVICES & SUPPLIES						
3400 Other Funds Ltd	-	18,221	18,221	18,695	18,695	
TOTAL SERVICES & SUPPLIES		\$18,221	\$18,221	\$18,695	\$18,695	

**SPECIAL PAYMENTS** 

12/17/18

6035 Dist to Individuals

1:39 PM 2019-21 Governor's Budget Teacher Standards and Practices Commission Budget Page 144 Page 17 of 18

BDV103A - Budget Support - Detail Revenues & Expenditures
BDV103A

**Teacher Education Program Accreditation** 

Agency Number: 58400
Cross Reference Number: 58400-002-00-00-00000

Description	2015-17 Actuals	2017-19 Leg Adopted Budget	2017-19 Leg Approved Budget	2019-21 Agency Request Budget	2019-21 Governor's Budget	2019-21 Leg. Adopted Audit
3400 Other Funds Ltd	-	1,557,186	1,557,186	1,463,683	1,463,683	
6060 Intra-Agency Gen Fund Transfer						
8000 General Fund	200,000	1,700,000	1,700,000	-	-	
6085 Other Special Payments						
3400 Other Funds Ltd	199,998	-	-	-	-	
SPECIAL PAYMENTS						
8000 General Fund	200,000	1,700,000	1,700,000	-	-	
3400 Other Funds Ltd	199,998	1,557,186	1,557,186	1,463,683	1,463,683	
TOTAL SPECIAL PAYMENTS	\$399,998	\$3,257,186	\$3,257,186	\$1,463,683	\$1,463,683	
EXPENDITURES						
8000 General Fund	200,000	1,700,000	1,700,000	-	-	
3400 Other Funds Ltd	199,998	1,700,000	1,706,539	1,624,742	1,624,742	
TOTAL EXPENDITURES	\$399,998	\$3,400,000	\$3,406,539	\$1,624,742	\$1,624,742	
ENDING BALANCE						
3400 Other Funds Ltd	9	1,000	1,000	12,194	12,194	
TOTAL ENDING BALANCE	\$9	\$1,000	\$1,000	\$12,194	\$12,194	
AUTHORIZED POSITIONS						
8150 Class/Unclass Positions	-	1	1	1	1	
TOTAL AUTHORIZED POSITIONS	-	1	1	1	1	
AUTHORIZED FTE						
8250 Class/Unclass FTE Positions	-	1.00	1.00	1.00	1.00	
TOTAL AUTHORIZED FTE	-	1.00	1.00	1.00	1.00	

Page 18 of 18

12/17/18
1:39 PM
2019-21 Governor's Budget
Teacher Standards and Practices Commission
Budget Page 145

BDV103A - Budget Support - Detail Revenues & Expenditures BDV103A

Version / Column Comparison Report - Detail 2019-21 Biennium

Cross Reference Number: 58400-001-00-00-00000

**General Program** 

Description	Agency Request Budget (V-01) 2019-21 Base Budget	Governor's Budget (Y-01) 2019-21 Base Budget	Column 2 minus Column 1	% Change from Column 1 to Column 2
	Column 1	Column 2		
BEGINNING BALANCE	<u>'</u>			
0025 Beginning Balance				
3400 Other Funds Ltd	1,976,958	1,976,958	0	-
REVENUE CATEGORIES				
LICENSES AND FEES				
0205 Business Lic and Fees				
3400 Other Funds Ltd	6,297,550	6,297,550	0	-
CHARGES FOR SERVICES				
0415 Admin and Service Charges				
3400 Other Funds Ltd	674,712	674,712	0	-
TOTAL REVENUES				
3400 Other Funds Ltd	6,972,262	6,972,262	0	-
AVAILABLE REVENUES				
3400 Other Funds Ltd	8,949,220	8,949,220	0	_
EXPENDITURES				
PERSONAL SERVICES				
SALARIES & WAGES				
3110 Class/Unclass Sal. and Per Diem				
3400 Other Funds Ltd	2,812,392	2,812,392	0	_
3160 Temporary Appointments				
3400 Other Funds Ltd	11,514	11,514	0	_
3170 Overtime Payments	,-	,-	·	
3400 Other Funds Ltd	15,943	15,943	0	-
TOTAL SALARIES & WAGES		2,2.2	o .	
12/17/18	Page 1 of 8	8	ANA100A - Version / Col	umn Comparison Report - Detail
1:39 PM				ANA100A

1:39 PM 2019-21 Governor's Budget Teacher Standards and Practices Commission Budget Page 146

**Version / Column Comparison Report - Detail 2019-21 Biennium General Program** 

Cross Reference Number: 58400-001-00-00-00000

Description	Agency Request Budget (V-01) 2019-21 Base Budget	Governor's Budget (Y-01) 2019-21 Base Budget	Column 2 minus Column 1	% Change from Column 1 to Column 2
	Column 1	Column 2		
3400 Other Funds Ltd	2,839,849	2,839,849	0	-
OTHER PAYROLL EXPENSES				
3210 Empl. Rel. Bd. Assessments				
3400 Other Funds Ltd	1,281	1,281	0	-
3220 Public Employees' Retire Cont				
3400 Other Funds Ltd	479,357	479,357	0	-
3221 Pension Obligation Bond				
3400 Other Funds Ltd	162,572	162,572	0	-
3230 Social Security Taxes				
3400 Other Funds Ltd	217,251	217,251	0	-
3250 Worker's Comp. Assess. (WCD)				
3400 Other Funds Ltd	1,276	1,276	0	-
3260 Mass Transit Tax				
3400 Other Funds Ltd	17,239	17,239	0	-
3270 Flexible Benefits				
3400 Other Funds Ltd	774,048	774,048	0	-
TOTAL OTHER PAYROLL EXPENSES				
3400 Other Funds Ltd	1,653,024	1,653,024	0	-
P.S. BUDGET ADJUSTMENTS				
3455 Vacancy Savings				
3400 Other Funds Ltd	(122,424)	(122,424)	0	-
TOTAL PERSONAL SERVICES				
3400 Other Funds Ltd	4,370,449	4,370,449	0	-
SERVICES & SUPPLIES				
7/18	Page 2 of 8	8	ANA100A - Version / Col	umn Comparison Report - Deta

1:39 PM 2019-21 Governor's Budget **Teacher Standards and Practices Commission** Budget Page 147

**Version / Column Comparison Report - Detail 2019-21 Biennium General Program** 

Cross Reference Number: 58400-001-00-00-00000

Description	Agency Request Budget (V-01) 2019-21 Base Budget	Governor's Budget (Y-01) 2019-21 Base Budget	Column 2 minus Column 1	% Change from Column 1 to Column 2
	Column 1	Column 2		
4100 Instate Travel	,			
3400 Other Funds Ltd	57,281	57,281	0	-
4125 Out of State Travel				
3400 Other Funds Ltd	9,912	9,912	0	-
4150 Employee Training				
3400 Other Funds Ltd	41,476	41,476	0	-
4175 Office Expenses				
3400 Other Funds Ltd	108,126	108,126	0	-
4200 Telecommunications				
3400 Other Funds Ltd	51,345	51,345	0	-
4225 State Gov. Service Charges				
3400 Other Funds Ltd	292,005	292,005	0	-
4250 Data Processing				
3400 Other Funds Ltd	282,069	282,069	0	-
4275 Publicity and Publications				
3400 Other Funds Ltd	2,108	2,108	0	-
4300 Professional Services				
3400 Other Funds Ltd	178,988	178,988	0	-
4315 IT Professional Services				
3400 Other Funds Ltd	52,728	52,728	0	-
4325 Attorney General				
3400 Other Funds Ltd	486,853	486,853	0	-
4375 Employee Recruitment and Develop				
3400 Other Funds Ltd	4,604	4,604	0	-
/18	Page 3 of	8	ANA100A - Version / Col	umn Comparison Report - Detai

1:39 PM

2019-21 Governor's Budget **Teacher Standards and Practices Commission** 

Budget Page 148

Agency Number: 58400

Cross Reference Number: 58400-001-00-00-00000

Version / Column Comparison Report - Detail 2019-21 Biennium General Program

Description	Agency Request Budget (V-01) 2019-21 Base Budget	Governor's Budget (Y-01) 2019-21 Base Budget	Column 2 minus Column 1	% Change from Column 1 to Column 2
	Column 1	Column 2		
4400 Dues and Subscriptions	·			
3400 Other Funds Ltd	13,197	13,197	0	-
4425 Facilities Rental and Taxes				
3400 Other Funds Ltd	327,262	327,262	0	-
4575 Agency Program Related S and S				
3400 Other Funds Ltd	592,845	592,845	0	-
4600 Intra-agency Charges				
3400 Other Funds Ltd	230	230	0	-
4650 Other Services and Supplies				
3400 Other Funds Ltd	322,439	322,439	0	-
4700 Expendable Prop 250 - 5000				
3400 Other Funds Ltd	29,237	29,237	0	-
4715 IT Expendable Property				
3400 Other Funds Ltd	24,642	24,642	0	-
<b>TOTAL SERVICES &amp; SUPPLIES</b>				
3400 Other Funds Ltd	2,877,347	2,877,347	0	-
TOTAL EXPENDITURES				
3400 Other Funds Ltd	7,247,796	7,247,796	0	-
ENDING BALANCE				
3400 Other Funds Ltd	1,701,424	1,701,424	0	-
AUTHORIZED POSITIONS				
8150 Class/Unclass Positions	22	22	0	-
AUTHORIZED FTE				
8250 Class/Unclass FTE Positions	21.50	21.50	0	-

1:39 PM 2019-21 Governor's Budget Teacher Standards and Practices Commission Budget Page 149

12/17/18

Page 4 of 8

ANA100A - Version / Column Comparison Report - Detail

Agency Number: 58400

Cross Reference Number:58400-002-00-00-00000

Version / Column Comparison Report - Detail 2019-21 Biennium

**Teacher Education Program Accreditation** 

Description	Agency Request Budget (V-01) 2019-21 Base Budget	Governor's Budget (Y-01) 2019-21 Base Budget	Column 2 minus Column 1	% Change from Column 1 to Column 2
	Column 1	Column 2		
BEGINNING BALANCE	•			
0025 Beginning Balance				
3400 Other Funds Ltd	1,600,936	1,600,936	0	-
REVENUE CATEGORIES				
GENERAL FUND APPROPRIATION				
0050 General Fund Appropriation				
8000 General Fund	1,700,000	1,700,000	0	-
INTEREST EARNINGS				
0605 Interest Income				
3400 Other Funds Ltd	36,000	36,000	0	-
TOTAL REVENUES				
8000 General Fund	1,700,000	1,700,000	0	-
3400 Other Funds Ltd	36,000	36,000	0	-
TOTAL REVENUES	\$1,736,000	\$1,736,000	0	-
AVAILABLE REVENUES				
8000 General Fund	1,700,000	1,700,000	0	-
3400 Other Funds Ltd	1,636,936	1,636,936	0	-
TOTAL AVAILABLE REVENUES	\$3,336,936	\$3,336,936	0	-
EXPENDITURES				
PERSONAL SERVICES				
SALARIES & WAGES				
3110 Class/Unclass Sal. and Per Diem				
3400 Other Funds Ltd	81,816	81,816	0	-
OTHER PAYROLL EXPENSES				
12/17/18	Page 5 of 8	8	ANA100A - Version / Col	umn Comparison Report - Detai
1:39 PM				ANA100A

2019-21 Governor's Budget
Teacher Standards and Practices Commission
Budget Page 150

Version / Column Comparison Report - Detail 2019-21 Biennium

Cross Reference Number: 58400-002-00-00-00000

**Teacher Education Program Accreditation** 

Description	Agency Request Budget (V-01) 2019-21 Base Budget	Governor's Budget (Y-01) 2019-21 Base Budget	Column 2 minus Column 1	% Change from Column 1 to Column 2
	Column 1	Column 2		
3210 Empl. Rel. Bd. Assessments	<u> </u>			
3400 Other Funds Ltd	61	61	0	-
3220 Public Employees' Retire Cont				
3400 Other Funds Ltd	13,884	13,884	0	-
3221 Pension Obligation Bond				
3400 Other Funds Ltd	4,370	4,370	0	-
3230 Social Security Taxes				
3400 Other Funds Ltd	6,259	6,259	0	-
3250 Worker's Comp. Assess. (WCD)				
3400 Other Funds Ltd	58	58	0	-
3270 Flexible Benefits				
3400 Other Funds Ltd	35,184	35,184	0	-
TOTAL OTHER PAYROLL EXPENSES				
3400 Other Funds Ltd	59,816	59,816	0	-
TOTAL PERSONAL SERVICES				
3400 Other Funds Ltd	141,632	141,632	0	-
SERVICES & SUPPLIES				
4100 Instate Travel				
3400 Other Funds Ltd	286	286	0	-
4150 Employee Training				
3400 Other Funds Ltd	1,423	1,423	0	-
4175 Office Expenses				
3400 Other Funds Ltd	1,793	1,793	0	-
4200 Telecommunications				
17/18	Page 6 of	8	ANA100A - Version / Col	umn Comparison Report - Detai

12/17/18

Page 6 of 8

ANA100A - Version / Column Comparison Report - Detail

1:39 PM

2019-21 Governor's Budget

**Teacher Standards and Practices Commission** 

Budget Page 151

Agency Number: 58400 Cross Reference Number: 58400-002-00-00-00000

**Version / Column Comparison Report - Detail 2019-21 Biennium** 

**Teacher Education Program Accreditation** 

Description	Agency Request Budget (V-01) 2019-21 Base Budget	Governor's Budget (Y-01) 2019-21 Base Budget	Column 2 minus Column 1	% Change from Column 1 to Column 2
	Column 1	Column 2		
3400 Other Funds Ltd	1,582	1,582	0	-
4250 Data Processing				
3400 Other Funds Ltd	7,272	7,272	0	-
4275 Publicity and Publications				
3400 Other Funds Ltd	211	211	0	-
4375 Employee Recruitment and Develop				
3400 Other Funds Ltd	211	211	0	-
4400 Dues and Subscriptions				
3400 Other Funds Ltd	211	211	0	-
4650 Other Services and Supplies				
3400 Other Funds Ltd	3,966	3,966	0	-
4700 Expendable Prop 250 - 5000				
3400 Other Funds Ltd	1,266	1,266	0	-
TOTAL SERVICES & SUPPLIES				
3400 Other Funds Ltd	18,221	18,221	0	-
SPECIAL PAYMENTS				
6035 Dist to Individuals				
3400 Other Funds Ltd	1,557,186	1,557,186	0	-
6060 Intra-Agency Gen Fund Transfer				
8000 General Fund	1,700,000	1,700,000	0	-
TOTAL SPECIAL PAYMENTS				
8000 General Fund	1,700,000	1,700,000	0	-
3400 Other Funds Ltd	1,557,186	1,557,186	0	-
TOTAL SPECIAL PAYMENTS	\$3,257,186	\$3,257,186	0	•

12/17/18 Page 7 of 8

1:39 PM

2019-21 Governor's Budget **Teacher Standards and Practices Commission** 

Budget Page 152

ANA100A - Version / Column Comparison Report - Detail

Agency Number: 58400
Cross Reference Number:58400-002-00-00-00000

Version / Column Comparison Report - Detail 2019-21 Biennium

**Teacher Education Program Accreditation** 

Description	Agency Request Budget (V-01) 2019-21 Base Budget	Governor's Budget (Y-01) 2019-21 Base Budget	Column 2 minus Column 1	% Change from Column 1 to Column 2
	Column 1	Column 2		
TOTAL EXPENDITURES				
8000 General Fund	1,700,000	1,700,000	0	-
3400 Other Funds Ltd	1,717,039	1,717,039	0	-
TOTAL EXPENDITURES	\$3,417,039	\$3,417,039	0	-
ENDING BALANCE				
3400 Other Funds Ltd	(80,103)	(80,103)	0	-
AUTHORIZED POSITIONS				
8150 Class/Unclass Positions	1	1	0	-
AUTHORIZED FTE				
8250 Class/Unclass FTE Positions	1.00	1.00	0	-

12/17/18

Package Comparison Report - Detail Cross Reference Number: 58400-001-00-00-00000 Package: Non-PICS Psnl Svc / Vacancy Factor **2019-21 Biennium** 

**General Program** Pkg Group: ESS Pkg Type: 010 Pkg Number: 010

Description	Agency Request Budget (V-01)	Governor's Budget (Y-01)	Column 2 Minus Column 1	% Change from Column 1 to Column 2
	Column 1	Column 2	-	
EXPENDITURES	•	•		
PERSONAL SERVICES				
SALARIES & WAGES				
3160 Temporary Appointments				
3400 Other Funds Ltd	438	438	0	0.00%
3170 Overtime Payments				
3400 Other Funds Ltd	606	606	0	0.00%
SALARIES & WAGES				
3400 Other Funds Ltd	1,044	1,044	0	0.00%
TOTAL SALARIES & WAGES	\$1,044	\$1,044	\$0	0.00%
OTHER PAYROLL EXPENSES				
3220 Public Employees Retire Cont				
3400 Other Funds Ltd	103	103	0	0.00%
3221 Pension Obligation Bond				
3400 Other Funds Ltd	(3,168)	(3,168)	0	0.00%
3230 Social Security Taxes				
3400 Other Funds Ltd	80	80	0	0.00%
3260 Mass Transit Tax				
3400 Other Funds Ltd	(200)	(200)	0	0.00%
40/47/40		4 (40	4114444 B	

12/17/18

Page 1 of 18

ANA101A - Package Comparison Report - Detail

Agency Number: 58400

ANA101A

1:39 PM 2019-21 Governor's Budget **Teacher Standards and Practices Commission** Budget Page 154

Cross Reference Number: 58400-001-00-00-00000 Package: Non-PICS Psnl Svc / Vacancy Factor Pkg Group: ESS Pkg Type: 010 Pkg Number: 010

Agency Number: 58400

Description	Agency Request Budget (V-01)	Governor's Budget (Y-01)	Column 2 Minus Column 1	% Change from Column 1 to Column 2
	Column 1	Column 2		
OTHER PAYROLL EXPENSES				
3400 Other Funds Ltd	(3,185)	(3,185)	0	0.00%
TOTAL OTHER PAYROLL EXPENSES	(\$3,185)	(\$3,185)	\$0	0.00%
P.S. BUDGET ADJUSTMENTS				
3455 Vacancy Savings				
3400 Other Funds Ltd	122,424	122,424	0	0.00%
P.S. BUDGET ADJUSTMENTS				
3400 Other Funds Ltd	122,424	122,424	0	0.00%
TOTAL P.S. BUDGET ADJUSTMENTS	\$122,424	\$122,424	\$0	0.00%
PERSONAL SERVICES				
3400 Other Funds Ltd	120,283	120,283	0	0.00%
TOTAL PERSONAL SERVICES	\$120,283	\$120,283	\$0	0.00%
EXPENDITURES				
3400 Other Funds Ltd	120,283	120,283	0	0.00%
TOTAL EXPENDITURES	\$120,283	\$120,283	\$0	0.00%
ENDING BALANCE				
3400 Other Funds Ltd	(120,283)	(120,283)	0	0.00%
TOTAL ENDING BALANCE	(\$120,283)	(\$120,283)	\$0	0.00%

12/17/18 Page 2 of 18 ANA101A - Package Comparison Report - Detail ANA101A

Cross Reference Number: 58400-001-00-00-00000

Package: Phase-out Pgm & One-time Costs

Agency Number: 58400

Pkg Group: ESS Pkg Type: 020 Pkg Number: 022

Description	Agency Request Budget (V-01)	Governor's Budget (Y-01)	Column 2 Minus Column 1	% Change from Column 1 to Column 2
	Column 1	Column 2		
EXPENDITURES				•
SERVICES & SUPPLIES				
4100 Instate Travel				
3400 Other Funds Ltd	(284)	(284)	0	0.00%
4150 Employee Training				
3400 Other Funds Ltd	(4,981)	(4,981)	0	0.00%
4175 Office Expenses				
3400 Other Funds Ltd	(5,827)	(5,827)	0	0.00%
4200 Telecommunications				
3400 Other Funds Ltd	(5,505)	(5,505)	0	0.00%
4250 Data Processing				
3400 Other Funds Ltd	(29,088)	(29,088)	0	0.00%
4315 IT Professional Services				
3400 Other Funds Ltd	(30,000)	(30,000)	0	0.00%
4400 Dues and Subscriptions				
3400 Other Funds Ltd	(211)	(211)	0	0.00%
4650 Other Services and Supplies				
3400 Other Funds Ltd	(13,080)	(13,080)	0	0.00%
SERVICES & SUPPLIES				

12/17/18

Page 3 of 18

ANA101A - Package Comparison Report - Detail
ANA101A

1:39 PM

2019-21 Governor's Budget
Teacher Standards and Practices Commission
Budget Page 156

Agency Number: 58400
Cross Reference Number: 58400-001-00-00-00000

Package: Phase-out Pgm & One-time Costs

Pkg Group: ESS Pkg Type: 020 Pkg Number: 022

Description	Agency Request Budget (V-01)	Governor's Budget (Y-01)	Column 2 Minus Column 1	% Change from Column 1 to Column 2
	Column 1	Column 2		
3400 Other Funds Ltd	(88,976)	(88,976)	0	0.00%
TOTAL SERVICES & SUPPLIES	(\$88,976)	(\$88,976)	\$0	0.00%
EXPENDITURES				
3400 Other Funds Ltd	(88,976)	(88,976)	0	0.00%
TOTAL EXPENDITURES	(\$88,976)	(\$88,976)	\$0	0.00%
ENDING BALANCE				
3400 Other Funds Ltd	88,976	88,976	0	0.00%
TOTAL ENDING BALANCE	\$88,976	\$88,976	\$0	0.00%

Cross Reference Number: 58400-001-00-00-00000

**Package: Standard Inflation** 

Agency Number: 58400

Pkg Group: ESS Pkg Type: 030 Pkg Number: 031

Description	Agency Request Budget (V-01)	Governor's Budget (Y-01)	Column 2 Minus Column 1	% Change from Column 1 to Column 2
	Column 1	Column 2		
EXPENDITURES	•	•		
SERVICES & SUPPLIES				
4100 Instate Travel				
3400 Other Funds Ltd	2,166	2,166	0	0.00%
4125 Out of State Travel				
3400 Other Funds Ltd	377	377	0	0.00%
4150 Employee Training				
3400 Other Funds Ltd	1,387	1,387	0	0.00%
4175 Office Expenses				
3400 Other Funds Ltd	3,887	3,887	0	0.00%
4200 Telecommunications				
3400 Other Funds Ltd	1,742	1,742	0	0.00%
4225 State Gov. Service Charges				
3400 Other Funds Ltd	(15,400)	(15,400)	0	0.00%
4250 Data Processing				
3400 Other Funds Ltd	9,613	9,613	0	0.00%
4275 Publicity and Publications				
3400 Other Funds Ltd	80	80	0	0.00%
4300 Professional Services				

Page 5 of 18 12/17/18 ANA101A - Package Comparison Report - Detail ANA101A

1:39 PM 2019-21 Governor's Budget **Teacher Standards and Practices Commission** Budget Page 158

Cross Reference Number: 58400-001-00-00-00000

**Package: Standard Inflation** 

Agency Number: 58400

Pkg Group: ESS Pkg Type: 030 Pkg Number: 031

Description	Agency Request Budget (V-01)	Governor's Budget (Y-01)	Column 2 Minus Column 1	% Change from Column 1 to Column 2
	Column 1	Column 2		
3400 Other Funds Ltd	7,517	7,517	0	0.00%
4315 IT Professional Services				
3400 Other Funds Ltd	955	955	0	0.00%
4325 Attorney General				
3400 Other Funds Ltd	98,052	98,052	0	0.00%
4375 Employee Recruitment and Develop				
3400 Other Funds Ltd	175	175	0	0.00%
4400 Dues and Subscriptions				
3400 Other Funds Ltd	493	493	0	0.00%
4425 Facilities Rental and Taxes				
3400 Other Funds Ltd	12,436	12,436	0	0.00%
4575 Agency Program Related S and S				
3400 Other Funds Ltd	22,528	22,528	0	0.00%
4600 Intra-agency Charges				
3400 Other Funds Ltd	9	9	0	0.00%
4650 Other Services and Supplies				
3400 Other Funds Ltd	11,756	11,756	0	0.00%
4700 Expendable Prop 250 - 5000				
3400 Other Funds Ltd	1,111	1,111	0	0.00%

12/17/18 Page 6 of 18 ANA101A - Package Comparison Report - Detail ANA101A

1:39 PM 2019-21 Governor's Budget **Teacher Standards and Practices Commission** Budget Page 159

Cross Reference Number: 58400-001-00-00-00000

Package: Standard Inflation

Agency Number: 58400

Pkg Group: ESS Pkg Type: 030 Pkg Number: 031

Description	Agency Request Budget (V-01)	Governor's Budget (Y-01)	Column 2 Minus Column 1	% Change from Column 1 to Column 2
	Column 1	Column 2		
4715 IT Expendable Property				
3400 Other Funds Ltd	936	936	0	0.00%
SERVICES & SUPPLIES				
3400 Other Funds Ltd	159,820	159,820	0	0.00%
TOTAL SERVICES & SUPPLIES	\$159,820	\$159,820	\$0	0.00%
EXPENDITURES				
3400 Other Funds Ltd	159,820	159,820	0	0.00%
TOTAL EXPENDITURES	\$159,820	\$159,820	\$0	0.00%
ENDING BALANCE		-	-	-
3400 Other Funds Ltd	(159,820)	(159,820)	0	0.00%
TOTAL ENDING BALANCE	(\$159,820)	(\$159,820)	\$0	0.00%

Cross Reference Number: 58400-001-00-00-00000

Package: Statewide Adjustment DAS Chgs

Agency Number: 58400

Pkg Group: POL Pkg Type: 090 Pkg Number: 091

Description	Agency Request Budget (V-01)	Governor's Budget (Y-01)		% Change from Column 1 to Column 2
	Column 1	Column 2		
EXPENDITURES				
SERVICES & SUPPLIES				
4175 Office Expenses				
3400 Other Funds Ltd	-	(2,789)	(2,789)	100.00%
4225 State Gov. Service Charges				
3400 Other Funds Ltd	-	(32,101)	(32,101)	100.00%
4250 Data Processing				
3400 Other Funds Ltd	-	(2,253)	(2,253)	100.00%
4650 Other Services and Supplies				
3400 Other Funds Ltd	-	(5,144)	(5,144)	100.00%
SERVICES & SUPPLIES				
3400 Other Funds Ltd	-	(42,287)	(42,287)	100.00%
TOTAL SERVICES & SUPPLIES	-	(\$42,287)	(\$42,287)	100.00%
EXPENDITURES				
3400 Other Funds Ltd	-	(42,287)	(42,287)	100.00%
TOTAL EXPENDITURES	-	(\$42,287)	(\$42,287)	100.00%
ENDING BALANCE				
3400 Other Funds Ltd	-	42,287	42,287	100.00%
TOTAL ENDING BALANCE	-	\$42,287	\$42,287	100.00%

12/17/18 Page 8 of 18 ANA101A - Package Comparison Report - Detail
ANA101A - Package Comparison Report - Detail
ANA101A

1:39 PM

2019-21 Governor's Budget Teacher Standards and Practices Commission Budget Page 161 Package Comparison Report - Detail **2019-21 Biennium** 

**General Program** 

Cross Reference Number: 58400-001-00-00-00000

Package: Statewide AG Adjustment

Agency Number: 58400

Pkg Group: POL Pkg Type: 090 Pkg Number: 092

Description	Agency Request Budget (V-01)	Governor's Budget (Y-01)	Column 2 Minus Column 1	% Change from Column 1 to Column 2
	Column 1	Column 2		
EXPENDITURES				•
SERVICES & SUPPLIES				
4325 Attorney General				
3400 Other Funds Ltd	-	(34,802)	(34,802)	100.00%
SERVICES & SUPPLIES				
3400 Other Funds Ltd	-	(34,802)	(34,802)	100.00%
TOTAL SERVICES & SUPPLIES	-	(\$34,802)	(\$34,802)	100.00%
EXPENDITURES				
3400 Other Funds Ltd	-	(34,802)	(34,802)	100.00%
TOTAL EXPENDITURES	-	(\$34,802)	(\$34,802)	100.00%
ENDING BALANCE	-			
3400 Other Funds Ltd	-	34,802	34,802	100.00%
TOTAL ENDING BALANCE	-	\$34,802	\$34,802	100.00%

12/17/18

Page 9 of 18

ANA101A - Package Comparison Report - Detail ANA101A Package Comparison Report - Detail

**2019-21 Biennium General Program** 

Agency Number: 58400 Cross Reference Number: 58400-001-00-00-00000

Package: Professional Practices and Program Approval Support

Pkg Group: POL Pkg Type: POL Pkg Number: 101

Description	Agency Request Budget (V-01)	Governor's Budget (Y-01)	Column 2 Minus Column 1	% Change from Column 1 to Column 2
	Column 1	Column 2		
EXPENDITURES				
PERSONAL SERVICES				
SALARIES & WAGES				
3110 Class/Unclass Sal. and Per Diem				
3400 Other Funds Ltd	145,392	(36,024)	(181,416)	(124.78%)
SALARIES & WAGES				
3400 Other Funds Ltd	145,392	(36,024)	(181,416)	(124.78%)
TOTAL SALARIES & WAGES	\$145,392	(\$36,024)	(\$181,416)	(124.78%)
OTHER PAYROLL EXPENSES				
3210 Empl. Rel. Bd. Assessments				
3400 Other Funds Ltd	122	-	(122)	(100.00%)
3220 Public Employees Retire Cont				
3400 Other Funds Ltd	24,674	(6,113)	(30,787)	(124.78%)
3230 Social Security Taxes				
3400 Other Funds Ltd	11,123	(2,756)	(13,879)	(124.78%)
3250 Workers Comp. Assess. (WCD)				
3400 Other Funds Ltd	116	-	(116)	(100.00%)
3260 Mass Transit Tax				
3400 Other Funds Ltd	872	-	(872)	(100.00%)

Page 10 of 18

12/17/18

1:39 PM 2019-21 Governor's Budget **Teacher Standards and Practices Commission** Budget Page 163

ANA101A - Package Comparison Report - Detail ANA101A Package Comparison Report - Detail 2019-21 Biennium

**General Program** 

Agency Number: 58400
Cross Reference Number: 58400-001-00-00-00000

ANA101A - Package Comparison Report - Detail

ANA101A

Package: Professional Practices and Program Approval Support

Pkg Group: POL Pkg Type: POL Pkg Number: 101

Description	Agency Request Budget (V-01)	Governor's Budget (Y-01)	Column 2 Minus Column 1	% Change from Column 1 to Column 2
	Column 1	Column 2		
3270 Flexible Benefits	•			•
3400 Other Funds Ltd	70,368	-	(70,368)	(100.00%)
OTHER PAYROLL EXPENSES				
3400 Other Funds Ltd	107,275	(8,869)	(116,144)	(108.27%)
TOTAL OTHER PAYROLL EXPENSES	\$107,275	(\$8,869)	(\$116,144)	(108.27%)
P.S. BUDGET ADJUSTMENTS				
3465 Reconciliation Adjustment				
3400 Other Funds Ltd	-	2	2	100.00%
P.S. BUDGET ADJUSTMENTS				
3400 Other Funds Ltd	-	2	2	100.00%
TOTAL P.S. BUDGET ADJUSTMENTS	-	\$2	\$2	100.00%
PERSONAL SERVICES				
3400 Other Funds Ltd	252,667	(44,891)	(297,558)	(117.77%)
TOTAL PERSONAL SERVICES	\$252,667	(\$44,891)	(\$297,558)	(117.77%)
SERVICES & SUPPLIES				
4100 Instate Travel				
3400 Other Funds Ltd	590	-	(590)	(100.00%)
4150 Employee Training				
3400 Other Funds Ltd	2,955	-	(2,955)	(100.00%)

Page 11 of 18

1:39 PM

12/17/18

2019-21 Governor's Budget Teacher Standards and Practices Commission Budget Page 164 Package Comparison Report - Detail 2019-21 Biennium

**General Program** 

Agency Number: 58400
Cross Reference Number: 58400-001-00-00-00000

Package: Professional Practices and Program Approval Support

Pkg Group: POL Pkg Type: POL Pkg Number: 101

Description	Agency Request Budget (V-01)	Governor's Budget (Y-01)	Column 2 Minus Column 1	% Change from Column 1 to Column 2
	Column 1	Column 2		
4175 Office Expenses	•			
3400 Other Funds Ltd	3,723	-	(3,723)	(100.00%)
4200 Telecommunications				
3400 Other Funds Ltd	3,284	-	(3,284)	(100.00%)
4250 Data Processing				
3400 Other Funds Ltd	877	-	(877)	(100.00%)
4275 Publicity and Publications				
3400 Other Funds Ltd	438	-	(438)	(100.00%)
4375 Employee Recruitment and Develop				
3400 Other Funds Ltd	438	-	(438)	(100.00%)
4400 Dues and Subscriptions				
3400 Other Funds Ltd	438	-	(438)	(100.00%)
4425 Facilities Rental and Taxes				
3400 Other Funds Ltd	15,117	-	(15,117)	(100.00%)
4650 Other Services and Supplies				
3400 Other Funds Ltd	7,336	-	(7,336)	(100.00%)
4700 Expendable Prop 250 - 5000				
3400 Other Funds Ltd	2,628	-	(2,628)	(100.00%)
SERVICES & SUPPLIES				

12/17/18

1:39 PM 2019-21 Governor's Budget Teacher Standards and Practices Commission

Budget Page 165

Page 12 of 18 ANA101A - Package Comparison Report - Detail

Package Comparison Report - Detail **2019-21 Biennium** 

**General Program** 

Agency Number: 58400 Cross Reference Number: 58400-001-00-00-00000

**Package: Professional Practices and Program Approval Support** 

Pkg Group: POL Pkg Type: POL Pkg Number: 101

Description	Agency Request Budget (V-01)	Governor's Budget (Y-01)	Column 2 Minus Column 1	% Change from Column 1 to Column 2
	Column 1	Column 2		
3400 Other Funds Ltd	37,824	-	(37,824)	(100.00%)
TOTAL SERVICES & SUPPLIES	\$37,824	-	(\$37,824)	(100.00%)
EXPENDITURES				
3400 Other Funds Ltd	290,491	(44,891)	(335,382)	(115.45%)
TOTAL EXPENDITURES	\$290,491	(\$44,891)	(\$335,382)	(115.45%)
ENDING BALANCE				
3400 Other Funds Ltd	(290,491)	44,891	335,382	115.45%
TOTAL ENDING BALANCE	(\$290,491)	\$44,891	\$335,382	115.45%
AUTHORIZED POSITIONS				
8150 Class/Unclass Positions	2	-	(2)	(100.00%)
AUTHORIZED FTE				
8250 Class/Unclass FTE Positions	2.00	-	(2.00)	(100.00%)

12/17/18

Page 13 of 18

ANA101A - Package Comparison Report - Detail ANA101A Package Comparison Report - Detail **2019-21 Biennium Teacher Education Program Accreditation**  Cross Reference Number: 58400-002-00-00-00000 Package: Non-PICS Psnl Svc / Vacancy Factor

Agency Number: 58400

Pkg Group: ESS Pkg Type: 010 Pkg Number: 010

Description	Agency Request Budget (V-01)	Governor's Budget (Y-01)	Column 2 Minus Column 1	% Change from Column 1 to Column 2
	Column 1	Column 2		
EXPENDITURES				
PERSONAL SERVICES				
OTHER PAYROLL EXPENSES				
3221 Pension Obligation Bond				
3400 Other Funds Ltd	241	241	0	0.00%
3260 Mass Transit Tax				
3400 Other Funds Ltd	491	491	0	0.00%
OTHER PAYROLL EXPENSES				
3400 Other Funds Ltd	732	732	0	0.00%
TOTAL OTHER PAYROLL EXPENSES	\$732	\$732	\$0	0.00%
EXPENDITURES				
3400 Other Funds Ltd	732	732	0	0.00%
TOTAL EXPENDITURES	\$732	\$732	\$0	0.00%
ENDING BALANCE				
3400 Other Funds Ltd	(732)	(732)	0	0.00%
TOTAL ENDING BALANCE	(\$732)	(\$732)	\$0	0.00%

Page 14 of 18 12/17/18

ANA101A - Package Comparison Report - Detail ANA101A

1:39 PM 2019-21 Governor's Budget **Teacher Standards and Practices Commission** Budget Page 167

Package Comparison Report - Detail 2019-21 Biennium

**Teacher Education Program Accreditation** 

Agency Number: 58400
Cross Reference Number: 58400-002-00-00-00000

Package: Phase-out Pgm & One-time Costs

ANA101A - Package Comparison Report - Detail

ANA101A

Pkg Group: ESS Pkg Type: 020 Pkg Number: 022

Description	Agency Request Budget (V-01)	Governor's Budget (Y-01)	Column 2 Minus Column 1	% Change from Column 1 to Column 2
	Column 1	Column 2		
REVENUE CATEGORIES	•			
GENERAL FUND APPROPRIATION				
0050 General Fund Appropriation				
8000 General Fund	(1,700,000)	(1,700,000)	0	0.00%
AVAILABLE REVENUES				
8000 General Fund	(1,700,000)	(1,700,000)	0	0.00%
TOTAL AVAILABLE REVENUES	(\$1,700,000)	(\$1,700,000)	\$0	0.00%
EXPENDITURES				
SERVICES & SUPPLIES				
4650 Other Services and Supplies				
3400 Other Funds Ltd	(210)	(210)	0	0.00%
SERVICES & SUPPLIES				
3400 Other Funds Ltd	(210)	(210)	0	0.00%
TOTAL SERVICES & SUPPLIES	(\$210)	(\$210)	\$0	0.00%
SPECIAL PAYMENTS				
6035 Dist to Individuals				
3400 Other Funds Ltd	(147,087)	(147,087)	0	0.00%
6060 Intra-Agency Gen Fund Transfer				
8000 General Fund	(1,700,000)	(1,700,000)	0	0.00%

Page 15 of 18

1:39 PM

12/17/18

2019-21 Governor's Budget Teacher Standards and Practices Commission Budget Page 168 Package Comparison Report - Detail 2019-21 Biennium

**Teacher Education Program Accreditation** 

Agency Number: 58400
Cross Reference Number: 58400-002-00-00-00000

Package: Phase-out Pgm & One-time Costs

Pkg Group: ESS Pkg Type: 020 Pkg Number: 022

Description	Agency Request Budget (V-01)	Governor's Budget (Y-01)	Column 2 Minus Column 1	% Change from Column 1 to Column 2
	Column 1	Column 2		
SPECIAL PAYMENTS				'
8000 General Fund	(1,700,000)	(1,700,000)	0	0.00%
3400 Other Funds Ltd	(147,087)	(147,087)	0	0.00%
TOTAL SPECIAL PAYMENTS	(\$1,847,087)	(\$1,847,087)	\$0	0.00%
EXPENDITURES				
8000 General Fund	(1,700,000)	(1,700,000)	0	0.00%
3400 Other Funds Ltd	(147,297)	(147,297)	0	0.00%
TOTAL EXPENDITURES	(\$1,847,297)	(\$1,847,297)	\$0	0.00%
ENDING BALANCE				
8000 General Fund	-	-	0	0.00%
3400 Other Funds Ltd	147,297	147,297	0	0.00%
TOTAL ENDING BALANCE	\$147,297	\$147,297	\$0	0.00%

Package Comparison Report - Detail Cross Reference Number: 58400-002-00-00-00000 **2019-21 Biennium** 

**Package: Standard Inflation** 

Agency Number: 58400

**Teacher Education Program Accreditation** Pkg Group: ESS Pkg Type: 030 Pkg Number: 031

Description	Agency Request Budget (V-01)	Governor's Budget (Y-01)	Column 2 Minus Column 1	% Change from Column 1 to Column 2
	Column 1	Column 2		
EXPENDITURES	•			•
SERVICES & SUPPLIES				
4100 Instate Travel				
3400 Other Funds Ltd	11	11	0	0.00%
4150 Employee Training				
3400 Other Funds Ltd	54	54	0	0.00%
4175 Office Expenses				
3400 Other Funds Ltd	68	68	0	0.00%
4200 Telecommunications				
3400 Other Funds Ltd	60	60	0	0.00%
4250 Data Processing				
3400 Other Funds Ltd	276	276	0	0.00%
4275 Publicity and Publications				
3400 Other Funds Ltd	8	8	0	0.00%
4375 Employee Recruitment and Develop				
3400 Other Funds Ltd	8	8	0	0.00%
4400 Dues and Subscriptions				
3400 Other Funds Ltd	8	8	0	0.00%
4650 Other Services and Supplies				

Page 17 of 18

12/17/18

1:39 PM 2019-21 Governor's Budget **Teacher Standards and Practices Commission** Budget Page 170

ANA101A - Package Comparison Report - Detail ANA101A Package Comparison Report - Detail **2019-21 Biennium** 

**Teacher Education Program Accreditation** 

Cross Reference Number: 58400-002-00-00-00000

**Package: Standard Inflation** 

Agency Number: 58400

Pkg Group: ESS Pkg Type: 030 Pkg Number: 031

Description	Agency Request Budget (V-01)	Governor's Budget (Y-01)	Column 2 Minus Column 1	% Change from Column 1 to Column 2
	Column 1	Column 2		
3400 Other Funds Ltd	143	143	0	0.00%
4700 Expendable Prop 250 - 5000				
3400 Other Funds Ltd	48	48	0	0.00%
SERVICES & SUPPLIES				
3400 Other Funds Ltd	684	684	0	0.00%
TOTAL SERVICES & SUPPLIES	\$684	\$684	\$0	0.00%
SPECIAL PAYMENTS				
6035 Dist to Individuals				
3400 Other Funds Ltd	53,584	53,584	0	0.00%
SPECIAL PAYMENTS				
3400 Other Funds Ltd	53,584	53,584	0	0.00%
TOTAL SPECIAL PAYMENTS	\$53,584	\$53,584	\$0	0.00%
EXPENDITURES				
3400 Other Funds Ltd	54,268	54,268	0	0.00%
TOTAL EXPENDITURES	\$54,268	\$54,268	\$0	0.00%
ENDING BALANCE				
3400 Other Funds Ltd	(54,268)	(54,268)	0	0.00%
TOTAL ENDING BALANCE	(\$54,268)	(\$54,268)	\$0	0.00%

Page 18 of 18 12/17/18

ANA101A - Package Comparison Report - Detail ANA101A

1:39 PM 2019-21 Governor's Budget **Teacher Standards and Practices Commission** Budget Page 171

12/17/18 REPORT NO.: PPDPLBUDCL	DEPT. OF ADMIN. SVCS PPDB PICS SYSTEM		PAGE I
REPORT: SUMMARY LIST BY PKG BY SUMMARY XREF		2019-21	PROD FILE
AGENCY:58400 TEACHER STANDARDS/PRACTICES		PICS SYSTEM: BUDGET PREPARATION	

SUMMARY XREF:001-00-00 000 General Program GF OF FFAF POS AVERAGE  $_{
m LF}$ PKG CLASS COMP DESCRIPTION CNT FTE MOS RATE SAL SAL SAL SAL SAL Y7500 AE BOARD AND COMMISSION MEMBER 0.00 3,600 .00 .00 3,600 000 MEAHZ7010 HP PRINCIPAL EXECUTIVE/MANAGER F 1.00 24.00 10,788.00 258,912 258,912 000 MESNZ7006 AP PRINCIPAL EXECUTIVE/MANAGER D 1 1.00 24.00 7,942.00 190,608 190,608 000 MESNZ7008 AP PRINCIPAL EXECUTIVE/MANAGER E 1.00 24.00 9,177.00 220,248 220,248 1 000 MMN X0871 AP OPERATIONS & POLICY ANALYST 2 1 82,344 82,344 .50 12.00 6,862.00 000 OAS C0108 AP ADMINISTRATIVE SPECIALIST 2 8.00 192.00 4,513.50 866,592 866,592 000 OAS C0324 AP PUBLIC SERVICE REP 4 241,968 3 3.00 72.00 3,360.66 241,968 158,232

6,593.00

7,390.00

4,606.00

5,993.00

5,711.00

4,818.56

177,360

331,632

143,832

137,064

2,812,392

158,232

177,360

331,632

143,832

137,064

2,812,392

2019-21 Governor's Budget **Teacher Standards and Practices Commission Budget Page 172** 

000 OAS C1485 IP INFO SYSTEMS SPECIALIST 5

000 OAS C1486 IP INFO SYSTEMS SPECIALIST 6

000 OAS C5247 AP COMPLIANCE SPECIALIST 2

000 OAS C5232 AP INVESTIGATOR 2

000 OAS C5233 AP INVESTIGATOR 3

000

1

1

3

22

1.00

1.00

3.00

1.00

1.00

21.50

24.00

24.00

72.00

24.00

24.00

516.00

12/17/18 REPORT NO.: PPDPLBUDCL	DEPT. OF ADMIN. SVCS PPDB PICS SYSTEM		PAGE	2
REPORT: SUMMARY LIST BY PKG BY SUMMARY XREF		2019-21	PROD FIL	ıΕ
AGENCY:58400 TEACHER STANDARDS/PRACTICES		PICS SYSTEM: BUDGET PREPARATION		

SUMMARY XREF:001-00-00 101 General Program									
	POS			AVERAGE	GF	OF	FF	LF	AF
PKG CLASS COMP DESCRIPTION	CNT	FTE	MOS	RATE	SAL	SAL	SAL	SAL	SAL
101 MESNZ7006 AP PRINCIPAL EXECUTIVE/MANAGER I	D 2	2.00	48.00	7,134.50		342,456			342,456
101 MESNZ7008 AP PRINCIPAL EXECUTIVE/MANAGER H	E 1-	1.00-	24.00-	9,177.00		220,248-			220,248-
101 OAS C0324 AP PUBLIC SERVICE REP 4		.00	.00	3,264.00					
101 OAS C1485 IP INFO SYSTEMS SPECIALIST 5	1-	1.00-	24.00-	6,593.00		158,232-			158,232-
101 OAS C5232 AP INVESTIGATOR 2		.00	.00	4,295.00					
101		.00	.00	6,266.33		36,024-			36,024-
	22	21.50	516.00	5,098.77		2,776,368			2,776,368

12/17/18 REPORT NO.: PPDPLBUDCL DEPT. OF ADMIN. SVCS. -- PPDB PICS SYSTEM PAGE
REPORT: SUMMARY LIST BY PKG BY SUMMARY XREF 2019-21 PROD FILE

AGENCY:58400 TEACHER STANDARDS/PRACTICES

PICS SYSTEM: BUDGET PREPARATION
SUMMARY XREF:002-00-00 000 Teacher Education Pr

540.00

22.50

FF AF POS AVERAGE GF OF LF PKG CLASS COMP DESCRIPTION CNT FTE MOS RATE SAL SAL SAL SAL SAL 000 OAS C0108 AP ADMINISTRATIVE SPECIALIST 2 1.00 24.00 3,409.00 81,816 81,816 1 1.00 81,816 000 24.00 3,409.00 81,816 81,816 1.00 24.00 3,409.00 81,816

5,045.96

2,858,184

2,858,184

12/17/18 REPORT NO.: PPDPLBUDCL	DEPT. OF ADMIN. SVCS PPDB PICS SYSTEM	PAGE 4
REPORT: SUMMARY LIST BY PKG BY SUMMARY XREF	2019-21	PROD FILE
AGENCY:58400 TEACHER STANDARDS/PRACTICES	PICS SYSTEM: BUDGET PREPARAT	ION
SUMMARY XREF:002-00-00 000 Teacher Education Pr		

AVERAGE

RATE

GF

SAL

OF

SAL

FF

SAL

 $_{
m LF}$ 

SAL

AF

SAL

POS

CNT

FTE

MOS

DESCRIPTION

23	22.50	540.00	5,045.96	2,858,184	2,858,184

PKG CLASS COMP

12/1//18 REPORT NO. PPDPLAGICL	DEPI. OF ADMIN. SVCS PPDB PICS SYSTEM		PAGE
REPORT: SUMMARY LIST BY PKG BY AGENCY		2019-21	PROD FILE

	: SUMMARY LIST BY F								PICS SYSTE	2019-21 M: BUDGET PRE	PROD PARATION	FILE
PKG C	LASS COMP	DESCRIPTION	POS CNT	FTE	MOS	AVERAGE RATE	GF SAL	OF SAL	FF SAL	LF SAL	AF SAL	
000 B	Y7500 AE BOARD AN	ND COMMISSION MEMBER		.00	.00	0.00		3,600			3,600	
000 ME.	AHZ7010 HP PRINCIPA	AL EXECUTIVE/MANAGER F	1	1.00	24.00	10,788.00		258,912			258,912	
101 ME	SNZ7006 AP PRINCIPA	AL EXECUTIVE/MANAGER D	3	3.00	72.00	7,403.66		533,064			533,064	
101 ME	SNZ7008 AP PRINCIPA	AL EXECUTIVE/MANAGER E		.00	.00	9,177.00						
000 MM	N X0871 AP OPERATIO	ONS & POLICY ANALYST 2	1	.50	12.00	6,862.00		82,344			82,344	
000 OA	S C0108 AP ADMINIST	TRATIVE SPECIALIST 2	9	9.00	216.00	4,390.77		948,408			948,408	
101 OA	S C0324 AP PUBLIC S	SERVICE REP 4	3	3.00	72.00	3,336.50		241,968			241,968	
101 OA	S C1485 IP INFO SYS	STEMS SPECIALIST 5		.00	.00	6,593.00						
000 OA	S C1486 IP INFO SYS	STEMS SPECIALIST 6	1	1.00	24.00	7,390.00		177,360			177,360	
101 OA	S C5232 AP INVESTIG	GATOR 2	3	3.00	72.00	4,528.25		331,632			331,632	
000 OA	S C5233 AP INVESTIG	GATOR 3	1	1.00	24.00	5,993.00		143,832			143,832	
000 OA	S C5247 AP COMPLIAN	NCE SPECIALIST 2	1	1.00	24.00	5,711.00		137,064			137,064	
			23	22.50	540.00	5,045.96		2,858,184			2,858,184	

12/17/18 REPORT NO.:	PPDPLAGYCL		DEPT	. OF ADMIN	. SVCS PPDB	PICS SYSTEM					PAGE 2
	REPORT: SUMMARY LIST BY PKG BY AGENCY  2019-21 PRO AGENCY:58400 TEACHER STANDARDS/PRACTICES  PICS SYSTEM: BUDGET PREPARATION									PROD FILE	
PKG CLASS COMP	DESCRIPTION	POS CNT	FTE	MOS	AVERAGE RATE	GF SAL	OF	FF SAL	LF SAL	AF SAL	
PKG CLASS COMP	DESCRIPTION					SAL	SAL	SAL	SAL		
		23	22.50	540.00	5,045.96		2,858,184			2,858,	,184

12/17/10 REPORT NO. FEDELWSBOD	DEFI.	DI. MUITIN	· bvcb.	FFDB FIC	3 3131EM				FAGE	
REPORT: DETAIL LISTING BY SUMMARY XREF AGENCY AGENCY: 58400 TEACHER STANDARDS/PRACTICES SUMMARY XREF: 001-00-00 101 General Program								2019-21 BUDGET PREPARA		FILE
BOWART ARE VOUL OF THE GENERAL PROGRAM	S									Т
POSITION F POS NUMBER AUTH NO ORG STRUC PKG Y TYP CLASS COMP	T RNG P	POS CNT	FTE	BUDGET RATE	MOS	GF SAL	OF SAL	FF SAL	LF SAL	R K
0000141 000579820 001-01-00-00000 101 0 PF OAS C1485 IP EST DATE: 2019/07/01 EXP DATE: 9999/01/01	28 08	1-	1.00-	6,593.00	24.00-		158,232-			
0000218 001336540 001-01-00-00000 101 0 PF MESNZ7006 AP EST DATE: 2019/07/01 EXP DATE: 9999/01/01	31X 02	1	1.00	5,937.00	24.00		142,488			
0000219 001336590 001-01-00-00000 101 0 LF OAS C0324 AP EST DATE: 2019/07/01 EXP DATE: 2021/06/30	19 02		.00	3,264.00	.00					
0000220 001336600 001-01-00-00000 101 0 LF OAS C5232 AP EST DATE: 2019/07/01 EXP DATE: 2021/06/30	21 06		.00	4,295.00	.00					
0000905 000387700 001-01-00-00000 101 0 PF MESNZ7008 AP EST DATE: 2019/07/01 EXP DATE: 9999/01/01	33X 09	1-	1.00-	9,177.00	24.00-		220,248-			
0000905 000387700 001-01-00-00000 101 0 PF MESNZ7006 AP EST DATE: 2019/07/01 EXP DATE: 9999/01/01	31X 09	1	1.00	8,332.00	24.00		199,968			
101			.00		.00		36,024-			
			.00		.00		36,024-			
			.00		.00		36,024-			

DEPT. OF ADMIN. SVCS. -- PPDB PICS SYSTEM

PAGE

12/17/18 REPORT NO.: PPDPLWSBUD

12/17/18	REPORT NO.:	PPDPLWSBUD			DEPT. (	OF ADMII	N. SVCS.	PPDB PIC	S SYSTEM				PAG	E
		NG BY SUMMARY		•								2019-21		O FILE
		R STANDARDS/P									PICS SYSTEM:	BUDGET PREPARA	TION	
SUMMARY 2	XREF: 001-00	-00 101 Gener	al Program											
					C									m
POSITION			F POS		S T	POS		BUDGET		GF	OF	FF	LF	T R
		ORG STRUC		CLASS COMP			FTE	RATE	MOS	SAL	SAL	SAL	SAL	K
1,01,021	110 111 110	0110 011100	1110 1 111	021100 00111	14.0 1	01.1		14112	1100	5112	0.12	5112	5112	
							.00		.00		36,024-			

12/17/18 REPORT NO.: PPDPFISCAL	DEPT. OF ADMIN. SVCS PPDB PICS SYSTEM		PAGE 1
REPORT: PACKAGE FISCAL IMPACT REPORT		2019-21	PROD FILE

AGENCY:58400 TEACHER STANDARDS/PRACTICES

SUMMARY XREF:001-00-00 General Program

PACKAGE: 101 - Professional Practices and Pro

PICS SYSTEM: BUDGET PREPARATION

POSITION	POS					GF	OF	FF	LF	AF
NUMBER CLASS COMP CLASS NAME	CNT	FTE	MOS	STEP	RATE	SAL/OPE	SAL/OPE	SAL/OPE	SAL/OPE	SAL/OPE
0000141 OAS C1485 IP INFO SYSTEMS SPECIALIST 5	1-	1.00-	24.00-	- 08	6,593.00		158,232- 74,260-			158,232- 74,260-
0000218 MESNZ7006 AP PRINCIPAL EXECUTIVE/MANAGER I	) 1	1.00	24.00	02	5,937.00		142,488 70,383			142,488 70,383
0000905 MESNZ7006 AP PRINCIPAL EXECUTIVE/MANAGER I	) 1	1.00	24.00	09	8,332.00		199,968 84,536			199,968 84,536
0000905 MESNZ7008 AP PRINCIPAL EXECUTIVE/MANAGER F	E 1-	1.00-	24.00-	- 09	9,177.00		220,248- 89,528-			220,248- 89,528-
TOTAL PICS SALARY TOTAL PICS OPE							36,024- 8,869-			36,024- 8,869-
TOTAL PICS PERSONAL SERVICES =		.00	.00				44,893-			44,893-