# **OREGON GOVERNMENT**

# **ETHICS COMMISSION**



# 2019 - 2021 GOVERNOR'S BUDGET

#### OREGON GOVERNMENT ETHICS COMMISSION 2019-2021 Governor's Budget

#### **Table of Contents**

	Table o Certific	of Contentsation	i ii
TAB:	Legisla	tive Action	
	1.	2017 Regular Session Budget Report & Measure Summary	1
TAB:	Agency	/ Summary	-
	1.	Agency Summary	7
	2.	Graphs - Other Fund Breakdown	8
	3.	Agency Summary Narrative	9
	4.	Summary of 2019-21 Budget	20 27
	5.	Program Prioritization 2019-21	
	6.	Reduction Options	28
	7.	Organizational Charts	30
TAB:	Reven	ues	
	1.	Revenue Narrative	33
	2.	Detail of Other Fund Revenue	35
TAB:	Progra		
	-	Organizational Charts	37
		Program Unit Narrative	38
			39
	+ -		41
			44
TAR			
17 (D.	1	Annual Performance Progress Report	47
	2	Affirmative Action Report	56
		ORBITS Budget Support Documents	61
			86
	2. Progra 1. 2. 3. 4. 5. Specia 1 2. 3. 4.		3 3 3 4 4 4 4 7 5 6

\_X\_\_Governor's

<u>Page</u>

#### CERTIFICATION

I hereby certify that the accompanying summary and detailed statements are true and correct to the best of my knowledge and belief and that the accuracy of all numerical information has been verified.

**Oregon Government Ethics Commission** 

3218 Pringle Rd SE, Suite 220, Salem, OR 97302

Agency Address

Agency Name

A JA\_\_\_\_\_

Signature

Richard Burke by Ronald A. Bersin, Executive Director

Chairperson

Title

Agency Request

\_X\_\_Governor's



Budget Page \_\_\_\_i i

# Legislative Action

### 79th Oregon Legislative Assembly – 2017 Regular Session

 $\sim \gamma$ 

### SB 5520 A BUDGET REPORT and MEASURE SUMMARY

#### Carrier: Sen. Johnson

.

### Joint Committee On Ways and Means

-----

Action Date:	04/14/17
Action:	Do pass with amendments. (Printed A-Eng.)
Senate Vote	was a second second second second Thomson Winters
Yeas:	11 - Devlin, Frederick, Girod, Hansell, Johnson, Manning Jr, Monroe, Roblan, Steiner Hayward, Thomsen, Winters
Exc:	1 - DeBoer
<u>House Vote</u>	a the a a the Milliamson
	9 - Gomberg, Holvey, McLane, Nathanson, Smith G, Smith Warner, Stark, Whisnant, Williamson
Exc:	2 - Huffman, Rayfield
	Robert Otero, Department of Administrative Services
Reviewed By:	Amanda Beitel, Legislative Fiscal Office

#### Oregon Government Ethics Commission 2017-19

#### 1 of 5

SB 5520 A

۰.

÷

<u>Budget Summary</u> *	2015-17 Legislatively Approved Budget <sup>(1)</sup>	2017-19 Current Service Level	2017-19 Committee Recommendation	Committee Change fro Approve	
		\$ 2,704,274	\$ 2,733,861	\$ Change \$ (57,442)	% Change -2.1%
Other Funds Limited Total	\$         2,791,303           \$         2,791,303	\$ 2,704,274	\$ 2,733,861	\$ (57,442)	-2.1%
<b>Position Summary</b> Authorized Positions Full-time Equivalent (FTE) positions	9 8.88	9.00	9 9.00	0 0.12	
<sup>(1)</sup> Includes adjustments through December 2 * Excludes Capital Construction expenditures	2016 s				

#### **Summary of Revenue Changes**

The funding for the Oregon Government Ethics Commission comes from an assessment equally shared between state agencies and local government entities. State agencies are assessed based upon their number of full-time equivalent positions. Local entities are assessed based upon a formula connected to the Municipal Audit charge collected by the Secretary of State. A portion of these assessment revenues originate as General Fund. Additionally, the Commission collects fines and forfeitures through the imposition of civil penalties. These revenues are transferred to the General Fund and are not used to support agency operations. The estimated Other Funds ending balance for the Commission is \$517,093, which provides a four-and-a-half-month operating reserve.

## Summary of General Government Subcommittee Action

The mission of the Government Ethics Commission is to impartially administer and enforce Oregon's government ethics laws. Oregon Government Ethics law, Lobbying Regulation law, and the executive session provisions of Oregon Public Meetings law are within the regulatory jurisdiction of the Commission.

The Subcommittee approved a budget of \$2,733,861 Other Funds. The approved budget is a 2.1 percent decrease from the 2015-17 Legislatively Approved Budget and includes nine positions (9.00 FTE).

SB 5520

2 of 5

The Subcommittee approved the following recommendations:

- Package 90, Analyst Adjustment Increase Other Funds expenditure limitation by \$25,308 to reclassify the agency Executive Director position from a Principal Executive/Manager D to a Principal Executive/Manager E. The agency has continued to grow over the last several biennia due to changes in government ethics law and an increased focus on government transparency. As the single management position for the agency, this growth, including additional full-time equivalency (FTE) positions and board members, has resulted in increased responsibilities and visibility for the Executive Director. The Department of Administrative Services, Chief Human Resource Office (DAS, CHRO) determined the position meets the Principal Executive/Manager E classification.
- Package 101, Reclassification Package Increase Other Funds expenditure limitation by \$9,566 to reclassify the staff position that supports the Electronic Filing System from a Program Analyst 1 to an Operations and Policy Analyst 2. The Electronic Filing System, launched in December 2015, is used to collect and make available to the public: Statements of Economic Interest (SEIs), lobbyist registrations, lobbying expenditure reports and legal expense trust fund reports. In response to changes in the duties of the position and at the request of the agency, DAS CHRO reviewed the position and determined the expanded job duties meet the Operations and Policy Analyst 2 classification.
- Package 801, LFO Analyst Adjustments Technical adjustment decreasing Other Funds expenditure limitation by \$5,287 to adjust the amount included in the budget for the Electronic Case Management System subscription fees. The package also increases the Other Funds beginning balance by \$76,645 to account for updated projections for the remainder of the 2015-17 biennium and reduces assessment revenue by \$200,000, for a total 2017-19 assessment of \$2,524,954.

SB 5520

3 of 5

3

#### Summary of Performance Measure Action

See attached Legislatively Adopted 2017-19 Key Performance Measures form.

## DETAIL OF JOINT COMMITTEE ON WAYS AND MEANS ACTION

ŀ

#### Oregon Government Ethics Commission Robert Otero-- 503-986-8670

.

					OTHER	FUNE	D\$	FEDERAL F	UNDS	TOTAL		
DESCRIPTION		NERAL UND	LOTTERY FUNDS		LIMITED	N	ONLIMITED	LIMITED	NONLIMITED	ALL FUNDS	POS	FTE
2015-17 Legislatively Approved Budget at Dec 2016 * 2017-19 Current Service Level (CSL)*	\$ \$	- \$ - \$		- \$ - \$	2,791,303 2,704,274		- \$ - \$	- \$ - \$		2,791,303 2,704,274	9 9	8.88 9.00
<u>SUBCOMMITTEE ADJUSTMENTS (from CSL)</u> SCR 010 – General Program Package 090: Analyst Adjustment Personal Services	\$	- \$		- \$	25,308	\$	- \$	- \$	- \$	25,308	D	0.00
Package 101: Reclassification Package Personal Services	\$	- \$		- \$	9,566	\$	- \$	- \$	- \$	9,566	D	0.00
Package 801: LFO Analyst Adjustments Services and Supplies TOTAL ADJUSTMENTS	\$ \$	- \$ - \$		- \$	(5,287) 29,587 2,733,861	\$	- \$ - \$ - \$	- \$ - \$ - \$	- \$ - \$ - \$	(5,287) 29,587 2,733,861	0	0.00 9.00
SUBCOMMITTEE RECOMMENDATION *	<u></u>	0.0%	D.	.0%	-2.1%		0.0%	0.0%	0.0%	-2.1%	0.0%	1.4%
% Change from 2017-19 Current Service Level		0.0%	0.	.0%	1.1%		0.0%	0.0%	0.0%	1.1%	0.0%	0.0%

\*Excludes Capital Construction Expenditures

SB 5520

23

### Legislatively Approved 2017 - 2019 Key Performance Measures

Published: 4/13/2017 10:53:37 AM

Agency: Government Ethics Commission

#### Mission Statement:

The Oregon Government Ethics Commission will impartially and effectively administer and enforce Oregon's government ethics laws for the benefit of Oregon's citizens. The Commission will emphasize education in achieving its mission. The regulatory jurisdiction of the Oregon Government Ethics Commission covers provisions of ORS Chapter 244, Oregon Government Ethics law; ORS 171.725 to 171.785 and 171.992, Lobby Regulation law; and executive session provisions of Oregon Public Meetings law, ORS 192.660

•		-	-			
Legislatively Approved KPMs	Metrics	Agency Request	Last Reported Result	Target 2018	Target 2019	•
<ol> <li>Percentage of statutory time limit used for preliminary reviews, Investigations, staff opinions and Commission advisory opinions.</li> </ol>		Approved	98.20%	85%	85%	
2. Quality of investigations completed		Approved	5	5	5	
3. Training Program's Effectiveness		Approved	69.84%	70%	70%	
<ol> <li>Minimize Case Disposition Costs - Percentage of contested cases settled before hearing.</li> </ol>		Approved	100	100	100	
5. Customer Service - Percentage of customers rating their satisfaction with agency's customer service as "good" or "excellent": overall, timeliness, accuracy, helpfulness, expertise, availability of information.	Overall	Approved	77	95	95	
	Accuracy		78	85	85	
	Timeliness		85	90	90	
	Helpfulness		76	95	95	
· · · · · · · · · · · · · · · · · · ·	Expertise		76	90	90	
	Availability of Information		73	75	75	
6. Governance Best Practices - Percent of total best practices met by the commission.		Approved	99	100	100	
						~ ***

LFO Recommendation:

The LegIslative Fiscal Office recommends approval of the proposed Key Performance Measures and targets.

#### SubCommittee Action:

The General Government Subcommittee approved the Legislative Fiscal Office recommendations.

S of 5

5

This page intentionally left blank.

# Agency Summary

#### **Oregon Government Ethics Commission**

#### **Agency Summary**

In 1974, more than 70 percent of the voters approved a statewide ballot measure to create the Oregon Government Ethics Commission. The ballot measure also established a set of laws (ORS Chapter 244) requiring financial disclosure by certain officials and creating a process to deal with conflicts of interest. The drafters of the original laws recognized that conflicts of interest are inevitable in any government that relies on citizen lawmakers.

The Government Ethics Commission issues advisory opinions and makes preliminary findings of violations of Oregon Government Ethics law and the Executive Session provisions of Public Meetings law (ORS 192.660). It also oversees the lobbying regulations of ORS 171.725-171.785. Staff members train public officials and lobbyists, provide written and oral advice to public officials, and investigate allegations of violations of the statutes within the Commission's jurisdiction.

The Commission has nine volunteer members. Eight members are appointed by the Governor upon recommendation by the Democratic and Republican leaders of the Oregon House and Senate. The Governor selects one member directly. All members must be confirmed by the Senate, and no more than three of the members may be from the same political party. The law allows members to serve only one four-year term.

The Government Ethics Commission is administered by an Executive Director selected by the commissioners. The Commission also employs investigative, educational, program and support staff, who are appointed by the Executive Director.

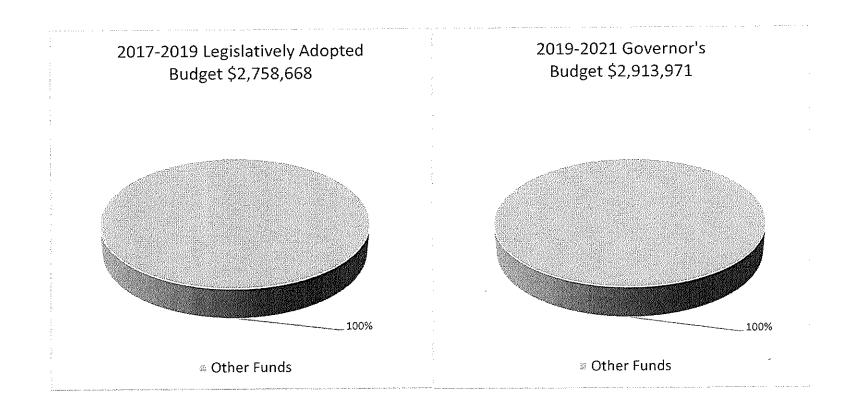
Agency Request

Governor's

Legislatively Adopted

ウ

# **Oregon Government Ethics Commission**



Ś

#### MISSION STATEMENT AND STATUTORY AUTHORITY

The mission of the Oregon Government Ethics Commission (OGEC) is to impartially and effectively administer and enforce Oregon's government ethics laws for the benefit of Oregon's citizens. The Commission emphasizes education in achieving its mission.

The Commission was originally established as the Oregon Government Ethics Commission as the result of a referral to voters in the 1974 general election. The measure passed by a margin of three to one.

The regulatory jurisdiction of the Oregon Government Ethics Commission includes ORS Chapter 244, Oregon Government Ethics law; ORS 171.725 to 171.785 and 171.992, Lobby Regulation law; and the executive session provisions of Oregon Public Meetings law, ORS 192.660. Additional information regarding the implementation of those statutes is contained in Oregon Administrative Rules Division 199, the Oregon Government Ethics Commission administrative rules.

The Commission focuses on training public officials, lobbyists and the public on Oregon Government Ethics law, lobbying regulations, and the executive session provisions of public meeting law so that violations can be avoided.

\_X\_\_\_ Governor's

Legislatively Adopted

9

#### AGENCY PLANS

#### 2017-2027 Ten-Year Plan

The primary focus of the agency's ten-year plan is on education and transparency, with enforcement as a secondary focus. This was a fundamental shift for the agency that began around 2007, since the agency's primary role prior to that date was enforcement.

The OGEC worked with the 2007 Legislature to develop Senate Bill 10, which created an assessment-based funding source for the agency's biennial budget. The funding model assesses all state agencies based on FTE for 50% of the agency's operating budget. The remaining 50% is assessed on local governments based on a percentage of their municipal audit fee. The Department of Administrative Services accounts for the collection of the assessments and transfers the moneys to the agency. The assessment model was a collaborative effort among all local governments. The concept of using the municipal audit fee came directly from the cities, counties and special districts. The agency continues to monitor the usage of the agency's services (state agencies versus local governments) to alter the funding model to ensure an equitable division. Despite the fact that OGEC had to initiate collection efforts to achieve compliance from a few large jurisdictions, compliance with the assessment remains well over 99% for the 2017-19 biennium.

Since 2007, the agency has focused on being proactive, directing its resources toward training public officials and lobbyists on the statutes within the agency's jurisdiction rather than waiting until a violation is alleged. The Commission's two full-time trainers, positions funded by the Legislature in 2007 and 2009, devote their time to training public officials and lobbyists, as well as providing written and oral advice to public officials who call or write to the agency with questions about the application of the statutes within its jurisdiction. A new position, funded in 2015, adds an additional 0.4 FTE focused on education and advice. Since many of the complaints the agency receives are a result of public officials not knowing or understanding the restrictions set forth by the ethics or public meeting laws, this education and advice is crucial to avoid violations.

Over the next decade, the OGEC anticipates growth in several areas. First, the agency continues to increase the amount of training given to public officials each year and the platforms through which the training takes place. This includes web-based trainings and videos, as well as use of interactive technology during in-person training. The agency purchased 50 clickers and the associated software (Turning Point) that allows immediate, interactive participation by each audience member during training sessions, so that the trainers receive instant feedback on whether their teaching has been effective. This technology permits the trainers to adjust their methods and content

\_X\_\_\_ Governor's

immediately and is a much more practical assessment measurement than prior post-training written reviews.

Second, the agency is reviewing and developing administrative rules, updating the ethics administrative rules and developing new administrative rules regarding executive session. The Legislature gave the agency authority to write rules on executive session in 2015. These new and updated rules will provide comprehensive guidance in areas of law that frequently create questions for public officials.

Third, as further detailed below, the agency is using improved technology to increase transparency and address shorter investigatory timelines mandated by statute. The electronic filing system for statements and reports filed with the agency is now online and immediately accessible by the public. A case management system was recently implemented to allow the public to access advice and the outcome of cases more quickly, as well as to improve agency efficiency through the consolidation of advice and streamlining of tasks related to investigations. The public is no longer required to submit a public records request as the information on completed cases is available on the Agency's website, as is approved written advice.

Senate Bill 10 (2007) required the agency to move its Lobbyist and Statement of Economic Interest filings to an electronic format. Due to budget reductions in the 2007-09 biennial budget, the agency ultimately proposed a one-time assessment for the 2013-15 biennium to fund the development and implementation of the electronic reporting system. The electronic reporting system will save local jurisdictions, businesses, and lobbyists money and time in filing their statutorily-required reports with the Commission. The electronic system serves Oregonians by making the information from these reports available on-line immediately and at no cost to them. The agency has eliminated the need for postage and printing of the paper reports. The system launched on time in December of 2015 for Lobbyist registrations. SEI filers and Lobbyist/Clients were able to file their reports on the system starting in first quarter 2016. The system has been a success and was recognized nationally as Innovation of the Year (2016) for the State Scoop Awards. The agency continues to receive praise from filers on the ease of filing their reports, and from the public on the ease of obtaining the information contained on these electronically filed reports. In 2019-21, the agency will add a feature that will allow the compilation of aggregate reports, which will provide the agency and members of the public with statistical data.

On the heels of the successful launch of the agency's Electronic Filing System, the agency was granted funds during the 2015-17 biennium to develop and launch a Case Management System (CMS) to electronically track and publish the outcome of investigations and the advice developed by the agency. The CMS system successfully launched in 2017 providing the public with online access to the results of completed cases. The public may also submit complaints online. In addition, the advice completed by the agency will be available online in a searchable format.

\_X\_\_\_ Governor's

Because the advice is now publicly available, attorneys representing government agencies and public officials, members of the public, and public officials themselves are able to access the advice on their own, improving transparency and reducing some of the more common inquiries that take up staff time and resources. This helps staff ensure that advice the agency develops for one public body or public official is consistent with that given to other public bodies and officials. CMS will also be a tool used by the agency to complete preliminary reviews and investigations in a timely manner under the shortened timelines created by the Legislature in House Bill 2019 (2015). The timeline for preliminary reviews was shortened from 135 days to 30 days, resulting in a need for increased efficiency in addressing complaints as soon as they are received by the agency. The CMS has enabled the agency to meet these increased statutory deadlines. The CMS was recognized nationally as Innovation of the Year (2018) for the State Scoop Awards.

#### 2019-21 Two-Year Plan

**1.** Training on and enforcing the following programs:

### Administer Oregon Government Ethics law – ORS Chapter 244

This chapter prohibits public officials from using their official position for personal financial gain or for the financial gain of a relative or member of household, or for the financial gain of a business with which the public official or a relative or member of household is associated. It also addresses conflicts of interest, gifts that public officials may accept, and nepotism. The agency's functions related to this program include the dissemination of advisory opinions and informal advice, making training presentations, collecting annual Statement of Economic Interest (SEI) filings and investigating complaints. Training will include the provisions of Ethics law, including the changes from HB 2019 and 2020 (2015). SEI filers will continue to be trained on how to use the electronic reporting system (implemented on January 1, 2016) to file their annual SEI online. The information contained within the SEI is immediately available to the public on the agency's website at no cost. The agency also continues to create on-line training modules and webinars allowing public officials to obtain needed training at their own computers. The agency launched its Case Management System (CMS) on time in January 2017 to publish advice and the outcome of investigations in a searchable format on the agency website as required in legislation passed in the 2015 legislative session. 2015 legislation also reduced timeframes for preliminary reviews, and the electronic case management system helps the agency to meet those shortened deadlines.

X\_\_\_ Governor's

\_ Legislatively Adopted

2

#### Administer Lobbying Regulation law – ORS 171.725 – 171.785

These provisions require certain persons who lobby Legislative or Executive officials to register with the agency. The law also requires each lobbyist and each entity that utilizes a lobbyist to periodically report the amount of money they have spent in pursuit of their lobbying objectives. The registrations and quarterly filings are now done through the agency's electronic filing system. The system eliminates the need to mail forms to the lobbyists. They simply register their clients and file their quarterly reports on the agency's on-line system. The information contained within the reports is immediately available to the public on the agency's website. Agency functions under this program area include making training presentations to educate lobbyists on how to comply with the law. This provision also requires that the agency investigate complaints of suspected violations. Violations can result in civil penalties.

## Administer the Executive Sessions provisions of Public Meetings law - ORS 192.660

This portion of law identifies 14 specific purposes for which the governing body of a public body may convene a non-public meeting. It is the only provision of Oregon Public Meetings law that is enforceable by a government agency. Agency functions under this program area include making training presentations in an attempt to help public officials comply with the law. The agency also investigates complaints of possible violations. If violations are found, civil penalties can be imposed on each member of a governing body who participates in an unauthorized executive session.

#### Training on the use of the new Case Management System

The Case Management System debuted in January 2017. In the <u>2019-21</u> biennium, the agency will need to continue to train users (public officials, public bodies and members of the public) on use of the public aspects of the system, including searching for advice, submitting online complaint forms and researching final dispositions of cases.

2. Environmental Factors

In 2005, the Oregon Law Commission was asked to review the ethics laws. With this review came many proposed changes to the laws in the 2007 legislative session. Some of the major changes were assessing public bodies for the operating costs of the OGEC, restricting gifts to no more than \$50.00 per year from a

\_X\_\_\_ Governor's

source with a legislative or administrative interest, prohibiting the acceptance of entertainment by public officials, increasing the reporting frequency of lobbyists and entities that employ lobbyists, expanding the number of Statement of Economic Interest filers, expanding the agency's authority to promulgate administrative rules, and increasing the civil penalties for violations. The 2007 legislature also increased the agency's staffing to accommodate the increased workload created by the revisions of the laws. The agency promulgated administrative rules to bring clarity to the changes to ORS Chapter 244. Both formal and informal written opinions were issued and training sessions were conducted bringing clarity to the new provisions of ORS Chapter 244 and OAR Chapter 199.

The 2009 legislature made additional changes to the ethics laws, some of which were designed to fix problems that arose out of the 2007 legislation. These changes included removal of relatives and members of household from Statement of Economic Interest filings (SEI), a change to the definition of legislative and administrative interest, elimination of the Quarterly Statements filed by SEI filers, and others. Some of these changes dramatically increased the agency's workload by allowing staff to give informal advice to public officials and public bodies and providing protections for public officials who follow informal advice from the agency. The number of formal written opinions decreased, with public officials choosing to use the less formal staff advice. As public officials become increasingly aware of this option via training, staff field more questions on the informal level. Staff advice has been a major consumer of staff resources, to date, approximately 1.8 FTE, using the agency trainers and investigators, as well as the executive director. The agency's case management system, which was launched in January 2017, provides a platform to track advice given by staff.

In 2015, Governor Brown and the Legislature made additional changes to the ethics statutes in ORS Chapter 244. The most significant change for the agency's work was a shortening of the timeline for preliminary review, which is the first stage of investigating a complaint that alleges violations of the statutes within the agency's jurisdiction. This period is now 30 days long where it used to be 135 days. Agency investigators must work on a much shorter timeline. Since preliminary reviews are opened based on complaints, the agency has no control over the timing of the complaints and, at times, resources have been stretched to accommodate the new deadlines.

The agency was also given authority to write administrative rules for ORS 192.660, the executive session provisions of Public Meetings law. These rules will help public officials, public bodies and the public understand the statutes within the agency's jurisdiction. Another change in 2015 was the addition of a Compliance and Education Coordinator to the agency, a position that combines education and investigation, as well as work on administrative rules, advice and policy. During the last biennium, the Agency promulgated

\_X\_\_\_ Governor's

and adopted administrative rules clarifying the provisions of executive session law. During the upcoming biennium, the Agency will propose new administrative rules and revise existing administrative rules to reflect the current state of the law.

As the State of Oregon focuses on transparency, the OGEC is looking for new ways to increase transparency, particularly how to increase public access to the many documents filed with or held by the Commission. The agency launched an Electronic Filing System in late 2015 and early 2016. This system allows public officials to file Statements of Economic Interest through the agency website. Lobbyists also register through the system, and lobbyists and their clients file quarterly expense reports online. All submissions are immediately available to the public. Additional information on cases and advice is publicly available online with the launch of the case management system in 2017. This allows the agency to publish advice and findings of violation online in a searchable format for the public. The result of these two electronic systems is that the work of the agency is much more visible and transparent to the people of the State of Oregon.

The agency maintains a significant commitment to education. In-person training sessions are conducted on location at state agencies, local government bodies and special districts. On-line webinars and training modules continue to train large groups of public officials from many different locations at the same time. Trainers also made instructional videos, available online, to train users on the new electronic filing system, revised pre-existing training materials to reflect changes in the law, and created new training handouts/technical assistance materials. The agency has partnered with the Department of Administrative Services to offer trainings to new members of Boards and Commissions, as well as new DAS management staff, and with the Oregon Health Authority to train new OHA staff as part of their onboarding. The training staff recently began working with Metro and the Department of Environmental Quality to develop and implement regular training programs for their agencies. In the next biennium, the agency will continue to increase the reach of training and to build transparency by making information more widely available.

The Commission also continues to adjudicate complaints alleging violations of the ethics laws (ORS Chapter 244), the executive session provisions of public meetings law (ORS 192.660), and the lobbying regulations (ORS 171.725-171.785). In 2017 the agency migrated its manual complaint process to an electronic Case Management System (CMS). Citizens now file complaints with the agency on-line through CMS. The system was built to include educational tutorials on the agency's jurisdiction. This education has reduced the number of complaints filed that are outside of the agency's statutorily-mandated jurisdiction. Also, CMS includes all advice issued by the agency. Reviewing this advice helps to educate public officials on the Ethics laws, therefore reducing violations. The agency will continue to monitor the effectiveness of its electronic systems.

\_X\_\_\_Governor's

	<u>2014</u>	<u>2015</u>	<u>2016</u>	<u>2017</u>	<u>2018</u>
Complaints received	112	109	52	93	113

3. Agency Initiatives

The agency will continue to use education through formal training sessions, on-line training programs, formal written advice, and informal staff advice to educate public officials on the current state of the law and administrative rules in the 2019-21 biennium. The agency plans the following:

• Prepare and present training sessions so that public officials, lobbyists, and the public will have knowledge of the law (intermediate outcome)

Measure: Training Program's Effectiveness

• Prepare and issue advisory opinions and staff advice both upon request and by agency initiative so that public officials and lobbyists have knowledge of the law (*intermediate outcome*)

Measure: Percentage of statutory time used for preliminary reviews, investigations, staff opinions and Commission advisory opinions.

The agency began implementing the new case management system in the 2015-17 biennium, and January 1, 2017 was the statutory date for publishing the outcome of investigations to the agency website, which was successfully accomplished. The implementation of this new system requires the agency to provide user instructions to public officials, public bodies, and members of the public to allow them to access the full range of what the system offers. The agency will also continue to improve the user experience with the electronic filing system, launched in early 2016, by responding to experiences reported by users and staff.

The high-level outcome of both initiatives is to reduce the number of possible violations of the law reported to the Commission, thereby contributing to the achievement of Oregon Benchmark number 35, Public Management Quality. The result also contributes to the agency's ten-year plan including improving government.

			¥ 6
Agency Request	X Governor's	Legislatively Adopted	Budget Page

#### 4. Criteria for 2019-2021 Budget Development

The Oregon Government Ethics Commission has a primary link to Oregon Benchmark number 35, Public Management Quality. The agency is also aligned with the 10-year outcome of improving government. A primary objective of the OGEC is to provide education and information to all persons in the state who are subject to the agency's jurisdiction, as well as the general public. This can be achieved through the proactive dissemination of educational information and through enforcement actions. The desired intermediate outcome is a decrease in the number of violations of state law committed by public officials and lobbyists. The desired high-level outcome is improving the quality of government and public management in Oregon.

The agency's ability to achieve these outcomes was significantly impaired because of funding reductions in the 2001-2003 and 2003-2005 biennia and again in 2008. The agency made progress on these outcomes with the increased funding that started in the 2009-11 biennium; however, the size of the agency, changes in the law, and the constantly changing roster of public officials throughout Oregon means that the task of training public officials is ongoing.

A new electronic filing system has relieved some of the pressure of quarterly and annual mailing and receipt of filings from public officials, lobbyists and lobbyist clients, but launching the system required significant staff resources to train and assist filers. This continues to improve with each round of filing.

The agency completed a second electronic system, a case management system, to address new timelines and legislative requirements for publication of certain agency documents. Both electronic systems increase governmental transparency because they make information from filings, advice and cases available to the public online. This also alleviates the resources needed to respond to the frequent requests for public records the agency experiences.

During the 2019-21 biennium, the agency will continue to focus its efforts towards training public officials, lobbyists and the public on the requirements of the ethics laws. In addition, the agency will also concentrate on training public officials and the general public on the use of new case management system and accessing the electronically-available information from the case management system and the electronic filing system. The agency will continue to improve the electronic filing system and the case management system. The training to the public will include conveying the value of the agency to Oregonians and how they can benefit from the agency's success.

X Governor's

The criteria for development of the 2019-21 budget are as follows:

- 1. Meet training needs of public bodies, public officials statewide, lobbyists, entities that hire lobbyists and the public through the increased use of on-line, web-based trainings.
- 2. Complete the implementation of the case management system, the first phase of which launched initially in 2017. This will include training of the public officials, public bodies and members of the public, including online video instructions, on how to access information in the system.
- 3. Increase customer service to public bodies and public officials statewide, including responding to requests for advice to help educate on specific matters.
- 5. Performance Measurement Criteria
  - Relationship to agency goals and high-level outcomes
  - Within agency control
  - Availability and reliability of measurement data
  - Realistic and identifiable targets
  - Legislative mandates
- 6. Other Considerations
  - a. <u>Inmate work opportunities</u> The OGEC has not had nor do we anticipate any inmate work opportunities due to the specialized nature of agency responsibilities.
  - b. <u>Alternative Dispute Resolution</u> The OGEC has used ADR (negotiated settlement) in the disposition of cases for over a decade with a high degree of success. The agency continues to attempt to resolve all contested cases through a negotiated settlement agreement. In the past three years, 100% of the contested cases have been completed through a negotiated settlement.

X\_\_\_ Governor's

7. Policy Packages

None.

8. Major Information Technology Projects None

#### 9. Sustainability

Not applicable to this agency

**10.** Regulatory Streamlining

Not applicable to this agency

\_\_\_\_Agency Request

X\_\_\_ Governor's

#### Oregon Government Ethics Commission Oregon Government Ethics Commission

Governor's Budget Cross Reference Number: 19900-000-00-00-00000

2019-21 Biennium

Description	Positions	Full-Time Equivalent (FTE)	ALL FUNDS	General Fund	Lottery Funds	Other Funds	Federal Funds	Nonlimited Other Funds	Nonlimited Federal Funds
2017-19 Leg Adopted Budget	9	9.00	2,705,247	-		- 2,705,247			
2017-19 Emergency Boards	-	-	53,441	-		- 53,441			-
2017-19 Leg Approved Budget	9	9.00	2,758,688	•		- 2,758,688		-	
2019-21 Base Budget Adjustments									
Net Cost of Position Actions									
Administrative Biennialized E-Board, Phase-Out	-	-	96,382	-		- 96,382			-
Estimated Cost of Merit Increase			-	-					-
Base Debt Service Adjustment			-	-					-
Base Nonlimited Adjustment			-	-					
Capital Construction			-	_					•
Subtotal 2019-21 Base Budget	9	9.00	2,855,070	-		- 2,855,070	<u> </u>	-	•
Essential Packages									
010 - Non-PICS Pers Svc/Vacancy Factor									
Non-PICS Personal Service Increase/(Decrease)	-		7,307	-		- 7,307			
Subtotal	-	· -	7,307	-		- 7,307			
020 - Phase In / Out Pgm & One-time Cost									
021 - Phase - In	-			-					
022 - Phase-out Pgm & One-time Costs	-		-	-					
Subtotal			•	-				- ,	
030 - Inflation & Price List Adjustments									
Cost of Goods & Services Increase/(Decrease)			62,587			- 62,587			
State Gov"t & Services Charges Increase/(Decrease	e)		9,628	-		- 9,628			
Subtotal	-		72,215	-		- 72,215			

;

.1

#### Oregon Government Ethics Commission Oregon Government Ethics Commission

#### Governor's Budget Cross Reference Number: 19900-000-00-00-00000

2019-21 Biennium

Description	Positions	Full-Time Equivalent (FTE)	ALL FUNDS	General Fund	Lottery Funds	Other Funds	Federal Funds	Nonlimited Other Funds	Nonlimited Federal Funds
040 - Mandated Caseload									
040 - Mandated Caseload	-	-	-				-		-
050 - Fundshifts and Revenue Reductions									
050 - Fundshifts	-	-	-				-		-
060 - Technical Adjustments									
060 - Technical Adjustments	-	-	-	. <u> </u>			-		
Subtotal: 2019-21 Current Service Level	9	9.00	2,934,592			- 2,934,592			

#### Oregon Government Ethics Commission Oregon Government Ethics Commission

Governor's Budget Cross Reference Number: 19900-000-00-00-00000

2019-21 Biennium

2019-21 Biennium Description	Positions	Full-Time Equivalent (FTE)	ALL FUNDS	General Fund	Lottery Funds	Other Funds	Federal Funds	Nonlimited Other Funds	Nonlimited Federal Funds
Subtotal: 2019-21 Current Service Level	9	9.00	2,934,592	-		- 2,934,592		-	
070 - Revenue Reductions/Shortfall									
070 - Revenue Shortfalls	_	-	-		<u></u>				
Modified 2019-21 Current Service Level	9	9.00	2,934,592			- 2,934,592			
080 - E-Boards									
080 - May 2018 E-Board	-	-							
Subtotal Emergency Board Packages	-	-				-			
Policy Packages									
081 - September 2018 Emergency Board	-	. <del>.</del>							
090 - Analyst Adjustments	-								
091 - Statewide Adjustment DAS Chgs	-		(9,041)	-		- (9,041)			
092 - Statewide AG Adjustment	-		(11,580)	•	-	- (11,580)			
Subtotal Policy Packages	-	-	(20,621)		-	- (20,621)		-	
Total 2019-21 Governor's Budget	9	9.00	2,913,971			- 2,913,971		-	
	4		- 5.63%		_	- 5.63%		<b>_</b> ·	
Percentage Change From 2017-19 Leg Approved Budge Percentage Change From 2019-21 Current Service Leve			0.70%		-	0.70%		- ·	

٩,

#### Oregon Government Ethics Commission

#### Governor's Budget Cross Reference Number: 19900-010-00-00-00000

#### General Program 2019-21 Biennium

Description	Positions	Full-Time Equivalent (FTE)	ALL FUNDS	General Fund	Lottery Funds	Other Funds	Federal Funds	Nonlimited Other Funds	Nonlimited Federal Funds
2017-19 Leg Adopted Budget	9	9.00	2,705,247	-		- 2,705,247			
2017-19 Emergency Boards	-	-	53,441	-		- 53,441			
2017-19 Leg Approved Budget	9	9.00	2,758,688	-		- 2,758,688			
2019-21 Base Budget Adjustments									
Net Cost of Position Actions									
Administrative Biennialized E-Board, Phase-Out	-		96,382	-		- 96,382			
Estimated Cost of Merit Increase			-	-					
Base Debt Service Adjustment			-						
Base Nonlimited Adjustment			-						
Capital Construction			-	-					
Subtotal 2019-21 Base Budget	9	9.00	2,855,070			- 2,855,070			
Essential Packages									
010 - Non-PICS Pers Svc/Vacancy Factor									
Non-PICS Personal Service Increase/(Decrease)	-		7,307	• -		- 7,307			
Subtotal	-		7,307	, .		- 7,307			•
020 - Phase In / Out Pgm & One-time Cost									
021 - Phase - In	-		-						
022 - Phase-out Pgm & One-time Costs			-						
Subtotal				<b>.</b> .					-
030 - Inflation & Price List Adjustments									
Cost of Goods & Services Increase/(Decrease)		- ·	62,587		•	- 62,587			
State Gov"t & Services Charges Increase/(Decrease	2)		9,628	<b>}</b> .	-	- 9,628		- ·	-
Subtotal		<b>.</b> .	72,215	5	-	- 72,215			-

#### Oregon Government Ethics Commission

#### Governor's Budget Cross Reference Number: 19900-010-00-00000

#### **General Program** 2019

2019-21 Biennium							Federal	Nonlimited	Nonlimited
Description	Positions	Full-Time Equivalent (FTE)	ALL FUNDS	General Fund	Lottery Funds	Other Funds	Funds	Other Funds	Federal Funds
040 - Mandated Caseload									
040 - Mandated Caseload	-	-							
050 - Fundshifts and Revenue Reductions									
050 - Fundshifts	-	-							
060 - Technical Adjustments									
060 - Technical Adjustments	-	-				• •			
Subtotal: 2019-21 Current Service Level	9	9.00	2,934,592	-		- 2,934,592			

#### Oregon Government Ethics Commission

#### Governor's Budget Cross Reference Number: 19900-010-00-00-00000

#### General Program 2019-21 Biennium

Description	Positions	Full-Time Equivalent (FTE)	ALL FUNDS	General Fund	Lottery Funds	Other Funds	Federal Funds	Nonlimited Other Funds	Nonlimited Federal Funds
Subtotal: 2019-21 Current Service Level	9	9.00	2,934,592	-		- 2,934,592			
070 - Revenue Reductions/Shortfall									
070 - Revenue Shortfalls	-	-	-						
Modified 2019-21 Current Service Level	9	9.00	2,934,592	_		- 2,934,592		-	
080 - E-Boards									
080 - May 2018 E-Board	-	-		-		•• ••			
Subtotal Emergency Board Packages	••	-		-					
Policy Packages									
081 - September 2018 Emergency Board	-	-	-	. <del>.</del>					
090 - Analyst Adjustments	-	-	-						
091 - Statewide Adjustment DAS Chgs	-	-	(9,041)	-		- (9,041)			
092 - Statewide AG Adjustment	-	-	(11,580)	<u>ــــــــــــــــــــــــــــــــــــ</u>		- (11,580)			
Subtotal Policy Packages			(20,621)	-		- (20,621)		-	•
			0.042.074			- 2,913,971	<u></u>		
Total 2019-21 Governor's Budget	9	9.00	2,913,971						
Percentage Change From 2017-19 Leg Approved Budge	t -		5.63%	, –		- 5.63%		<b>.</b> -	
Percentage Change From 2019-21 Current Service Leve			-0.70%	, <del>-</del>		0.70%		- ·	

#### **Oregon Government Ethics Commission**

Other Funds

#### Agency Number: 19900

2,913,971

2019-21 Leg.

Adopted Audit

Version: Y - 01 - Governor's Budget Agencywide Program Unit Summary 2019-21 Biennium 2019-21 2019-21 Summary Cross Reference Description 2015-17 2017-19 Leg 2017-19 Leg Adopted Approved Cross Reference Actuals Agency Governor's Budget Budget Request Budget Number Budget General Program 010-00-00-00000 Other Funds 2,477,666 2,705,247 2,758,688 2,934,592 2,913,971

2,477,666

2,705,247

2,758,688

2,934,592

TOTAL AGENCY

Agency Request 2019-21 Biennium

Page \_\_\_\_\_

ť

#### **PROGRAM PRIORITIZATION FOR 2019-21**

	cy Na			<b>Oregon Government Ethics</b>	Commissio	n										Agency Nu	umber:	19900			
2019-2	21 Віелл	nium																			
					Agency-Wid	e Prioritie	es for 20	19-21 Bi	iennium										L	21	72
	Agency-Wide Priorities for 2019-21 Biennium           1         2         3         4         15         16         17         18         19										19	20	2								
Pric (ranke	ority ed with priority rst)		Program or Activity Initials	Program Unit/Activity Description	ldentify Key Performance Measure(s)	Primary Purpose Program- Activity Code	GF	LF	OF	NL-OF	FF	NL-FF	TOTAL FUNDS	Pos.	FTE	Program	included as	Legal Req. Code (C, D, FM, FO, S)	Legal Citation	Explain What is Mandatory (for C, FM, and FO Only)	Comments on Proposed Changes to CSL included in Agency Request
	Prgm/ Div																				
Agcy 1	Div	OGEC	CMS/EFS	Case Management System/Electronic Filing System	5	3			303,400				5 303,400	0	0.00	Y	N	S	ORS 244.290		Agency was required to have a functional Case Management System and Electronic Filing System for Statements of Economic Interest Statements and Lobby reporting. Funds are used to pay for the subscription fees to vendor for hostin data and maintenance of systems.
									601,325			1	\$ 601,325	2	2,50	N	Y	S	ORS 244,290		Includes 1/2 CS3 position for training
2	2	OGEC	TRN		2, 5	2							\$ 821,577	3	2.50	N	Y	s	ORS Chap 244		Includes 1/2 CS2 position for investigation
3	3	OGEC	1NV	Investigations	1,3 & 5	3			821,577	ļ		<u> </u>		ļ					ORS Chap 244,		
4	4	OGEC	ADMIN	Administration	4,5&6	3			1,187,669			]	\$ 1,187,669	4	4.00	N	¥	S	ORS Chap 171		
				· · · · · · · · · · · · · · · · · · ·								<u> </u>	5 -					+	-		
	1	· · · · · · · · · · · · · · · · · · ·				1							<u>s</u> -		<u>+</u>			+	-		
													\$ -		1	1		1			
	ļ		L		L				2,913,971	<u>.</u>	-	- 1	\$ 2,913,971	9	9.00						l

#### 7. Primary Purpose Program/Activity Exists

1 Civil Justice

2 Community Development

- 3 Consumer Protection
- 4 Administrative Function 5 Criminal Justice
- 5 Criminal Justice 6 Economic Development
- 7 Education & Skill Development
- 8 Emergency Services
- 9 Environmental Protection
- 10 Public Health
- 11 Recreation, Heritage, or Cultural
- 12 Social Support

#### Prioritize each program activity for the Agency as a whole Document criteria used to prioritize activities:

Oregon Government Ethics Commission is a small agency that depends on all programs to function properly to complete its mission. The agency has been focusing its efforts on training during the past two biennia to reduce the number of violations occuring with public officials throughout the state. Also, the past two biennia have produced many changes to the Ethics laws, requiring the agency to train public officials. The prioritizartion is designed to reflect the agency's focus; however, the agency is statutorily required to perform all functions. With only nine employees, it is difficult to reduce its functions. The \$303,400 is prioritized first, because the agency is required by contract to pay the subscription fees for its Case Managment System and Electronic Filing System to NIC USA. These electronic systems help the agency web its trapparency goals set out in prior legislative sessions. Both electronic systems give the public access through the agency's website to the Statement of Economic Interest and Lobby filings, and the final dispositions and final advice issued by the agency. The public can now report violations on-line using the case management system.

#### 19. Legal Requirement Code

C Constitutional

D Debt Service

FM Federal - Mandatory

FO Federal - Optional (once you choose to participate, certain requirements exist)

\$ Statutory

#### **Reduction Options**

A 10% budget reduction would be \$291,397. A budget reduction of such magnitude would likely render the agency unable to perform its duties in any viable manner. The Government Ethics Commission budget is such that approximately two-thirds is devoted to personal services. Subscription services for the agency's on-line filing system and its case management system will be approximately 11% of the agency's operating budget. Government Ethics Commission responsibilities are defined in statute and require certain activities by the agency, such as collecting public official and lobbyist forms, and requiring associated records to be created and maintained.

In order for the Government Ethics Commission to continue the administration of these programs and provide service for compliance with the various filing requirements, certain costs for overhead cannot be reduced. A reduction could be made in personal services; however, this would require the elimination of a position or the conversion of full-time positions to part-time. Alternatively, to continue operations under a potential reduction utilizing existing staff, a revision of statute to remove or amend currently mandated functions would be needed.

Any reduction in FTE would have an impact on the ability of the Government Ethics Commission to meet its performance measures in most areas, including training, investigations, compliance review, and records maintenance. It would seriously degrade the timeliness and quality of services offered to stakeholders and the public. This would have a direct impact on meeting Oregon Benchmark No. 35, Public Management Quality.

A reduction of 25% would require a reduction of four staff members including the remaining trainer and another investigator of the agency, as well as the remaining front desk staff person not already eliminated in the 10% reduction plan. This reduction in staff would make it impossible for the agency to meet its statutory deadlines and training requirements.

Agency Request

X\_\_\_ Governor's

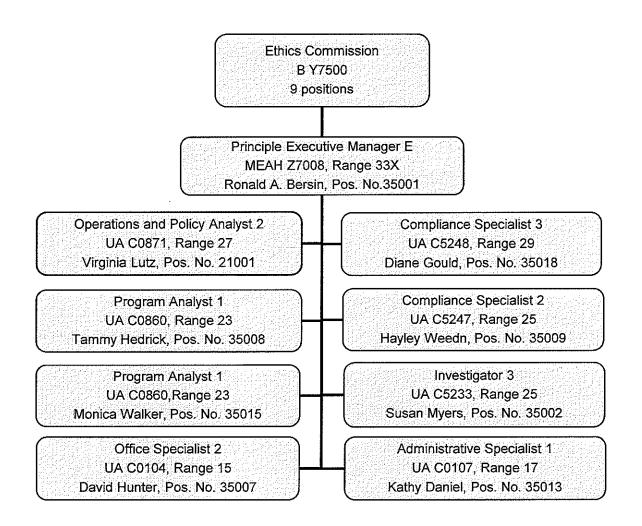
# 10% REDUCTION OPTIONS (ORS 291.216)

ACTIVITY OR PROGRAM	DESCRIBE REDUCTION	AMOUNT AND FUND TYPE	RANK AND JUSTIFICATION
(WHICH PROGRAM OR ACTIVITY WILL NOT BE UNDERTAKEN)	(DESCRIBE THE EFFECTS OF THIS REDUCTION. INCLUDE POSITIONS AND FTE IN 2015-17 AND 2017-19)	(GF, LF, OF, FF. IDENTIFY REVENUE SOURCE FOR OF, FF)	(RANK THE ACTIVITIES OR PROGRAMS NOT UNDERTAKEN IN ORDER OF LOWEST COST FOR BENEFIT OBTAINED)
1. Eliminate OS2 position	Elimination of position would prevent the agency from answering telephones, opening mail, and processing reports timely. The agency also would find it very difficult to answer public records requests.	\$123,476 OF	1
2. Eliminate PA1 Trainer	Elimination of a trainer position (reducing from two positions to one) will make it difficult to respond to requests for trainings, respond to telephone and email questions and writing informal and formal advice requested.	\$174,136 OF	2

29

Oregon Government Ethics Commission

2017 - 2019 Organizational Chart

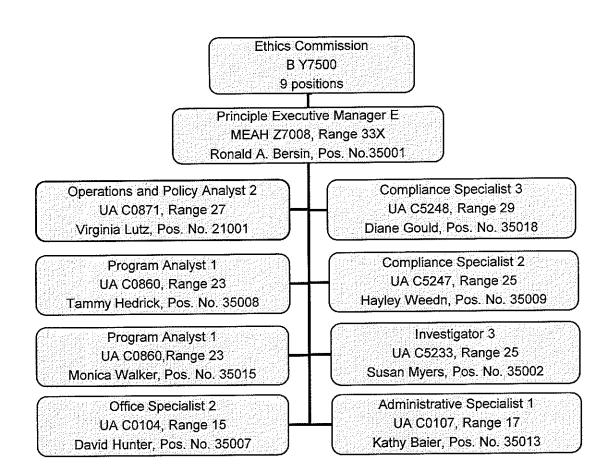


Agency Request

X\_\_\_\_ Governor's

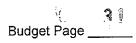
#### Oregon Government Ethics Commission

2019 - 2021 Organizational Chart



Agency Request

X\_\_\_ Governor's



This page intentionally left blank.

# Revenues

# REVENUE FORECAST NARRATIVE

# SOURCES

- 1. Fines and Forfeitures \$30,000
  - ORS 171.992 and ORS 244.350 authorize the Oregon Government Ethics Commission (OGEC) to impose civil penalties for violations of Lobby Regulation laws, Government Ethics laws and Executive Sessions provisions of the Public Meetings laws. In addition, ORS 244.360 permits the Commission to order a person who has been found in violation, and who has obtained financial gain from public office, to forfeit a sum of up to twice the amount gained.
  - <u>General Limitations on Use</u>: All fines and forfeitures are deposited to the General Fund for general governmental purposes and are not available for agency use.
- 2. Charges for Other Services \$0
  - The OGEC charges fees to recover actual costs of producing and distributing public documents such as copies of investigative reports, opinions, lobbyist or public official filings, and audio recordings. The estimate for this potential revenue has been eliminated because of the Electronic Filing System and the Case Management System. Most items are or soon will be available online at no cost.
  - <u>Limitation on Use</u>: No restrictions apply. Expenditures from these revenues are used for general program purposes, primarily to augment payment of Attorney General legal fees.

\_X\_\_\_ Governor's

Legislatively Adopted

## 3. Assessments on Public Entities

• The OGEC receives its operating revenue from an assessment imposed on public entities. Half of the assessment comes from state government and the remaining half is received from all other public entities. The state assessment is based on FTE. Other public entities' assessments are based on the municipal audit fee they currently pay. A percentage is applied to that fee to determine the assessment. The Department of Administrative Services administers the assessment program, including collecting the assessments. The assessments total \$2,934,592 for the 2017-19 biennium, which is \$1,467,296 from local governments and \$1,467,296 from state agencies.

# DETAIL OF LOTTERY FUNDS, OTHER FUNDS, AND FEDERAL FUNDS REVENUE

**Oregon Government Ethics Commission** 

Agency Number: 19900 Cross Reference Number: 19900-000-00-00-00000

019-21 Biennium					nce Number: 1990	
Source	2015-17 Actuals	2017-19 Leg Adopted Budget	2017-19 Leg Approved Budget	2019-21 Agency Request Budget	2019-21 Governor's Budget	2019-21 Leg. Adopted Audit
ther Funds						
Admin and Service Charges	2,038,619	2,524,954	2,524,954	2,958,949	2,958,949	•
Fines and Forfeitures	38.807	30,000	30,000	30,000	30,000	
Other Revenues	11,439	2,000	2,000	2,000	-	
Transfer In - Intrafund	95,250	-	-	-	-	
Transfer Out - Intrafund	(95,250)	-	-	-	-	
Transfer to General Fund	(38,807)	(30,000)	(30,000)	(30,000)		
Total Other Funds	\$2,050,058	\$2,526,954	\$2,526,954	\$2,960,949	\$2,958,949	

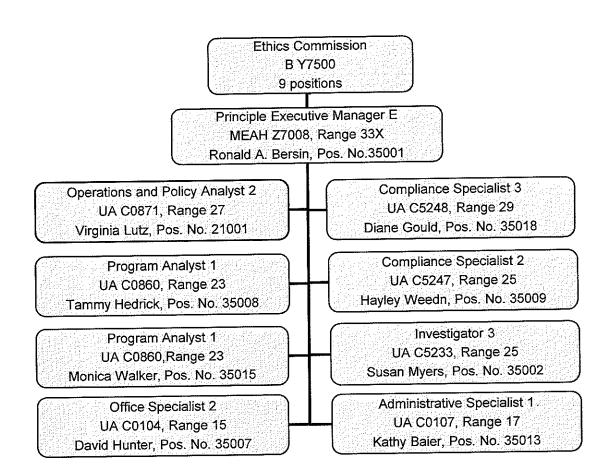
Agency Request 2019-21 Biennium

# Detail of Lottery Funds, Other Funds, and Federal Funds Revenue 2019-21 Oregon Government Ethics Commission

		ORBITS		2017-19	2017-19		2019-21	
Source	Fund	Revenue Acct	2015-2017 Actual	Legislatively Adopted	Legislatively Approved	Agency Request	Governor's Recommended	Legislatively Adopted
Administrative and Service Charges – Other Fund	4150	0415	2,038,619	2,524,954	2,524,954	2,958,949	2,958,949	
Fines and Forfeitures – General Fund Revenue	0050	0505	38,807	30,000	30,000	30,000	30,000	
Other Revenues – Other Fund	4150	0975	11,439	2,000	2,000	2,000	0	
Transfer In - Intrafund			95,250	0	0	0	0	
Transfer Out – Intrafund			(95,250)	0	0	0	0	
Transfer to General Fund	0050	2060	(38,807)	(30,000)	(30,000)	(30,000)	(30,000)	
TOTAL:			\$2,050,058	\$2,526,954	2,526,954	2,960,949	2,958,949	

# **Program Units**

2019 - 2021 Organizational Chart



Agency Request

\_X\_\_\_ Governor's

Legislatively Adopted

Budget Page \_\_\_\_\_

# **General Program**

# **Program Description:**

# Administer Government Ethics law - ORS Chapter 244

This statute prohibits public officials from using their official position for personal financial gain, for the financial gain of a relative or member of household, or for the financial gain of a business with which the public official or a relative or member of household is associated. Other provisions deal with nepotism, methods of handling conflicts of interest, and limitations on gifts that public officials may accept. The agency's functions related to this program include providing written and oral advice to public officials, making training presentations, managing online filing of annual Statements of Economic Interest, and investigating complaints of ethics violations. Violations can result in sanctions ranging from a letter of education to a \$5,000 civil penalty per violation. In 2015, HB 2020 raised the maximum possible sanction to \$10,000 per violation in cases where a public official willfully violates the provisions of ORS 244.040, which prohibits use of official position or office for personal financial gain.

# Administer Lobbying Regulation law - ORS 171.725 - 171.785

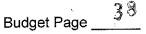
These provisions require certain persons who lobby the Legislative Assembly to register with this agency. Registration takes place online. It requires contact information of the lobbyist and the entity on whose behalf they lobby. The law also requires each lobbyist and each entity that utilizes a lobbyist to report the amount of money they have spent in pursuit of their lobbying objectives each quarter. Agency functions under this program area include training to help lobbyists comply with the law and assisting lobbyists and their clients with the electronic filing. This provision also provides that the agency investigate complaints of suspected violations. Violations can result in civil penalties.

# Administer Executive Sessions provisions of Public Meetings law - ORS 192.660

This portion of law identifies 14 specific purposes for which the governing body of a public body may convene a non-public meeting. It is the only provision of Oregon Public Meetings law that is enforceable by a government agency. Agency functions under this program area include making training presentations in an attempt to help public officials comply with the law. The agency also investigates complaints of possible violations. If violations are found, civil penalties may be imposed on the members of a governing body who participated in the unauthorized executive session.

\_\_\_\_\_ Agency Request

\_\_X\_\_\_Governor's



Oregon Government Ethics Commission Pkg: 010 - Non-PICS Psnl Svc / Vacancy Factor Cross Reference Name: General Program Cross Reference Number: 19900-010-00-00-00000

Description	General Fund	Lottery Funds	Other Funds	Federal Funds	Nonlimited Other Funds	Nonlimited Federal Funds	All Funds
Description	·						
Personal Services							
Temporary Appointments	-	-	- 18	-	-		18
Pension Obligation Bond	-	-	- 6,540	-	. <del>.</del>		6,540
Social Security Taxes	-	-	- 1	-	-		1
Mass Transit Tax	-	-	- 748	-	-		748
Total Personal Services			- \$7,307			-	\$7,307
Total Expenditures							
Total Expenditures	-		- 7,307	-	-	-	7,307
Total Expenditures			- \$7,307			-	\$7,307
Ending Balance							
Ending Balance	-		- (7,307)	-	-	-	(7,307)
Total Ending Balance			- (\$7,307)	-		-	(\$7,307)

Oregon Government Ethics Commission Pkg: 031 - Standard Inflation Cross Reference Name: General Program Cross Reference Number: 19900-010-00-00-00000

Description	General Fund	Lottery Funds	Other Funds	Federal Funds	Nonlimited Other Funds	Nonlimited Federal Funds	All Funds
Services & Supplies			]]			<u> </u>	I
Instate Travel	-	-	722	-		-	722
Employee Training	-	-	269	-	-	-	269
Office Expenses	-	-	819	-	. –	-	819
Telecommunications	-	-	711	-	-	-	711
State Gov. Service Charges	-	. –	9,628	-	. –	. <del>.</del>	9,628
Data Processing	-	-	3,734	-	· -	. <b>-</b>	3,734
Publicity and Publications	-		39	-	· -	-	39
Professional Services	-	. <del>.</del>	398	-		-	398
IT Professional Services	-		13,043	-			13,043
Attorney General	-	. –	32,626	-		. <b>-</b>	32,626
Employee Recruitment and Develop	-		. 94	-		· -	94
Dues and Subscriptions	-		. 17	-		. <b>-</b>	17
Facilities Rental and Taxes	-		3,591	-			3,591
Other Services and Supplies	-		6,235	-		. <b>-</b>	6,235
Expendable Prop 250 - 5000	-		000	-			289
Total Services & Supplies			\$72,215				\$72,215
Total Expenditures							
	-		72,215			. –	72,215
Total Expenditures Total Expenditures		-	• \$72,215		-		\$72,215

\_\_\_\_\_ Agency Request 2019-21 Biennium

Oregon Government Ethics Commission Pkg: 031 - Standard Inflation

### Cross Reference Name: General Program Cross Reference Number: 19900-010-00-000000

Description	General Fund	Lottery Funds	Other Funds	Federal Funds	Nonlimited Other Funds	Nonlimited Federal Funds	All Funds
Ending Balance	I	<b></b>	· ······	•			
Ending Balance	-	-	(72,215)	-			(72,215)
Total Ending Balance	-	-	(\$72,215)	-	•	-	(\$72,215)

Agency Request 2019-21 Biennium

Oregon Government Ethics Commission Pkg: 091 - Statewide Adjustment DAS Chgs Cross Reference Name: General Program Cross Reference Number: 19900-010-00-00-00000

Description	General Fund	Lottery Funds	Other Funds	Federal Funds	Nonlimited Other Funds	Nonlimited Federal Funds	All Funds
Services & Supplies							
Office Expenses	-	-	(978)	-	-		(978)
State Gov. Service Charges	-	-	(4,196)	-	-	-	(4,196)
Data Processing	-	-	(35)	-	-		(35)
Other Services and Supplies	-	-	(3,832)	-	-	-	(3,832)
Total Services & Supplies	-	-	(\$9,041)	<b>پ</b>	-		(\$9,041)
Total Expenditures							
Total Expenditures	-	-	(9,041)	-	-	-	(9,041)
Total Expenditures	-	<b>*</b>	(\$9,041)		-	-	(\$9,041)
Ending Balance							
Ending Balance	-	-	9,041	-	-	-	9,041
Total Ending Balance	-	-	\$9,041	-			\$9,041

\_\_\_\_\_Agency Request 2019-21 Biennium

.

Oregon Government Ethics Commission Pkg: 092 - Statewide AG Adjustment Cross Reference Name: General Program Cross Reference Number: 19900-010-00-000000

Description	General Fund	Lottery Funds	Other Funds	Federal Funds	Nonlimited Other Funds	Nonlimited Federal Funds	All Funds
Services & Supplies			(11,580)				(11,580)
Attorney General Total Services & Supplies			(**** 500)				(\$11,580
Total Expenditures							
Total Expenditures		-	(,,		-	-	(11,580)
Total Expenditures	-		(\$11,580)			. <b> </b>	(\$11,580
Ending Balance							
Ending Balance	-	-	11,580			-	11,580
Total Ending Balance		-	\$11,580	-	-	-	\$11,580

# DETAIL OF LOTTERY FUNDS, OTHER FUNDS, AND FEDERAL FUNDS REVENUE

**Oregon Government Ethics Commission** 

2019-21 Biennium

# Agency Number: 19900

Cross Reference Number: 19900-010-00-00000

Source	2015-17 Actuals	2017-19 Leg Adopted Budget	2017-19 Leg Approved Budget	2019-21 Agency Request Budget	2019-21 Governor's Budget	2019-21 Leg. Adopted Audit
Other Funds					-L	
Admin and Service Charges	2,038,619	2,524,954	2,524,954	2,958,949	2,958,949	-
Fines and Forfeitures	38,807	30,000	30,000	30,000	30,000	-
Other Revenues	11,439	2,000	2,000	2,000	-	-
Transfer In - Intrafund	95,250	-	-	-	-	-
Transfer Out - Intrafund	(95,250)	-	-	-	-	-
Transfer to General Fund	(38,807)	(30,000)	(30,000)	(30,000)	(30,000)	-
Total Other Funds	\$2,050,058	\$2,526,954	\$2,526,954	\$2,960,949	\$2,958,949	

# Detail of Lottery Funds, Other Funds, and Federal Funds Revenue 2019-21 Oregon Government Ethics Commission

		ORBITS		2017-19	2017-19 2017-19		2019-21	
Source	Fund	Revenue Acct	2015-2017 Actual	Legislatively Adopted	Legislatively Approved	Agency Request	Governor's Recommended	Legislatively Adopted
Administrative and Service Charges – Other Fund	4150	0415	2,038,619	2,524,954	2,524,954	2,958,949	2,958,949	
Fines and Forfeitures – General Fund Revenue	0050	0505	38,807	30,000	30,000	30,000	30,000	
Other Revenues – Other Fund	4150	0975	11,439	2,000	2,000	2,000	0	
Transfer In - Intrafund			95,250	0	0	0	0	
Transfer Out – Intrafund			(95,250)	0	0	0	0	
Transfer to General Fund	0050	2060	(38,807)	(30,000)	(30,000)	(30,000)	(30,000)	
TOTAL:			\$2,050,058	\$2,526,954	2,526,954	2,960,949	2,958,949	

\_\_\_\_Agency Request

45

This page intentionally left blank.

46

£

# **Special Reports**

# **Government Ethics Commission**

,

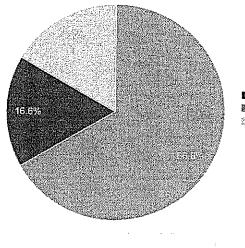
τ

÷

Annual Performance Progress Report Reporting Year 2018 Rublished: 9/27/2018 4:15:37 PM

i i

KPM #	Approved Key Performance Measures (KPMs)	e de la companya de l	<u>.</u>
1	Percentage of statutory time limit used for preliminary reviews, investigations, staff opinions and Commission advisory opinions	and the second second second second	•
2	Quality of investigations completed -		÷.
3	Training Programs Effectiveness -	· · · · · · · · · · · · · · · · · · ·	
4	Minimize Case Disposition Costs - Percentage of contested cases settled before hearing.		÷
5	Oustomer Service - Percentage of customers rating their satisfaction with agency's customer service as "good" or "excellent": overall, timeliness, accuracy, helpfulness, expertise, availability of information.	· · · · · · · · · · ·	
6	Governance Best Practices - Percent of total best practices rret by the commission.		•



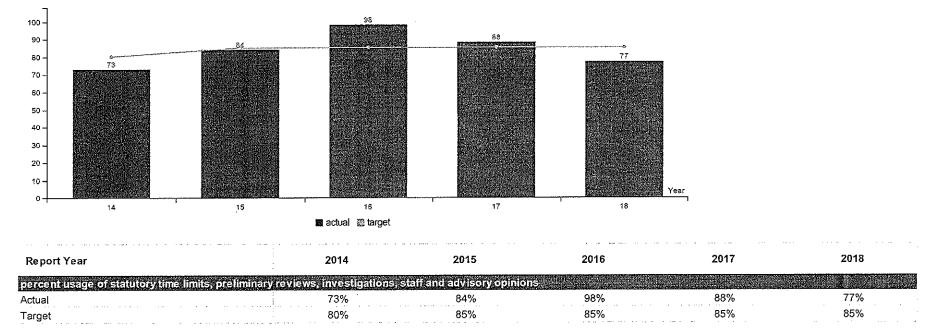
т

III red IIII green IIII yellow

Performance Summary	Green	Yellow	Red
n de la construcción de la constru La construcción de la construcción d La construcción de la construcción d	= Target to -5%	= Target -5% to -15%	= Target > -15%
Summary Stats:	66.67%	16.67%	16.67%

10001-240		 •
KPM#1 Per	ercentage of statutory time limit used for preliminary reviews, investigations, staff opinions and Commission advisory opinions	 
Daf	ata Collection Period: Jan 01 - Dec 31	 

#### \* Upward Trend = negative result



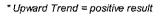
#### How Are We Doing

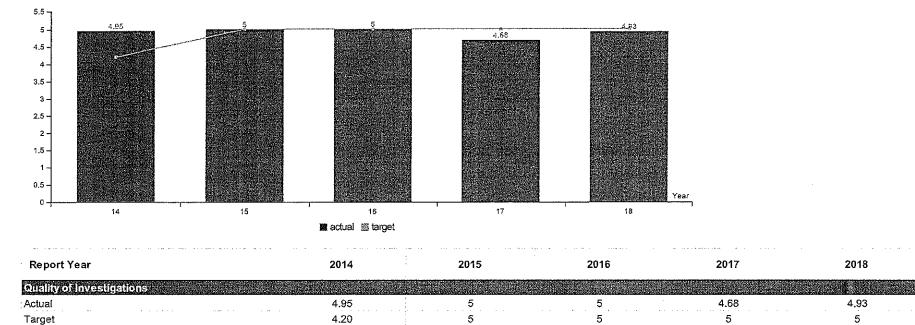
The data reflected is from the calendar year 2017. We are outperforming our target. Each of the categories, Preliminary Reviews (80%), Investigations (63%) Staff Opinions (97%) and Advisory Opinions (70%) were completed well within the statutory time limitation. During the majority of the time period, the agency was fully staffed, which helped us to excel in this measure.

#### Factors Affecting Results

Staffing, as mentioned earlier, helped the agency to exceed this measure goal. The majority of the year, the agency was fully staffed with experienced personnel.

	the second se	 	 		· · ·	
KPM #2	Quality of investigations completed -					
		 	 	and a second	the second second second	the second se
	Data Collection Period: Jan 01 - Dec 31					





#### na in a sea a s

How Are We Doing

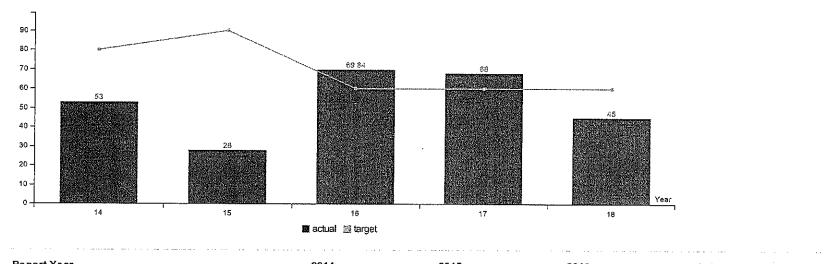
The review categories scored at Timeliness (4.8), Accessibility (5.0), Objectivity (5.0), and Organization (4.9), out of a maximum score of 5. This is an improvement from the previous year (4.68). The improvement was due to more experienced personnel. The agency will continue to strive for a perfect score (target) of 5.

#### Factors Affecting Results

Investigative personnel were more experienced in 2017 over 2016, resulting in an increased score. However we still fell short of our target of a perfect score of 5.

KPM #3	Training Program's Effectiveness -	and the second	
	Data Collection Period: Jan 01 - Dec 31		
والمراجعة متصمية المراجع المراجع المراجع		. ایران	

#### \* Upward Trend = positive result



Report Year	2014	2015	2016	2017	2018
Percentage of increase/decrease of knowledge base					
Actual	53%	28%	69.84%	68%	45%
Target	80%	90%	60%	60%	60%

#### How Are We Doing

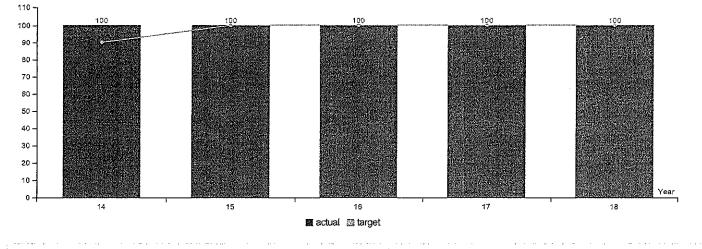
The measurement here is the difference between the number of correct answers to a pretest before the training, in comparison with the number of correct answers at the end of the training session. Before the trainings, participants scored 63.48% correct answers. At the end of the training session, participants scored 91.79% correctly. This is a substantial increase in knowledge, but below our target percentage.

#### Factors Affecting Results

The agency began using electronic devices (clickers) to capture answers to questions asked by the trainers. The participation of the attendees has dramatically increased.

KPM #4	Minimize Case Disposition Costs - Percentage of	contested cases settled before be		
presenter in the second	and the second			
	Data Collection Period: Jan 01 - Dec 31			

<sup>\*</sup> Upward Trend = positive result



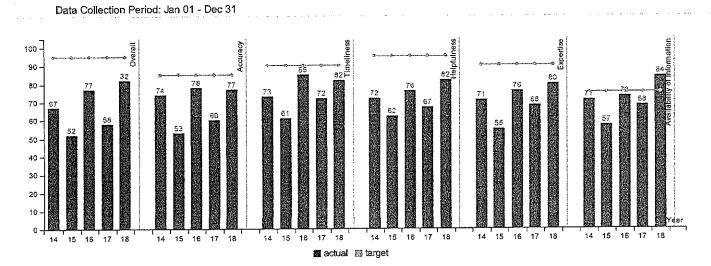
Report Year	2014	2015	2016	2017	2018
Percentage of Contested Cases Settled Befo	re Hearing				
Actual	100	100	100	100	100
Target	. 90	100	100	100	100

#### How Are We Doing

The data reported is for the calendar year 2017. The agency continues to settle 100 % of its cases.

#### Factors Affecting Results

The agency is required to pay the respondent's attorney fees if the agency does not prevail in a contested case proceeding. The agency is unique in state government with that requirement. The risk of taking cases to contested case hearings is simply too high; therefore, the agency prefers to settle its cases. The agency has a submitted a legislative concept to address this problem.



Report Year 1.0 Overall Actual Target a distribut AGCULECY 85 Actual Target Timeliness Actual Target Helpfulness Actual Target Expertise Actual Target Availability of Information Actual Target

How Are We Doing

KPM #5 Customer Service - Percentage of customers rating their satisfaction with agency's customer service as "good" or "excellent": overall, timeliness, accuracy, helpfulness, expertise, availability of information.

# 

The data included 116 responses. The agency is still affected by the Kitzhaber/Hayes cases with many comments that the agency should have been harsher with the former Governor and First Lady. Overall, I am please with the results, especially when you consider the Commission's regulatory functions. The agency will continue to focus on our customer service by looking for improvements in each category next year.

#### Factors Affecting Results

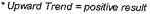
٠

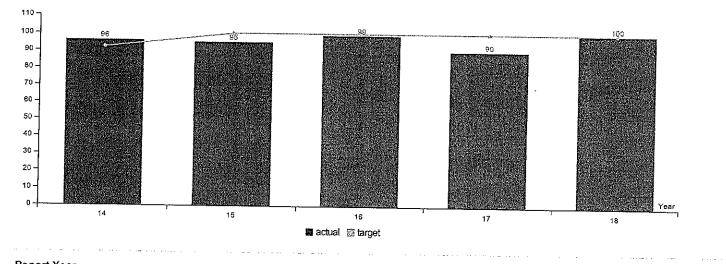
.

Some high profile cases have affected the comments from participants of the survey. The agency will continue to look for ways to improve its customer service. Currently, the agency's Case Management System allows the public to view the agency's final outcomes on investigations. We have received numerous positive comments on the system and the information it provides to the public on-line without the need for a public records request. The agency also continues to benefit from the information gathered and displayed on-line from its Electronic Filing System for Statements of Economic Interest (SEIs) and Lobby reports. The agency believes this continued increased on-line reporting will have positive impacts on its customer service.

# . . .

KPM #6 Governance Best Practices - Percent of total best practices met by the commission.	 ····	• • •
Data Collection Period; Jan 01 - Dec 31	 · · · · · · · · · · · · · · · · · · ·	
	 en a secondaria de la companya de la	





Report Year	2014	2015	2016	2017	2018
Best Practices				2011	2010
Actual	96	95	00		
Target	92	100	. 99 100		100
How Aro Ma Daine	······································			100	100

### How Are We Doing

The Commission was unanimous in its assessment of the Best Practices Survey.

### Factors Affecting Results

Future years should also see similar results, since this Commission should stay intact through the next couple of years with no turnover.

# Oregon Government Ethics Commission Afirmative Action EEO Data

12/31/18 STATISTICS - EEO CATEGORY	TOTL EMP	MEN FT	MEN %	WOMEN FT	WOMEN %	WOMEN PRTY	WOMEN GOAL	WOMEN < GOAL	POC FT	POC %	POC PRTV	POC GOAL	POC < GOAL	AF-AM FT	AF-AM %	AF-AM PRTY	AF-AM GOAL
Z7008 PRINCIPAL EXECUTIVE/MANAGER E	1	1	100.00%	0	0.00%	36.60%	0.3	0.3	0	0.00%	12.20%	0.1	0.1	0	0.00%	5.80%	0
A02 UPPER MANAGEMENT (SR 31+)	1	1	100.00%	0	0.00%	36.60%	0.3	0.3	0	0.00%	12.20%	0.1	0.1	0	0.00%	5.80%	0
A OFFICIAL/ADMINISTRATOR	1	1	100.00%	0	0.00%			0.3	0	0.00%			0.1	0	0.00%		
C5233 INVESTIGATOR 3	1	0	0.00%	1	100.00%	48.10%	0.4		0	0.00%	10.70%	0.1	0.1	0	0.00%	3.10%	0
C5247 COMPLIANCE SPECIALIST 2	1	0	0.00%	1	100.00%	48.10%	0.4		0	0.00%	10.70%	0.1	0.1	0	0.00%	3.10%	0
C5248 COMPLIANCE SPECIALIST 3	1	0	0.00%	1	100.00%	48.10%	0.4		0	0.00%	10.70%	0.1	0.1	0	0.00%	3.10%	0
B11 INSPECTOR/COMPLIANCE/INVESTGTR	3	0	0.00%	3	100.00%	48.10%	1.4		0	0.00%	10.70%	0.3	0.3	0	0.00%	3.10%	0
C0860 PROGRAM ANALYST 1	2	0	0.00%	2	100.00%	41.10%	0.8		0	0.00%	9.50%	0.1	0.1	0	0.00%	2.40%	0
C0871 OPERATIONS & POLICY ANALYST 2	1	0	0.00%	1	100.00%	41.10%	0.4		0	0.00%	9.50%	0		0	0.00%	2.40%	0
B16 PROGRAM COORDINATOR/ANALYST	3	0	0.00%	3	100.00%	41.10%	1.2		0	0.00%	9.50%	0.2	0.2	0	0.00%	2.40%	0
B PROFESSIONALS	6	0	0.00%	6	100.00%				0	0.00%			0.5	0	0.00%		
C0104 OFFICE SPECIALIST 2	1	1	100.00%	0	0.00%	70.30%	0.7	0.7	0	0.00%	9.70%	0		0	0.00%	1.80%	0
C0107 ADMINISTRATIVE SPECIALIST 1	1	0	0.00%	1	100.00%	70.30%	0.7		0	0.00%	9.70%	0		0	0.00%	1.80%	0
F00 ADMINISTRATIVE SUPPORT	2	1	50.00%	1	50.00%	70.30%	1.4	0.4	0	0.00%	9.70%	0.1	0.1	0	0.00%	1.80%	0
F ADMINISTRATIVE SUPPORT	2	1	50.00%	1	50.00%			0.4	0	0.00%			0.1	0	0.00%		
TOTALS		2	22.22%	7	77.77%			0.7	0	0.00%			0.7	0	0.00%		

\*

# Oregon Government Ethics Commission Afirmative Action EEO Data

AF-AM < GOAL HISP FT	HISP %	HISP PRTY	HISP GOAL	HISP < GOAL	ASIAN FT	ASIAN %	ASIAN PRTY	ASIAN GOAL	ASIAN < GOAL	NATAM FT	NATAM %	NATAM PRTY	NATAM GOAL	NATAM < GOAL	PWD FT	PWD %	PWD PRTY	PWD GOAL	PWD < GOAL
0	0.00%	3.50%	0		0	0.00%	2.00%	0		0	0.00%	1.00%	0		0	0.00%	6.00%	0	
0	0.00%	3.50%	0		0	0.00%	2.00%	0		0	0.00%	1.00%	0		0	0.00%	6.00%	0	
0	0.00%				0	0.00%				0	0.00%				0	0.00%			
0	0.00%	3.80%	0		0	0.00%	2.70%	0		0	0.00%	1.00%	0		0	0.00%	6.00%	0	
0	0.00%	3.80%	0		0	0.00%	2.70%	0		0	0.00%	1.00%	0		1	100.00%	6.00%	0	
0	0.00%	3.80%	0		0	0.00%	2.70%	0		0	0.00%	1.00%	0		0	0.00%	6.00%	0	
0	0.00%	3.80%	0.1	0.1	0	0.00%	2.70%	0		0	0.00%	1.00%	0		1	33.33%	6.00%	0.1	
0	0.00%	3.20%	0		0	0.00%	3.10%	0		0	0.00%	0.80%	0		0	0.00%	6.00%	0.1	0.1
0	0.00%	3.20%	0		0	0.00%	3.10%	0		0	0.00%	0.80%	0		0	0.00%	6.00%	0	
0	0.00%	3.20%	0		0	0.00%	3.10%	0		0	0.00%	0.80%	0		0	0.00%	6.00%	0.1	0.1
0	0.00%			0.1	0	0.00%				0	0.00%				1	16.66%			0.1
0	0.00%	3.60%	0		0	0.00%	2.40%	0		0	0.00%	1.80%	0		0	0.00%	6.00%	0	
0	0.00%	3.60%	0		0	0.00%	2.40%	0		0	0.00%	1.80%	0		0	0.00%	6.00%	0	
0	0.00%	3.60%	0		0	0.00%	2.40%	0		0	0.00%	1.80%	0		0	0.00%	6.00%	0.1	0.1
0	0.00%				0	0.00%				0	0.00%				0	0.00%			0.1
0	0.00%			0.1	0	0.00%				0	0.00%				1	11.11%			0.2

# Oregon Government Ethics Comission Affirmative Action EEO Data

12/31/18 STATS FUNCTIONAL UNIT (RDC)	TOTAL EMP	MEN	MEN %	WOMEN	WOMEN %	POC	POC %	AF-AM	ASIAN	HISP	NATAM	PWD	PWD %
C0104 OFFICE SPECIALIST 2	1	1	100.00%	0	0.00%	0	0.00%	0	0	0	0	0	0.00%
C0107 ADMINISTRATIVE SPECIALIST 1	1	0	0.00%	1	100.00%	0	0.00%	0	0	0	0	0	0.00%
C0860 PROGRAM ANALYST 1	2	0	0.00%	2	100.00%	0	0.00%	0	0	0	0	0	0.00%
C0871 OPERATIONS & POLICY ANALYST 2	1	0	0.00%	1	100.00%	0	0.00%	0	0	0	0	0	0.00%
C5233 INVESTIGATOR 3	1	0	0.00%	1	100.00%	0	0.00%	0	0	0	0	0	0.00%
C5247 COMPLIANCE SPECIALIST 2	1	0	0.00%	1	100.00%	0	0.00%	0	0	0	0	1	100.00%
C5248 COMPLIANCE SPECIALIST 3	1	0	0.00%	1	100.00%	0	0.00%	0	0	0	0	0	0.00%
Z7008 PRINCIPAL EXECUTIVE/MANAGER E	1	1	100.00%	0	0.00%	0	0.00%	0	0	0	0	0	0.00%
	09	2	22.22%	7	77.77%	0	0.00%	0	0	0	0	1	11.11%
TOTALS	9	2	22.22%	7	77.77%	0	0.00%	0	0	0	0	1	11.11%

# Oregon Government Ethics Commission Affirmative Action EEO Data

12/31/18 STATISTICS - EEO CATEGORY	TOTLEMP	MEN FT	MEN %	WOMEN FT	WOMEN %	WOMEN PRTY	WOMEN GOAL	WOMEN < GOAL	POC FT	POC %	POC PRTY	POC GOAL	POC < GOAL	AF-AM FT	AF-AM %	AF-AM PRTY	AF-AM GOAL
Z7008 PRINCIPAL EXECUTIVE/MANAGER E	1	1	100.00%	0	0.00%	36.60%	0.3	0.3	0	0.00%	12.20%	0.1	0.1	0	0.00%	5.80%	0
000 A02	1	1	100.00%	0	0.00%	36.60%	0.3	0.3	0	0.00%	12.20%	0.1	0.1	0	0.00%	5.80%	0
C5233 INVESTIGATOR 3	1	0	0.00%	1	100.00%	48.10%	0.4		0	0.00%	10.70%	0.1	0.1	0	0.00%	3.10%	0
C5247 COMPLIANCE SPECIALIST 2	1	0	0.00%	1	100.00%	48.10%	0.4		0	0.00%	10.70%	0.1	0.1	0	0.00%	3.10%	0
C5248 COMPLIANCE SPECIALIST 3	1	0	0.00%	1	100.00%	48.10%	0.4		0	0.00%	10.70%	0.1	0.1	0	0.00%	3.10%	0
000 B11	3	0	0.00%	3	100.00%	48.10%	1.4		0	0.00%	10.70%	0.3	0.3	0	0.00%	3.10%	0
C0860 PROGRAM ANALYST 1	2	0	0.00%	2	100.00%	41.10%	0.8		0	0.00%	9.50%	0.1	0.1	0	0.00%	2.40%	0
C0871 OPERATIONS & POLICY ANALYST 2	1	0	0.00%	1	100.00%	41.10%	0.4		0	0.00%	9.50%	0		0	0.00%	2.40%	0
000 B16	3	0	0.00%	3	100.00%	41.10%	1.2		0	0.00%	9.50%	0.2	0.2	0	0.00%	2.40%	0
C0104 OFFICE SPECIALIST 2	1	1	100.00%	0	0.00%	70.30%	0.7	0.7	0	0.00%	9.70%	0		0	0.00%	1.80%	0
C0107 ADMINISTRATIVE SPECIALIST 1	1	0	0.00%	1	100.00%	70.30%	0.7		0	0.00%	9.70%	0		0	0.00%	1.80%	0
000 F00	2	1	50.00%	1	50.00%	70.30%	1.4	0.4	0	0.00%	9.70%	0.1	0.1	0	0.00%	1.80%	0
TOTALS	9	2	22.22%	7	77.77%			0.7	0	0.00%			0.7	0	0.00%		

# Oregon Government Ethics Commission Affirmative Action EEO Data

AF AM < GOAL HISP FT	HISP %	HISP PRTY	HISP GOAL	HISP < GOAL	ASIAN FT	ASIAN %	ASIAN PRTY	ASIAN GOAL	ASIAN < GOAL	NATAM FT	NATAM %	NATAM PRTY	NATAM GOAL	NATAM < GOAL	PWD FT	PWD %	PWD PRTY	PWD GOAL	PWD < GOAL
0	0.00%	3.50%	0		0	0.00%	2.00%	0		0	0.00%	1.00%	0		0	0.00%	6.00%	0	
0		3.50%	0		0	0.00%	2.00%	0		0	0.00%	1.00%	0		0	0.00%	6.00%	0	
0	0.00%	3.80%	0		0	0.00%	2.70%	0		0	0.00%	1.00%	0		0	0.00%	6.00%	0	
0	0.00%	3.80%	0		0	0.00%	2.70%	0		0	0.00%	1.00%	0		1	100.00%	6.00%	0	
0	0.00%	3.80%	0		0	0.00%	2.70%	0		0	0.00%	1.00%	0		0	0.00%	6.00%	0	
0	0.00%	3.80%	0.1	0.1	0	0.00%	2.70%	0		0	0.00%	1.00%	0		1	33.33%	6.00%	0.1	
0	0.00%	3.20%	0		0	0.00%	3.10%	0		0	0.00%	0.80%	0		0	0.00%	6.00%	0.1	0.1
0	0.00%	3.20%	0		0	0.00%	3.10%	0		0	0.00%	0.80%	0		0	0.00%	6.00%	0	
0	0.00%	3.20%	0		0	0.00%	3.10%	0		0	0.00%	0.80%	0		0	0.00%	6.00%	0.1	0.1
0	0.00%	3.60%	0		0	0.00%	2.40%	0		0	0.00%	1.80%	0		0	0.00%	6.00%	0	
0	0.00%	3.60%	0		0	0.00%	2.40%	0		0	0.00%	1.80%	0		0	0.00%	6.00%	0	
0	0.00%	3.60%	0		0	0.00%	2.40%	0		0	0.00%	1.80%	0		0	0.00%	6.00%	0.1	0.1
0	0.00%			0.1	0	0.00%				0	0.00%				1	11.11%			0.2

Summary Cross Reference Listing and Packages

# 2019-21 Biennium

Agency Number: 19900 BAM Analyst: Morse-Miller, Haylee Budget Coordinator: UNASSIGNED

Cross Reference	Cross Reference Description	Package	Priority	Package Description	Package Group
Number		Number			
010-00-00-00000	General Program	010	0	Non-PICS PsnI Svc / Vacancy Factor	Essential Packages
010-00-00-00000	General Program	021	0	Phase - In	Essential Packages
010-00-00-00000	General Program	022	0	Phase-out Pgm & One-time Costs	Essential Packages
010-00-00-00000	General Program	031	0	Standard Inflation	Essential Packages
010-00-00-00000	General Program	032	0	Above Standard Inflation	Essential Packages
010-00-00-00000	General Program	033	0	Exceptional Inflation	Essential Packages
010-00-00-00000	General Program	040	0	Mandated Caseload	Essential Packages
010-00-00-00000	General Program	081	0	September 2018 Emergency Board	Policy Packages
010-00-00-00000	General Program	090	0	Analyst Adjustments	Policy Packages
010-00-00-00000	General Program	091	0	Statewide Adjustment DAS Chgs	Policy Packages
010-00-00-00000	General Program	092	0	Statewide AG Adjustment	Policy Packages

Policy Package List by Priority 2019-21 Biennium

Agency Number: 19900 BAM Analyst: Morse-Miller, Haylee

Budget Coordinator: UNASSIGNED

Priority	Policy Pkg Number	Policy Pkg Description	Summary Cross Reference Number	Cross Reference Description
0	081	September 2018 Emergency Board	010-00-00-00000	General Program
	090	Analyst Adjustments	010-00-00-00000	General Program
	091	Statewide Adjustment DAS Chgs	010-00-00-00000	General Program
	092	Statewide AG Adjustment	010-00-00-00000	General Program

## Agency Number: 19900

Budget Support - Detail Revenues and Expenditures 2019-21 Biennium **Oregon Government Ethics Commission** 

Cross Reference Number: 19900-000-00-00-00000

Description	2015-17 Actuals	2017-19 Leg Adopted Budget	2017-19 Leg Approved Budget	2019-21 Agency Request Budget	2019-21 Governor's Budget	2019-21 Leg. Adopted Audit
BEGINNING BALANCE				• • •		
0025 Beginning Balance						
3400 Other Funds Ltd	1,219,670	647,355	647,355	715,787	715,787	
0030 Beginning Balance Adjustment						
3400 Other Funds Ltd	-	76,645	76,645	-	-	
BEGINNING BALANCE						
3400 Other Funds Ltd	1,219,670	724,000	724,000	715,787	715,787	
TOTAL BEGINNING BALANCE	\$1,219,670	\$724,000	\$724,000	\$715,787	\$715,787	
REVENUE CATEGORIES			*****	<u> </u>		******
CHARGES FOR SERVICES						
0415 Admin and Service Charges						
3400 Other Funds Ltd	2,038,619	2,524,954	2,524,954	2,958,949	2,958,949	
FINES, RENTS AND ROYALTIES						
0505 Fines and Forfeitures						
8800 General Fund Revenue	38,807	30,000	30,000	30,000	30,000	
OTHER						
0975 Other Revenues						
3400 Other Funds Ltd	11,439	2,000	2,000	2,000	-	
TRANSFERS IN						
1010 Transfer In - Intrafund						
3400 Other Funds Ltd	95,250	-	-	-	-	
REVENUE CATEGORIES						
3400 Other Funds Ltd	2,145,308	2,526,954	2,526,954	2,960,949	2,958,949	
12/12/18		Page 1 of 12	<u>, — </u>	BDV103A - Budge	et Support - Detail Rev	enues & Expenditure

10:41 AM

ւթե BDV103A

## Agency Number: 19900

**Budget Support - Detail Revenues and Expenditures** 2019-21 Biennium **Oregon Government Ethics Commission** 

Cross Reference Number: 19900-000-00-00-00000

Description	2015-17 Actuals	2017-19 Leg Adopted Budget	2017-19 Leg Approved Budget	2019-21 Agency Request Budget	2019-21 Governor's Budget	2019-21 Leg. Adopted Audit
8800 General Fund Revenue	38,807	30,000	30,000	30,000	30,000	
TOTAL REVENUE CATEGORIES	\$2,184,115	\$2,556,954	\$2,556,954	\$2,990,949	\$2,988,949	
TRANSFERS OUT						
2010 Transfer Out - Intrafund						
3400 Other Funds Ltd	(95,250)	-	-	-	-	
2060 Transfer to General Fund						
8800 General Fund Revenue	(38,807)	(30,000)	(30,000)	(30,000)	(30,000)	
TRANSFERS OUT						
3400 Other Funds Ltd	(95,250)	-	-	-	-	
8800 General Fund Revenue	(38,807)	(30,000)	(30,000)	(30,000)	(30,000)	
TOTAL TRANSFERS OUT	(\$134,057)	(\$30,000)	(\$30,000)	(\$30,000)	(\$30,000)	
AVAILABLE REVENUES	- ++ -++ + ++ ++ ++ ++ ++ ++ ++ ++ ++ ++					
3400 Other Funds Ltd	3,269,728	3,250,954	3,250,954	3,676,736	3,674,736	
TOTAL AVAILABLE REVENUES	\$3,269,728	\$3,250,954	\$3,250,954	\$3,676,736	\$3,674,736	
EXPENDITURES						
PERSONAL SERVICES						
SALARIES & WAGES						
3110 Class/Unclass Sal. and Per Diem						
3400 Other Funds Ltd	949,382	1,081,128	1,119,322	1,205,832	1,205,832	
3160 Temporary Appointments						
3400 Other Funds Ltd	-	466	466	484	484	
3170 Overtime Payments						
3400 Other Funds Ltd	399	-	-	-	-	
12/12/18		Page 2 of 12		BDV103A - Budge	et Support - Detail Rev	enues & Expenditur

10:41 AM

### Agency Number: 19900

Budget Support - Detail Revenues and Expenditures 2019-21 Biennium

**Oregon Government Ethics Commission** 

Description	2015-17 Actuals	2017-19 Leg Adopted Budget	2017-19 Leg Approved Budget	2019-21 Agency Request Budget	2019-21 Governor's Budget	2019-21 Leg. Adopted Audit
3190 All Other Differential				·		
3400 Other Funds Ltd	13,167	-	-	-	-	
SALARIES & WAGES						
3400 Other Funds Ltd	962,948	1,081,594	1,119,788	1,206,316	1,206,316	
TOTAL SALARIES & WAGES	\$962,948	\$1,081,594	\$1,119,788	\$1,206,316	\$1,206,316	
OTHER PAYROLL EXPENSES						
3210 Empl. Rel. Bd. Assessments						
3400 Other Funds Ltd	346	456	456	488	488	
3220 Public Employees' Retire Cont						
3400 Other Funds Ltd	162,543	202,950	206,804	201,575	201,575	
3221 Pension Obligation Bond						
3400 Other Funds Ltd	58,134	61,151	61,420	67,960	67,960	
3230 Social Security Taxes						
3400 Other Funds Ltd	73,147	82,741	82,741	92,282	92,282	
3250 Worker's Comp. Assess. (WCD)						
3400 Other Funds Ltd	503	621	621	522	522	
3260 Mass Transit Tax						
3400 Other Funds Ltd	5,770	6,490	6,490	7,238	7,238	
3270 Flexible Benefits						
3400 Other Funds Ltd	238,819	300,024	311,148	316,656	316,656	
OTHER PAYROLL EXPENSES						
3400 Other Funds Ltd	539,262	654,433	669,680	686,721	686,721	
TOTAL OTHER PAYROLL EXPENSES	\$539,262	\$654,433	\$669,680	\$686,721	\$686,721	

#### 12/12/18 10:41 AM

Page 3 of 12

Cross Reference Number: 19900-000-00-00-00000

### Agency Number: 19900

Budget Support - Detail Revenues and Expenditures 2019-21 Biennium Oregon Government Ethics Commission Cross Reference Number: 19900-000-00-00-00000

Description	2015-17 Actuals	2017-19 Leg Adopted Budget	2017-19 Leg Approved Budget	2019-21 Agency Request Budget	2019-21 Governor's Budget	2019-21 Leg. Adopted Audit
P.S. BUDGET ADJUSTMENTS						
3465 Reconciliation Adjustment						
3400 Other Funds Ltd	-	(120)	(120)	-	-	
PERSONAL SERVICES						
3400 Other Funds Ltd	1,502,210	1,735,907	1,789,348	1,893,037	1,893,037	
TOTAL PERSONAL SERVICES	\$1,502,210	\$1,735,907	\$1,789,348	\$1,893,037	\$1,893,037	
SERVICES & SUPPLIES						
4100 Instate Travel						
3400 Other Funds Ltd	19,855	19,004	19,004	19,726	19,726	
4125 Out of State Travel						
3400 Other Funds Ltd	1,379	<del></del>	-	-	-	
4150 Employee Training						
3400 Other Funds Ltd	7,563	7,080	7,080	7,349	7,349	
4175 Office Expenses						
3400 Other Funds Ltd	16,331	21,557	21,557	22,376	21,398	
4200 Telecommunications						
3400 Other Funds Ltd	22,285	18,723	18,723	19,434	19,434	
4225 State Gov. Service Charges						
3400 Other Funds Ltd	50,774	52,557	52,557	62,185	57,989	
4250 Data Processing						
3400 Other Funds Ltd	49,134	98,254	98,254	101,988	101,953	
4275 Publicity and Publications						
3400 Other Funds Ltd	864	1,023	1,023	1,062	1,062	

### Agency Number: 19900

Budget Support - Detail Revenues and Expenditures 2019-21 Biennium Oregon Government Ethics Commission

Cross Reference Number: 19900-000-00-00-00000

Description	2015-17 Actuals	2017-19 Leg Adopted Budget	2017-19 Leg Approved Budget	2019-21 Agency Request Budget	2019-21 Governor's Budget	2019-21 Leg. Adopted Audit
4300 Professional Services						
3400 Other Funds Ltd	328,270	9,469	9,469	9,867	9,867	
4315 IT Professional Services						
3400 Other Funds Ltd	104,952	310,552	310,552	323,595	323,595	
4325 Attorney General					,	
3400 Other Funds Ltd	137,644	161,995	161,995	194,621	183,041	
4375 Employee Recruitment and Develop						
3400 Other Funds Ltd	119	2,484	2,484	2,578	2,578	
4400 Dues and Subscriptions			,			
3400 Other Funds Ltd	14	450	450	467	467	
4425 Facilities Rental and Taxes						
3400 Other Funds Ltd	72,515	94,494	94,494	98,085	98,085	
4575 Agency Program Related S and S				,	,	
3400 Other Funds Ltd	1,614	-	-	-	-	
4650 Other Services and Supplies						
3400 Other Funds Ltd	136,052	164,091	164,091	170,326	166,494	
4700 Expendable Prop 250 - 5000			,	,	,	
3400 Other Funds Ltd	5,869	7,607	7,607	7,896	7,896	
4715 IT Expendable Property				· <b>,</b>	.,	
3400 Other Funds Ltd	11,004	-	-	-	-	
ERVICES & SUPPLIES						
3400 Other Funds Ltd	966,238	969,340	969,340	1,041,555	1,020,934	-
OTAL SERVICES & SUPPLIES	\$966,238	\$969,340	\$969,340	\$1,041,555	\$1,020,934	

BDV103A - Budget Support - Detail Revenues & Expenditures BDV103A

### Agency Number: 19900

Budget Support - Detail Revenues and Expenditures 2019-21 Biennium

Oregon Government Ethics Commission

Description	2015-17 Actuals	2017-19 Leg Adopted Budget	2017-19 Leg Approved Budget	2019-21 Agency Request Budget	2019-21 Governor's Budget	2019-21 Leg. Adopted Audit
			Budget		Budget	
CAPITAL OUTLAY						
5900 Other Capital Outlay						
3400 Other Funds Ltd	9,218	-	-	-	-	
EXPENDITURES						
3400 Other Funds Ltd	2,477,666	2,705,247	2,758,688	2,934,592	2,913,971	
TOTAL EXPENDITURES	\$2,477,666	\$2,705,247	\$2,758,688	\$2,934,592	\$2,913,971	
ENDING BALANCE						
3400 Other Funds Ltd	792,062	545,707	492,266	742,144	760,765	
TOTAL ENDING BALANCE	\$792,062	\$545,707	\$492,266	\$742,144	\$760,765	
AUTHORIZED POSITIONS						
8150 Class/Unclass Positions	9	9	9	9	9	
TOTAL AUTHORIZED POSITIONS	9	9	9	9	9	
AUTHORIZED FTE				***************************************		
8250 Class/Unclass FTE Positions	8.88	9.00	9.00	9.00	9.00	
TOTAL AUTHORIZED FTE	8.88	9.00	9.00	9,00	9.00	

Cross Reference Number: 19900-000-00-00-00000

### Agency Number: 19900

Cross Reference Number: 19900-010-00-00-00000

Budget Support - Detail Revenues and Expenditures 2019-21 Biennium

**General Program** 

Description	2015-17 Actuals	2017-19 Leg Adopted Budget	2017-19 Leg Approved Budget	2019-21 Agency Request Budget	2019-21 Governor's Budget	2019-21 Leg. Adopted Audit
BEGINNING BALANCE				<b>.</b>		
0025 Beginning Balance						
3400 Other Funds Ltd	1,219,670	647,355	647,355	715,787	715,787	
0030 Beginning Balance Adjustment						
3400 Other Funds Ltd	-	76,645	76,645	-	-	
BEGINNING BALANCE						
3400 Other Funds Ltd	1,219,670	724,000	724,000	715,787	715,787	
TOTAL BEGINNING BALANCE	\$1,219,670	\$724,000	\$724,000	\$715,787	\$715,787	
REVENUE CATEGORIES						
CHARGES FOR SERVICES						
0415 Admin and Service Charges						
3400 Other Funds Ltd	2,038,619	2,524,954	2,524,954	2,958,949	2,958,949	
FINES, RENTS AND ROYALTIES					· ·	
0505 Fines and Forfeitures						
8800 General Fund Revenue	38,807	30,000	30,000	30,000	30,000	
OTHER				,		
0975 Other Revenues						
3400 Other Funds Ltd	11,439	2,000	2,000	2,000	-	
TRANSFERS IN						
1010 Transfer In - Intrafund						
3400 Other Funds Ltd	95,250	_	-	-	-	-
REVENUE CATEGORIES						
3400 Other Funds Ltd	2,145,308	2,526,954	2,526,954	2,960,949	2,958,949	-
12/12/18		Page 7 of 12		PDV/103A Budge	et Support - Detail Rev	

12/12/18 10:41 AM

### Agency Number: 19900

Budget Support - Detail Revenues and Expenditures 2019-21 Biennium General Program Cross Reference Number: 19900-010-00-00-00000

Description	2015-17 Actuals	2017-19 Leg Adopted Budget	2017-19 Leg Approved Budget	2019-21 Agency Request Budget	2019-21 Governor's Budget	2019-21 Leg. Adopted Audit
8800 General Fund Revenue	38,807	30,000	30,000	30,000	30,000	
TOTAL REVENUE CATEGORIES	\$2,184,115	\$2,556,954	\$2,556,954	\$2,990,949	\$2,988,949	
TRANSFERS OUT						
2010 Transfer Out - Intrafund						
3400 Other Funds Ltd	(95,250)	-	-	-	-	
2060 Transfer to General Fund						
8800 General Fund Revenue	(38,807)	(30,000)	(30,000)	(30,000)	(30,000)	
TRANSFERS OUT						
3400 Other Funds Ltd	(95,250)	-	-	-	-	
8800 General Fund Revenue	(38,807)	(30,000)	(30,000)	(30,000)	(30,000)	
TOTAL TRANSFERS OUT	(\$134,057)	(\$30,000)	(\$30,000)	(\$30,000)	(\$30,000)	
AVAILABLE REVENUES				<u></u>		
3400 Other Funds Ltd	3,269,728	3,250,954	3,250,954	3,676,736	3,674,736	
TOTAL AVAILABLE REVENUES	\$3,269,728	\$3,250,954	\$3,250,954	\$3,676,736	\$3,674,736	
EXPENDITURES						
PERSONAL SERVICES						
SALARIES & WAGES						
3110 Class/Unclass Sal. and Per Diem						
3400 Other Funds Ltd	949,382	1,081,128	1,119,322	1,205,832	1,205,832	
3160 Temporary Appointments				, ,	,	
3400 Other Funds Ltd	-	466	466	484	484	
3170 Overtime Payments						
3400 Other Funds Ltd	399	-	-	-	-	
12/12/18		Page 8 of 12		BDV103A - Budget Support - Detail Revenues & Expenditur		

10:41 AM

BDV103A

### Agency Number: 19900

# Budget Support - Detail Revenues and Expenditures 2019-21 Biennium

**General Program** 

Description	2015-17 Actuals	2017-19 Leg Adopted Budget	2017-19 Leg Approved Budget	2019-21 Agency Request Budget	2019-21 Governor's Budget	2019-21 Leg. Adopted Audit
3190 All Other Differential						
3400 Other Funds Ltd	13,167	-	-	-	-	
SALARIES & WAGES						
3400 Other Funds Ltd	962,948	1,081,594	1,119,788	1,206,316	1,206,316	
TOTAL SALARIES & WAGES	\$962,948	\$1,081,594	\$1,119,788	\$1,206,316	\$1,206,316	
OTHER PAYROLL EXPENSES					·····	
3210 Empl. Rel. Bd. Assessments						
3400 Other Funds Ltd	346	456	456	488	488	
3220 Public Employees' Retire Cont						
3400 Other Funds Ltd	162,543	202,950	206,804	201,575	201,575	
3221 Pension Obligation Bond						
3400 Other Funds Ltd	58,134	61,151	61,420	67,960	67,960	
3230 Social Security Taxes						
3400 Other Funds Ltd	73,147	82,741	82,741	92,282	92,282	
3250 Worker's Comp. Assess. (WCD)						
3400 Other Funds Ltd	503	621	621	522	522	
3260 Mass Transit Tax						
3400 Other Funds Ltd	5,770	6,490	6,490	7,238	7,238	
3270 Flexible Benefits						
3400 Other Funds Ltd	238,819	300,024	311,148	316,656	316,656	
OTHER PAYROLL EXPENSES						
3400 Other Funds Ltd	539,262	654,433	669,680	686,721	686,721	
TOTAL OTHER PAYROLL EXPENSES	\$539,262	\$654,433	\$669,680	\$686,721	\$686,721	

Page 9 of 12

Cross Reference Number: 19900-010-00-00-00000

### Agency Number: 19900

Cross Reference Number: 19900-010-00-00-00000

Budget Support - Detail Revenues and Expenditures 2019-21 Biennium

**General Program** 

Description	2015-17 Actuals	2017-19 Leg Adopted Budget	2017-19 Leg Approved Budget	2019-21 Agency Request Budget	2019-21 Governor's Budget	2019-21 Leg. Adopted Audit
P.S. BUDGET ADJUSTMENTS		•		- · · · · · · · · · · · · · · · · · · ·		
3465 Reconciliation Adjustment						
3400 Other Funds Ltd	-	(120)	(120)	-	-	
PERSONAL SERVICES						
3400 Other Funds Ltd	1,502,210	1,735,907	1,789,348	1,893,037	1,893,037	
TOTAL PERSONAL SERVICES	\$1,502,210	\$1,735,907	\$1,789,348	\$1,893,037	\$1,893,037	
SERVICES & SUPPLIES						
4100 Instate Travel						
3400 Other Funds Ltd	19,855	19,004	19,004	19,726	19,726	
4125 Out of State Travel						
3400 Other Funds Ltd	1,379	-	-	-	-	
4150 Employee Training						
3400 Other Funds Ltd	7,563	7,080	7,080	7,349	7,349	
4175 Office Expenses					,	
3400 Other Funds Ltd	16,331	21,557	21,557	22,376	21,398	
4200 Telecommunications						
3400 Other Funds Ltd	22,285	18,723	18,723	19,434	19,434	
4225 State Gov. Service Charges						
3400 Other Funds Ltd	50,774	52,557	52,557	62,185	57,989	
4250 Data Processing						
3400 Other Funds Ltd	49,134	98,254	98,254	101,988	101,953	
4275 Publicity and Publications			·		•	
3400 Other Funds Ltd	864	1,023	1,023	1,062	1,062	

### Agency Number: 19900

Budget Support - Detail Revenues and Expenditures 2019-21 Biennium

**General Program** 

Description	2015-17 Actuals	2017-19 Leg Adopted Budget	2017-19 Leg Approved Budget	2019-21 Agency Request Budget	2019-21 Governor's Budget	2019-21 Leg. Adopted Audit
4300 Professional Services	•					
3400 Other Funds Ltd	328,270	9,469	9,469	9,867	9,867	
4315 IT Professional Services						
3400 Other Funds Ltd	104,952	310,552	310,552	323,595	323,595	
4325 Attorney General						
3400 Other Funds Ltd	137,644	161,995	161,995	194,621	183,041	
4375 Employee Recruitment and Develop						
3400 Other Funds Ltd	119	2,484	2,484	2,578	2,578	
4400 Dues and Subscriptions						
3400 Other Funds Ltd	14	450	450	467	467	
4425 Facilities Rental and Taxes						
3400 Other Funds Ltd	72,515	94,494	94,494	98,085	98,085	
4575 Agency Program Related S and S						
3400 Other Funds Ltd	1,614	-	-	-	-	
4650 Other Services and Supplies						
3400 Other Funds Ltd	136,052	164,091	164,091	170,326	166,494	
4700 Expendable Prop 250 - 5000						
3400 Other Funds Ltd	5,869	7,607	7,607	7,896	7,896	
4715 IT Expendable Property						
3400 Other Funds Ltd	11,004	-	-	-	-	
ERVICES & SUPPLIES						
3400 Other Funds Ltd	966,238	969,340	969,340	1,041,555	1,020,934	
OTAL SERVICES & SUPPLIES	\$966,238	\$969,340	\$969,340	\$1,041,555	\$1,020,934	

Page 11 of 12

BDV103A - Budget Support - Detail Revenues & Expenditures

73

BDV103A

### Cross Reference Number: 19900-010-00-00000

#### Agency Number: 19900

Cross Reference Number: 19900-010-00-000000

Budget Support - Detail Revenues and Expenditures 2019-21 Biennium General Program

2015-17 Actuals 2017-19 Leg 2017-19 Leg 2019-21 Agency 2019-21 Leg. 2019-21 Description Adopted Budget Approved Request Budget Governor's Adopted Audit Budget Budget CAPITAL OUTLAY 5900 Other Capital Outlay 3400 Other Funds Ltd 9,218 ÷ **EXPENDITURES** 3400 Other Funds Ltd 2,477,666 2,705,247 2,758,688 2,934,592 2,913,971 TOTAL EXPENDITURES \$2,477,666 \$2,705,247 \$2,758,688 \$2.934.592 \$2,913,971 ENDING BALANCE 3400 Other Funds Ltd 792.062 545.707 492,266 742.144 760,765 TOTAL ENDING BALANCE \$792,062 \$545,707 \$492,266 \$742,144 \$760,765 AUTHORIZED POSITIONS 8150 Class/Unclass Positions 9 9 9 9 9 TOTAL AUTHORIZED POSITIONS 9 9 9 9 9 AUTHORIZED FTE 8250 Class/Unclass FTE Positions 8.88 9.00 9.00 9.00 9.00 TOTAL AUTHORIZED FTE 8.88 9.00 9.00 9.00 9.00

### Agency Number: 19900

Cross Reference Number:19900-010-00-00-00000

### Version / Column Comparison Report - Detail

#### 2019-21 Biennium

#### General Program

Description	Agency Request Budget (V-01) 2019-21 Base Budget	Governor's Budget (Y-01) 2019-21 Base Budget	Column 2 minus Column 1	% Change from Column 1 to Column 2
	Column 1	Column 2		
BEGINNING BALANCE				
0025 Beginning Balance			<u>^</u>	
3400 Other Funds Ltd	715,787	715,787	0	-
REVENUE CATEGORIES				
CHARGES FOR SERVICES				
0415 Admin and Service Charges				
3400 Other Funds Ltd	2,958,949	2,958,949	0	-
FINES, RENTS AND ROYALTIES				
0505 Fines and Forfeitures				
8800 General Fund Revenue	30,000	30,000	0	-
OTHER				
0975 Other Revenues				
3400 Other Funds Ltd	2,000	-	(2,000)	-100.00%
TOTAL REVENUES				
3400 Other Funds Ltd	2,960,949	2,958,949	(2,000)	-0.07%
8800 General Fund Revenue	30,000	30,000	0	
TOTAL REVENUES	\$2,990,949	\$2,988,949	(\$2,000)	-0.07%
TRANSFERS OUT				
2060 Transfer to General Fund				
8800 General Fund Revenue	(30,000)	(30,000)	0	-
AVAILABLE REVENUES				
3400 Other Funds Ltd	3,676,736	3,674,736	(2,000)	-0.05%
EXPENDITURES				
PERSONAL SERVICES				
12/12/18	Page 1 of	4	ANA100A - Version / Co	lumn Comparison Report - Deta ANA100/
10:41 AM				ANATUU

### Agency Number: 19900

Cross Reference Number:19900-010-00-00-00000

### Version / Column Comparison Report - Detail

### 2019-21 Biennium

### General Program

Description	Agency Request Budget (V-01) 2019-21 Base Budget	Governor's Budget (Y-01) 2019-21 Base Budget	Column 2 minus Column 1	% Change from Column 1 to Column 2
	Column 1	Column 2		
SALARIES & WAGES				
3110 Class/Unclass Sal. and Per Diem				
3400 Other Funds Ltd	1,205,832	1,205,832	0	-
3160 Temporary Appointments				
3400 Other Funds Ltd	466	466	0	-
TOTAL SALARIES & WAGES				
3400 Other Funds Ltd	1,206,298	1,206,298	0	-
OTHER PAYROLL EXPENSES				
3210 Empl. Rel. Bd. Assessments				
3400 Other Funds Ltd	488	488	0	-
3220 Public Employees' Retire Cont				
3400 Other Funds Ltd	201,575	201,575	0	-
3221 Pension Obligation Bond				
3400 Other Funds Ltd	61,420	61,420	0	-
3230 Social Security Taxes				
3400 Other Funds Ltd	92,281	92,281	0	-
3250 Worker's Comp. Assess. (WCD)				
3400 Other Funds Ltd	522	522	0	-
3260 Mass Transit Tax				
3400 Other Funds Ltd	6,490	6,490	0	-
3270 Flexible Benefits				
3400 Other Funds Ltd	316,656	316,656	0	-
TOTAL OTHER PAYROLL EXPENSES				
3400 Other Funds Ltd	679,432	679,432	0	-
40	Page 2 of	A	ANA100A - Version / Co	lumn Comparison Report - D

Page 2 of 4

76

### Agency Number: 19900

Cross Reference Number:19900-010-00-00-00000

### Version / Column Comparison Report - Detail

### 2019-21 Biennium

### General Program

Description	Agency Request Budget (V-01) 2019-21 Base Budget	Governor's Budget (Y-01) 2019-21 Base Budget	Column 2 minus Column 1	% Change from Column 1 to Column 2
	Column 1	Column 2		
TOTAL PERSONAL SERVICES				
3400 Other Funds Ltd	1,885,730	1,885,730	0	-
SERVICES & SUPPLIES				
4100 Instate Travel				
3400 Other Funds Ltd	19,004	19,004	0	-
4150 Employee Training				
3400 Other Funds Ltd	7,080	7,080	0	-
4175 Office Expenses				
3400 Other Funds Ltd	21,557	21,557	0	-
4200 Telecommunications				
3400 Other Funds Ltd	18,723	18,723	0	-
4225 State Gov. Service Charges				
3400 Other Funds Ltd	52,557	52,557	0	-
4250 Data Processing				
3400 Other Funds Ltd	98,254	98,254	0	-
4275 Publicity and Publications				
3400 Other Funds Ltd	1,023	1,023	0	-
4300 Professional Services				
3400 Other Funds Ltd	9,469	9,469	0	-
4315 IT Professional Services				
3400 Other Funds Ltd	310,552	310,552	0	-
4325 Attorney General				
3400 Other Funds Ltd	161,995	161,995	0	-
4375 Employee Recruitment and Develop				
/12/18	Page 3 of	4	ANA100A - Version / Col	umn Comparison Report - Detai

10:41 AM

1 ANA100A

### Agency Number: 19900

Cross Reference Number:19900-010-00-00-00000

### Version / Column Comparison Report - Detail

### 2019-21 Biennium

### **General Program**

Description	Agency Request Budget (V-01) 2019-21 Base Budget	Governor's Budget (Y-01) 2019-21 Base Budget	Column 2 minus Column 1	% Change from Column 1 to Column 2	
	Column 1	Column 2			
3400 Other Funds Ltd	2,484	2,484	0	-	
4400 Dues and Subscriptions					
3400 Other Funds Ltd	450	450	0	-	
4425 Facilities Rental and Taxes					
3400 Other Funds Ltd	94,494	94,494	0	-	
4650 Other Services and Supplies					
3400 Other Funds Ltd	164,091	164,091	0	-	
4700 Expendable Prop 250 - 5000					
3400 Other Funds Ltd	7,607	7,607	0	-	
TOTAL SERVICES & SUPPLIES					
3400 Other Funds Ltd	969,340	969,340	0	-	
TOTAL EXPENDITURES			_		
3400 Other Funds Ltd	2,855,070	2,855,070	0	-	
ENDING BALANCE				0.04%	
3400 Other Funds Ltd	821,666	819,666	(2,000)	-0.24%	
AUTHORIZED POSITIONS					
8150 Class/Unclass Positions	9	9	0	-	
AUTHORIZED FTE			-		
8250 Class/Unclass FTE Positions	9.00	9.00	0	-	

Package Comparison Report - Detail 2019-21 Biennium General Program		Pk	Package: Non-PIC	ber: 19900-010-00-00-0000 S Psnl Svc / Vacancy Facto e: 010 Pkg Number: 01
Description	Agency Request Budget (V-01)	Governor's Budget (Y-01)	Column 2 Minus Column 1	% Change from Column 1 to Column 2
	Column 1	Column 2		
XPENDITURES				· · · · · · · · · · · · · · · · · · ·
PERSONAL SERVICES				
SALARIES & WAGES				
3160 Temporary Appointments				
3400 Other Funds Ltd	18	18	0	0.00%
OTHER PAYROLL EXPENSES				
3221 Pension Obligation Bond				
3400 Other Funds Ltd	6,540	6,540	0	0.00%
3230 Social Security Taxes				
3400 Other Funds Ltd	1	1	0	0.00%
3260 Mass Transit Tax				
3400 Other Funds Ltd	748	748	0	0.00%
OTHER PAYROLL EXPENSES				
3400 Other Funds Ltd	7,289	7,289	0	0.00%
TOTAL OTHER PAYROLL EXPENSES	\$7,289	\$7,289	\$0	0.00%
PERSONAL SERVICES		· · · · ·		
3400 Other Funds Ltd	7,307	7,307	0	0.00%
TOTAL PERSONAL SERVICES	\$7,307	\$7,307	\$0	0.00%

12/12/18

ANA101A - Package Comparison Report - Detail ANA101A

10:41 AM

Package Comparison Report - Detail 2019-21 Biennium General Program		Р	Package: Non-PICS	ber: 19900-010-00-00-00000 S Psnl Svc / Vacancy Factor e: 010 Pkg Number: 010
Description	Agency Request Budget (V-01)	Governor's Budget (Y-01)	Column 2 Minus Column 1	% Change from Column 1 to Column 2
	Column 1	Column 2		
3400 Other Funds Ltd	7,307	7,307	0	0.00%
TOTAL EXPENDITURES	\$7,307	\$7,307	\$0	0.00%
ENDING BALANCE				
3400 Other Funds Ltd	(7,307)	(7,307)	0	0.00%
TOTAL ENDING BALANCE	(\$7,307)	(\$7,307)	\$0	0.00%

10:41 AM

**Oregon Government Ethics Commission** 

Page 2 of 7

### Agency Number: 19900

ackage Comparison Report - Detail				ber: 19900-010-00-00-0000
019-21 Biennium				Package: Standard Inflatio
General Program			g Group: ESS Pkg Typ	e: 030 Pkg Number: 03
Description	Agency Request Budget (V-01)	Governor's Budget (Y-01)	Column 2 Minus Column 1	% Change from Column 1 to Column 2
	Column 1	Column 2		
XPENDITURES				
SERVICES & SUPPLIES				
4100 Instate Travel				
3400 Other Funds Ltd	722	722	0	0.00%
4150 Employee Training				
3400 Other Funds Ltd	269	269	0	0.00%
4175 Office Expenses				
3400 Other Funds Ltd	819	819	0	0.00%
4200 Telecommunications				
3400 Other Funds Ltd	711	711	0	0.00%
4225 State Gov. Service Charges				
3400 Other Funds Ltd	9,628	9,628	0	0.00%
4250 Data Processing				
3400 Other Funds Ltd	3,734	3,734	0	0.00%
4275 Publicity and Publications				
3400 Other Funds Ltd	39	39	0	0.00%
4300 Professional Services				
3400 Other Funds Ltd	398	398	0	0.00%
4315 IT Professional Services				
2/12/18	Paç	ge 3 of 7	ANA101A - Pa	ckage Comparison Report - Det ANA10

81

Package Comparison Report - Detail		······································	Cross Reference Number: 19900-010-00-00-0000				
2019-21 Biennium		_		Package: Standard Inflatio			
General Program			Pkg Group: ESS Pkg Typ	e: 030 Pkg Number: 0:			
Description	Agency Request Budget (V-01)	Governor's Budget (Y-01)	Column 2 Minus Column 1	% Change from Column 1 to Column 2			
	Column 1	Column 2					
3400 Other Funds Ltd	13,043	13,043	0	0.00%			
4325 Attorney General							
3400 Other Funds Ltd	32,626	32,626	0	0.00%			
4375 Employee Recruitment and Develop							
3400 Other Funds Ltd	94	94	0	0.00%			
4400 Dues and Subscriptions							
3400 Other Funds Ltd	17	17	0	0.00%			
4425 Facilities Rental and Taxes							
3400 Other Funds Ltd	3,591	3,591	0	0.00%			
4650 Other Services and Supplies							
3400 Other Funds Ltd	6,235	6,235	0	0.00%			
4700 Expendable Prop 250 - 5000							
3400 Other Funds Ltd	289	289	0	0.00%			
SERVICES & SUPPLIES							
3400 Other Funds Ltd	72,215	72,215	0	0.00%			
TOTAL SERVICES & SUPPLIES	\$72,215	\$72,215	\$0	0.00%			
XPENDITURES							
3400 Other Funds Ltd	72,215	72,215	0	0.00%			
TOTAL EXPENDITURES	\$72,215	\$72,215	\$0	0.00%			
2/12/18	Pag	e 4 of 7	ANA101A - Pa	ckage Comparison Report - Det			

10:41 AM

Oregon Government Ethics Commiss	ion			Agency Number: 19900
Package Comparison Report - Detail 2019-21 Biennium General Program		P		ber: 19900-010-00-00-00000 Package: Standard Inflation be: 030 Pkg Number: 031
Description	Agency Request Budget (V-01)	Governor's Budget (Y-01)	Column 2 Minus Column 1	% Change from Column 1 to Column 2
	Column 1	Column 2		
ENDING BALANCE				
3400 Other Funds Ltd	(72,215)	(72,215)	0	0.00%
TOTAL ENDING BALANCE	(\$72,215)	(\$72,215)	\$0	0.00%

Package Comparison Report - Detail 2019-21 Biennium General Program		Ρ	Package: State	nber: 19900-010-00-00-0000 wide Adjustment DAS Chg pe: 090 Pkg Number: 09
Description	Agency Request Budget (V-01)	Governor's Budget (Y-01)	Column 2 Minus Column 1	% Change from Column 1 to Column 2
	Column 1	Column 2		
EXPENDITURES	•			····
SERVICES & SUPPLIES				
4175 Office Expenses				
3400 Other Funds Ltd	-	(978)	(978)	100.00%
4225 State Gov. Service Charges				
3400 Other Funds Ltd	-	(4,196)	(4,196)	100.00%
4250 Data Processing				
3400 Other Funds Ltd	-	(35)	(35)	100.00%
4650 Other Services and Supplies				
3400 Other Funds Ltd	-	(3,832)	(3,832)	100.00%
SERVICES & SUPPLIES				
3400 Other Funds Ltd	-	(9,041)	(9,041)	100.00%
TOTAL SERVICES & SUPPLIES	-	(\$9,041)	(\$9,041)	100.00%
EXPENDITURES				
3400 Other Funds Ltd	-	(9,041)	(9,041)	100.00%
TOTAL EXPENDITURES	*	(\$9,041)	(\$9,041)	100.00%
ENDING BALANCE				
3400 Other Funds Ltd	-	9,041	9,041	100.00%
TOTAL ENDING BALANCE	· · · · · · · · · · · · · · · · · · ·	\$9,041	\$9,041	100.00%

10:41 AM

84

Package Comparison Report - Detail 2019-21 Biennium General Program		P	Package	ber: 19900-010-00-00-00000 e: Statewide AG Adjustment pe: 090 Pkg Number: 092
Description	Agency Request Budget (V-01)	Governor's Budget (Y-01)	Column 2 Minus Column 1	% Change from Column 1 to Column 2
	Column 1	Column 2		
EXPENDITURES	ининининин на фалалалан на солото с	•		
SERVICES & SUPPLIES				
4325 Attorney General				
3400 Other Funds Ltd	-	(11,580)	(11,580)	100.00%
SERVICES & SUPPLIES				
3400 Other Funds Ltd	-	(11,580)	(11,580)	100.00%
TOTAL SERVICES & SUPPLIES	-	(\$11,580)	(\$11,580)	100.00%
EXPENDITURES				
3400 Other Funds Ltd	-	(11,580)	(11,580)	100.00%
TOTAL EXPENDITURES		(\$11,580)	(\$11,580)	100.00%
ENDING BALANCE				
3400 Other Funds Ltd	-	11,580	11,580	100.00%
TOTAL ENDING BALANCE	· · · · · · · · · · · · · · · · · · ·	\$11,580	\$11,580	100.00%

10:41 AM

### Agency Number: 19900

Oregon Government Ethics Commission

-

12/12/18 REPORT NO.: PPDPLBUDCL REPORT: SUMMARY LIST BY PKG BY SUMMARY XREF AGENCY:19900 GOVERNMENT ETHICS COMMISSION SUMMARY XREF:010-00-00 000 General Program		DEP	r. of admin.	SVCS PPDB	PICS SYS	TEM	PICS SYSTEM:	2019-21 BUDGET PREPARA	
PKG CLASS COMP DESCRIPTION	POS CNT	FTE	MOS	AVERAGE RATE	GF SAL	OF SAL	FF SAL	LF SAL	AF SAL
000 B Y7500 AE BOARD AND COMMISSION MEMBER	2	.00	.00	0.00		18,000			18,000
000 MEAHZ7008 HP PRINCIPAL EXECUTIVE/MANAGER E	1.	1.00	24.00	9,782.00		234,768			234,768
000 UA CO104 AP OFFICE SPECIALIST 2	1. 1	1.00	24.00	3,736.00		89,664			89,664
000 UA C0107 AP ADMINISTRATIVE SPECIALIST 1	1	1.00	24.00	4,095.00		98,280			98,280
	" 2.	2.00	48.00	5,080.50		243,864	an the The second		243,864
000 UA C0850 AP PROGRAM ANALYST 1 000 UA C0871 AP OPERATIONS & POLICY ANALYST 2	1	1.00	24.00	6,585.00		158,040			158,040
000 UA C5233 AP INVESTIGATOR 3	1	1.00	24.00	4,509.00		108,216			108,216
000 UA C5247 AP COMPLIANCE SPECIALIST 2	1	1.00	24.00	5,437.00		130,488			130,488
000 UA C5248 AP COMPLIANCE SPECIALIST 3	1	1.00	24.00	5,188.00		124,512			124,512
000	. 9	9.00	216.00	2,749.61		1,205,832		ti Alta ang ang ang ang ang ang ang ang ang an	1,205,832
	n Maria Angla Star								1,205,832
	9	9.00	216.00	2,749.61		1,205,832			1,200,032

9 9.00 216.00 2,749.61 1,205,832 1,205,832

PAGE

12/12/18 REPORT NO.: PPDPLBUDCL REPORT: SUMMARY LIST BY PKG BY SUMMARY XREF AGENCY:19900 GOVERNMENT ETHICS COMMISSION SUMMARY XREF:010-00-00 000 General Program	DEPT. OF ADMIN. SVCS PPDE	3 PICS SYSTEM	PAGE 2019-21 PROD FILE PICS SYSTEM: BUDGET PREPARATION
POS PKG CLASS COMP DESCRIPTION CNT 9	AVERAGE FTE MOS RATE 9.00 216.00 2,749.61	GF OF SAL SAL 1,205,832	FF LF AF SAL SAL SAL 1,205,832
			an San San Angelan San Angelan San San San San San San San San San S
	grantski okologi antigan († 1997) 1910 - Antika Solator, konstantski stal		
		n de la companya de La companya de la com La companya de la com	

12/12/18 REPORT NO.: PPDPLAGYCL REPORT: SUMMARY LIST BY PKG BY AGENCY AGENCY: 19900 GOVERNMENT ETHICS COMMISSION

PAGE

DEPT. OF ADMIN. SVCS. -- PPDB PICS SYSTEM 2019-21 PICS SYSTEM: BUDGET PREPARATION PROD FILE

KG CLASS COMP	DESCRIPTION	POS	FTE	MOS	AVERAGE RATE	GF SAL	OF SAL	FF SAL	LF SAL	AF SAL
00 B Y7500 AE BOAI	RD AND COMMISSION MEMBER		.00	.00	0.00		18,000			18,000
00 MEAHZ7008 HP PRII	NCIPAL EXECUTIVE/MANAGER E	1	1.00	24.00	9,782.00		234,768			234,768
00 UA C0104 AP OFF:	ICE SPECIALIST 2	. <b>.</b>	1.00	24.00	3,736.00		89,664			89,664
00 UA CO107 AP ADM	INISTRATIVE SPECIALIST 1	ı	1.00	24.00	4,095.00		98,280	. *		98,280
00 UA CO860 AP PROC	GRAM ANALYST 1	2	2.00	48.00	5,080.50		243,864	· .	· .	243,864
00 UA C0871 AP OPEN	RATIONS & POLICY ANALYST 2	1	1.00	24.00	6,585.00		158,040			158,040
00 UA C5233 AP INVI	ESTIGATOR 3	l	1.00	24.00	4,509.00		108,216			108,216
00 UA C5247 AP COM	PLIANCE SPECIALIST 2	1	1.00	24.00	5,437.00		130,488			130,488
00 UA C5248 AP COM	PLIANCE SPECIALIST 3	I., .	1.00	24.00	5,188.00		124,512			124,512
		9	9.00	216.00	2,749.61		1,205,832			1,205,832

12/12/18 REPORT NO.: PPDPLAGYCL REPORT: SUMMARY LIST BY PKG BY AGENCY AGENCY:19900 GOVERNMENT ETHICS COMMISSION	DEPT.	. OF ADMIN.	SVCS PPDE	B PICS SYSTEM		PICS SYST	2019-21 3M: BUDGET :	and the second
PKG CLASS COMP DESCRIPTION	POS CNT FTE	MOS	AVERAGE RATE	GF SAL	OF SAL	FF SAL	lf Sal	AF SAL
	9.00	216.00	2,749.61		1,205,832		· · ·	1,205,832
					an an an an an An Anna Anna Anna An Anna Anna			
	n <sub>a a</sub> n ann a' Taolainte Taolainte	۰۰۰ ۱۹۰۰ ۱۹۰۰	an an an Arta An Arta an Arta An Arta an Arta an Arta Arta an Arta an Arta		e Statistics Statistics			
							1.5	
	andra Maria Dana ang ang ang	 	a di atti da a Sagara di Safa Ali di Agara t			en en el	- -	
								an a
				un Martin (1995) Anton (1995)				an an Ara Taona Maria
			i dram Singer Singer Street				• .	
			a Robert Robert - Robert - Robert - Robert - Rob				. * .	
								e a

This page intentionally left blank.

,