# Board of Examiners for Speech-Language Pathology & Audiology (BSPA) 2019-2021 Governor's Balanced Budget

	<u>Page</u>
Table of Contents	i-ii
Certification	iii
A. Legislative Action 78 <sup>th</sup> Session	1-13
B. Agency Summary	15-32 15-24 25-28 29 30 31 32
C. Revenues  Narrative  Detail of lottery and other funds revenue BPR012	33-37 33-36 37-38
D. Program Units  Narrative  Essential and policy package summary BPR013  PICS Package Fiscal Impact Report PPDPFISCAL	39-56 39-45 46-54 55-56

E. Special Reports	57-104
Narrative	57-58
Annual Performance Progress Report	59-66
Governor's Approved Affirmative Action Plan	67-68
Summary Cross Reference Listing and Packages BSU003A	69-72
Policy Package List by Priority BSU004A	73-74
Budget Support – Detail Revenues and Expenditures BDV103A	75-79
Version/Column Comparison ANA100A	80-83
Package Comparison – Detail ANA101A	84-95
PICS: PPDPLBUDCL	96-98
PICS: PPDPLAGYCL	99-101
PICS: PPDPLWSBUD	102-103
PICS: PPDPFISCAL	104

## **CERTIFICATION**

I hereby certify that the accompanying summary and detailed statements are true and correct to the best of my knowledge and belief and that the accuracy of all numerical information has been verified.

Oregon Board of Examiners for Speech-Language Pathology and Audiology	800 NE Oregon St., Suite 407, Portland, OR 97232				
AGENCY NAME	AGENCY ADDRESS				
Lawy Sugantrom SIGNATURE	Board Chair TITLE				
Notice: Requests of agencies headed by a board or commission must be approved by official action of those bodies and signed by the board or commission chairperson. The requests of other agencies must be approved and signed by the agency director or administrator.  Agency Request  Agency Request	Governor's Budget	Legislatively Adopted			

#### SB 5523 A BUDGET REPORT and MEASURE SUMMARY

### **Joint Committee On Ways and Means**

**Action Date:** 05/05/17

**Action:** Do Pass the A-Eng bill.

**House Vote** 

Yeas: 10 - Gomberg, Holvey, Huffman, Nathanson, Rayfield, Smith G, Smith Warner, Stark, Whisnant, Williamson

Nays: 1 - McLane

Senate Vote

Yeas: 10 - Devlin, Frederick, Girod, Hansell, Johnson, Manning Jr, Roblan, Steiner Hayward, Thomsen, Winters

Exc: 2 - DeBoer, Monroe

**Prepared By:** Anthony Medina, Department of Administrative Services

Reviewed By: John Terpening, Legislative Fiscal Office

Health-Related Licensing Boards 2017-19

Carrier: Rep. Whisnant

Budget Summary*	7 Legislatively ved Budget <sup>(1)</sup>	2017-19	Current Service Level	 19 Committee mmendation	Commit	ttee Change from	•
					\$	Change	% Change
Other Funds Limited	\$ 5,880,651	\$	6,049,622	\$ 5,994,177	\$	113,526	1.9%
Total	\$ 5,880,651	\$	6,049,622	\$ 5,994,177	\$	113,526	1.9%
Position Summary							
Authorized Positions	22		22	21		(1)	
Full-time Equivalent (FTE) positions	20.00		20.00	20.25		0.25	

<sup>&</sup>lt;sup>(1)</sup> Includes adjustments through December 2016

## **Summary of Revenue Changes**

The Health-Related Licensing Boards (HRLB) are comprised of six independent licensing boards supported by Other Funds revenues primarily derived from examination, application and licensing fees. The boards are combined into one agency for the ease of budgetary reporting; however, each has a separate limitation within the bill that is approved by the Legislature.

## Oregon Mortuary and Cemetery Board

The Subcommittee approved an additional \$1,376,107 in Other Funds revenue to reflect the transfer of the administration of the Indigent Disposition Program in House Bill 3243 (2015) from the Oregon Health Authority (OHA) to the Board. In addition, the Subcommittee approved an increase of \$31,302 to the intrafund transfer-in amount to update the cost allocation for the accountant position shared by all HRLBs.

## **Board of Naturopathic Medicine**

The Subcommittee approved an increase of \$6,626 to the intrafund transfer-out to update the cost allocation for the accountant position shared by all HRLBs. In addition, the Subcommittee included an \$8,000 transfer-out to OHA for the workforce database fee.

<sup>\*</sup> Excludes Capital Construction expenditures

### Occupational Therapy Licensing Board

The Subcommittee approved a \$45,700 increase in licensing revenues to better reflect actuals. The Subcommittee also approved an increase of \$12,244 to the intrafund transfer-out to update the cost allocation for the accountant position shared by all HRLBs and an \$8,640 transfer-out to OHA for the workforce database fee.

#### **Board of Medical Imaging**

The Subcommittee approved a \$1,200 increase in revenues to reflect the additional licensing revenue from Bone Densitometry Certification approved in House Bill 2267 (2017). In addition, the Subcommittee approved a \$211 increase to the intrafund transfer-out amount to update the cost allocation for the accountant position shared by all HRLBs and a \$25,100 transfer-out to OHA for the workforce database fee.

### State Board of Examiners for Speech-Language Pathology and Audiology

The Subcommittee approved a \$10,400 transfer-out to OHA for the workforce database fee. In addition, the Subcommittee approved an increase of \$15,999 to the intrafund transfer-out to update the cost allocation for the accountant position shared by all HRLBs.

## Oregon Veterinary Medical Examining Board

The Subcommittee approved a \$3,356 decrease to the intrafund transfer-out amount to update the cost allocation for the accountant position shared by all HRLBs.

## **Summary of Education Subcommittee Action**

## Oregon Mortuary and Cemetery Board

The Oregon Mortuary and Cemetery Board regulates the individuals and facilities engaged in the care, preparation, and processing, transportation and final disposition of human remains through licensing, inspection and disciplinary programs. The Subcommittee approved a budget of \$2,173,299 Other Funds and seven positions (7.00 FTE). The budget reflects a 2.6 percent increase from the 2015-17 Legislatively Approved Budget and provides the Board with an ending balance of \$902,988, which is approximately 10.0 months of operation expenses.

The Subcommittee approved the following:

 Package 801, LFO Analyst Adjustment: increases non-license revenue and eliminates a revenue transfer-in from OHA to reflect the Board's administration of the Indigent Disposition Program approved in House Bill 3243 (2015). This package also updates the cost allocation model for the accountant position shared by the HRLBs, while increasing professional services by \$56,038 and reducing Other Services and Supplies by \$16,577.

#### **Budget Note:**

The Health-Related Licensing Boards are directed to work with the Office of the State Chief Information Officer and other licensing boards as appropriate, to assess the information technology needs and requirements for licensing databases, as well as support for desktop, hardware and software, and any other IT systems. A report on this assessment, including any request for additional resources, is to be presented to the Joint Committee on Ways and Means during the 2018 Legislative Session.

### Board of Naturopathic Medicine

The Oregon Board of Naturopathic Medicine regulates naturopathic physicians through licensing and disciplinary programs. The Subcommittee approved a budget of \$812,660 Other Funds and three positions (3.00 FTE), which is a 10.7 percent increase from the 2015-17 Legislatively Approved Budget and provides the Board with an ending balance of \$271,487, which is approximately 8.0 months of operating expenses.

The Subcommittee approved the following:

- Package 110, Improving Customer Service: increases the Board's existing Investigator 2 position from part-time to full-time in order to address an investigative caseload that is increasing both in number and in complexity of cases.
- Package 801, LFO Analyst Adjustment: includes a transfer-out to OHA of \$8,000 for the workforce database fee and updates the cost allocation model for the Board's portion of the shared accountant position by changing the following budget categories: increase the total transfer-out intrafund by \$6,626, increase Professional Services by \$18,679, and reduce Other Services and Supplies by \$24,566.

### Occupational Therapy Licensing Board

The Occupational Therapy Licensing Board regulates the practice of occupational therapy through licensing and disciplinary programs. The Subcommittee approved a budget of \$490,830 Other Funds and two positions (1.50 FTE), which is a 3.5 percent increase from 2015-17 Legislatively Approved Budget and provides the Board with an ending balance of \$207,471, which is approximately 10.1 months of operating expenses.

The Subcommittee approved the following:

• Package 801, LFO Analyst Adjustment: includes an update to the cost allocation model for the Board's portion of the shared accountant position by changing the following budget categories: increase the total transfer-out intrafund by \$12,244 and increase Professional Services by \$10,896. The package also reduces personal services costs by \$29,200 to better reflect actuals.

#### **Board of Medical Imaging**

The Oregon Board of Medical Imaging licenses and regulates radiographers, radiation therapists, limited x-ray machine operators, nuclear medicine technologists, sonographers, MRI technologists and has now expanded to Bone Densitometry Certification through House Bill 2267 (2017). The Subcommittee approved a budget of \$900,268 Other Funds and three positions (3.00 FTE), which is a 4.6 percent decrease from the 2015-17 Legislatively Approved Budget and provides the Board with an ending balance of \$192,303, which is approximately 5.1 months of operating expenses.

The Subcommittee approved the following:

- Package 126, Bone Densitometry Certification: increases revenue for the establishment of a fee to obtain a limited permit to practice bone densitometry in Oregon, approved in House Bill 2267 (2017). The Board estimates 10 applicants will apply for the \$120 biennial permit during 2017-19, for a total revenue of \$1,200 Other Funds.
- Package 801, LFO Analyst Adjustment: includes a transfer-out to OHA of \$25,100 for the workforce database fee and updates the cost allocation model for the Board's portion of the shared accountant position by changing the following budget categories: increase the total transfer-out intrafund by \$211 and reduces Other Services and Supplies by \$32,997. Additionally, the package removes excess limitation in instate travel (\$7,363), office expenses (\$10,000), rent (\$7,000), and Agency Program Related Services and Supplies (\$14,715) to reflect actuals.

### State Board of Examiners for Speech-Language Pathology and Audiology

The Board of Examiners for Speech-Language Pathology and Audiology regulates Speech-Language Pathologists, Speech-Language Pathology Assistants and Audiologists through licensing and disciplinary programs. The Subcommittee approved a budget of \$626,713 Other Funds and two positions (2.00 FTE), which is a 7.9 percent decrease from the 2015-17 Legislatively Approved Budget and provides the Board with an ending balance of \$254,643, which is approximately 9.8 months of operating expenses.

The Subcommittee approved the following:

• Package 801, LFO Analyst Adjustment: includes a transfer-out to OHA of \$10,400 for the workforce database fee and updates the cost allocation model for the Board's portion of the shared accountant position by changing the following budget categories: increase the total transfer-out intrafund by \$15,999, increase Professional Services by \$12,453, and reduces Other Services and Supplies by \$19,619. This package also eliminates an Investigator position (0.50 FTE) that had been approved as limited duration in House Bill 5023 (2015) for a reduction of \$83,621 in Personal Services costs.

### **Budget Note:**

The State Board of Speech-Language Pathology and Audiology is directed to conduct a review of its complaint and investigation process and workload, and report to the Joint Committee on Ways and Means during the 2018 Legislative Session.

### Oregon Veterinary Medical Examining Board

The Oregon Veterinary Medical Examining Board regulates the veterinary professions in Oregon through enforcement of the Veterinary Practice Act. The Subcommittee approved a budget of \$990,407 Other Funds and four positions (3.75 FTE), which is a 6.6 percent increase from 2015-17 Legislatively Approved Budget and provides the Board with an ending balance of \$627,840, which is approximately 15.2 months of operating expenses.

The Subcommittee approved the following:

• Package 801, LFO Analyst Adjustment: includes an update to the cost allocation model for the Board's portion of the shared accountant position by changing the following budget categories: reduce the total transfer-out intrafund by \$3,356, increase Professional Services by \$26,462, and reduce Other Services and Supplies by \$26,861. In addition, this package adjusts the Investigator position FTE approved as permanent full-time in House Bill 5023 (2015) from 0.75 FTE to 1.00 FTE, with a corresponding increase of \$25,079 to Personal Services.

## **Summary of Performance Measure Action**

See attached Legislatively Adopted 2017-19 Key Performance Measures form.

## **DETAIL OF JOINT COMMITTEE ON WAYS AND MEANS ACTION**

Health-Related Licensing Boards Anthony Medina -- (971) 209-9980

					OTHER	FUNDS		FEDERAL FUNDS		TOTAL		
DESCRIPTION		NERAL UND	LOTTERY FUNDS		LIMITED	NONLIMITED		LIMITED NONLIN	MITED	ALL FUNDS	POS	FTE
2015-17 Legislatively Approved Budget at Dec 2016 * 2017-19 Current Service Level (CSL)*	\$ \$	- \$ - \$		- \$ - \$	5,880,651 6,049,622		\$	- \$ - \$	- \$ - \$	5,880,651 6,049,622	22 22	20.00 20.00
SUBCOMMITTEE ADJUSTMENTS (from CSL)												
SCR 833-017 - Mortuary Board Package 801: LFO Analyst Adjustments												
Services and Supplies	\$	- \$		- \$	39,461	\$ -	\$	- \$	- \$	39,461		
SCR 833-018 - Naturopathic Medicine												
Package 110: Improving Customer Service												
Personal Services	\$	- \$		- \$	67,467	\$ -	\$	- \$	- \$	67,467	0	0.50
Package 801: LFO Analyst Adjustments												
Services and Supplies	\$	- \$		- \$	(5,887)	\$ -	\$	- \$	- \$	(5,887)		
SCR 833-020 - Occupational Therapists Package 801: LFO Analyst Adjustments												
Personal Services	\$	- \$		- \$	(29,200)	\$ -	\$	- \$	- \$	(29,200)	0	0.00
Services and Supplies	\$	- \$		- \$	10,896	\$ -	\$	- \$	- \$	10,896		
SCR 833-026 - Medical Imaging												
Package 801: LFO Analyst Adjustments												
Services and Supplies	\$	- \$		- \$	(72,075)	\$ -	\$	- \$	- \$	(72,075)		
SCR 833-028 - Speech-Language Path. And Audio.												
Package 801: LFO Analyst Adjustments Personal Services	\$	- \$		- \$	(83,621)	ć	\$	- \$	- \$	(83,621)	-1	-0.50
Services and Supplies	\$ \$	- \$ - \$		- \$ - \$	(7,166)		·	- \$ - \$	- \$ - \$	(7,166)	-1	-0.50
SCR 833-029 - Veterinary Medical Examiners												
Package 801: LFO Analyst Adjustments												
Personal Services	\$	- \$		- \$	25,079	\$ -	\$	- \$	- \$	25,079	0	0.25
Services and Supplies	\$	- \$		- \$	(399)	\$ -	\$	- \$	- \$	(399)		
TOTAL ADJUSTMENTS	\$	- \$		- \$	(55,445)	\$ -	\$	- \$	- \$	(55,445)	-1	0.25
SUBCOMMITTEE RECOMMENDATION *	\$	- \$		- \$	5,994,177	\$ -	· \$	- \$	- \$	5,994,177	21	20.25
% Change from 2015-17 Leg Approved Budget		0.0%		0.0%	1.9%	0.0%		0.0%	0.0%	1.9%	-4.5%	1.3%
% Change from 2017-19 Current Service Level		0.0%	0	0.0%	-0.9%	0.0%	6	0.0%	0.0%	-0.9%	-4.5%	1.3%

<sup>\*</sup>Excludes Capital Construction Expenditures

Published: 5/3/2017 10:30:50 AM

Agency: Mortuary and Cemetery Board

#### Mission Statement:

The mission of the Oregon Mortuary and Cemetery Board is to protect public health, safety and welfare by fairly and efficiently performing its licensing, inspection and enforcement duties; by promoting professional behavior and standards in all facets of the Oregon death care industry; and, by maintaining constructive relationships with licensees, those they serve and others with an interest in the Board's activities.

Legislatively Approved KPMs	Metrics	Agency Request	Last Reported Result	Target 2018	Target 2019
Facility Inspection - Percent of licensed facilities inspected not less than once per biennium.		Approved	100%	100%	100%
2. Complaint Investigation - Percent of investigative reports completed within six months of a complaint from any person against a licensee.		Approved	100%	100%	100%
3. Customer Service - Percent of customers rating their satisfaction with the agency's customer service as "good" or "excellent": overall, timeliness, accuracy, helpfulness, expertise, availability of information.	Overall	Approved	96%	95%	95%
	Availability of Information		96%	95%	95%
	Helpfulness		98%	95%	95%
	Accuracy		95%	95%	95%
	Timeliness		91%	95%	95%
	Expertise		98%	95%	95%
4. BEST PRACTICES - Percent of total best practices met by the Board.		Approved	100%	100%	100%

#### LFO Recommendation:

Approve the 2017-19 Key Performance Measures and targets as proposed.

#### SubCommittee Action:

Published: 5/3/2017 10:33:27 AM

Agency: Naturopathic Medicine, Board of

#### Mission Statement:

The mission of the Oregon Board of Naturopathic Medicine is to protect the public by licensing and regulating Naturopathic physicians. The Board will promote physician excellence and will foster communication within the profession and with the public.

Legislatively Approved KPMs	Metrics	Agency Request	Last Reported Result	Target 2018	Target 2019
1. Average time from receipt of a new complaint to completion of the investigation (months).		Approved	12	9	9
3. Customer Service - Percent of customers rating their satisfaction with the agency's customer service as "good" or "excellent": overall customer service, timeliness, accuracy, helpfulness, expertise and availability of information.	Availability of Information	Approved	95%	95%	95%
	Timeliness		95%	95%	95%
	Accuracy		95%	95%	95%
	Helpfulness		98%	95%	95%
	Overall		98%	95%	95%
	Expertise		95%	95%	95%
4. Percent of total best practices met by the Board.		Approved	100	100	100

#### LFO Recommendation:

Approve the 2017-2019 Key Performance Measures and targets as proposed.

#### SubCommittee Action:

Published: 5/3/2017 10:34:09 AM

Agency: Occupational Therapy Licensing Board

#### Mission Statement:

The mission of the Occupational Therapy Licensing Board is to protect the public by supervising occupational therapy practice to assure the safe and ethical delivery of services in Oregon.

Legislatively Approved KPMs	Metrics	Agency Request	Last Reported Result	Target 2018	Target 2019
3. CUSTOMER SATISFACTION - Percent of customers rating their satisfaction with the agency's customer service as "good" or "excellent": overall, timeliness, accuracy, helpfulness, expertise, availability of information	Overall	Approved	98%	95%	95%
	Availability of Information		97%	95%	95%
	Expertise		98%	95%	95%
	Helpfulness		98%	95%	95%
	Timeliness		99%	95%	95%
	Accuracy		98%	95%	95%
4. BEST PRACTICES: Percent of total best practices met by the Board.		Approved	100%	100%	100%
<ol><li>TIMELY LICENSING - Percent of all licensing applications processed within 3 days.</li></ol>		Approved	98%	100%	100%
6. TIMELY RESOLUTION OF COMPLAINTS - Percent of cases investigated and referred to Board within 120 days of receipt of complaint.		Approved	100	100	100

#### LFO Recommendation:

Approve the 2017-2019 Key Performance Measures and targets as proposed.

#### SubCommittee Action:

Published: 5/3/2017 10:32:46 AM

Agency: Medical Imaging, Board of

#### Mission Statement:

The mission of the Oregon Board of Medical Imaging is to promote, preserve and protect the public health, safety and welfare of Oregonians who are undergoing medical imaging studies performed by agency licensees for the purpose of medical diagnosis and therapy.

Legislatively Approved KPMs	Metrics	Agency Request	Last Reported Result	Target 2018	Target 2019
Logiculation, Approvious to the	moures	, igonoy rioquosi	zact reported recent	1419012010	1419012010
<ol> <li>TIMELY LICENSURE - Percent of initial and renewal license and limited permit applications from qualified applicants that are processed within 5 business days.</li> </ol>		Approved	97%	100%	100%
AUTOMATION - Percent of license and limited permit applications from qualified applicants that are processed using an automated procedure.		Approved	50%	50%	50%
<ol> <li>CUSTOMER SERVICE - Percent of customers rating their satisfaction with the agency's customer service as "good" or "excellent": overall, timeliness, accuracy, helpfulness, expertise, availability of information.</li> </ol>	Accuracy	Approved	84%	90%	90%
	Timeliness		85%	95%	95%
	Expertise		86%	95%	95%
	Overall		85%	95%	95%
	Helpfulness		79%	90%	90%
	Availability of Information		76%	90%	90%
DISCIPLINE RESOLUTION - Percentage and number of complaints resolved by means other than from formal administrative hearings within a year.		Approved	97%	100%	100%
7. BEST PRACTICES - Percent of total best practices met by the Board.		Approved	94%	100%	100%

#### LFO Recommendation:

The Legislative Fiscal Office recommends modifying KPM #3 Timely Licensure by reducing the timeframe from 10 days to 5 days.

Approve the 2017-19 Key Performance Measures and targets as proposed.

#### SubCommittee Action:

Published: 5/3/2017 10:34:50 AM

Agency: Speech-Language Pathology and Audiology

#### Mission Statement:

The Board adopts rules governing standards of practice, investigates alleged violations and grants, denies, suspends and revokes licenses for Speech-Language Pathologists, Speech-Language Pathology Assistants, and Audiologists for consumer protection.

Legislatively Approved KPMs	Metrics	Agency Request	Last Reported Result	Target 2018	Target 2019
Percentage of School District Compliance with SLPA supervision requirements outlined in OAR 335-095-0050.		Approved	52%	60%	60%
<ol> <li>Compliant Professional Development Reported - Percentage of licensees audited during the renewal cycle, which occurs every even-numbered year, who are in compliance with continuing professional development requirements.</li> </ol>		Approved	96.50%	90%	TBD
3. Customer Service - Percentage of customers rating their satisfaction with the agency's customer service as "good" or "excellent": overall, timeliness, accuracy, helpfulness, expertise, availability of information.	Overall	Approved	84%	90%	90%
	Expertise		89%	90%	90%
	Timeliness		90%	90%	90%
	Availability of Information		84%	90%	90%
	Helpfulness		80%	90%	90%
	Accuracy		88%	90%	90%
4. Best Practices - Percent of total best practices met by the Board.		Approved	100%	100%	100%

#### LFO Recommendation:

Approve the 2017-2019 Key Performance Measures and targets as proposed.

#### SubCommittee Action:

Published: 5/3/2017 10:35:53 AM

Agency: Veterinary Medical Examining Board

#### Mission Statement:

To protect animal health and welfare, public health, and consumers of veterinary services.

Legislatively Approved KPMs	Metrics	Agency Request	Last Reported Result	Target 2018	Target 2019
1. Public Protection - Average time from receipt of a new complaint to completion of the investigation.		Approved	196	150	150
2. Public Protection - Percent of decisions not contested, appealed and/or upheld on appeal.		Approved	99%	95%	95%
3. Customer Service - Percent of customers rating their overall satisfaction with the agency above average or excellent.	Timeliness	Approved	75%	90%	90%
	Overall		83%	90%	90%
	Accuracy		78%	90%	90%
	Availability of Information		74%	90%	90%
	Expertise		74%	90%	90%
	Helpfulness		69%	90%	90%
4. BEST PRACTICES - Percent of best practices met by the Board.		Approved	100%	100%	100%
5. Facility Inspections - Percent of registered veterinary facilities inspected not less than once per biennium.		Proposed New	No Data	100%	100%

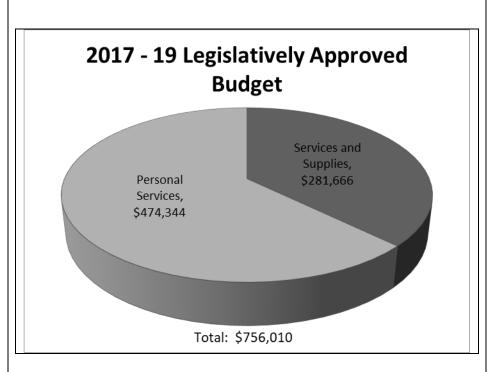
#### LFO Recommendation:

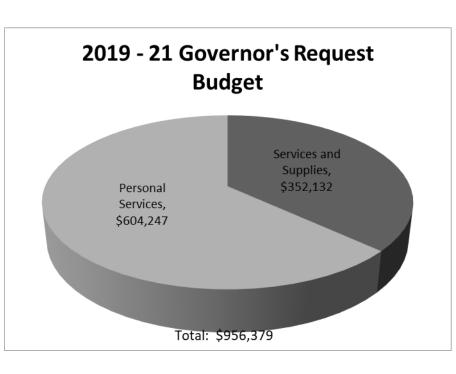
The Legislative Fiscal Office proposes a new KPM #5 related to annual inspections of registered veterinary facilities as part of the Board's facility registration program approved by HB 2474 (2015).

Approve the 2017-2019 Key Performance Measures and targets as proposed.

#### SubCommittee Action:

## 1.a. <u>Budget Summary Graphics</u>





BSPA is one agency, one program, totally supported by Other Funds.

## 1.b. Mission Statement and Statutory Authority

The Board of Examiners for Speech-Language Pathology and Audiology (BSPA) seeks to protect the public by regulating the practices of speech-language pathology and audiology and by licensing and regulating speech-language pathologists (SLPs), speech-language pathology assistants (SLPAs) and audiologists.

**681.420 Powers and duties; rules.** The State Board of Examiners for Speech-Language Pathology and Audiology shall:

- (1) Administer, coordinate and enforce the provisions of this chapter;
- (2) Evaluate the qualifications of applicants for any license as issued under this chapter and supervise the examination of such applicants;
- (3) Investigate persons engaging in practices which violate the provisions of this chapter;
- (4) Conduct hearings and keep records and minutes as the board deems necessary to an orderly dispatch of business;
- (5) Adopt rules and regulations, including but not limited to governing ethical standards of practice under this chapter; and
- (6) Adopt a seal by which the board shall authenticate its proceedings. Copies of the proceedings, records and acts of the board, signed by the executive director or chairperson of the board and stamped with the seal, shall be prima facie evidence of the truth of such documents. [Formerly 694.465; 1995 c.280 §18; 2005 c.698 §18]

The authority and responsibilities of the Board are contained in the Oregon Revised Statutes (ORS) 681.205 through 681.605, and in Oregon Administrative Rules (OAR) 335-001-0000 through 335-095-0065.

## 1.c. Agency Two-Year Strategic/Business Plans

The mission and program of BSPA supports:

- A Seamless System of Education Audiologists and Speech-Language Pathologists are critical professionals in Oregon's education system. Their work in Early Intervention, Early Childhood Special Education programs and in private practice help students enter Kindergarten "ready-to-learn." Students with Individualized Education Plans (IEP) including autism and communication, language and hearing disorders must receive their IEP evaluations and treatment from licensed Audiologists and Speech-Language Pathologists.
- A Thriving Oregon Economy Speech-Language Pathologists, Audiologists, and Speech-Language Pathology Assistants are in demand in Oregon and contribute to our economy.
- Excellence in State Government The Board values and practices transparency in its work and updates its public information and transparency policies annually. BSPA goals include excellent customer service, processing licenses in a timely manner, conducting

- investigations and closing cases in a timely manner, participating in Board member training and other courses for staff and board members offered through ilearn and other organizations.
- Safer, Healthier Communities The Board is responsible for oveseeing the practices of speech-language pathology and audiology in all settings. Speech, language and communication disorders are the most prevalent health issues of young children, and these professionals help ensure children enter school ready to learn. They also help our seniors with hearing, swallowing, communication after stroke, and feeding issues.

SLPs, SLPAs, and audiologists provide services to children, seniors, and disabled and/or vulnerable adults. SLPs treat swallowing disorders in patients with traumatic brain injury or stroke, and their clinical judgment can mean life or death for these patients at risk for aspiration. Incompetent hearing and speech professionals can have a significant negative impact on the appropriate development or rehabilitation of patients in their care. Any licensee exhibiting inappropriate behavior such as client abuse, boundary issues, and professional impairment can endanger or otherwise victimize Oregonians.

BSPA's mission is to protect the public as it relates to the practice of speech-language pathology and audiology. Board functions address professional competence and professional conduct, and Board actions focus on remediation and prevention.

The Board's overall strategic goals include the following:

- Continuously improve administrative efficiency and effectiveness through identifying, developing and implementing best practices for customer service, licensing, investigation, disciplinary actions, and administration
- Improve licensee and administrator understanding of Board policies and processes
- Maintain or increase access to high quality speech and hearing services provided through licensed professionals
- Further develop partnerships with other licensing and regulatory agencies to achieve mutual objectives

In 2019-21, the Board has six major strategic priorities, which relate to its public protection mission:

1. *Implement new rules for telepractice:* Services can be provided via telehealth in order to reach more Oregonians. The new rules are due to take effect on July 1, 2019, and Board staff will prepare training modules to be available online, and will also travel as needed to conduct training sessions.

- 2. *Implement revised rules regarding the use of Speech-Language Pathology Assistants (SLPAs):* The Board has almost completed its thorough review of the SLPA rules, and expects to implement new rules on July 1, 2019. The Board will also prepare training on these rules for SLPAs, SLPs and their administrators.
- 3. Get current on investigations: Hire a full time investigator, get current by May, 2020 and remain current thereafter.
- 4. Information Technology: Move to a new provider for basic I.T. services, and convert to a modern, windows-based licensing and enforcement database: The Board's database is grossly outdated. We will work with our five "sister" Health Related Licensing Boards (HRLB) as well as the Physical Therapy Board to move to a new database. We are also working with this group to move away from our long-time I.T. contractor.
- 5. Expand partnerships with ODE, the Oregon School based Medicaid program, and other agencies as needed to work together on common issues including training of school administrators on the appropriate use of SLPs and SLPAs.
- 6. Explore additional partnerships and resource-sharing with our sister boards at HRLB: work with other boards on ways of increasing efficiency and redundancy such as cross-train licensing staff, share investigative resources, and improve other shared administrative functions.

## **Agency Programs**

The Agency is comprised of one program that regulates the practice of speech-language pathology and audiology and licenses speech-language pathologists, speech-language pathology assistants, and audiologists in the state of Oregon. The Board's functions are entirely supported by Other Funds; specifically by licensing fees and related administrative charges (such as delinquent fees, civil penalties, and sales of licensee mailing lists).

The Board regulates the professional practice of speech-language pathology and audiology through reviewing credentials for licensure, ongoing monitoring of licensees through compliance audits, and investigating complaints regarding professional competence and conduct. BSPA issues licenses to qualified applicants on an ongoing basis, and renews licenses biennially. All regular licenses must be renewed by December 31st of odd numbered years to be considered timely. This creates a very uneven revenue cycle, with 90% of BSPA's revenue historically realized in November/December/January of each new biennium.

BSPA references national standards developed by the American Speech-language Hearing Association (ASHA) regarding scope of practice, required education and training, and professional and ethical standards. BSPA also solicits input from the Oregon Academy of Audiology (OAA) and Oregon Speech-language Hearing Association (OSHA) regarding issues important to licensees.

The Board regulates the professional practice of speech-language pathology and audiology through ongoing monitoring of licensees, including investigations regarding professional competence and conduct. The Board receives complaints and reviews them to determine whether the complaints fall within the Board's authority, and, if so, obtains information to establish whether a violation of statutes or rules has occurred. Investigative reports prepared by staff and paid and volunteer clinical experts are reviewed, and Board members themselves may also interview licensees during an investigation. The Board functions as a "committee of the whole" to determine if a violation has occurred and take appropriate disciplinary action. The Assistant Attorney General (AAG) assigned to the Board is consulted for legal advice on disciplinary and related administrative matters.

*Volume*Workload is tracked by two measures—licensee counts and disciplinary/compliance caseload. Licensee counts in July over the past 4 years were:

	As of:							
	July 2018	July 2017	July 2016	July 2015	July 2014	July 2013	July 2012	July 2011
Total Licenses:	2771	2874	2583	2579	2248	2247	1954	1983
Total Active:	2676	2770	2473	2481	2144	2174	1881	1891
SLP:	2002	2040	1796	1761	1501	1526	1319	1315
AUD:	307	322	294	292	266	268	247	248
SLPA:	270	306	277	315	279	312	360	262
SLP/AUD:	8	9	8	9	9	10	10	10
Conditional:	80	85	91	96	83	53	43	53
Provisional:	8	5	6	5	4	N/A	N/A	N/A
Temporary	0	2	0	1	N/A	N/A	N/A	N/A
Limited:	1	1	1	1	1	3	2	1
Probation:	0	0	0	1	1	2	0	1
Total Inactive:	95	104	110	98	104	73	73	95
SLP:	70	69	74	69	74	53	52	72

AUD:	5	7	7	6	6	5	6	9
SLPA:	20	27	28	23	24	15	15	14
SLP/AUD:	0	1	1	0	0	0	0	0

Note:

Conditional Licenses are a one-year license issued to SLPs completing their post-graduate supervised clinical experience.

Provisional SLPA Licenses are a temporary license issued for 6 months to SLPA candidates completing their clinical fieldwork.

Limited Licenses are a result of disciplinary action taken by the Board to preclude practice on certain age or diagnostic groups.

Probation is also a result of disciplinary action; the licensee may practice but must complete certain requirements before reinstatement.

The total number of licensees this year is up 7.2% over the same time in 2016. The total licensee count in 2017 was up 11.4% from 2015. It is most relevant to compare to two years ago at the same point in time, because of the biennial renewal cycle.

Disciplinary and compliance cases have also increased over time:

Investigations	2004	2005	2006	2007	2008	2009	2010	2011	2012	2013	2014	2015	2016	2017	2018
New	22	6	11	18	16	41	57	100	78	54	49	39	41	86	35
Closed	20	6	3	9	10	38	49	96	74	34	13	39	24	38	8
Backlog from Previous Year	3	3	4	8	6	3	15	8	12	16	19	24	11	12	59

Note: 2018 investigation data is through 11/30/18.

## Staffing & Budget Highlights

The Board is currently staffed by three positions including a full time Executive Director, full time Administrative Assistant (Administrative Specialist 2) and half time Investigator 2. This budget proposal includes a policy package to increase the investigator position to full-time. (Note, we are still trying to hire an investigator and have been using contractors).

No General Funds are used to fund the Board program or functions. Licensing fees provide 99% of Board revenue; the remainder comes from civil penalties or delinquent fees for violations of Board statutes and rules, interest income and sales of mailing lists. These are all Other Funds.

For the 2019-2021 Governor's Budget, projected revenue (all Other Funds) is \$689,263. Total expenditures are \$956,379 and the ending balance is projected at \$343,729, or about 8 months of operating reserve. The projected ending balance is expected to sustain agency operations throughout the

revenue cycle and through 2019-21 without fee increases. However, the Board will re-evaluate cash flow and the possible need for a fee increase on February 1, 2020, after completion of the next license renewal cycle.

#### **Environmental Factors**

- Growth and aging of the state population is increasing the demand for speech, language, communication and audiology services. According to the *U.S. Occupational Outlook*, the number of audiologists is expected to grow 10% during 2006-2016, and the number of SLPs is projected to increase 11%.
- Pacific University has added graduate programs in audiology and SLP, and PSU has increased its SLP graduate program capacity by 50%. These changes increased the number of Oregon graduates qualified for licensing beginning in 2013.
- A shortage of qualified SLPs has existed in all geographical areas of the state; particularly in rural areas. This appears to be subsiding with increased in-migration, the slow economic recovery, and the increased capacity of the Oregon training programs and a dramatic increase in the provision of services via telepractice. There remains a problem in recruitment and retention of SLPs in rural areas.
- Increased awareness of the law requiring speech-language pathology assistant (SLPA) certification and use of SLPAs due to the shortage of SLPs has contributed to the use of SLPAs. The Board responded in September 2013 by creating a Provisional SLPA license to allow individuals *not* enrolled in a university program to legally complete clinical fieldwork required for SLPA certification.
- SLPAs are required to be supervised by a SLP licensed by the Board, or by an SLP certified by TSPC who has agreed to follow the supervision rules adopted by the Board. This maintains supervision standards and provides the Board with jurisdiction over all aspects of SLPA practice.
- Improved awareness of the Board's role in consumer protection has resulted in increased administrative and legal costs associated with investigations and disciplinary actions. From 1989-2006, the Board received only 2-3 outside complaints per year. The Board now engages in more compliance investigations and communicates regularly with other jurisdictions regarding complaints filed elsewhere. Recent statistics demonstrate a striking increase in caseload to about 80-100 cases per year.
- The number of SLPs licensed by Teacher Standards and Practices Commission (TSPC) has declined from 1,007 in November 2009 to 512 in July 2014. As of 2018, only about 250 individuals still hold that license. In 2015, the legislature passed a bill that continues to allow those individuals to work if they currently have that license, but no new licenses are being granted by TSPC as of January 1, 2016. Slowly, individuals are

becoming licensed with BSPA in lieu of renewing their TSPC license, since BPSA governs the practice of speech-language and communication services in all settings in Oregon.

- In ORS 694 and OAR 333-025, the State of Oregon requires hearing aid dealers to be licensed through the Oregon Health Licensing Agency. Legislative changes in 2009 recognized hearing aid dispensing as part of the scope of practice of audiologists. Board-licensed audiologists are no longer required to be licensed by OHLA; regulation of this function is now under the aegis of this Board. However, there remain issues of mutual interest and cooperation between BSPA and OHLA regarding these related license types. A recent example is the need to clarify scope of practice issues regarding tinnitus evaluation and treatment.
- Workforce Data: The Board implemented the workforce data requirement during the last renewal and now has a better idea about the breakdown of the workforce including demographics, populations served and work sites.

## Agency Initiatives & Accomplishments

#### 2013-15

- Collaboration with TSPC and other stakeholders let to development of a "universal licensure" Legislative Concept eliminating exemption from Board licensure for SLPs licensed by TSPC on or after July 1, 2016.
- General clean-up of statutes and rules including adding authority to perform fingerprint background checks.

### 2015-17

- Successful transition to new Executive Director
- Legislature passed the universal licensure legislation removing the exemption for TSPC licensure (current licensees were grandfathered). Now, anybody working in the field of speech-language pathology must be licensed through BSPA in order to work in Oregon at all work locations including health care and school based settings.
- Implemented new website with the state "look and feel."
- Implemented fingerprint background checks on all new licensees, and conducted LEDS checks on all current licensees.

#### 2017-19

• Implemented WebLEDS so that background check reports can be accessed online.

- Successful implementation of Board IPADS meetings are now paperless. As such, our copier usage went down by 64.8% from 2017 as compared to 2018.
- Updated our emergency preparedness plans.
- Conducted a series of meetings with stakeholders and creating new rules for Telepractice that we plan to take effect 7/1/19.
- Reviewed all SLPA rules with stakeholders and plan to finish rulemaking so that the new rules take effect 7/1/19.
- Implemented the Workforce Data program with OHA during the 2017 renewal process.
- Started collaboration with ODE and OHA's school based Medicaid program.
- Executive Director serves on national Compact Licensure Advisory Committee.

## Legislative Concepts

None Currently.

## 1.d. Criteria for 2019-21 Budget Development

In developing the 2019-21 budget, the Board considered the following criteria:

- 1. Is it required for basic licensing, investigation, disciplinary and compliance functions?
- 2. Does it enhance customer service?
- 3. Does it improve public safety?
- 4. Does it move the Board towards its strategic plan?
- 5. Does it support one or more of the Board initiatives?
- 6. Does it resolve current or potential problems, or otherwise improve agency operations?
- 7. Can it be implemented within existing statutes and rules? If not, consider statute/rule amendments.

## 1.e. State-owned buildings and infrastructure – (n/a)

- **1.f.** <u>Major IT Projects/Initiatives</u>—The Board is working with six other sister health related licensing boards to provide staff for desktop support, establish a contract for additional I.T. support, and convert to a new licensing database. The project is well under \$200,000 combined cost for seven boards see Policy Option Package.
- 2. Summary of 2019-21 Budget—See ORBITS report.
- **3. Program Prioritization for 2019-21**—Form 107BF23 not applicable. Agency has only one program.
- **4. Reduction Options**—ORS 291.216 Reduction Option Form (Form 107BF17).
- 5. Organization Chart 2019-21 (current)
- **6. Organization Chart 2019-21**—(proposed)

Health Related Licensing Boards Speech-Language Path. and Audio. 2019-21 Biennium

Governor's Budget Cross Reference Number: 83300-028-00-00-00000

Description	Positions	Full-Time Equivalent (FTE)	ALL FUNDS	General Fund	Lottery Funds	Other Funds	Federal Funds	Nonlimited Other Funds	Nonlimited Federal Funds
2017-19 Leg Adopted Budget	2	2.00	615,945	-		- 615,945			-
2017-19 Emergency Boards	1	0.31	140,065	-		- 140,065			-
2017-19 Leg Approved Budget	3	2.31	756,010	-		- 756,010		- <b>-</b>	-
2019-21 Base Budget Adjustments									
Net Cost of Position Actions									
Administrative Biennialized E-Board, Phase-Out	-	0.19	72,322	-		- 72,322			-
Estimated Cost of Merit Increase			-	-					-
Base Debt Service Adjustment			-	-					-
Base Nonlimited Adjustment			-	-					-
Capital Construction			-	-					-
Subtotal 2019-21 Base Budget	3	2.50	828,332	-		- 828,332		- <u>-</u>	-
Essential Packages									
010 - Non-PICS Pers Svc/Vacancy Factor									
Non-PICS Personal Service Increase/(Decrease)	-	-	4,299	-		- 4,299			-
Subtotal	-	-	4,299	-		- 4,299		- <b>-</b>	-
020 - Phase In / Out Pgm & One-time Cost									
021 - Phase - In	-	-	-	-					-
022 - Phase-out Pgm & One-time Costs	-	-	-	-					-
Subtotal	-	-	-	-				- <b>-</b>	-
030 - Inflation & Price List Adjustments									
Cost of Goods & Services Increase/(Decrease)	-	-	22,085	-		- 22,085			-
State Gov"t & Services Charges Increase/(Decrease	e)		3,627	-		- 3,627			-
Subtotal	-	-	25,712	-		- 25,712			-

01/17/19 12:09 PM Page 21 of 28

BDV104 - Biennial Budget Summary

Health Related Licensing Boards Speech-Language Path. and Audio. 2019-21 Biennium Governor's Budget Cross Reference Number: 83300-028-00-00-00000

Description	Positions	Full-Time Equivalent (FTE)	ALL FUNDS	General Fund	Lottery Funds	Other Funds	Federal Funds	Nonlimited Other Funds	Nonlimited Federal Funds
040 - Mandated Caseload									
040 - Mandated Caseload	-	-	-	-	-	-	-	-	-
050 - Fundshifts and Revenue Reductions									
050 - Fundshifts	-	-	-	-	-	-	-	-	-
060 - Technical Adjustments									
060 - Technical Adjustments	-	-	-	-	-	-	-		-
Subtotal: 2019-21 Current Service Level	3	2.50	858,343			858,343	-		-

01/17/19 12:09 PM BDV104 - Biennial Budget Summary BDV104

Health Related Licensing Boards Speech-Language Path. and Audio. 2019-21 Biennium Governor's Budget Cross Reference Number: 83300-028-00-00-00000

Description	Positions	Full-Time Equivalent (FTE)	ALL FUNDS	General Fund	Lottery Funds	Other Funds	Federal Funds	Nonlimited Other Funds	Nonlimited Federal Funds
Subtotal: 2019-21 Current Service Level	3	2.50	858,343	-		858,343		-	
070 - Revenue Reductions/Shortfall									
070 - Revenue Shortfalls	-	-	-	-					
Modified 2019-21 Current Service Level	3	2.50	858,343	-		- 858,343			
080 - E-Boards									
080 - May 2018 E-Board	-	-	-	-					
Subtotal Emergency Board Packages	-	-	-	-					
Policy Packages									
081 - September 2018 Emergency Board	-	-	-	-					
090 - Analyst Adjustments	-	-	-	-					
091 - Statewide Adjustment DAS Chgs	-	-	(5,367)	-		(5,367)			
092 - Statewide AG Adjustment	-	-	(4,879)	-		(4,879)		-	
101 - IT Software and Database Support	-	-	55,000	-		- 55,000		-	
102 - Option Package Re-class AS1 to CS1	-	-	-	-				-	
103 - Option Package Re-class OS2 to AS1	-	-	-	-				-	
105 - Flat Rate Costs for Legal Services	-	-	-	-					
107 - Increase in Administrative Staff	-	-	-	-					
109 - Fee Increases	-	-	-	-					
111 - Increase Investigator 2 to Full-time	-	0.50	53,282	-		- 53,282			
114 - Option Package Re-class AS1 to AS2	-	-	-	-					
115 - Option Package Re-class ESS2 to AS2	-	-	-	-					
120 - Option Package Re-class OS2 to AS2	-	-	-	-					
121 - Option Package Re-class PEM-C to PEM-D	-	-	-	-					

01/17/19 12:09 PM Page 23 of 28 BDV104 - Biennial Budget Summary BDV104

Health Related Licensing Boards Speech-Language Path. and Audio. 2019-21 Biennium Governor's Budget Cross Reference Number: 83300-028-00-00-00000

Description	Positions	Full-Time Equivalent (FTE)	ALL FUNDS	General Fund	Lottery Funds	Other Funds	Federal Funds	Nonlimited Other Funds	Nonlimited Federal Funds
Subtotal Policy Packages	-	0.50	98,036	-		- 98,036	-		-
Total 2019-21 Governor's Budget	3	3.00	956,379	-		- 956,379	-		-
Percentage Change From 2017-19 Leg Approved Budget	-	29.87%	26.50%	-		- 26.50%	-		-
Percentage Change From 2019-21 Current Service Level	-	20.00%	11.42%	-		- 11.42%	-		-

01/17/19 12:09 PM BDV104 - Biennial Budget Summary BDV104

## Health Related Licensing Boards

Agencywide Program Unit Summary 2019-21 Biennium

Agency Number: 83300
Version: Y - 01 - Governor's Budget

Summary Cross Reference Number	Cross Reference Description	2015-17 Actuals	2017-19 Leg Adopted Budget	2017-19 Leg Approved Budget	2019-21 Agency Request Budget	2019-21 Governor's Budget	2019-21 Leg. Adopted Audit
017-00-00-00000	Mortuary and Cemetery Board			-			
	Other Funds	1,814,321	2,152,200	2,191,749	2,367,558	2,338,854	-
018-00-00-00000	Naturopathic Medicine						
	Other Funds	718,941	799,923	809,413	1,011,946	965,121	-
020-00-00-00000	Occupational Therapy Licensing						
	Other Funds	380,627	483,425	514,522	637,075	621,675	-
026-00-00-00000	Medical Imaging						
	Other Funds	839,959	886,265	898,304	1,117,115	1,070,884	-
028-00-00-00000	Speech-Language Path. and Audi	o.					
	Other Funds	579,749	615,945	756,010	1,002,576	956,379	-
029-00-00-00000	Veterinary Medical Examiners						
	Other Funds	768,344	973,220	1,034,917	1,213,779	1,159,063	-
TOTAL AGENCY							
	Other Funds	5,101,941	5,910,978	6,204,915	7,350,049	7,111,976	-

\_\_\_\_\_ Agency Request \_\_\_\_\_ Governor's Budget
2019-21 Biennium Page \_\_\_\_\_

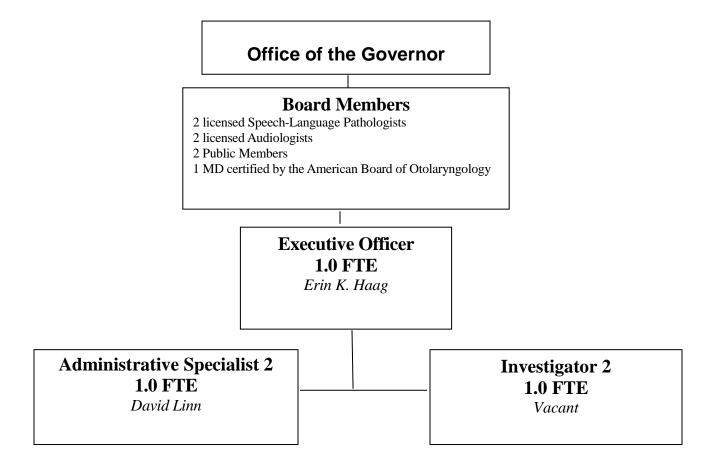
Legislatively Adopted
Agencywide Program Unit Summary - BPR010

ACTIVITY OR PROGRAM	DESCRIBE REDUCTION	AMOUNT AND FUND TYPE	RANK AND JUSTIFICATION
(WHICH PROGRAM OR ACTIVITY WILL NOT BE UNDERTAKEN)	(DESCRIBE THE EFFECTS OF THIS REDUCTION. INCLUDE POSITIONS AND FTE IN 2019-21 AND 2021-23)	(GF, LF, OF, FF. IDENTIFY REVENUE SOURCE FOR OF, FF)	(RANK THE ACTIVITIES OR PROGRAMS NOT UNDERTAKEN IN ORDER OF LOWEST COST FOR BENEFIT OBTAINED)
1. Investigations	REDUCTION OF PROFESSIONAL SERVICES – CONTRACTED HELP FOR INVESTIGATIONS AND CLINICAL REVIEW	OTHER FUNDS. WOULD BE A REDUCTION OF \$95,000 OF PROFESSIONAL SERVICES	THE BOARD WOULD STILL HAVE A PART TIME STAFF INVESTIGATOR, BUT NEED THE OUTSIDE HELP TO KEEP UP WITH CASELOAD
2.			
3.			
4.			
Etc.			

## **Agency Summary: Organization Chart, 2019-21 Proposed**

Oregon Board of Examiners for Speech-Language Pathology and Audiology

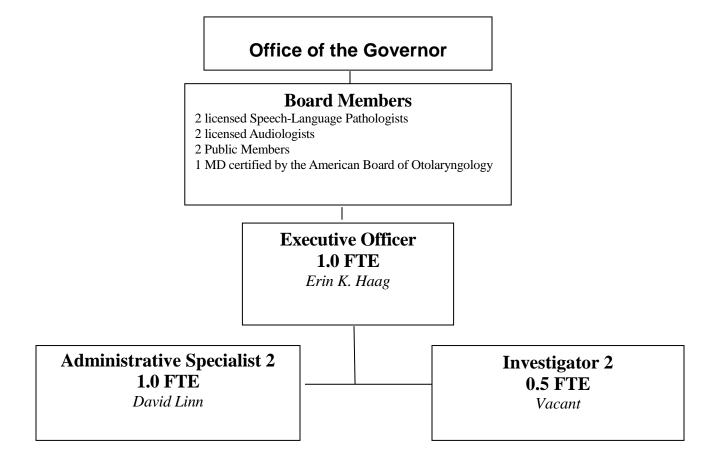
## **ORGANIZATION CHART**



## **Agency Summary: Organization Chart, 2019-21 Approved**

Oregon Board of Examiners for Speech-Language Pathology and Audiology

## **ORGANIZATION CHART**



#### REVENUES

### 1. Revenue Forecast Narrative

**Source:** The Board of Examiners for Speech-Language Pathology & Audiology is supported solely by Other Funds. Licensing fees are about 99% of revenue, with the remainder provided through delinquent fees, civil penalties, interest income, and sales of mailing lists.

Matching Funds: None

**Agency Programs Funded with Revenue:** This agency has one program: regulating speech pathology and audiology practice. **General Limits on Use of Funds:** Funds are appropriated for administration and enforcement of ORS 681.205 through 681.991, and OAR 335-001-0000 through 335-070-0095.

#### **Basis for 2019-21 Estimates:**

Agency revenue is almost exclusively driven by licensing fees and volume. Licensing volume is affected by the supply and demand for SLPs, SLPAs, and audiologists in Oregon.

Adequate revenue is needed to provide funding for both operations and cash flow. Approximately 90% of the Board's revenue is derived from license renewals, which are tied to the license expiration date of January 30<sup>th</sup> of each even-numbered year. Total expenses in the Governor's Budget are \$956,379 and the ending balance is projected at \$343,729, or about 8 months of operating reserve. The projected ending balance is expected to sustain agency operations throughout the revenue cycle and through 2019-21 without fee increases.

When projecting needed ending balance, it is prudent to include an amount to cover extraordinary case costs, for which BSPA is self-insured. A reasonable estimate would be \$20,000 per year or \$40,000 per biennium. While this amount has not been included the ending balance projections in this budget request, it is important to recognize that this business risk is uncovered. On the other hand, the Board participates in the DOJ flat fee program which spreads extraordinary costs across six years. Because the Board had a case that went all the way through the appeals court (the Board prevailed), we have two-three years of significant legal costs which has increased our six year average. Between that, and the 23% increase in DOJ hourly rates, our flat fee increased by 73% over the prior biennium.

As the volume and complexity of cases has increased, legal and investigative costs have grown. BSPA is totally supported by licensing fees paid by licensees, with no "reinsurance" provided by the General Fund or any third party policy. The Board must have sufficient reserves to cover actions it takes to protect the public. In one recent case, the Board discovered that another state did not revoke an individual's license because they lacked funds. We want to avoid similar poor public policy.

## **Proposed Changes in Revenue Sources or Fees**

The Board has statutory authority in ORS 681.340 to impose fees for license fees and renewal thereof.

The agency is not requesting a fee increase in 2019-21, although it is may be necessary in 2021-23 to support projected CSL. It is reasonable to expect that fees will be raised about every 4 years to accommodate inflation and increased workload. Fees have not been increased in six years.

# **History of BSPA Licensing Fees**

The following tables summarize fee changes, their rationale, and amounts over the last 19 years.

Year	Action	Rationale
1995	Licensing fees increased	Support operations
2003	SLPA certificate fees established	New category of licensee: SLPA
2005	Licensing fees increased	Support operations
2008	Permissions fee established	New registration of SLPA supervisors licensed by TSPC; discontinued in 2009
2009	Licensing fees increased administratively	Support operations; generate 2007-09 ending balance needed to maintain agency operations through 2011-13
2011	Requested legislative approval of 2009 fee schedule; request denied and fees reverted to 2005 level	Request supported increased staffing to meet increased administrative/investigative caseload, as approved by December 2010 E-Board
2013	Fee increase approved	Fee increase was requested to support increased staff required to meet increased administrative/investigative caseload as approved by December 2010 E-Board, and to implement fingerprint-based criminal background checks as authorized by 2009 Legislature. However, this fee increase was lowered in the LAB based on legislative denial of requested 0.5 FTE investigator. Also, new fees were approved for temporary and limited license fee categories and for fingerprinting fees to be passed through to the Oregon State Police .

<b>BSPA</b>	Licensing	Fee	Schedule
-------------	-----------	-----	----------

Fee	Fee Amount 1995	Fee Amount 2005	Fee Amount 2008	Fee Amount 2009	Fee Amount 2011	Fee Amount 2015-19 2019-21	Who Pays?	Biennial/One Time/ Annual
Application Fee	30	40	40	200	40	75	ALL	One Time
Biennial Active License/Renewal Fee	100	160	160	275	160	210	SLP/AUD	Biennial
Biennial Inactive License/Renewal Fee	20	50	50	50	50	50	SLP/AUD	Biennial
Conditional License/Renewal Fee	50	50	50	125	50	50	SLP/AUD	One Time/ Annual
Biennial Certificate/Renewal Fee		50	50	150	50	65	SLPA	Biennial
Biennial Inactive Certificate/Renewal Fee		20	20	20	20	20	SLPA	Biennial
Delinquent Fee	10	50	50	200	50	100	ALL	When Applicable
Permissions Fee			80	NA	NA	NA	SLP	Annual
Temporary License						100	SLP/AUD	When Applicable
Temporary Certificate						30	SLPA	When Applicable
Limited Term License						100	SLP/AUD	When Applicable
Limited Term Certificate						30	SLPA	When Applicable
OSP Background Check						44.50	ALL	One Time

### **Types of Licenses and Who Pays**

- Licensing fees are paid on a biennial basis by active speech-language pathologists (SLPs), speech-language pathology assistants (SLPAs), and audiologists (AUDs). Individuals dually licensed in both SLP and AUD pay only a single fee.
- Delinquent fees are levied on licensees who are late in renewing, re-activating after a lapse, and for other reasons specified in our rules (including late or inadequate reporting of professional development).
- The application fee is a one-time, non-refundable fee for initial licenses of all types.
- The conditional license fee is for a special one-year license for newly graduated SLPs during their clinical fellowship year which is renewable for one year if needed while the individual completes their fellowship requirements.
- Miscellaneous fees are charged for sales of mailing lists to licensees or members of the public.

Temporary license fees were approved as part of the 2013-15 budget process. The Board adopted OAR 335-085-0010 to implement this license category, effective July 1, 2013. Temporary licenses are valid for up to 6 months, and its current uses are:

- To allow an applicant to be licensed while awaiting final transcripts to be issued in the event that all degree requirements have been met, but the university only confers degrees at certain dates in the year.
- To allow applicants who are licensed after May 1<sup>st</sup> of odd-numbered years to be issued a lower-cost limited term initial license, since they will need to renew it by December 31<sup>st</sup>. This makes the initial costs fairer for licensees applying within a short time before the renewal deadline.
- Effective September 13, 2013, the Board created a new temporary Provisional SLPA license. This license allows an SLPA candidate to complete their clinical fieldwork outside of an academic practicum course without engaging in unlicensed practice.

# 2. Detail of Fee, License or Assessment Revenue Proposed for Increase

No change in fees is requested for 2015-17.

**3. Detail of Lottery Funds, Other Funds, and Federal Funds Revenue**—See ORBITS BPR012 (same as 107BF07) on page C6. The Board has one source of funds: Other Funds.

# DETAIL OF LOTTERY FUNDS, OTHER FUNDS, AND FEDERAL FUNDS REVENUE

Health Related Licensing Boards

2019-21 Biennium

Agency Number: 83300

Cross Reference Number: 83300-028-00-00000

Source	2015-17 Actuals	2017-19 Leg Adopted Budget	2017-19 Leg Approved Budget	2019-21 Agency Request Budget	2019-21 Governor's Budget	2019-21 Leg. Adopted Audit
Other Funds	•		•			•
Business Lic and Fees	644,115	522,475	522,475	675,000	675,000	-
Fines and Forfeitures	7,400	1,288	1,288	-	-	-
Interest Income	10,047	4,053	4,053	14,263	14,263	-
Other Revenues	81	-	-	-	-	-
Transfer Out - Intrafund	-	(28,452)	(28,452)	(28,452)	(28,452)	-
Tsfr To Oregon Health Authority	-	(10,400)	(10,400)	(10,400)	(10,400)	-
Total Other Funds	\$661,643	\$488,964	\$488,964	\$650,411	\$650,411	

\_\_\_\_ Agency Request 2019-21 Biennium

\_\_ Governor's Budget
Page \_\_\_\_

Legislatively Adopted
Detail of LF, OF, and FF Revenues - BPR012

### **PROGRAM UNITS**

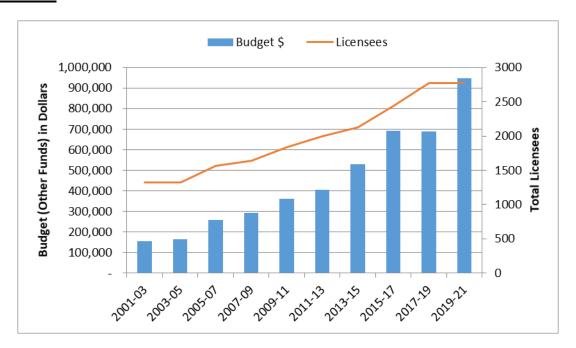
1. Program Unit Organization Charts--The agency has only one program; see Section 1 for current and proposed organization charts.

# 2. Program Unit Executive Summary

**2.a.** Outcome Areas: Primary—Safety; Secondary—Not applicable.

**2.b.** Agency/Program Contact: Erin K. Haag, Executive Director, 971-673-0087

2.c. Total Funds Budget over Time:



### 2.d. <u>Program (Agency) Overview</u>

The Oregon State Board of Examiners for Speech-Language Pathology & Audiology (BSPA) is the agency that protects the public through the regulation of the practice of speech-language pathologists (SLPs), speech-language pathology assistants (SLPAs) and audiologists in Oregon. The agency comprises one

program. The Board has seven members who are appointed by the Governor, and consist of two audiologists, two SLPs, one physician specializing in otolaryngology, and two public members. The agency has two full-time staff: an Executive Director and an Administrative Assistant. The Board is currently recruiting for a full time investigator, and utilizes contract investigators currently.

### 2.e. <u>Program Funding Request</u>

BSPA is asking for funds to maintain the current program, and is also asking for a full time investigator (up from half time) as well as an investment in I.T. This will fund the existing full-time executive director and full-time administrative assistant, and a full time investigator to carry out BSPA's licensing,

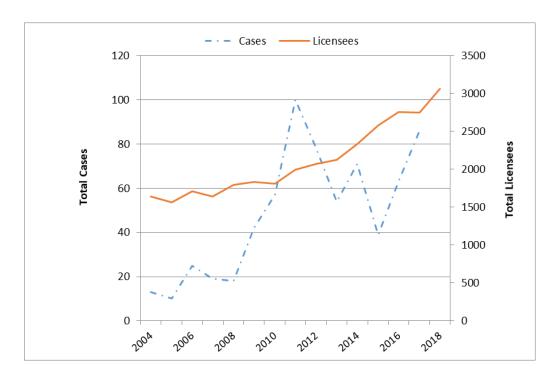
### 2.f. Program Description

BSPA regulates the professional practice of speech-language pathology and audiology through reviewing credentials for licensure, ongoing monitoring of licensees through compliance audits, and investigating complaints regarding professional competence and conduct. BSPA issues licenses to qualified applicants on an ongoing basis, and renews licenses biennially.

BSPA references national standards developed by the American Speech-language Hearing Association (ASHA) regarding scope of practice, required education and training, and professional and ethical standards. BSPA also solicits input from the Oregon Academy of Audiology (OAA) and Oregon Speech-language Hearing Association (OSHA) regarding issues important to licensees.

#### Cost Drivers

- **Licensee Volume:** The number of licensees continues to increase by about 11-14% per biennium. The number of licensees has increased by more than 48% in the last six years (since 2012). This impacts licensing, customer service, and investigation/compliance workload.
- Volume of Complaints & Disciplinary Actions: Complaints are investigated by the Executive Director, a contract investigator, and with input from clinical consultants as needed. The Board is in the process of hiring a full time investigator. The Board reviews the investigative report and relevant records, and may vote to revoke, suspend, reprimand, or deny a license, and/or to impose a civil penalty. The Board also is authorized to impose legal costs on a licensee. Investigative cases have increased five-fold since 2008, due to improved public education and awareness of the Board's role in public protection, increased utilization of speech-language pathology assistants, and increased Board-initiated compliance activities. This has increased investigative, administrative and legal costs, and slowed down the time to complete investigations and issue disciplinary notices. Implementation of enhanced criminal background checks in 2016 further increased the investigative caseload.



- Statewide Initiatives: Efforts such as information security and other planning and budgeting processes require significant agency administrative resources.
- Policy Initiatives: Researching and adopting best practices in the regulation of these professions requires administrative and legal resources.

#### Stakeholders and Partners

BSPA works with applicants, licensees, national and state professional associations, other Oregon health professional regulatory boards, licensing boards in other states, members of the public, professional training programs, insurance companies, and state Medicaid representatives. Collaboration with these partners helps inform the Board's policy decisions, rule-making and compliance activities, and adoption of best practices. Since many Board licensees work in public schools, BSPA also works regularly with Oregon's Teacher Standards and Practices Commission (TSPC) and Department of Education (ODE) on issues of mutual interest. Significantly, BSPA is worked with the legislature to pass a bill in 2015 to eliminate the exemption from Board licensure for TSPC-

licensed SLPs who are initially licensed after June 30, 2016. This was the culmination of 5 years of policy work to standardize the licensure and professional development requirements for SLPs licensed in Oregon.

### **Professional Competence**

The Board has established educational and training standards for initial and renewed licensure for all licensees and audits the professional supervision of SLPAs by SLPs. Board rules also require licensees to accurately represent their credentials to their clients and the public.

BSPA has adopted ASHA standards for licensing SLPs and audiologists, who must hold graduate degrees (a master's for SLPs and a clinical doctorate for audiologists), complete a year of supervised clinical experience, and pass a national examination. Holders of the ASHA credential experience streamlined processing of their Oregon license application. ASHA has developed national guidelines for SLP and Audiology practice, and the Board frequently refers to ASHA policy statements and scope of practice when determining whether licensees meet the Board rule requiring that licensees perform all services competently. There is no national credential for SLPAs. SLPA licensure began in Oregon in 2003 as a response to SLP workforce and recruiting concerns, especially in rural areas. Oregon SLPA certification standards include the equivalent of an associate's degree, plus a 100-hour supervised clinical practicum. These measures support Strategy 5 by coordinating state regulations with national guidelines to improve mobility of the workforce.

Ongoing competence is addressed through Board rules for professional development (PD) for all licensees. SPA monitors compliance through random biennial audits. Licensees failing an audit are sanctioned and re-audited. Also, licenses are not renewed unless licensees attest to required PD. Competence is also addressed through Board rules regarding the SLPA scope of practice and ongoing professional supervision of SLPAs by qualified SLPs. Compliance is monitored through an annual audit, and violations are subject to disciplinary action.

### **Professional Conduct**

Board rules define unprofessional conduct and prohibit acts that abuse, defraud, mislead, or endanger clients or the public. BSPA monitors professional conduct by screening applicants for criminal or disciplinary history and by investigating complaints against licensees. BSPA conducts a rudimentary background check based on self-reported behavior of applicants for initial or renewed licenses, and the verification of good standing from other reported licensing jurisdictions for new applicants. No independent verification occurs. Raising Board standards for background checks through fingerprint based checks and verification of Oregon law enforcement history is a priority to improve the Board's role in public protection.

# Education/Outreach Efforts

A complaint form is available on line for members of the public, patients, or professionals to complete. Frequently concerns are reported via phone, then documented in writing and submitted to the Board. During 2019, the Board will prepare training materials on the SLPA and telepractic rules and "hit the road" to train administrators and licensees to ensure compliance. Board members and staff regularly table and speak at professional association meetings such

as the Oregon Audiology Association and the Oregon Speech-Language & Hearing Association. Staff also speak at the professional training programs of Portland State University and Pacific University in order to educate prospective licensees about their need to become licensed, and the Board's standards and its role in public protection. The Executive Director publishes a newsletter for all licensees and stakeholders 3-4 times per year to educate interested parties about policy matters and to help prevent violations of Board rules.

### 2.i. Enabling Legislation/Program Authorization

Statutory authority for this regulation is provided in ORS Chapter 681 and ORS Chapter 676 (for Health Professions Generally), and implemented through OAR Chapter 335.

### 2.j. Funding Streams

**BSPA's functions are entirely supported by Other Funds.** Licensing fees provide 99% of agency revenue; the remainder is from delinquent/late fees, civil penalties, interest income, and sales of licensee mailing lists.

**3. Program Unit Narrative**—The agency has only one program; see Section 1

# 4. Packages

The Board is requesting both essential packages and one policy package:

## a. Package Narrative

### Essential Packages

**010 Non-PICS Personal Services/ Vacancy Factor**—This package reflects an increase in Public Employees' Retirement System pension obligation bond payment calculated by the state, and an adjustment to the mass transit tax. These items total \$1,290. Vacancy savings is not anticipated.

**031 Standard Inflation and State Government Service Charges**—This package increases most Service and Supplies costs by amounts allowed by the state.

Attorney General fees have gone up by 43% and Total State Government Service Charges are projected to increase significantly as well.

# 032 Above Standard Inflation—see state budget guidelines

# Policy Package

111—Investigative Workload & Background Checks SCR 83300-028-00-01-00000 – increase Investigator 2 position from half to full time.

**Purpose**—To conduct timely and professional investigations of complaints and compliance issues, and to implement enhanced criminal background checks, the Board needs to have trained professional investigative staff that is knowledgeable about Board and other State rules and expectations. This work is intrinsic to the Board's mission of public protection.

**Increased Caseload**—The Board's investigative caseload based on complaints and compliance issues, as well as criminal history reported on application, has increased dramatically over the past several years:

Year	Number of Cases Investigated
2006	3
2007	18
2008	16
2009	41
2010	58
2011	100
2012	72
2013	54
2014	71
2015	39
2016	63
2017	86
2018	35 through 11/30/18

This increase is attributed to the public being better educated in consumerism, professionals being more diligent about reporting practice concerns, and licensees becoming more aware of their obligations to self-report incidents. It is also higher because the overall licensing volume has increased significantly since 2006. BSPA's investigative workload is expected to further increase over the next biennium.

Not only have the number of investigations increased, but several cases have addressed serious patient care and safety issues. At the same time, the Board has become more diligent about compliance with Board regulations that most impact public safety, such as appropriate SLPA supervision, ongoing professional development, and unlicensed practice.

Currently a significant amount of investigative work is performed by the Executive Director. Contracted SLP and audiologist clinical consultants are called upon for their professional expertise to assess the severity of complaints involving patient care, review patient records and assess clinical competence. Since October 2013, BSPA has also contracted with a licensed private investigator with health regulatory experience, but the resources available for these services are limited. Sometimes BSPA has been able to "piggy-back" on investigations conducted by other agencies to achieve Board goal, although confidentiality laws limit the amount of inter-agency collaboration possible. Increased workload and limited resources have caused delays in investigating complaints, implementing Board actions, and monitoring compliance with Board orders.

Dedicated, trained investigative staff is needed to manage this caseload efficiently and effectively.

### How achieved—

This policy package includes funds requested to:

• Increase the 0.5 FTE Investigator 2 position to a full time 1.0 FTE position. Cost: \$53,282

Policy Package 101: Information Technology services and database upgrade - \$65,000

**Revenue Source**—Revenue to support this package is to be provided by licensing and fingerprinting fees already included in CSL.

# b. Essential and Policy Package Fiscal Impact Summary

ORBITS BPR013 follows.

# c. Policy Packages Involving IT Projects

Not applicable.

# 5. Detail of Lottery Funds, Other Funds, and Federal Funds Revenue

See ORBITS BPR012 on page C6.

Health Related Licensing Boards
Pkg: 010 - Non-PICS Psnl Svc / Vacancy Factor

Cross Reference Name: Speech-Language Path. and Audio.
Cross Reference Number: 83300-028-00-00-00000

Description	General Fund	Lottery Funds	Other Funds	Federal Funds	Nonlimited Other Funds	Nonlimited Federal Funds	All Funds
Personal Services							
Pension Obligation Bond	-	-	4,088	-	-	-	4,088
Mass Transit Tax	-	-	211	-	-	-	211
Total Personal Services	-	-	\$4,299	-	-	-	\$4,299
Total Expenditures							
Total Expenditures	-	-	4,299	-	-	-	4,299
Total Expenditures	-	-	\$4,299	-	-	-	\$4,299
Ending Balance							
Ending Balance	-	-	(4,299)	-	-	-	(4,299)
Total Ending Balance	-	-	(\$4,299)	-	-	-	(\$4,299)

\_\_\_\_ Agency Request 2019-21 Biennium

\_\_\_\_ Governor's Budget
Page \_\_\_\_

Health Related Licensing Boards Pkg: 031 - Standard Inflation

Cross Reference Name: Speech-Language Path. and Audio.
Cross Reference Number: 83300-028-00-00-00000

Description	General Fund	Lottery Funds	Other Funds	Federal Funds	Nonlimited Other Funds	Nonlimited Federal Funds	All Funds
Services & Supplies	•				1		
Instate Travel	-	-	406	-		. <u>-</u>	406
Out of State Travel	-	-	150	-		. <u>-</u>	150
Employee Training	-	-	133	-		. <u>-</u>	133
Office Expenses	-	-	300	-		-	300
Telecommunications	-	-	162	-		<del>-</del>	162
State Gov. Service Charges	-	-	3,627	-	-	-	3,627
Data Processing	-	-	39	-		-	39
Publicity and Publications	-	-	75	-	-	-	75
Professional Services	-	-	3,881	-	-	-	3,881
IT Professional Services	-	-	208	-		-	208
Attorney General	-	-	13,747	-		-	13,747
Employee Recruitment and Develop	-	-	8	-		-	8
Dues and Subscriptions	-	-	62	-		-	62
Facilities Rental and Taxes	-	-	972	-		-	972
Agency Program Related S and S	-	-	786	-		-	786
Other Services and Supplies	-	-	384	-		-	384
Expendable Prop 250 - 5000	-	-	16	-		-	16
IT Expendable Property	-	-	193	-		-	193
Total Services & Supplies	-	-	\$25,149	-		-	\$25,149
Total Expenditures							
Total Experientures  Total Expenditures	_	_	25,149	_	_	_	25,149
Total Expenditures		_	407.440				\$25,149

\_\_\_\_ Agency Request \_\_\_\_ Governor's Budget \_\_\_\_ Legislatively Adopted 2019-21 Biennium \_\_\_\_ Legislatively Adopted \_\_\_\_ Bege \_\_\_\_ Essential and Policy Package Fiscal Impact Summary - BPR013

Health Related Licensing Boards Pkg: 031 - Standard Inflation

Cross Reference Name: Speech-Language Path. and Audio.
Cross Reference Number: 83300-028-00-00-00000

Description	General Fund	Lottery Funds	Other Funds	Federal Funds	Nonlimited Other Funds	Nonlimited Federal Funds	All Funds
Ending Balance							
Ending Balance	-	-	(25,149)	-	-	-	(25,149)
Total Ending Balance	-	-	(\$25,149)	-	-	-	(\$25,149)

\_\_\_\_ Agency Request 2019-21 Biennium

\_\_ Governor's Budget
Page \_\_\_\_

Health Related Licensing Boards Pkg: 032 - Above Standard Inflation Cross Reference Name: Speech-Language Path. and Audio.
Cross Reference Number: 83300-028-00-00-00000

Description	General Fund	Lottery Funds	Other Funds	Federal Funds	Nonlimited Other Funds	Nonlimited Federal Funds	All Funds
Services & Supplies							
Facilities Rental and Taxes	-	-	563	-	-	-	563
Total Services & Supplies	-		\$563	-	-	-	\$563
Total Expenditures							
Total Expenditures	-	-	563	-	-	-	563
Total Expenditures	-	<b>.</b>	\$563	-	<b>-</b>	-	\$563
Ending Balance							
Ending Balance	-	-	(563)	-	-	-	(563)
Total Ending Balance	-	-	(\$563)	-	-	-	(\$563)

\_\_\_\_ Agency Request 2019-21 Biennium

\_\_\_ Governor's Budget
Page \_\_\_\_

Health Related Licensing Boards

Pkg: 091 - Statewide Adjustment DAS Chgs

Cross Reference Name: Speech-Language Path. and Audio.
Cross Reference Number: 83300-028-00-00-00000

Description	General Fund	Lottery Funds	Other Funds	Federal Funds	Nonlimited Other Funds	Nonlimited Federal Funds	All Funds
Services & Supplies							
State Gov. Service Charges	-	-	(1,750)	-	-	-	(1,750)
Other Services and Supplies	-	-	(3,617)	-	-	<u>-</u>	(3,617)
Total Services & Supplies	-	-	(\$5,367)	-	-	-	(\$5,367)
Total Expenditures							
Total Expenditures	-	-	(5,367)	-	-	<u>-</u>	(5,367)
Total Expenditures	-	-	(\$5,367)	-	-	-	(\$5,367)
Ending Balance							
Ending Balance	-	-	5,367	-	-	-	5,367
Total Ending Balance	-	-	\$5,367	-	-		\$5,367

\_\_\_\_ Agency Request 2019-21 Biennium

\_\_\_ Governor's Budget
Page \_\_\_\_

Health Related Licensing Boards Pkg: 092 - Statewide AG Adjustment Cross Reference Name: Speech-Language Path. and Audio.
Cross Reference Number: 83300-028-00-00-00000

Description	General Fund	Lottery Funds	Other Funds	Federal Funds	Nonlimited Other Funds	Nonlimited Federal Funds	All Funds
Services & Supplies							
Attorney General	-	-	(4,879)	-	-	-	(4,879)
Total Services & Supplies			(\$4,879)	<u>-</u>		-	(\$4,879)
Total Expenditures							
Total Expenditures	-	-	(4,879)	-	-	-	(4,879)
Total Expenditures	-		(\$4,879)	<u>-</u>	-	-	(\$4,879)
Ending Balance							
Ending Balance	-	-	4,879	-	-	-	4,879
Total Ending Balance	-	-	\$4,879	-	-	-	\$4,879

\_\_\_\_ Agency Request 2019-21 Biennium

\_\_\_ Governor's Budget
Page \_\_\_\_

**Health Related Licensing Boards** 

Pkg: 101 - IT Software and Database Support

Cross Reference Name: Speech-Language Path. and Audio.
Cross Reference Number: 83300-028-00-00-00000

Description	General Fund	Lottery Funds	Other Funds	Federal Funds	Nonlimited Other Funds	Nonlimited Federal Funds	All Funds
Services & Supplies							
IT Professional Services	-	-	55,000	-	-	-	55,000
Total Services & Supplies	-		\$55,000	-	-	-	\$55,000
Total Expenditures							
Total Expenditures	-	-	55,000	-	-	-	55,000
Total Expenditures	<u>-</u>		\$55,000	-	-	_	\$55,000
Ending Balance							
Ending Balance	-	-	(55,000)	-	-	-	(55,000)
Total Ending Balance	-		(\$55,000)	-	-	-	(\$55,000)

\_\_\_\_ Agency Request 2019-21 Biennium

\_\_\_ Governor's Budget

Page \_\_\_\_\_

**Health Related Licensing Boards** 

Pkg: 111 - Increase Investigator 2 to Full-time

Cross Reference Name: Speech-Language Path. and Audio.
Cross Reference Number: 83300-028-00-00-00000

Description	General Fund	Lottery Funds	Other Funds	Federal Funds	Nonlimited Other Funds	Nonlimited Federal Funds	All Funds
Personal Services			-		1		
Class/Unclass Sal. and Per Diem	-	-	42,756	-	-		42,756
Empl. Rel. Bd. Assessments	-	-		-		-	-
Public Employees' Retire Cont	-	-	7,255	-		-	7,255
Social Security Taxes	-	-	3,271	-		-	3,271
Worker's Comp. Assess. (WCD)	-	-		-		-	-
Flexible Benefits	-	-	-	-	-		-
Total Personal Services	-	-	\$53,282			-	\$53,282
Total Expenditures							
Total Expenditures	-	-	53,282	-		<u>-</u>	53,282
Total Expenditures	-	-	\$53,282	-		-	\$53,282
Ending Balance							
Ending Balance	-	-	(53,282)	-	. <u>-</u>	. <u>-</u>	(53,282)
Total Ending Balance	-		(\$53,282)			<u>-</u>	(\$53,282)
Total Positions							
Total Positions							-
Total Positions	-	-		-			-
Total FTE							
Total FTE							0.50
Total FTE	-		<u> </u>		<u>-</u>	<u> </u>	0.50
Agency Request		Governor's Budget				I	_egislatively Adopted
2019-21 Biennium		Page			Essential and Policy Package Fiscal Impact Summary - BPR013		

**Health Related Licensing Boards** 

Pkg: 121 - Option Package Re-class PEM-C to PEM-D

Cross Reference Name: Speech-Language Path. and Audio.
Cross Reference Number: 83300-028-00-00-00000

Description	General Fund	Lottery Funds	Other Funds	Federal Funds	Nonlimited Other Funds	Nonlimited Federal Funds	All Funds
Personal Services							
Class/Unclass Sal. and Per Diem	-	-	-	-	-	-	-
Public Employees' Retire Cont	-	-	-	-	-	-	-
Social Security Taxes	-	-	-	-	-	<del>-</del>	-
Worker's Comp. Assess. (WCD)	-	-	-	-	-	<del>-</del>	-
Flexible Benefits	-	-	-	-	-	-	-
Total Personal Services	<u>-</u>		<u>-</u>		<u>-</u>	-	
Total Expenditures							
Total Expenditures	-	-	-	-	-	<del>-</del>	-
Total Expenditures	-	-	-	-		-	
Ending Balance							
Ending Balance	-	-	-	-	-	-	-
Total Ending Balance	-	-	-	-	-	-	
Total Positions							
Total Positions							-
Total Positions	-	-		-			
Total FTE							
Total FTE							-
Total FTE	-	-	-	-	-	-	
Agency Request	ncy Request Governor			or's Budget Legislatively Ad			
2019-21 Biennium			Page		Essential and Police	y Package Fiscal Impa	ct Summary - BPR013

01/17/19 REPORT NO.: PPDPFISCAL DEPT. OF ADMIN. SVCS. -- PPDB PICS SYSTEM

REPORT: PACKAGE FISCAL IMPACT REPORT 2019-21 PROD FILE

PAGE

AGENCY:83300 HEALTH RELATED LICENSING BRDS

SUMMARY XREF:028-00-00 Speech-Language Path. and Audi

PACKAGE: 111 - Increase Investigator 2 to Ful

POSITION			POS					GF	OF	FF	LF	AF
NUMBER	CLASS COMP	CLASS NAME	CNT	FTE	MOS	STEP	RATE	SAL/OPE	SAL/OPE	SAL/OPE	SAL/OPE	SAL/OPE
0000235 t	JA C5232 AP INVESTIO	GATOR 2	1-	.50-	12.00-	02	3,563.00		42,756-			42,756-
							,		45,830-			45,830-
0000235 t	JA C5232 AP INVESTIC	GATOR 2	1	1.00	24.00	02	3,563.00		85,512			85,512
							,		56,356			56,356
	TOTAL PICS	S SALARY							42,756			42,756
	TOTAL PICS	S OPE							10,526			10,526
	TOTAL PICS PERSONAL	SERVICES =		.50	12.00				53,282			53,282

# **Special Reports**

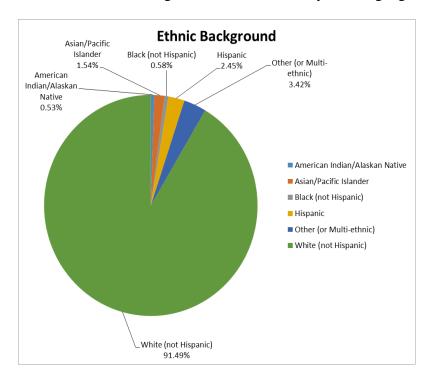
## **Annual Performance Progress Report**

KPM report attached

### **Affirmative Action Report - attached**

Racial, Ethnic, and Linguistic Characteristics of Licensees

BSPA has tracked ethnicity and multilingualism of our applicants since 2002, although some applicants decline to provide the information. July 2014 data show the following breakdown of ethnicity and language fluency for active licensees who are audiologists, speech pathologists, or SLPAs:



A total of 291 licensees (up from 169 in 2012 and 233 in 2014) report being bilingual, in the languages listed below.

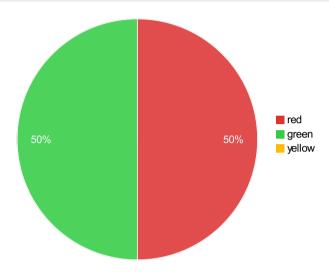
Arabic	3	Hmong	2
Armenian	1	Icelandic	1
ASL	24	Illongo	1
Bulgarian	1	Italian	5
Chinese	4	Japanese	6
Chinuk Wawa	1	Korean	2
Creole	1	Norwegian	4
Dutch	4	Korean	2
Filpino	1	Polish	2
French	29	Portuguese	2
German	14	Russian	10
Greek	2	Spanish	158
Hebrew	3	Tagalog	2
Hindi	9	Vietnamese	2

# Speech-Language Pathology and Audiology

Annual Performance Progress Report Reporting Year 2018

Published: 7/27/2018 2:07:36 PM

KPM#	Approved Key Performance Measures (KPMs)
1	Percentage of School District Compliance with SLPA supervision requirements outlined in OAR 335-095-0050
2	Compliant Professional Development Reported - Percentage of licensees audited during the renewal cycle, which occurs every even-numbered year, who are in compliance with continuing professional development requirements.
3	Oustomer Service - Percentage of customers rating their satisfaction with the agency's customer service as "good" or "excellent": overall, timeliness, accuracy, helpfulness, expertise, availability of information.
4	Best Practices - Percent of total best practices met by the Board.

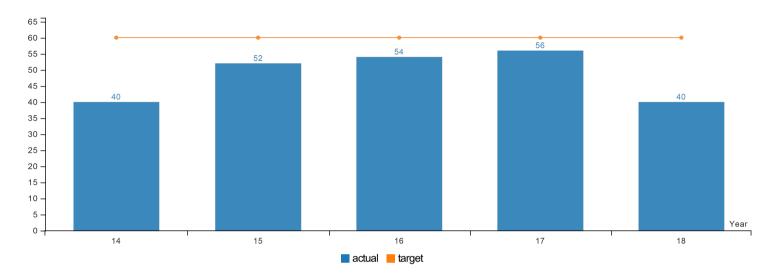


Performance Summary	Green	Yellow	Red	
	= Target to -5%	= Target -5% to -15%	= Target > -15%	
Summary Stats:	50%	0%	50%	

KPM #1 Percentage of School District Compliance with SLPA supervision requirements outlined in OAR 335-095-0050. -

Data Collection Period: Jan 01 - Jan 01

<sup>\*</sup> Upward Trend = positive result



Report Year	2014 2015		2016	2017	2018			
Percentage of School District compliance with SLPA supervision requirements								
Actual	40%	52%	54%	56%	40%			
Target	60%	60%	60%	60%	60%			

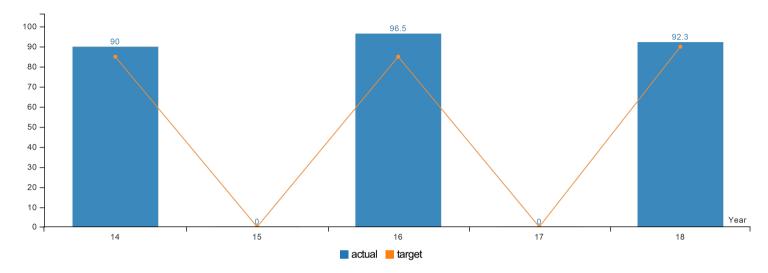
How Are We Doing

Factors Affecting Results

KPM #2 Compliant Professional Development Reported - Percentage of licensees audited during the renewal cycle, which occurs every even-numbered year, who are in compliance with continuing professional development requirements.

Data Collection Period: Jan 01 - Jan 01

<sup>\*</sup> Upward Trend = positive result



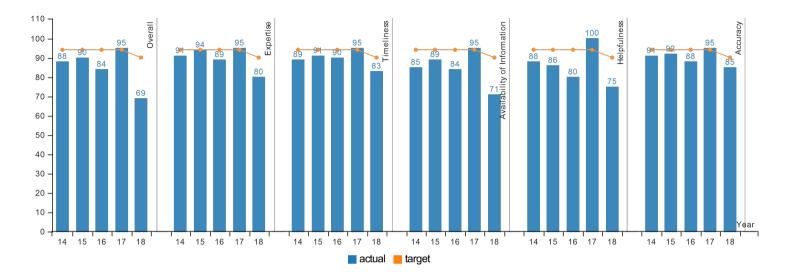
Report Year	2014	2015	2016	2017	2018			
Percentage of audited licensees in compliance with PD requirements								
Actual	90%	No Data	96.50%	No Data	92.30%			
Target	85%	0%	85%	0%	90%			

How Are We Doing

**Factors Affecting Results** 

KPM #3 Customer Service - Percentage of customers rating their satisfaction with the agency's customer service as "good" or "excellent": overall, timeliness, accuracy, helpfulness, expertise, availability of information.

Data Collection Period: Jul 01 - Jun 30

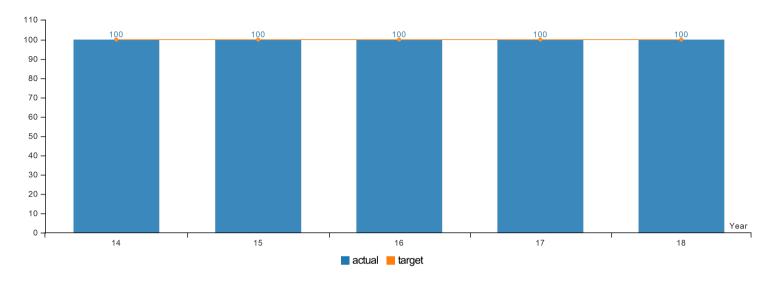


Report Year	2014	2015	2016	2017	2018
Overall					
Actual	88%	90%	84%	95%	69%
Target	94%	94%	94%	94%	90%
Expertise					
Actual	91%	94%	89%	95%	80%
Target	94%	94%	94%	94%	90%
Timeliness					
Actual	89%	91%	90%	95%	83%
Target	94%	94%	94%	94%	90%
Availability of Information					
Actual	85%	89%	84%	95%	71%
Target	94%	94%	94%	94%	90%
Helpfulness					
Actual	88%	86%	80%	100%	75%
Target	94%	94%	94%	94%	90%
Accuracy					
Actual	91%	92%	88%	95%	85%
Target	94%	94%	94%	94%	90%

**Factors Affecting Results** 

KPM #4	Best Practices - Percent of total best practices met by the Board.
	Data Collection Period: Jan 01 - Jan 01

<sup>\*</sup> Upward Trend = positive result



Report Year	2014	2015	2016	2017	2018			
BSPA Board Best Practices Performance								
Actual	100%	100%	100%	100%	100%			
Target	100%	100%	100%	100%	100%			

### How Are We Doing

### Factors Affecting Results



Board of Examiners For Speech-Language Pathology & Audiology 800 NE Oregon, Suite 407 Portland, OR 97232-2162

Phone: 971-673-0220 FAX: 971-673-0226

# Affirmative Action Statement Board of Examiners for Speech-Language Pathology and Audiology

### **Affirmative Action Policy Statement:**

It is the policy of BSPA that no person shall be discriminated against because of race, religion, national origin, gender, age, marital status, sexual preference or identity or disability.

### Affirmative Action 2017-19 Objectives and progress:

For 2017-19 the Board has worked to ensure diversity of its staff, contractors and Board. The Board has two full time staff persons and is led by a female Executive Director supported by a white male assistant who recently earned his Master's degree in Public Administration and is expected to move on to a management position in state government in the near future. The Executive Director is committed to following all affirmative action guidelines if and when that vacancy occurs. This current assistant is thoroughly committed to diversity and the Executive Director has encouraged and provided him the time to serve as a member of the Oregon Cultural Competency Committee. He has attended several meetings of this group which is implementing the new law encouraging health professionals take courses on the subject. For most of this biennium, the Board has been made up of seven women, one of whom is Asian American, and two whom are retired senior citizens. Two months ago a vacancy allowed the Board to add a young white male audiologist who also was born with a hearing loss and has worn hearing aids since he was a small child. The Board works with a contract investigator who is an African American and owns his own business. The Board's legal counsel from the Attorney General's office is African American. Although BSPA is a small organization, it has demonstrated a commitment to creating a diverse staff and Board, and works to ensure that day to day interactions with licensees and the general public are free of discrimination of all types.

### **Affirmative Action 2019-21 Objectives:**

The Board will continue to work to ensure diversity of its staff, Board and contractors during the 2019-21 Biennium. Speech-Language Pathologists and Audiologists work with a wide range of individuals in education and healthcare, so the Board's objective is to look more like the communities served by the professions. As such we hope to add at least one person to the Board who is fluent in Spanish as well as underserved communities in Portland and rural areas of the state. We look forward to working with the Governor's staff on increasing the Board member applicant pool through outreach and recruitment.

**Human Resources Agency Support:** The agency does its own HR work in cooperation with DAS.

Governor's Policy Advisor to BSPA: Jeremy Vandehey Affirmative Action Representative for BSPA:

Erin K. Haag, Executive Director, 800 NE Oregon St. Suite 407, Portland, OR 97232 971-673-0087 (direct). Email: <a href="mailto:Erin.Haag@state.or.us">Erin.Haag@state.or.us</a>

# Summary Cross Reference Listing and Packages 2019-21 Biennium

Agency Number: 83300 BAM Analyst: McGehee, Breanna Budget Coordinator: Haag, Erin

Cross Reference	Cross Reference Description	Package	Priority	Package Description	Package Group
Number		Number			
017-00-00-00000	Mortuary and Cemetery Board	010	0	Non-PICS Psnl Svc / Vacancy Factor	Essential Packages
017-00-00-00000	Mortuary and Cemetery Board	021	0	Phase - In	Essential Packages
017-00-00-00000	Mortuary and Cemetery Board	022	0	Phase-out Pgm & One-time Costs	Essential Packages
017-00-00-00000	Mortuary and Cemetery Board	031	0	Standard Inflation	Essential Packages
017-00-00-00000	Mortuary and Cemetery Board	032	0	Above Standard Inflation	Essential Packages
017-00-00-00000	Mortuary and Cemetery Board	033	0	Exceptional Inflation	Essential Packages
017-00-00-00000	Mortuary and Cemetery Board	040	0	Mandated Caseload	Essential Packages
017-00-00-00000	Mortuary and Cemetery Board	081	0	September 2018 Emergency Board	Policy Packages
017-00-00-00000	Mortuary and Cemetery Board	090	0	Analyst Adjustments	Policy Packages
017-00-00-00000	Mortuary and Cemetery Board	091	0	Statewide Adjustment DAS Chgs	Policy Packages
017-00-00-00000	Mortuary and Cemetery Board	092	0	Statewide AG Adjustment	Policy Packages
017-00-00-00000	Mortuary and Cemetery Board	101	1	IT Software and Database Support	Policy Packages
017-00-00-00000	Mortuary and Cemetery Board	114	2	Option Package Re-class AS1 to AS2	Policy Packages
017-00-00-00000	Mortuary and Cemetery Board	115	3	Option Package Re-class ESS2 to AS2	Policy Packages
017-00-00-00000	Mortuary and Cemetery Board	121	3	Option Package Re-class PEM-C to PEM-D	Policy Packages
018-00-00-00000	Naturopathic Medicine	010	0	Non-PICS Psnl Svc / Vacancy Factor	Essential Packages
018-00-00-00000	Naturopathic Medicine	021	0	Phase - In	Essential Packages
018-00-00-00000	Naturopathic Medicine	022	0	Phase-out Pgm & One-time Costs	Essential Packages
018-00-00-00000	Naturopathic Medicine	031	0	Standard Inflation	Essential Packages
018-00-00-00000	Naturopathic Medicine	032	0	Above Standard Inflation	Essential Packages
018-00-00-00000	Naturopathic Medicine	033	0	Exceptional Inflation	Essential Packages
018-00-00-00000	Naturopathic Medicine	040	0	Mandated Caseload	Essential Packages

01/17/19 12:08 PM Page 1 of 4

Summary Cross Reference Listing and Packages

BSU-003A

# Summary Cross Reference Listing and Packages 2019-21 Biennium

Agency Number: 83300 BAM Analyst: McGehee, Breanna Budget Coordinator: Haag, Erin

Cross Reference	Cross Reference Description	Package	Priority	Package Description	Package Group
Number		Number			
018-00-00-00000	Naturopathic Medicine	081	0	September 2018 Emergency Board	Policy Packages
018-00-00-00000	Naturopathic Medicine	090	0	Analyst Adjustments	Policy Packages
018-00-00-00000	Naturopathic Medicine	091	0	Statewide Adjustment DAS Chgs	Policy Packages
018-00-00-00000	Naturopathic Medicine	092	0	Statewide AG Adjustment	Policy Packages
018-00-00-00000	Naturopathic Medicine	101	1	IT Software and Database Support	Policy Packages
018-00-00-00000	Naturopathic Medicine	121	3	Option Package Re-class PEM-C to PEM-D	Policy Packages
020-00-00-00000	Occupational Therapy Licensing	010	0	Non-PICS Psnl Svc / Vacancy Factor	Essential Packages
020-00-00-00000	Occupational Therapy Licensing	021	0	Phase - In	Essential Packages
020-00-00-00000	Occupational Therapy Licensing	022	0	Phase-out Pgm & One-time Costs	Essential Packages
020-00-00-00000	Occupational Therapy Licensing	031	0	Standard Inflation	Essential Packages
020-00-00-00000	Occupational Therapy Licensing	032	0	Above Standard Inflation	Essential Packages
020-00-00-00000	Occupational Therapy Licensing	033	0	Exceptional Inflation	Essential Packages
020-00-00-00000	Occupational Therapy Licensing	040	0	Mandated Caseload	Essential Packages
020-00-00-00000	Occupational Therapy Licensing	081	0	September 2018 Emergency Board	Policy Packages
020-00-00-00000	Occupational Therapy Licensing	090	0	Analyst Adjustments	Policy Packages
020-00-00-00000	Occupational Therapy Licensing	091	0	Statewide Adjustment DAS Chgs	Policy Packages
020-00-00-00000	Occupational Therapy Licensing	092	0	Statewide AG Adjustment	Policy Packages
020-00-00-00000	Occupational Therapy Licensing	101	1	IT Software and Database Support	Policy Packages
020-00-00-00000	Occupational Therapy Licensing	107	2	Increase in Administrative Staff	Policy Packages
020-00-00-00000	Occupational Therapy Licensing	109	4	Fee Increases	Policy Packages
020-00-00-00000	Occupational Therapy Licensing	121	3	Option Package Re-class PEM-C to PEM-D	Policy Packages
026-00-00-00000	Medical Imaging	010	0	Non-PICS Psnl Svc / Vacancy Factor	Essential Packages

01/17/19 12:08 PM Page 2 of 4

Summary Cross Reference Listing and Packages

BSU-003A

# Summary Cross Reference Listing and Packages 2019-21 Biennium

Agency Number: 83300 BAM Analyst: McGehee, Breanna Budget Coordinator: Haag, Erin

Cross Reference Number	Cross Reference Description	Package Number	Priority	Package Description	Package Group
026-00-00-00000	Medical Imaging	021	0	Phase - In	Essential Packages
026-00-00-00000	Medical Imaging	022	0	Phase-out Pgm & One-time Costs	Essential Packages
026-00-00-00000	Medical Imaging	031	0	Standard Inflation	Essential Packages
026-00-00-00000	Medical Imaging	032	0	Above Standard Inflation	Essential Packages
026-00-00-00000	Medical Imaging	033	0	Exceptional Inflation	Essential Packages
026-00-00-00000	Medical Imaging	040	. 0	Mandated Caseload	Essential Packages
026-00-00-00000	Medical Imaging	081	0	September 2018 Emergency Board	Policy Packages
026-00-00-00000	Medical Imaging	090	0	Analyst Adjustments	Policy Packages
026-00-00-00000	Medical Imaging	091	0	Statewide Adjustment DAS Chgs	Policy Packages
026-00-00-00000	Medical Imaging	092	0	Statewide AG Adjustment	Policy Packages
026-00-00-00000	Medical Imaging	101	1	IT Software and Database Support	Policy Packages
026-00-00-00000	Medical Imaging	102	2	Option Package Re-class AS1 to CS1	Policy Packages
026-00-00-00000	Medical Imaging	103	3	Option Package Re-class OS2 to AS1	Policy Packages
026-00-00-00000	Medical Imaging	105	5	Flat Rate Costs for Legal Services	Policy Packages
026-00-00-00000	Medical Imaging	121	3	Option Package Re-class PEM-C to PEM-D	Policy Packages
028-00-00-00000	Speech-Language Path. and Audio.	010	0	Non-PICS Psnl Svc / Vacancy Factor	Essential Packages
028-00-00-00000	Speech-Language Path. and Audio.	021	0	Phase - In	Essential Packages
028-00-00-00000	Speech-Language Path. and Audio.	022	0	Phase-out Pgm & One-time Costs	Essential Packages
028-00-00-00000	Speech-Language Path. and Audio.	031	0	Standard Inflation	Essential Packages
028-00-00-00000	Speech-Language Path. and Audio.	032	0	Above Standard Inflation	Essential Packages
028-00-00-00000	Speech-Language Path. and Audio.	033	0	Exceptional Inflation	Essential Packages
028-00-00-00000	Speech-Language Path. and Audio.	040	0	Mandated Caseload	Essential Packages

01/17/19 12:08 PM Page 3 of 4

Summary Cross Reference Listing and Packages

BSU-003A

# Summary Cross Reference Listing and Packages 2019-21 Biennium

Agency Number: 83300 BAM Analyst: McGehee, Breanna Budget Coordinator: Haag, Erin

Cross Reference	Cross Reference Description	Package	Priority	Package Description	Package Group
Number	-	Number			
028-00-00-00000	Speech-Language Path. and Audio.	081	0	September 2018 Emergency Board	Policy Packages
028-00-00-00000	Speech-Language Path. and Audio.	090	0	Analyst Adjustments	Policy Packages
028-00-00-00000	Speech-Language Path. and Audio.	091	0	Statewide Adjustment DAS Chgs	Policy Packages
028-00-00-00000	Speech-Language Path. and Audio.	092	0	Statewide AG Adjustment	Policy Packages
028-00-00-00000	Speech-Language Path. and Audio.	101	1	IT Software and Database Support	Policy Packages
028-00-00-00000	Speech-Language Path. and Audio.	111	2	Increase Investigator 2 to Full-time	Policy Packages
028-00-00-00000	Speech-Language Path. and Audio.	121	3	Option Package Re-class PEM-C to PEM-D	Policy Packages
029-00-00-00000	Veterinary Medical Examiners	010	0	Non-PICS Psnl Svc / Vacancy Factor	Essential Packages
029-00-00-00000	Veterinary Medical Examiners	021	0	Phase - In	Essential Packages
029-00-00-00000	Veterinary Medical Examiners	022	0	Phase-out Pgm & One-time Costs	Essential Packages
029-00-00-00000	Veterinary Medical Examiners	031	0	Standard Inflation	Essential Packages
029-00-00-00000	Veterinary Medical Examiners	032	0	Above Standard Inflation	Essential Packages
029-00-00-00000	Veterinary Medical Examiners	033	0	Exceptional Inflation	Essential Packages
029-00-00-00000	Veterinary Medical Examiners	040	0	Mandated Caseload	Essential Packages
029-00-00-00000	Veterinary Medical Examiners	081	0	September 2018 Emergency Board	Policy Packages
029-00-00-00000	Veterinary Medical Examiners	090	0	Analyst Adjustments	Policy Packages
029-00-00-00000	Veterinary Medical Examiners	091	0	Statewide Adjustment DAS Chgs	Policy Packages
029-00-00-00000	Veterinary Medical Examiners	092	0	Statewide AG Adjustment	Policy Packages
029-00-00-00000	Veterinary Medical Examiners	101	1	IT Software and Database Support	Policy Packages
029-00-00-00000	Veterinary Medical Examiners	120	2	Option Package Re-class OS2 to AS2	Policy Packages
029-00-00-00000	Veterinary Medical Examiners	121	3	Option Package Re-class PEM-C to PEM-D	Policy Packages

01/17/19 12:08 PM Page 4 of 4

Summary Cross Reference Listing and Packages BSU-003A

Policy Package List by Priority 2019-21 Biennium

01/17/19

12:08 PM

Agency Number: 83300 BAM Analyst: McGehee, Breanna

Policy Package List by Priority

BSU-004A

**Budget Coordinator: Haag, Erin** 

Priority	Policy Pkg Number	Policy Pkg Description	Summary Cross Reference Number	Cross Reference Description
0	081	September 2018 Emergency Board	017-00-00-0000	Mortuary and Cemetery Board
			018-00-00-00000	Naturopathic Medicine
			020-00-00-00000	Occupational Therapy Licensing
			026-00-00-00000	Medical Imaging
			028-00-00-00000	Speech-Language Path. and Audio.
			029-00-00-00000	Veterinary Medical Examiners
	090	Analyst Adjustments	017-00-00-00000	Mortuary and Cemetery Board
			018-00-00-00000	Naturopathic Medicine
			020-00-00-00000	Occupational Therapy Licensing
			026-00-00-00000	Medical Imaging
	•		028-00-00-00000	Speech-Language Path. and Audio.
			029-00-00-00000	Veterinary Medical Examiners
	091	Statewide Adjustment DAS Chgs	017-00-00-00000	Mortuary and Cemetery Board
			018-00-00-00000	Naturopathic Medicine
			020-00-00-00000	Occupational Therapy Licensing
			026-00-00-00000	Medical Imaging
			028-00-00-00000	Speech-Language Path. and Audio.
			029-00-00-00000	Veterinary Medical Examiners
	092	Statewide AG Adjustment	017-00-00-00000	Mortuary and Cemetery Board
-			018-00-00-00000	Naturopathic Medicine
			020-00-00-00000	Occupational Therapy Licensing
			026-00-00-00000	Medical Imaging
			028-00-00-00000	Speech-Language Path. and Audio.

2019-21 Governor's Balanced Budget

Page 1 of 2

Policy Package List by Priority 2019-21 Biennium

Agency Number: 83300 BAM Analyst: McGehee, Breanna Budget Coordinator: Haag, Erin

Priority	Policy Pkg Number	Policy Pkg Description	Summary Cross Reference Number	Cross Reference Description
0	092	Statewide AG Adjustment	029-00-00-00000	Veterinary Medical Examiners
1	101	IT Software and Database Support	017-00-00-00000	Mortuary and Cemetery Board
			018-00-00-00000	Naturopathic Medicine
			020-00-00-00000	Occupational Therapy Licensing
			026-00-00-00000	Medical Imaging
			028-00-00-00000	Speech-Language Path. and Audio.
			029-00-00-00000	Veterinary Medical Examiners
2	102	Option Package Re-class AS1 to CS1	026-00-00-00000	Medical Imaging
	107	Increase in Administrative Staff	020-00-00-00000	Occupational Therapy Licensing
	111	Increase Investigator 2 to Full-time	028-00-00-00000	Speech-Language Path. and Audio.
	114	Option Package Re-class AS1 to AS2	017-00-00-00000	Mortuary and Cemetery Board
	120	Option Package Re-class OS2 to AS2	029-00-00-00000	Veterinary Medical Examiners
3	103	Option Package Re-class OS2 to AS1	026-00-00-00000	Medical Imaging
	115	Option Package Re-class ESS2 to AS2	017-00-00-00000	Mortuary and Cemetery Board
	121	Option Package Re-class PEM-C to PEM-D	017-00-00-00000	Mortuary and Cemetery Board
			018-00-00-00000	Naturopathic Medicine
			020-00-00-00000	Occupational Therapy Licensing
			026-00-00-00000	Medical Imaging
		•	028-00-00-00000	Speech-Language Path. and Audio.
			029-00-00-00000	Veterinary Medical Examiners
4	109	Fee Increases	020-00-00-00000	Occupational Therapy Licensing
5	105	Flat Rate Costs for Legal Services	026-00-00-00000	Medical Imaging

01/17/19 12:08 PM Page 2 of 2

Policy Package List by Priority BSU-004A

Budget Support - Detail Revenues and Expenditures 2019-21 Biennium

Speech-Language Path. and Audio.

Agency Number: 83300

Cross Reference Number: 83300-028-00-00-00000

Description	2015-17 Actuals	2017-19 Leg Adopted Budget	2017-19 Leg Approved Budget	2019-21 Agency Request Budget	2019-21 Governor's Budget	2019-21 Leg. Adopted Audit
BEGINNING BALANCE						
0025 Beginning Balance				4		
3400 Other Funds Ltd	384,165	392,392	392,392	649,697	649,697	
REVENUE CATEGORIES						
LICENSES AND FEES						
0205 Business Lic and Fees						
3400 Other Funds Ltd	644,115	522,475	522,475	675,000	675,000	
FINES, RENTS AND ROYALTIES						
0505 Fines and Forfeitures						
3400 Other Funds Ltd	7,400	1,288	1,288	-	-	
INTEREST EARNINGS			·			
0605 Interest Income						
3400 Other Funds Ltd	10,047	4,053	4,053	14,263	14,263	
OTHER						
0975 Other Revenues						
3400 Other Funds Ltd	81	-	-	-	-	
REVENUE CATEGORIES					-	
3400 Other Funds Ltd	661,643	527,816	527,816	689,263	689,263	
TOTAL REVENUE CATEGORIES	\$661,643	\$527,816	\$527,816	\$689,263	\$689,263	
TRANSFERS OUT						
2010 Transfer Out - Intrafund						
3400 Other Funds Ltd	-	(28,452)	(28,452)	(28,452)	(28,452)	
2443 Tsfr To Oregon Health Authority						
01/17/19 12:09 PM		Page 31 of 40		BDV103A - Budg	get Support - Detail Re	venues & Expenditure BDV103

Cross Reference Number: 83300-028-00-00-00000

Agency Number: 83300

Budget Support - Detail Revenues and Expenditures 2019-21 Biennium

Speech-Language Path. and Audio.

Description	2015-17 Actuals	2017-19 Leg Adopted Budget	2017-19 Leg Approved Budget	2019-21 Agency Request Budget	2019-21 Governor's Budget	2019-21 Leg. Adopted Audit
3400 Other Funds Ltd	_	(10,400)	(10,400)	(10,400)	(10,400)	
TRANSFERS OUT						
3400 Other Funds Ltd	_	(38,852)	(38,852)	(38,852)	(38,852)	
TOTAL TRANSFERS OUT	_	(\$38,852)	(\$38,852)	(\$38,852)	(\$38,852)	
AVAILABLE REVENUES						
3400 Other Funds Ltd	1,045,808	881,356	881,356	1,300,108	1,300,108	
TOTAL AVAILABLE REVENUES	\$1,045,808	\$881,356	\$881,356	\$1,300,108	\$1,300,108	
EXPENDITURES						
PERSONAL SERVICES						
SALARIES & WAGES						
3110 Class/Unclass Sal. and Per Diem						
3400 Other Funds Ltd	250,823	265,644	298,497	411,924	383,076	
3170 Overtime Payments	•					
3400 Other Funds Ltd	729	-		-	-	
SALARIES & WAGES						
3400 Other Funds Ltd	251,552	265,644	298,497	411,924	383,076	
TOTAL SALARIES & WAGES	\$251,552	\$265,644	\$298,497	\$411,924	\$383,076	
OTHER PAYROLL EXPENSES	1.11/7.17					
3210 Empl. Rel. Bd. Assessments						
3400 Other Funds Ltd	-	57	114	122	122	
3220 Public Employees' Retire Cont						
3400 Other Funds Ltd	32,893	50,471	56,132	69,690	64,794	
3221 Pension Obligation Bond						
01/17/19 12:09 PM		Page 32 of 40		BDV103A - Budç	get Support - Detail Re	venues & Expenditur BDV10

3400 Other Funds Ltd
3230 Social Security Taxes
3400 Other Funds Ltd
3250 Worker's Comp. Assess. (WCD)
3400 Other Funds Ltd

3400 Other Funds Ltd

3400 Other Funds Ltd
OTHER PAYROLL EXPENSES
3400 Other Funds Ltd
TOTAL OTHER PAYROLL EXPENSES

3400 Other Funds Ltd

3400 Other Funds Ltd

3400 Other Funds Ltd

3400 Other Funds Ltd

**TOTAL PERSONAL SERVICES** 

4125 Out of State Travel

4150 Employee Training

4175 Office Expenses

3260 Mass Transit Tax

3270 Flexible Benefits

PERSONAL SERVICES

SERVICES & SUPPLIES
4100 Instate Travel

Budget Support - Detail Revenues and Expenditures 2019-21 Biennium

Description

Speech-Language Path. and Audio.

Agency Number: 83300

ıres		Cross Reference Number: 83300-028-00-000						
2015-17 Actuals	2017-19 Leg Adopted Budget	2017-19 Leg Approved Budget	2019-21 Agency Request Budget	2019-21 Governor's Budget	2019-21 Leg. Adopted Audit			
15,059	17,714	15,092	19,180	19,180				
19,151	20,323	22,215	31,514	29,307				
127	138	207	174	174				
1,524	1,831	1,831	2,042	2,042				
69,577	66,672	80,256	105,552	105,552				
138,331	157,206	175,847	228,274	221,171				
\$138,331	\$157,206	\$175,847	\$228,274	\$221,171				
389,883	422,850	474,344	640,198	604,247				
\$389,883	\$422,850	\$474,344	\$640,198	\$604,247				
7,936	10,672	10,672	11,078	11,078				
8,322	3,937	3,937	4,087	4,087				
2,011	3,500	3,500	3,633	3,633				
				,				

01/17/19 Page 33 of 40 12:09 PM BDV103A - Budget Support - Detail Revenues & Expenditures
BDV103A

2019-21 Governor's Balanced Budget

Cross Reference Number: 83300-028-00-00-00000

Agency Number: 83300

Budget Support - Detail Revenues and Expenditures 2019-21 Biennium

Speech-Language Path. and Audio.

Description	2015-17 Actuals	2017-19 Leg Adopted Budget	2017-19 Leg Approved Budget	2019-21 Agency Request Budget	2019-21 Governor's Budget	2019-21 Leg. Adopted Audit
3400 Other Funds Ltd	10,895	7,903	7,903	8,203	8,203	
4200 Telecommunications						
3400 Other Funds Ltd	2,680	4,275	4,275	4,437	4,437	
4225 State Gov. Service Charges						
3400 Other Funds Ltd	13,955	19,085	19,085	22,712	20,962	
4250 Data Processing						
3400 Other Funds Ltd	50	1,014	1,014	1,053	1,053	
4275 Publicity and Publications						
3400 Other Funds Ltd	473	1,968	1,968	2,043	2,043	
4300 Professional Services						
3400 Other Funds Ltd	23,156	32,415	92,415	96,296	96,296	
4315 IT Professional Services						
3400 Other Funds Ltd	6,897	4,942	4,942	60,150	60,150	
4325 Attorney General						
3400 Other Funds Ltd	44,529	43,256	68,256	82,003	77,124	
4375 Employee Recruitment and Develop						
3400 Other Funds Ltd	-	207	207	215	215	
4400 Dues and Subscriptions						
3400 Other Funds Ltd	1,179	1,641	1,641	1,703	1,703	
4425 Facilities Rental and Taxes						
3400 Other Funds Ltd	18,827	25,573	25,573	27,108	27,108	
4575 Agency Program Related S and S						
3400 Other Funds Ltd	30,162	20,677	20,677	21,463	21,463	

01/17/19 12:09 PM Page 34 of 40

BDV103A - Budget Support - Detail Revenues & Expenditures
BDV103A

Budget Support - Detail Revenues and Expenditures 2019-21 Biennium

Speech-Language Path. and Audio.

Description	2015-17 Actuals	2017-19 Leg Adopted Budget	2017-19 Leg Approved Budget	2019-21 Agency Request Budget	2019-21 Governor's Budget	2019-21 Leg. Adopted Audit
4650 Other Services and Supplies						
3400 Other Funds Ltd	13,982	6,524	10,095	10,479	6,862	
4700 Expendable Prop 250 - 5000						
3400 Other Funds Ltd	<b></b>	415	415	431	431	
4715 IT Expendable Property						
3400 Other Funds Ltd	4,812	5,091	5,091	5,284	5,284	
SERVICES & SUPPLIES						
3400 Other Funds Ltd	189,866	193,095	281,666	362,378	352,132	
TOTAL SERVICES & SUPPLIES	\$189,866	\$193,095	\$281,666	\$362,378	\$352,132	
EXPENDITURES						
3400 Other Funds Ltd	579,749	615,945	756,010	1,002,576	956,379	
TOTAL EXPENDITURES	\$579,749	\$615,945	\$756,010	\$1,002,576	\$956,379	
ENDING BALANCE					***************************************	
3400 Other Funds Ltd	466,059	265,411	125,346	.297,532	343,729	
TOTAL ENDING BALANCE	\$466,059	\$265,411	\$125,346	\$297,532	\$343,729	
AUTHORIZED POSITIONS						
8150 Class/Unclass Positions	3	2	2	3	3	
TOTAL AUTHORIZED POSITIONS	3	2	2	3	3	
AUTHORIZED FTE		133410000000000000000000000000000000000			1,	
8250 Class/Unclass FTE Positions	2.50	2.00	2.00	3.00	3.00	
TOTAL AUTHORIZED FTE	2.50	2.00	2.00	3.00	3.00	

01/17/19

Page 35 of 40

BDV103A - Budget Support - Detail Revenues & Expenditures

Version / Column Comparison Report - Detail 2019-21 Biennium Speech-Language Path. and Audio. Cross Reference Number:83300-028-00-00-00000

Agency Number: 83300

Description	Agency Request Budget (V-01) 2019-21 Base Budget	Budget (V-01) (Y-01) 2019-21 Base Budget 2019-21 Base Budget		% Change from Column 1 to Column 2
	Column 1	Column 2		
BEGINNING BALANCE				
0025 Beginning Balance				
3400 Other Funds Ltd	649,697	649,697	0	-
REVENUE CATEGORIES				
LICENSES AND FEES				
0205 Business Lic and Fees			•	
3400 Other Funds Ltd	675,000	675,000	0	· -
INTEREST EARNINGS				
0605 Interest Income				
3400 Other Funds Ltd	14,263	14,263	0	-
TOTAL REVENUES				
3400 Other Funds Ltd	689,263	689,263	. 0	-
TRANSFERS OUT				
2010 Transfer Out - Intrafund				
3400 Other Funds Ltd	(28,452)	(28,452)	0	-
2443 Tsfr To Oregon Health Authority				
3400 Other Funds Ltd	(10,400)	(10,400)	. 0	-
TOTAL TRANSFERS OUT				
3400 Other Funds Ltd	(38,852)	(38,852)	0	-
AVAILABLE REVENUES				
3400 Other Funds Ltd	1,300,108	1,300,108	0	-
EXPENDITURES				
PERSONAL SERVICES				
SALARIES & WAGES				
01/17/19	Page 21 of 2	28	ANA100A - Version / Col	umn Comparison Report - Detail
12:09 PM				ANA100A

ANA100A

12:09 PM

Version / Column Comparison Report - Detail 2019-21 Biennium Speech-Language Path. and Audio.

Cross Reference Number:83300-028-00-00-00000

Description	Agency Request Budget (V-01) 2019-21 Base Budget	Governor's Budget (Y-01) 2019-21 Base Budget	Column 2 minus Column 1	% Change from Column 1 to Column 2
	Column 1	Column 2		
3110 Class/Unclass Sal. and Per Diem				
3400 Other Funds Ltd	340,320	340,320	0	-
OTHER PAYROLL EXPENSES				
3210 Empl. Ref. Bd. Assessments				
3400 Other Funds Ltd	122	122	0	-
3220 Public Employees' Retire Cont				
3400 Other Funds Ltd	57,539	57,539	0	-
3221 Pension Obligation Bond				
3400 Other Funds Ltd	15,092	15,092	0	-
3230 Social Security Taxes				
3400 Other Funds Ltd	26,036	26,036	0	-
3250 Worker's Comp. Assess. (WCD)				
3400 Other Funds Ltd	174	174	0	-
3260 Mass Transit Tax				
3400 Other Funds Ltd	1,831	1,831	0	-
3270 Flexible Benefits				
3400 Other Funds Ltd	105,552	105,552	0	-
TOTAL OTHER PAYROLL EXPENSES				
3400 Other Funds Ltd	206,346	206,346	0	-
TOTAL PERSONAL SERVICES				
3400 Other Funds Ltd	546,666	546,666	0	-
SERVICES & SUPPLIES				
4100 Instate Travel				
3400 Other Funds Ltd	10,672	10,672	0	-
1/17/19	Page 22 of	28	ANA100A - Version / Col	umn Comparison Report - Detail

2019-21 Governor's Balanced Budget

Version / Column Comparison Report - Detail 2019-21 Biennium Speech-Language Path. and Audio.

Agency Number: 83300
Cross Reference Number:83300-028-00-00-00000

	Description	Agency Request Budget (V-01) 2019-21 Base Budget	Governor's Budget (Y-01) 2019-21 Base Budget	Column 2 minus Column 1	% Change from Column 1 to Column 2
		Column 1	Column 2		
4125	Out of State Travel	•			
	3400 Other Funds Ltd	3,937	3,937	0	-
4150	Employee Training				
	3400 Other Funds Ltd	3,500	3,500	0	-
4175	Office Expenses				
	3400 Other Funds Ltd	7,903	7,903	0	_
4200	Telecommunications				
	3400 Other Funds Ltd	4,275	4,275	0	-
4225	State Gov. Service Charges				
	3400 Other Funds Ltd	19,085	19,085	0	-
4250	Data Processing	•			
	3400 Other Funds Ltd	1,014	1,014	0	-
4275	Publicity and Publications				
	3400 Other Funds Ltd	1,968	1,968	0	•
4300	Professional Services				
	3400 Other Funds Ltd	92,415	92,415		_
4315	IT Professional Services			•	
	3400 Other Funds Ltd	4,942	4,942	0	-
4325	Attorney General				
	3400 Other Funds Ltd	68,256	68,256	0	_
4375	Employee Recruitment and Develop	,			
	3400 Other Funds Ltd	207	207	0	-
4400	Dues and Subscriptions				
	3400 Other Funds Ltd	1,641	1,641	0	<del>.</del>
/17/19		Page 23 of 2	28	ANA100A - Version / Col	umn Comparison Report - Detai
12:09 PM		Fage 23 01 2	£0	ANATOWA - VEISION / COI	umii Companst

Cross Reference Number:83300-028-00-00-00000

Version / Column Comparison Report - Detail 2019-21 Biennium Speech-Language Path. and Audio.

Description	Agency Request Budget (V-01) 2019-21 Base Budget	Governor's Budget (Y-01) 2019-21 Base Budget	Column 2 minus Column 1	% Change from Column 1 to Column 2
	Column 1	Column 2		
4425 Facilities Rental and Taxes				
3400 Other Funds Ltd	25,573	25,573	0	-
4575 Agency Program Related S and S				
3400 Other Funds Ltd	20,677	20,677	0	-
4650 Other Services and Supplies				
3400 Other Funds Ltd	10,095	10,095	0	-
4700 Expendable Prop 250 - 5000				
3400 Other Funds Ltd	415	415	0	-
4715 IT Expendable Property				
3400 Other Funds Ltd	5,091	5,091	0	-
TOTAL SERVICES & SUPPLIES				
3400 Other Funds Ltd	281,666	281,666	0	-
TOTAL EXPENDITURES				
3400 Other Funds Ltd	828,332	828,332	0	-
ENDING BALANCE				
3400 Other Funds Ltd	471,776	471,776	0	-
AUTHORIZED POSITIONS				
8150 Class/Unclass Positions	3	3	0	-
AUTHORIZED FTE			•	
8250 Class/Unclass FTE Positions	2.50	2.50	0	-

01/17/19

Page 24 of 28

ANA100A - Version / Column Comparison Report - Detail
ANA100A

Package Comparison Report - Detail 2019-21 Biennium Speech-Language Path. and Audio.

Agency Number: 83300

Cross Reference Number: 83300-028-00-00-00000 Package: Non-PICS Psnl Svc / Vacancy Factor

Pkg Group: ESS Pkg Type: 010 Pkg Number: 010

Description	Agency Request Budget (V-01)	Governor's Budget (Y-01)	Column 2 Minus Column 1	% Change from Column 1 to Column 2
	Column 1	Column 2		
EXPENDITURES	,			
PERSONAL SERVICES				
OTHER PAYROLL EXPENSES				
3221 Pension Obligation Bond				
3400 Other Funds Ltd	4,088	4,088	0	0.00%
3260 Mass Transit Tax				
3400 Other Funds Ltd	211	211	. 0	0.00%
OTHER PAYROLL EXPENSES				
3400 Other Funds Ltd	4,299	4,299	0	0.00%
TOTAL OTHER PAYROLL EXPENSES	\$4,299	\$4,299	\$0	0.00%
PERSONAL SERVICES				
3400 Other Funds Ltd	4,299	4,299	. 0	0.00%
TOTAL PERSONAL SERVICES	\$4,299	\$4,299	\$0	0.00%
EXPENDITURES				
3400 Other Funds Ltd	4,299	4,299	. 0	0.00%
TOTAL EXPENDITURES	\$4,299	\$4,299	\$0	0.00%
ENDING BALANCE				
3400 Other Funds Ltd	(4,299)	(4,299)	0	0.00%
TOTAL ENDING BALANCE	(\$4,299)	(\$4,299)	\$0	0.00%

12:09 PM

01/17/19

Page 52 of 75

ANA101A - Package Comparison Report - Detail

ANA101A

Package Comparison Report - Detail 2019-21 Biennium

Speech-Language Path. and Audio.

Agency Number: 83300

Cross Reference Number: 83300-028-00-00-00000

Package: Standard Inflation

Pkg Group: ESS Pkg Type: 030 Pkg Number: 031

Description	Agency Request Budget (V-01)	Governor's Budget (Y-01)	Column 2 Minus Column 1	% Change from Column 1 to Column 2
	Column 1	Column 2		
EXPENDITURES				
SERVICES & SUPPLIES				
4100 Instate Travel				
3400 Other Funds Ltd	406	406	0	0.00%
4125 Out of State Travel				
3400 Other Funds Ltd	150	150	0	0.00%
4150 Employee Training				
3400 Other Funds Ltd	133	133	0	0.00%
4175 Office Expenses				
3400 Other Funds Ltd	300	300	0	0.00%
4200 Telecommunications				
3400 Other Funds Ltd	162	162	0	0.00%
4225 State Gov. Service Charges				
3400 Other Funds Ltd	3,627	3,627	0	0.00%
4250 Data Processing				
3400 Other Funds Ltd	39	39	0	0.00%
4275 Publicity and Publications				
3400 Other Funds Ltd	75	75	0	0.00%
4300 Professional Services				

01/17/19

Page 53 of 75

ANA101A - Package Comparison Report - Detail
ANA101A

Package Comparison Report - Detail 2019-21 Biennium Speech-Language Path. and Audio.

Agency Number: 83300

Cross Reference Number: 83300-028-00-00-00000

Package: Standard Inflation

Pkg Group: ESS Pkg Type: 030 Pkg Number: 031

Description	Agency Request Budget (V-01)	Governor's Budget (Y-01)	Column 2 Minus Column 1	% Change from Column 1 to Column 2
	Column 1	Column 2		
3400 Other Funds Ltd	3,881	3,881	0	0.00%
4315 IT Professional Services				
3400 Other Funds Ltd	208	208	0	0.00%
4325 Attorney General				
3400 Other Funds Ltd	13,747	13,747	0	0.00%
4375 Employee Recruitment and Develop				
3400 Other Funds Ltd	8	8	0	0.00%
4400 Dues and Subscriptions				
3400 Other Funds Ltd	62	62	0	0.00%
4425 Facilities Rental and Taxes				
3400 Other Funds Ltd	972	972	0	0.00%
4575 Agency Program Related S and S				
3400 Other Funds Ltd	786	786	0	0.00%
4650 Other Services and Supplies				
3400 Other Funds Ltd	384	384	0	0.00%
4700 Expendable Prop 250 - 5000				
3400 Other Funds Ltd	16	16	0	0.00%
4715 IT Expendable Property				
3400 Other Funds Ltd	193	193	0	0.00%

01/17/19

Page 54 of 75

ANA101A - Package Comparison Report - Detail

ANA101A

Cross Reference Number: 83300-028-00-00-00000

Package Comparison Report - Detail 2019-21 Biennium

Package: Standard Inflation

Agency Number: 83300

Speech-Language Path. and Audio.

Pkg Group: ESS Pkg Type: 030 Pkg Number: 031

Description	Agency Request Budget (V-01)	Governor's Budget (Y-01)	Column 2 Minus Column 1	% Change from Column 1 to Column 2
	Column 1	Column 2		
SERVICES & SUPPLIES	,			·
3400 Other Funds Ltd	25,149	25,149	0	0.00%
TOTAL SERVICES & SUPPLIES	\$25,149	\$25,149	\$0	0.00%
EXPENDITURES				
3400 Other Funds Ltd	25,149	25,149	0	0.00%
TOTAL EXPENDITURES	\$25,149	\$25,149	\$0	0.00%
ENDING BALANCE	-	,		and the second decree of the s
3400 Other Funds Ltd	(25,149)	(25,149)	0	0.00%
TOTAL ENDING BALANCE	(\$25,149)	(\$25,149)	\$0	0.00%

01/17/19

Page 55 of 75

ANA101A - Package Comparison Report - Detail ANA101A

Package Comparison Report - Detail 2019-21 Biennium

Speech-Language Path. and Audio.

Agency Number: 83300

Cross Reference Number: 83300-028-00-00-00000

Package: Above Standard Inflation

Pkg Group: ESS Pkg Type: 030 Pkg Number: 032

Description	Agency Request Budget (V-01)	Governor's Budget (Y-01)	Column 2 Minus Column 1	% Change from Column 1 to Column 2
	Column 1	Column 2		
EXPENDITURES	,	•		
SERVICES & SUPPLIES				
4425 Facilities Rental and Taxes				
3400 Other Funds Ltd	563	563	0	0.00%
SERVICES & SUPPLIES				
3400 Other Funds Ltd	563	563	0	0.00%
TOTAL SERVICES & SUPPLIES	\$563	\$563	\$0	0.00%
EXPENDITURES				
3400 Other Funds Ltd	563	563	0	0.00%
TOTAL EXPENDITURES	\$563	\$563	\$0	0.00%
ENDING BALANCE	V-704-9-0001		(A)	
3400 Other Funds Ltd	(563)	(563)	0	0.00%
TOTAL ENDING BALANCE	(\$563)	(\$563)	\$0	0.00%

01/17/19

Page 56 of 75

ANA101A - Package Comparison Report - Detail
ANA101A

Package Comparison Report - Detail 2019-21 Biennium Speech-Language Path. and Audio. Agency Number: 83300

Cross Reference Number: 83300-028-00-00-00000

Package: Statewide Adjustment DAS Chgs

Pkg Group: POL Pkg Type: 090 Pkg Number: 091

Description	Agency Request Budget (V-01)	Governor's Budget (Y-01)	Column 2 Minus Column 1	% Change from Column 1 to Column 2
	Column 1	Column 2		
EXPENDITURES				
SERVICES & SUPPLIES				
4225 State Gov. Service Charges				
3400 Other Funds Ltd	-	(1,750)	(1,750)	100.00%
4650 Other Services and Supplies				
3400 Other Funds Ltd	-	(3,617)	(3,617)	100.00%
SERVICES & SUPPLIES				
3400 Other Funds Ltd	· -	(5,367)	(5,367)	100.00%
TOTAL SERVICES & SUPPLIES	-	(\$5,367)	(\$5,367)	100.00%
EXPENDITURES				
3400 Other Funds Ltd	-	(5,367)	(5,367)	100.00%
TOTAL EXPENDITURES	-	(\$5,367)	(\$5,367)	100.00%
ENDING BALANCE	The state of the s			
3400 Other Funds Ltd	-	5,367	5,367	100.00%
TOTAL ENDING BALANCE	-	\$5,367	\$5,367	100.00%

01/17/19

Page 57 of 75

ANA101A - Package Comparison Report - Detail
ANA101A

Package Comparison Report - Detail 2019-21 Biennium Speech-Language Path. and Audio.

Agency Number: 83300
Cross Reference Number: 83300-028-00-00-00000

Package: Statewide AG Adjustment

Pkg Group: POL Pkg Type: 090 Pkg Number: 092

Speech-Language Path. and Audio.		<u> </u>	kg Gloup. FOL Fkg Typ	e: 090 Pkg Number: 092
Description	Agency Request Budget (V-01)	Governor's Budget (Y-01)	Column 2 Minus Column 1	% Change from Column 1 to Column 2
	Column 1	Column 2		
EXPENDITURES	•			•
SERVICES & SUPPLIES				
4325 Attorney General				
3400 Other Funds Ltd	-	(4,879)	(4,879)	100.00%
SERVICES & SUPPLIES				
3400 Other Funds Ltd	-	(4,879)	(4,879)	100.00%
TOTAL SERVICES & SUPPLIES	-	(\$4,879)	(\$4,879)	100.00%
EXPENDITURES	- The state of the			THE THE WASHINGTON TO SEE THE SECOND TO SECOND
3400 Other Funds Ltd	-	(4,879)	(4,879)	100.00%
TOTAL EXPENDITURES	-	(\$4,879)	(\$4,879)	100.00%
ENDING BALANCE				
3400 Other Funds Ltd	-	4,879	4,879	100.00%
TOTAL ENDING BALANCE	-	\$4,879	\$4,879	100.00%

01/17/19

Page 58 of 75

ANA101A - Package Comparison Report - Detail ANA101A

Package Comparison Report - Detail 2019-21 Biennium Speech-Language Path. and Audio.

Agency Number: 83300

Cross Reference Number: 83300-028-00-00-00000
Package: IT Software and Database Support

Pkg Group: POL Pkg Type: POL Pkg Number: 101

Description	Agency Request Budget (V-01)	Governor's Budget (Y-01)	Column 2 Minus Column 1	% Change from Column 1 to Column 2
	Column 1	Column 2		
EXPENDITURES				
SERVICES & SUPPLIES				
4315 IT Professional Services				
3400 Other Funds Ltd	55,000	55,000	0	0.00%
SERVICES & SUPPLIES				
3400 Other Funds Ltd	55,000	55,000	0	0.00%
TOTAL SERVICES & SUPPLIES	\$55,000	\$55,000	\$0	0.00%
EXPENDITURES	and the first of t		1	11/10/2007
3400 Other Funds Ltd	55,000	55,000	0	0.00%
TOTAL EXPENDITURES	\$55,000	\$55,000	\$0	0.00%
ENDING BALANCE				
3400 Other Funds Ltd	(55,000)	(55,000)	0	0.00%
TOTAL ENDING BALANCE	(\$55,000)	(\$55,000)	\$0	0.00%

01/17/19

Page 59 of 75

ANA101A - Package Comparison Report - Detail
ANA101A

Package Comparison Report - Detail 2019-21 Biennium Speech-Language Path. and Audio.

12:09 PM

Agency Number: 83300
Cross Reference Number: 83300-028-00-00-00000

ANA101A

Package: Increase Investigator 2 to Full-time

Pkg Group: POL Pkg Type: POL Pkg Number: 111

Description	Agency Request Budget (V-01)	Governor's Budget (Y-01)	Column 2 Minus Column 1	% Change from Column 1 to Column 2
	Column 1	Column 2		
EXPENDITURES			AND AND A CONTRACT OF THE AND A CONTRACT OF	
PERSONAL SERVICES				
SALARIES & WAGES			•	
3110 Class/Unclass Sal. and Per Diem				
3400 Other Funds Ltd	42,756	42,756	0	0.00%
OTHER PAYROLL EXPENSES				
3220 Public Employees Retire Cont				
3400 Other Funds Ltd	7,255	7,255	0	0.00%
3230 Social Security Taxes				
3400 Other Funds Ltd	3,271	3,271	0	0.00% .
OTHER PAYROLL EXPENSES				
3400 Other Funds Ltd	10;526	10,526	0	0.00%
TOTAL OTHER PAYROLL EXPENSES	\$10,526	\$10,526	\$0	0.00%
PERSONAL SERVICES		**************************************		
3400 Other Funds Ltd	53,282	53,282	0	0.00%
TOTAL PERSONAL SERVICES	\$53,282	\$53,282	\$0	0.00%
EXPENDITURES	,			The state of the s
3400 Other Funds Ltd	53,282	53,282	0	0.00%
TOTAL EXPENDITURES	\$53,282	\$53,282	\$0	0.00%
01/17/19	Pag	e 60 of 75	ANA101A - Pa	ckage Comparison Report - Detai

Agency Number: 83300

Package Comparison Report - Detail 2019-21 Biennium

Speech-Language Path. and Audio.

Cross Reference Number: 83300-028-00-00-00000 Package: Increase Investigator 2 to Full-time

Pkg Group: POL Pkg Type: POL Pkg Number: 111

Description	Agency Request Budget (V-01)	Governor's Budget (Y-01)	Column 2 Minus Column 1	% Change from Column 1 to Column 2
	Column 1	Column 2		
ENDING BALANCE				
3400 Other Funds Ltd	(53,282)	(53,282)	0	0.00%
TOTAL ENDING BALANCE	(\$53,282)	(\$53,282)	\$0	0.00%
AUTHORIZED FTE				
8250 Class/Unclass FTE Positions	0.50	0.50	0.00	0.00%

01/17/19

Package Comparison Report - Detail 2019-21 Biennium Speech-Language Path. and Audio.

Agency Number: 83300

Cross Reference Number: 83300-028-00-00-00000 Package: Option Package Re-class PEM-C to PEM-D

Pkg Group: POL Pkg Type: POL Pkg Number: 121

Description	Agency Request Budget (V-01)	Governor's Budget (Y-01)	Column 2 Minus Column 1	% Change from Column 1 to Column 2			
	Column 1	Column 2					
EXPENDITURES							
PERSONAL SERVICES							
SALARIES & WAGES							
3110 Class/Unclass Sal. and Per Diem							
3400 Other Funds Ltd	28,848	-	(28,848)	(100.00%)			
OTHER PAYROLL EXPENSES							
3220 Public Employees Retire Cont							
3400 Other Funds Ltd	4,896	-	(4,896)	(100.00%)			
3230 Social Security Taxes				,			
3400 Other Funds Ltd	2,207	-	(2,207)	(100.00%)			
OTHER PAYROLL EXPENSES				, ,			
3400 Other Funds Ltd	7,103	-	(7,103)	(100.00%)			
TOTAL OTHER PAYROLL EXPENSES	\$7,103	•	(\$7,103)	(100.00%)			
PERSONAL SERVICES	A Parameter Services						
3400 Other Funds Ltd	35,951	-	(35,951)	(100.00%)			
TOTAL PERSONAL SERVICES	\$35,951	_	(\$35,951)	(100.00%)			
EXPENDITURES	# //*/*********************************	TOTAL STATE OF THE					
3400 Other Funds Ltd	35,951	-	(35,951)	(100.00%)			
TOTAL EXPENDITURES	\$35,951	-	(\$35,951)	(100.00%)			
01/17/19	Page	62 of 75	ANA101A - Pa	:kage Comparison Report - Deta			
12:09 PM				ANA101			

Package Comparison Report - Detail 2019-21 Biennium Speech-Language Path. and Audio.

Agency Number: 83300

Cross Reference Number: 83300-028-00-00-00000

Package: Option Package Re-class PEM-C to PEM-D

Pkg Group: POL Pkg Type: POL Pkg Number: 121

Description	Agency Request Budget (V-01)	Governor's Budget (Y-01)	Column 2 Minus Column 1	% Change from Column 1 to Column 2
	Column 1	Column 1 Column 2		
ENDING BALANCE				
3400 Other Funds Ltd	(35,951)	-	35,951	100.00%
TOTAL ENDING BALANCE	(\$35,951)	-	\$35,951	100.00%

01/17/19

Page 63 of 75

ANA101A - Package Comparison Report - Detail
ANA101A

01/17/19 REPORT NO.: PPDPLBUDCL

DEPT. OF ADMIN. SVCS. -- PPDB PICS SYSTEM

PAGE

2019-21

PROD FILE

REPORT: SUMMARY LIST BY PKG BY SUMMARY XREF AGENCY: 83300 HEALTH RELATED LICENSING BRDS SUMMARY XREF: 028-00-00 000 Speech-Language Path

PICS SYSTEM: BUDGET PREPARATION

PKG CLASS COMP DESCRIPTION	POS CNT	FTE	Mos	AVERAGE RATE	GF SAL	OF SAL	FF SAL	LF SAL	AF
000 B Y7500 AE BOARD AND COMMISSION MEMBER		.00	.00	0.00		1,260			1,260
000 MEAHZ7004 HP PRINCIPAL EXECUTIVE/MANAGER C	1	1.00	24.00	7,680.00	·	184,320			184,320
000 MENNZ0108 AP ADMINISTRATIVE SPECIALIST 2	1	1.00	24.00	4,666.00		111,984			111,984
000 UA C5232 AP INVESTIGATOR 2	1	.50	12.00	3,563.00		42,756			42,756
000	3	2.50	60.00	1,590.90		340,320			340,320

DEPT. OF ADMIN. SVCS. -- PPDB PICS SYSTEM

01/17/19 REPORT NO.: PPDPLBUDCL

REPORT: SUMMARY LIST BY PKG BY SUMMARY XREF

AGENCY:83300 HEALTH RELATED LICENSING BRDS SUMMARY XREF:028-00-00 111 Speech-Language Path PAGE

PROD FILE

2019-21

PICS SYSTEM: BUDGET PREPARATION

PKG CLASS COMP DESCRIPTION	POS CNT	FTE	MOS	AVERAGE RATE	GF SAL	OF SAL	FF LF SAL SAL	AF SAL
111 UA C5232 AP INVESTIGATOR 2		.50	12.00	3,563.00		42,756		42,756
111		.50	12.00	3,563.00		42,756		42,756
	. 3	3.00	72.00	1,919.58		383,076		383,076

DEPT. OF ADMIN. SVCS. -- PPDB PICS SYSTEM

PAGE 01/17/19 REPORT NO.: PPDPLAGYCL PROD FILE 2019-21 REPORT: SUMMARY LIST BY PKG BY AGENCY PICS SYSTEM: BUDGET PREPARATION AGENCY:83300 HEALTH RELATED LICENSING BRDS

PKG CLASS COMP	DESCRIPTION	POS CNT	FTE	MOS	AVERAGE RATE	GF SAL	OF SAL	FF SAL	LF SAL	AF SAL
000 B Y7500 AE BOARD	AND COMMISSION MEMBER		.00	.00	0.00		36,714			36,714
000 MEAHZ7004 HP PRINCI	PAL EXECUTIVE/MANAGER C	5	5.00	120.00	7,472.80		896,736			896,736
000 MEAHZ7006 HP PRINCI	PAL EXECUTIVE/MANAGER D	1	1.00	24.00	6,326.00		151,824			151,824
000 MENNZ0104 AP OFFICE	SPECIALIST 2	1:	. 75	18.00	3,846.00		69,228			69,228
107 MENNZ0108 AP ADMINI	STRATIVE SPECIALIST 2	3	2.75	66.00	4,709.80		313,212			313,212
000 MMN X5248 AP COMPLI	ANCE SPECIALIST 3	1	1.00	24.00	7,561.00		181,464	•		181,464
000 MMS X0119 AP EXECUT	IVE SUPPORT SPECIALIST 2	. 1	1.00	24.00	4,666.00		111,984			111,984
103 OAS C0104 AP OFFICE	SPECIALIST 2		.00	.00	3,737.00	•				
000 OAS C0107 AP ADMINI	STRATIVE SPECIALIST 1	2	2.00	48.00	4,051.50	-	192,336			192,336
000 OAS C1216 AP ACCOUN	TANT 2	1	1.00	24.00	4,727.00		113,448			113,448
000 OAS C5232 AP INVEST	IGATOR 2	2	2.00	48.00	4,950.00		237,600	•		237,600
000 OAS C5246 AP COMPLI	ANCE SPECIALIST 1	2	2.00	48.00	4,622.50		221,880		•	221,880
111 UA C5232 AP INVEST	IGATOR 2	3	3.00	72.00 .	4,072.20		317,640			317,640
		22	21.50	516.00	1,738.21		2,844,066			2,844,066

(	01/17/19 REPORT NO.	: PPDPLAGYCL		DEPT.	. OF ADMIN.	SVCS PPDB	PICS SYSTEM				PAGE	E 2	2
I	REPORT: SUMMARY LIS	I BY PKG BY AGENCY					1.0			2019-21	PROI	D FILE	
1	AGENCY:83300 HEALTH	RELATED LICENSING BRDS						and the second	PICS SYSTEM:	BUDGET PREPAR	RATION		
									*		,		
			POS			AVERAGE	GF	OF	FF	LF	AF		
1	PKG CLASS COMP	DESCRIPTION	CNT	FTE	MOS	RATE	SAL	SAL	SAL	SAL	SAL		
											•		
			22	21.50	516.00	1,738.21		2,844,066			2,844,066		
						•							

01/17/19	REPORT	NO.:	PPDPLWSBUD

DEPT. OF ADMIN. SVCS. -- PPDB PICS SYSTEM

PAGE

REPORT: DETAIL LISTING BY SUMMARY XREF AGENCY PROD FILE AGENCY: 83300 HEALTH RELATED LICENSING BRDS PICS SYSTEM: BUDGET PREPARATION SUMMARY XREF: 028-00-00 111 Speech-Language Path POSITION F POS Т BUDGET R NUMBER RATE 0000235 001310120 028-01-00-00000 111 0 PP UA C5232 AP 21 02 12.00-.50- 3,563.00 42,756-EST DATE: 2019/07/01 EXP DATE: 9999/01/01 0000235 001310120 028-01-00-00000 111 0 PF UA C5232 AP 21 02 EST DATE: 2019/07/01 EXP DATE: 9999/01/01 42,756 42,756

01/17/19 REPORT NO.: PPDPLWSBUD

DEPT. OF ADMIN. SVCS. -- PPDB PICS SYSTEM

PAGE

2019-21

PROD FILE

REPORT: DETAIL LISTING BY SUMMARY XREF AGENCY AGENCY: 83300 HEALTH RELATED LICENSING BRDS

SUMMARY XREF: 028-00-00 111 Speech-Language Path

PICS SYSTEM: BUDGET PREPARATION

POSITION NUMBER AUTH NO	F POS ORG STRUC PKG Y TYP CLASS COMP	S T POS RNG P CNT	BUDGET FTE RATE	MOS	GF SAL	OF SAL	FF SAL	LF SAL	T R K
			. 75	18.00		84,144			

01/17/19 REPORT NO.: PPDPFISCAL

PROD FILE

REPORT: PACKAGE FISCAL IMPACT REPORT AGENCY:83300 HEALTH RELATED LICENSING BRDS

PICS SYSTEM: BUDGET PREPARATION

POSITION NUMBER CLASS COMP	CLASS NAME	POS	FTE	MOS	STEP	RATE	GF SAL/OPE	OF SAL/OPE	FF SAL/OPE	LF SAL/OPE	AF SAL/OPE
0000235 UA C5232 AP INVES	TIGATOR 2	1-	. 50-	12.00-	02	3,563.00		42,756- 45,830-			42,756- 45,830-
0000235 UA C5232 AP INVES	TIGATOR 2	<b>1</b>	1.00	24.00	02	3,563.00		85,512 56,356			85,512 56,356
TOTAL P	ICS SALARY ICS OPE		*,					42,756 10,526			42,756 10,526
TOTAL PICS PERSONA	AL SERVICES =		.50	12.00				53.282	·		53.282