

Oregon's Current Workforce Gaps & Future Workforce Needs

Nick Beleiciks, State Employment Economist

January 31, 2019

Presentation to the Senate Committee on Workforce

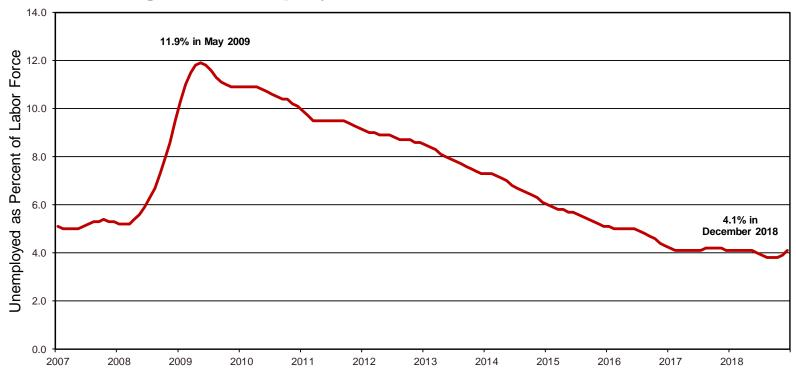
Support Business · Promote Employment

Labor Market Conditions



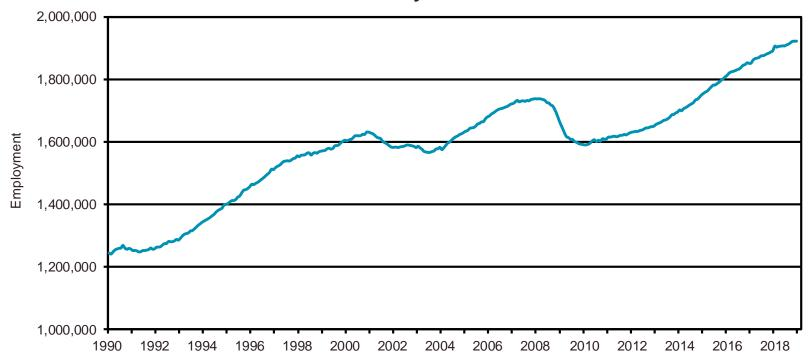
Low Unemployment \rightarrow Fewer Jobs Seekers for Hire

Oregon's Unemployment Rate at Record Low in 2018

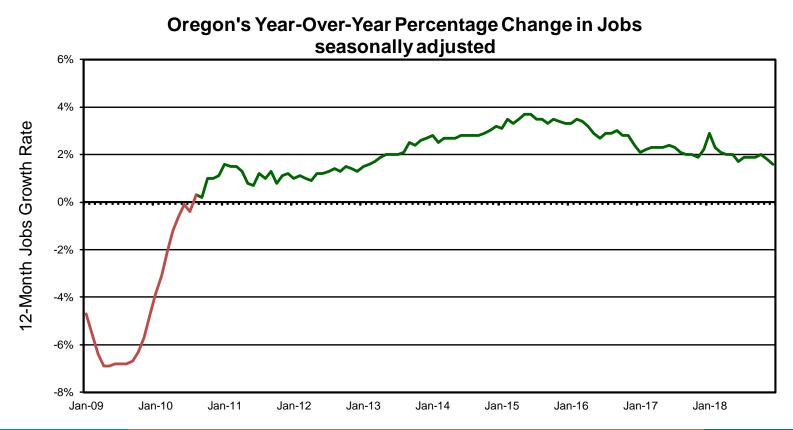


Job Growth Continues

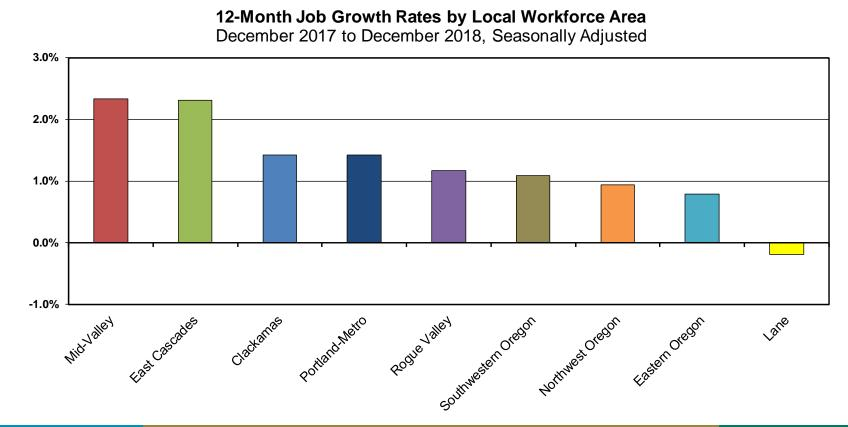
Seasonally Adjusted Employment in Oregon Total Nonfarm Payroll: 1990 - 2018



Job Growth Rate Slowing

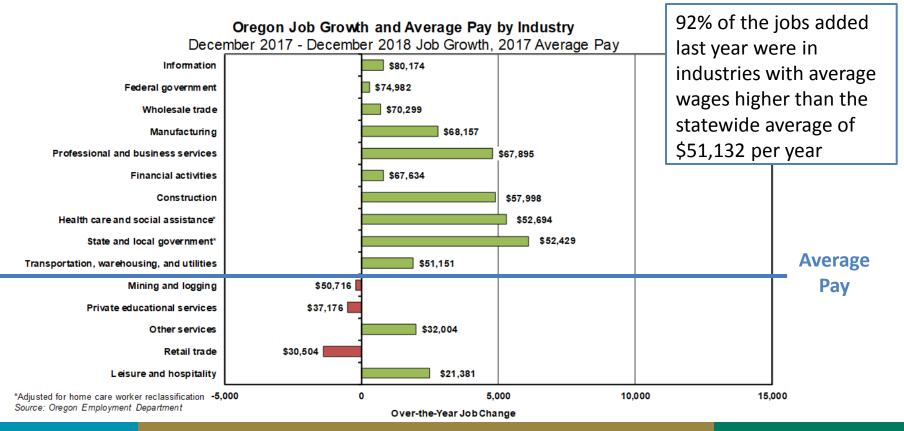


Mid-Valley and East Cascades Lead Job Growth





Oregon Job Growth and Average Pay



Current Workforce Needs



Special Report June 2018

Oregon's Current Workforce Gaps



Difficult-to-Fill Job Openings Oregon Job Vacancy Survey June 2018

State of Oregon Employment Department




Key Findings

Snapshot of Oregon's Job Vacancies, 2017

	Vacancies	Difficult to Fill	Not Difficult to Fill
Vacancies	60,718	38,691	22,027
Average wage	\$17.82	\$18.28	\$16.62
Full time	77%	77%	75%
Permanent	88%	85%	92%
Require education beyond high school	29%	29%	29%
Require previous experience	57%	67%	40%
Difficult to fill	64%	100%	0%



The Most Difficult-to-Fill Occupations





Educational Requirements

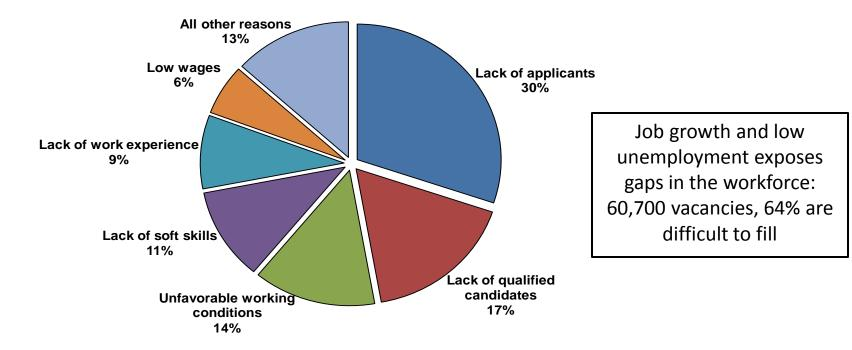
Characteristics of Difficult-to-Fill Vacancies by Education Level Requirement, 2017

	Difficult-to-Fill	Average			Require Previous
	Vacancies	Wage	Full time	Permanent	Experience
All Education Levels	38,691	\$18.28	77%	85%	67%
No requirement	12,889	\$14.57	73%	76%	49%
High school or equivalent	12,659	\$15.30	78%	86%	69%
Postsecondary or associate	7,644	\$22.60	82%	98%	84%
Bachelor's or advanced degree	3,411	\$35.43	85%	94%	94%
Unknown	897	\$20.49	59%	64%	30%



64% of Job Vacancies Difficult to Fill

Employer-Provided Reasons for Difficulty Filling Vacancies in Oregon, 2017





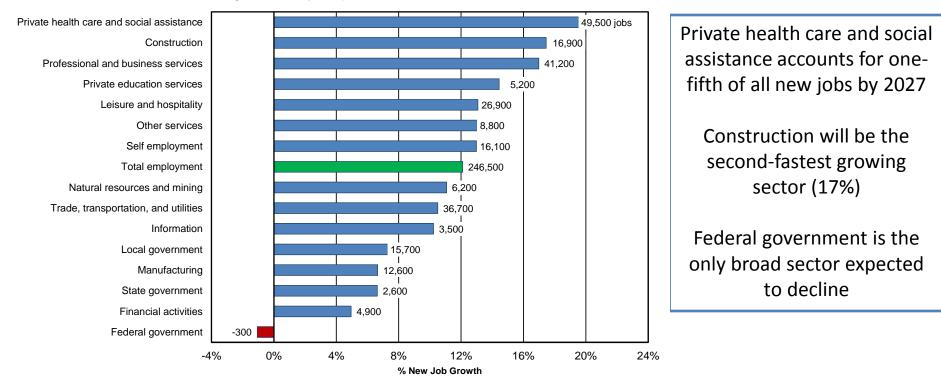
Future Workforce Needs



Health Care Leads Future Job Growth in Oregon

Health Care Leads Long-Term Employment Growth

Oregon Industry Projections, 2017-2027



0

Support Business · Promote Employment

Replacement Openings Create Jobs Openings

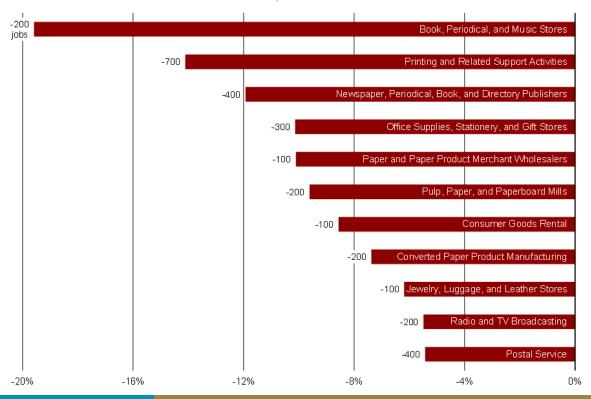


For every new job added by growing and expanding businesses, Oregon employers will have another nine job openings requiring newly trained workers to replace those who leave the labor force or make a major occupational change

0

Industries Projected to Lose Jobs

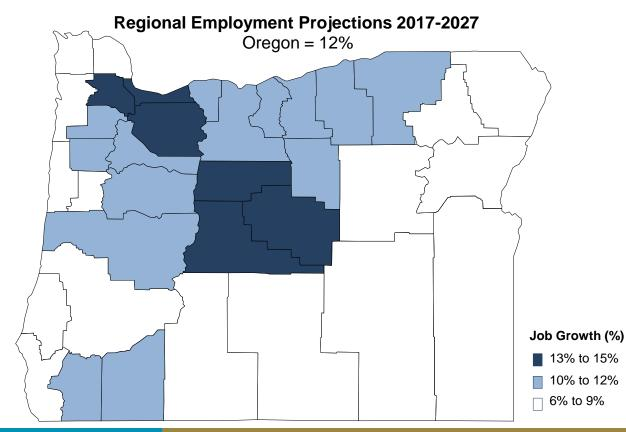
Oregon Industry Groups with Fastest Job Declines, 2017-2027 At Least 1,000 Jobs in 2017



Despite a net loss of jobs, these industries will still need many newly trained workers to replace those who retire and leave the labor force

17

Projected Growth by Industry



All areas of Oregon are projected to add jobs between 2017 and 2027

Slower growing areas still offer many jobs opportunities



Nick Beleiciks, State Employment Economist

Nick.J.Beleiciks@Oregon.gov

503-947-1267

Get the latest workforce and economic research delivered to your inbox! Sign up at <u>https://www.qualityinfo.org/p-sofrm/</u>

Join the conversation:

OregonEmployment.Blogspot.com

Twitter @OREmployment

Support Business · Promote Employment