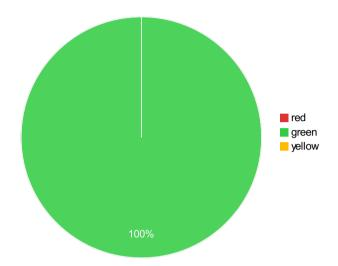
## **Occupational Therapy Licensing Board**

Annual Performance Progress Report
Reporting Year 2018
Published: 7/26/2018 2:52:10 PM

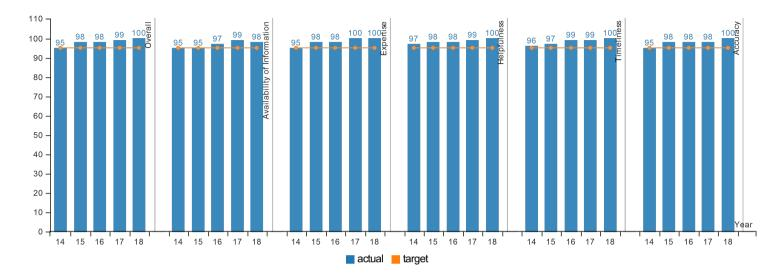
KPM#	Approved Key Performance Measures (KPMs)
3	CUSTOMER SATISFACTION - Percent of customers rating their satisfaction with the agency's customer service as "good" or "excellent": overall, timeliness, accuracy, helpfulness, expertise, availability of information
4	BEST PRACTICES: Percent of total best practices met by the Board
5	TIMELY LICENSING - Percent of all licensing applications processed within 3 days.
6	TIMELY RESOLUTION OF COMPLAINTS - Percent of cases investigated and referred to Board within 120 days of receipt of complaint.



Performance Summary	Green	Yellow	Red	
	= Target to -5%	= Target -5% to -15%	= Target > -15%	
Summary Stats:	100%	0%	0%	

KPM #3 CUSTOMER SATISFACTION - Percent of customers rating their satisfaction with the agency's customer service as "good" or "excellent": overall, timeliness, accuracy, helpfulness, expertise, availability of information

Data Collection Period: Jul 01 - Jun 30

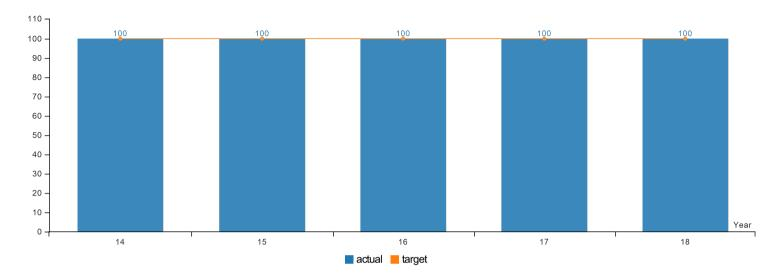


Report Year	2014	2015	2016	2017	2018	
Overall						
Actual	95%	98%	98%	99%	100%	
Target	95%	95%	95%	95%	95%	
Availability of Information						
Actual	95%	95%	97%	99%	98%	
Target	95%	95%	95%	95%	95%	
Expertise						
Actual	95%	98%	98%	100%	100%	
Target	95%	95%	95%	95%	95%	
Helpfulness						
Actual	97%	98%	98%	99%	100%	
Target	95%	95%	95%	95%	95%	
Timeliness						
Actual	96%	97%	99%	99%	100%	
Target	95%	95%	95%	95%	95%	
Accuracy						
Actual	95%	98%	98%	98%	100%	
Target	95%	95%	95%	95%	95%	

Based on 163 responses.

KPM #4	BEST PRACTICES: Percent of total best practices met by the Board		
	Data Collection Period: Jul 01 - Jun 30		

<sup>\*</sup> Upward Trend = positive result

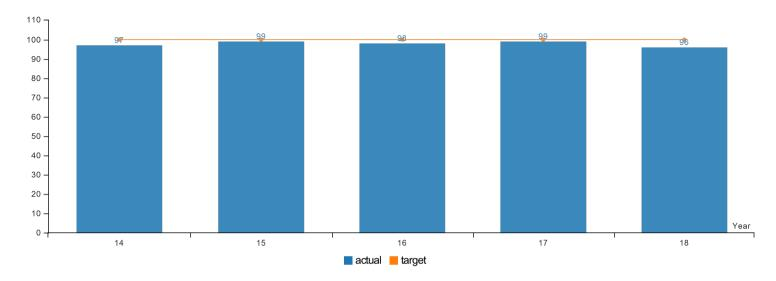


Report Year	2014	2015	2016	2017	2018	
Percentage of criteria followed in each Best Practice areas						
Actual	100%	100%	100%	100%	100%	
Target	100%	100%	100%	100%	100%	

How Are We Doing

KPM #5	TIMELY LICENSING - Percent of all licensing applications processed within 3 days.			
	Data Collection Period: Jul 01 - Jun 30			

<sup>\*</sup> Upward Trend = positive result



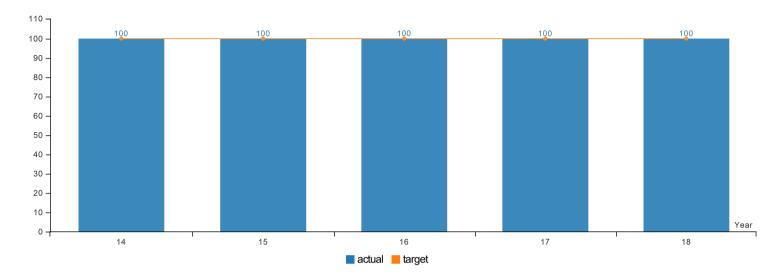
Report Year	2014	2015	2016	2017	2018	
Timely Licensing of applications						
Actual	97%	99%	98%	99%	96%	
Target	100%	100%	100%	100%	100%	

How Are We Doing

KPM #6 TIMELY RESOLUTION OF COMPLAINTS - Percent of cases investigated and referred to Board within 120 days of receipt of complaint.

Data Collection Period: Jul 01 - Jun 30

<sup>\*</sup> Upward Trend = positive result



Report Year	2014	2015	2016	2017	2018	
Timely consideration of Board complaints within 120 days of receipt						
Actual	100	100	100	100	100	
Target	100	100	100	100	100	

How Are We Doing