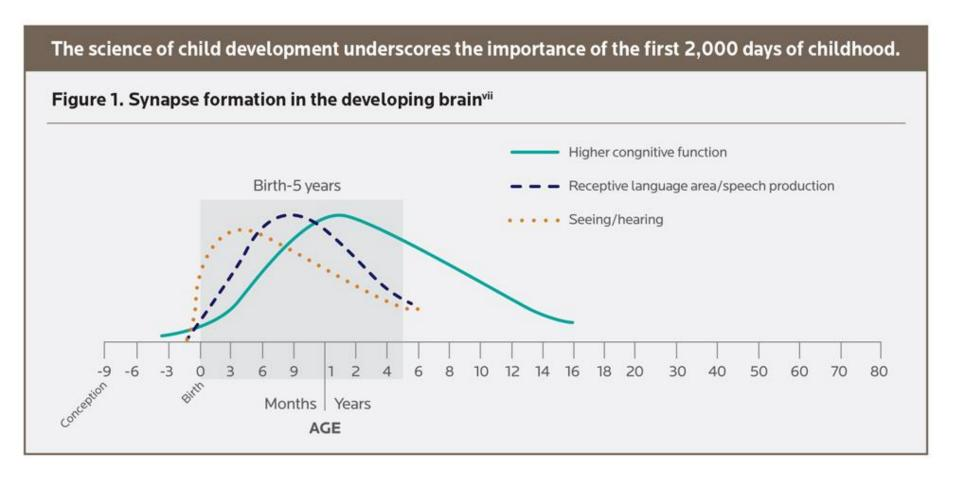


## **Early Care and Education:** Early Learning Division Presentation for the House Education Committee

MIRIAM CALDERON, EARLY LEARNING SYSTEM DIRECTOR

# Learning begins well before Kindergarten



## **Early Care and Education Sector**

### **Mixed Delivery System**

Certified
Child Care
Center

Certified Family Child Care Home Registered Family Child Care Home

**Head Start** 

Family Friend and Neighbor Caregivers

Public Schools

Private Schools

## **Early Care & Education Sector**

High-quality experiences and environments that promote children's learning and development

Knowledgeable, skilled, and compensated early childhood workforce

Supports for parents/primary caregivers

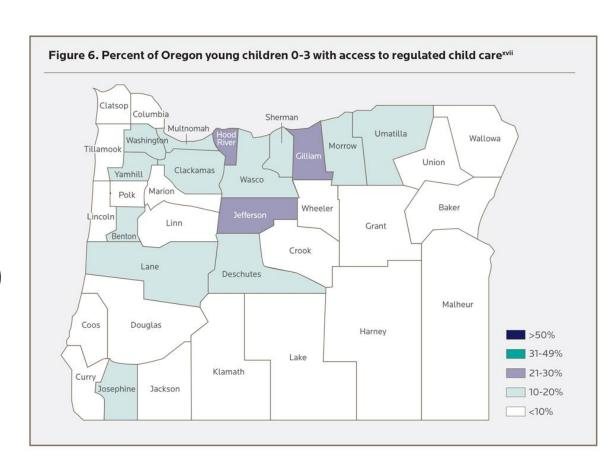
#### Access to Quality ECE for Infants & Toddlers

#### **Early Head Start**

- Families in poverty
- Serve 2,000
   infants/toddlers (15% of all eligible children)

#### **Baby Promise (Pilot)**

- Low-income families
- Pilot to serve 250 infants and toddlers

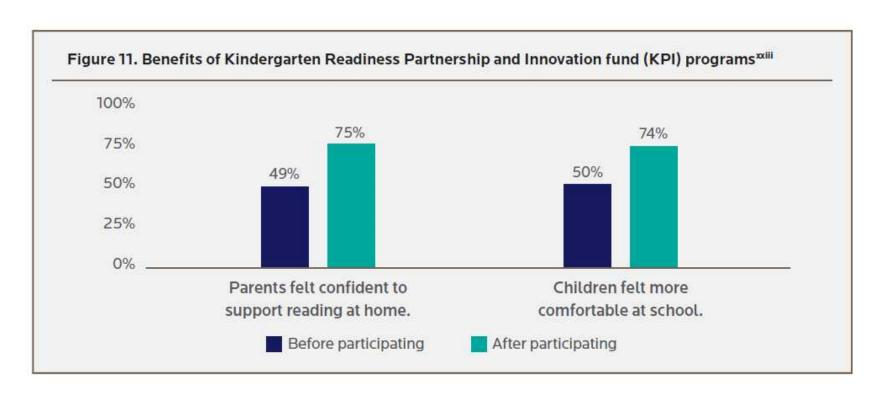


## Access to Quality ECE Programs for Preschool-Aged Children

Oregon PreK/Head Start	Preschool Promise	Early Childhood Special Education
Families <100% FPL; 3-5 year olds	Families <200% FPL; 3-5 year olds	Children w/ Developmental Delays and Disabilities
12,000 children	1,300 children in 9 Hub Regions	9,100 children
30,000 children unserved		Less than 10% of children with moderate need receive adequate service levels

# Transitions from ECE to K-12 for Children and Families

#### Kindergarten Partnership and Innovation Fund



## **ECE Quality Supply Building**

#### Child Care Licensing


- □ 120,000+ children age 0-12 in programs across the state
- Approximately 4,000 licensed programs
  - Registered Family Child Care Homes
  - Certified Family Child Care Homes
  - Certified Child Care Centers
- Average of 2,000 license-exempt providers serving ERDC-enrolled children (i.e., Regulated Subsidy)

## **Spark: Quality Supply**

A provider's home prior to participation in technical assistance through Spark



## After Supports through Spark





## **Professional Development System**

Training Delivered
by 13 Regional
Child Care
Resource &
Referral Networks

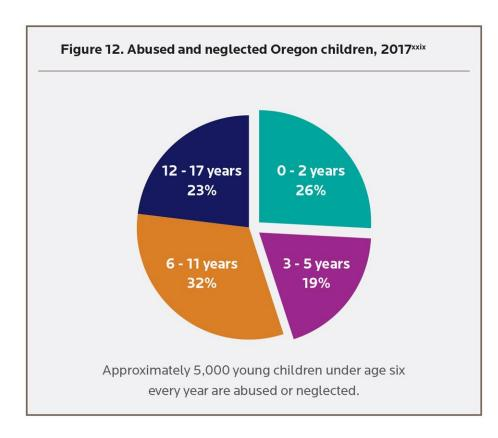
Technical
Assistance
delivered by
Quality
Improvement
Specialists

Standards for the Workforce

25,000 early childhood educators Support for Credentials and Degrees

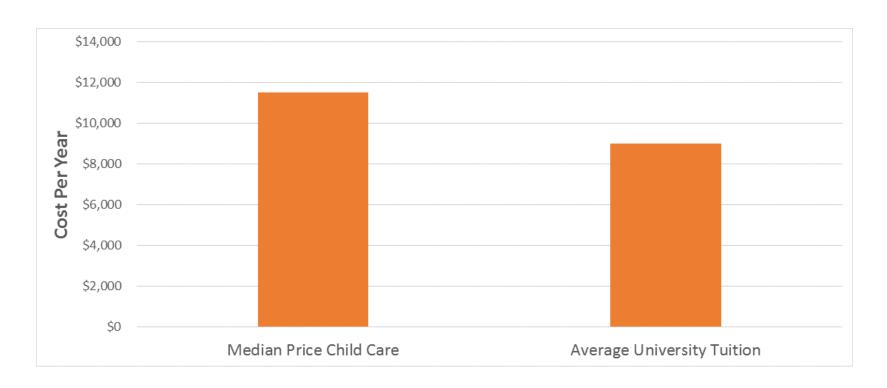
## **Family Support Programs**

- Relief Nurseries: Provide therapeutic early childhood classrooms, home visits and parenting supports.
- Healthy Families Oregon:
   Voluntary home visiting program providing family support and parenting education

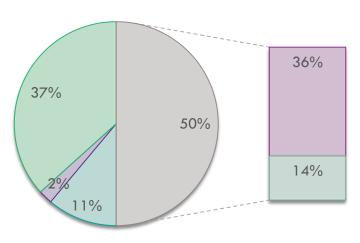


## **ECE Affordability for Families**

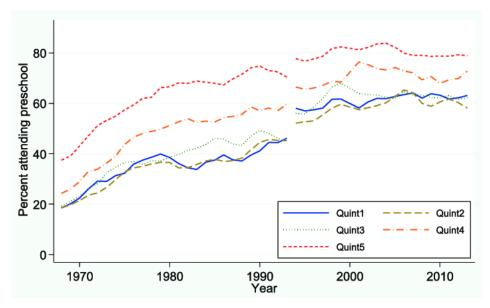
The median price of child care in Oregon is higher than average college tuition at a public institution



## **Estimating Demand for ECE**



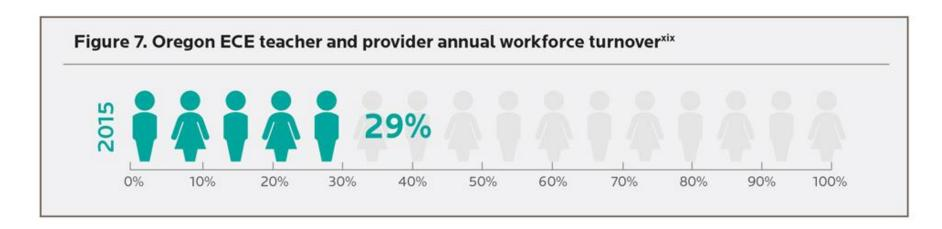
- Single parent not employed
- ■2-parent neither employed
- ■2-parent one employed
- ■2-parent both employed
- Single parent employed



Percentage of children enrolled in preschool, by family income quintile nationally: 4-year-olds. Magnuson and Waldfogel, 2013.

## **Scaling High-Quality**

- High-quality programs depend on skilled, knowledgeable, and supported educators and administrators who understand:
  - Child development
  - Developmentally and culturally appropriate practice
  - Partnerships with families

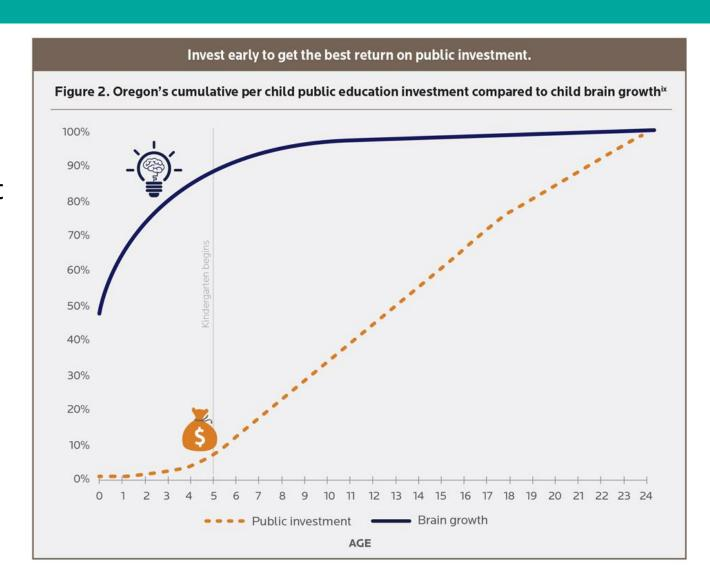


## **Key Budget and Legislative Priorities**

- Equity Fund
- Family Support: Parenting Education, Relief
   Nurseries, Healthy Families Oregon
- □ Professional Learning
- Program Alignment, Expansion, Capacity
  - □ HB2024: Baby Promise
  - □ HB2025: Pre-K
  - □ HB2027: Child Care Regulation

### **Public Investment in ECE**

Less than 10% of combined federal and state investment in children occurs before age 5





## Questions?