


House Bill 4008




























Under Age 25	Bachelor's Degree	Percent
White Male	\$2,280,000	100.00%
Asian Male	\$2,210,000	96.93%
Hispanic Male	\$1,740,000	76.32%
Black Male	\$1,720,000	75.44%
Asian Female	\$1,610,000	70.61%
White Female	\$1,390,000	60.96%
Hispanic Female	\$1,320,000	57.89%
Black Female	\$1,240,000	54.39%

Note: These projections use a simplified version of a future lost income model with an average race and gender bias. Assumes victim is under 25 with no work history and cannot work in the future.

Sources: Census Bureau; Krueger and Slesnick, "Total Worklife Expectancy".