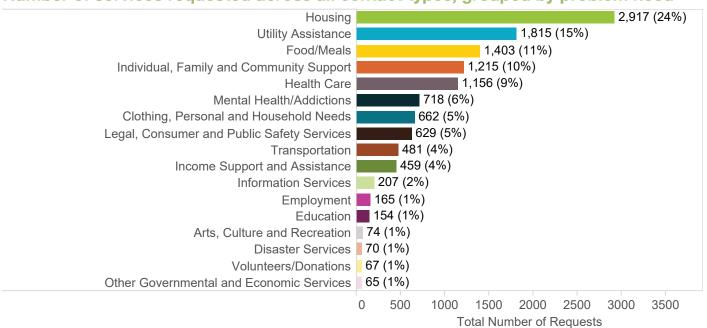
Oregon HD 23, ZIP Codes July 2016 - June 2017

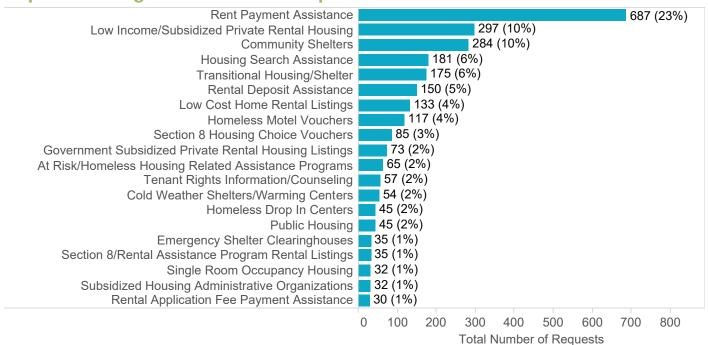


There were 12,257 contacts across 211info's call, text, email, web search, and mobile app referral platforms in zip codes that comprise House District 23. Of those contacts, 24% requested housing-related services. The top 20 distinct housing-related services are listed below, with 23% of contacts requesting rent payment assistance.

### Number of services requested across all contact types, grouped by problem need

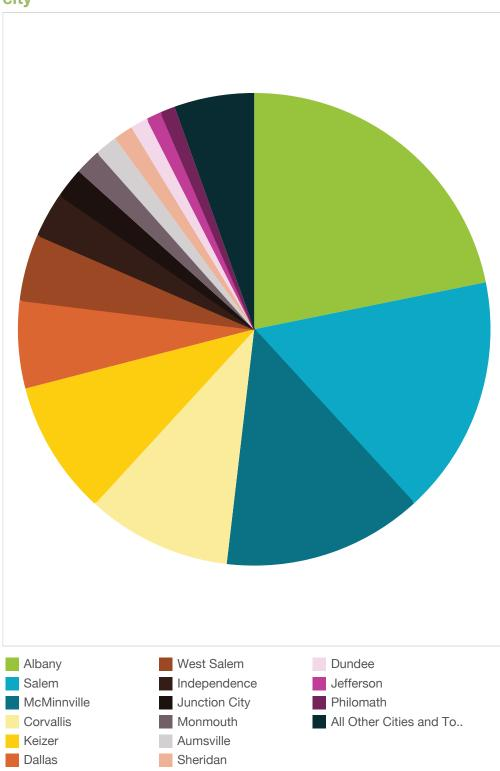


## Top 20 housing-related service requests





## Percent of contacts requesting housing-related services by city



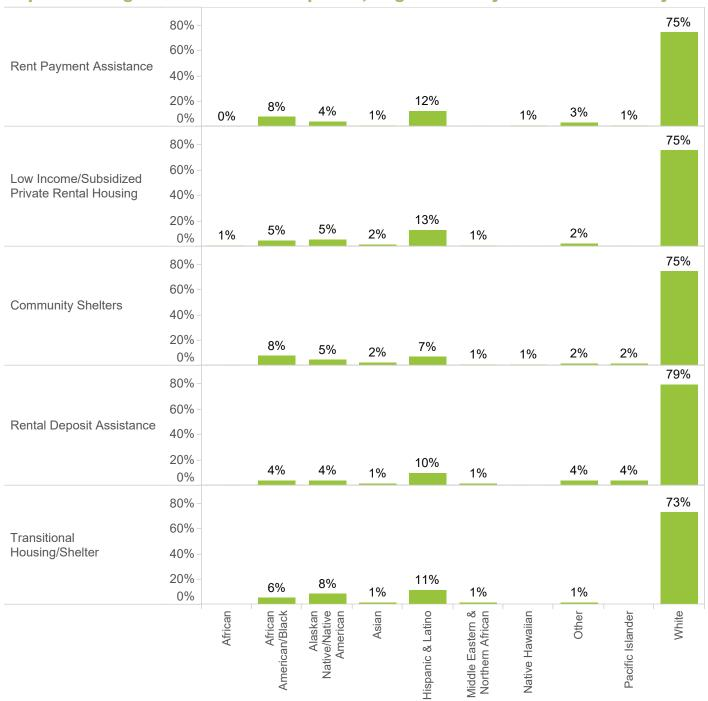
Albany	467 (21.9%)
Salem	350 (16.4%)
McMinnville	293 (13.7%)
Corvallis	213 (10.0%)
Keizer	196 (9.2%)
Dallas	128 (6.0%)
West Salem	98 (4.6%)
Independence	66 (3.1%)
Junction City	44 (2.1%)
Monmouth	38 (1.8%)
Aumsville	33 (1.5%)
Sheridan	28 (1.3%)
Dundee	26 (1.2%)
Jefferson	22 (1.0%)
Philomath	21 (1.0%)
All Other Cities and Towns	117 (5.5%)

Oregon HD 23, ZIP Codes July 2016 - June 2017



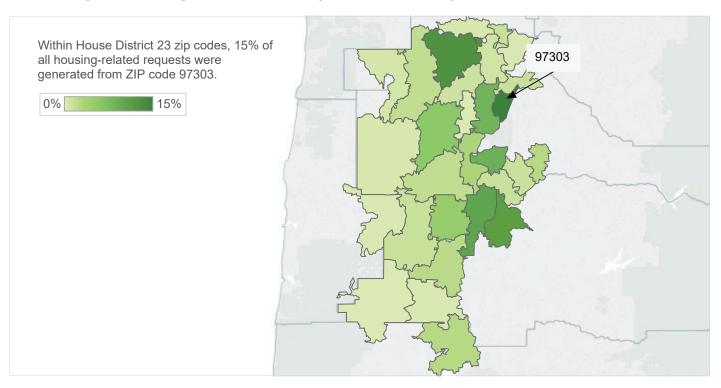
Housing was the greatest need for individuals across all races and ethnicities. However, housing need requests were disproportionate when compared between races and ethnicities.

Top 5 housing-related service requests, segmented by race and ethnicity

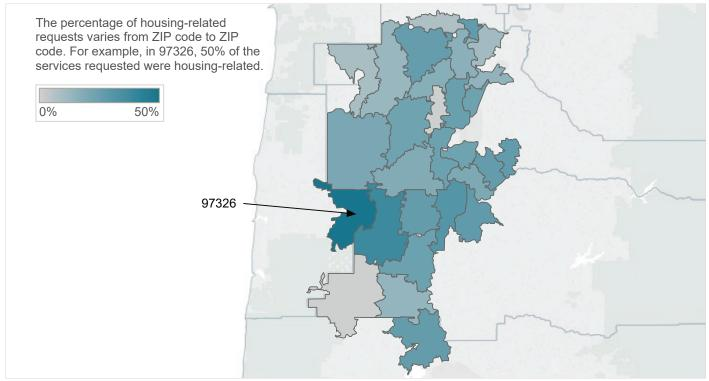




### Percentage of housing-related need requested across zip codes in House District 23.




# Percentage of housing-related need requests within each ZIP code



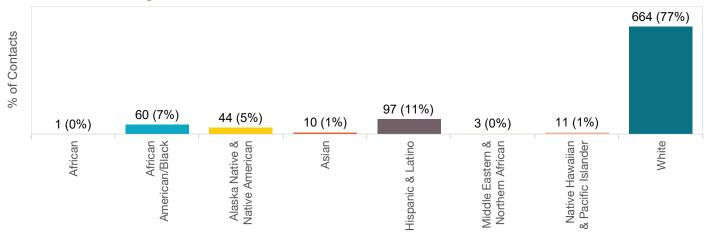




### Income, as a percentage of the poverty level



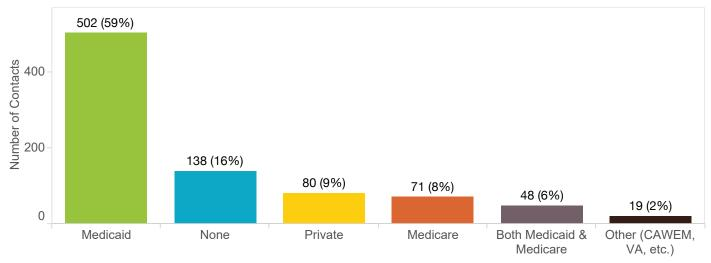
## Race and ethnicity



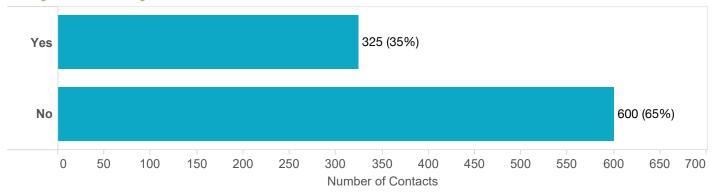
Oregon HD 23, ZIP Codes July 2016 - June 2017



#### **Health insurance status**



### Are you currently homeless?



#### Number of children in the household

