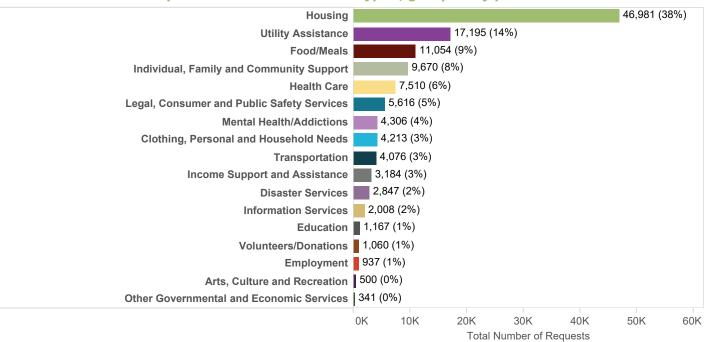
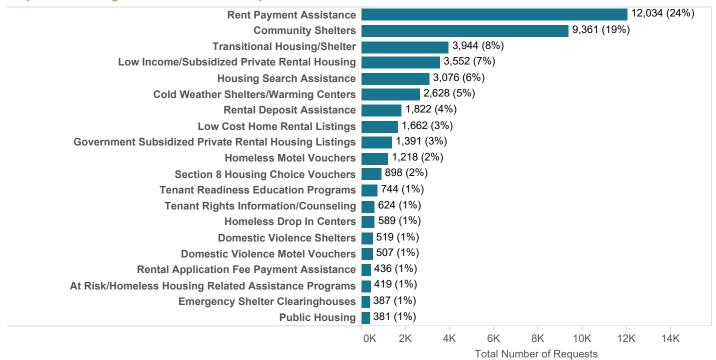


There were 122,665 contacts across 211info's call, text, email, web search, and mobile app referral platforms. Of those contacts, 38% requested housing-related services in Multnomah County. The top 20 distinct housing-related services are listed below, with 24% of contacts requesting rent payment assistance.

Number of services requested across all contact types, grouped by problem need



Top 20 housing-related service requests



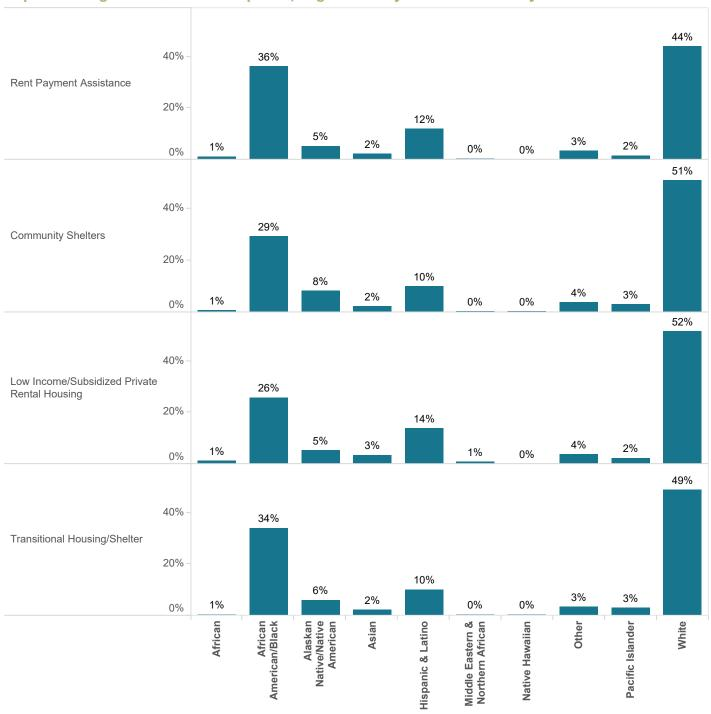


The majority of housing-related requests in Multnomah County were generated from the City of Portland. 87.4% **Portland** Percent of contacts requesting housing-related services by city Gresham 10.1% Troutdale 1.0% 0.9% Fairview Other 0.8% Other Portland Gresham Troutdale Fairview



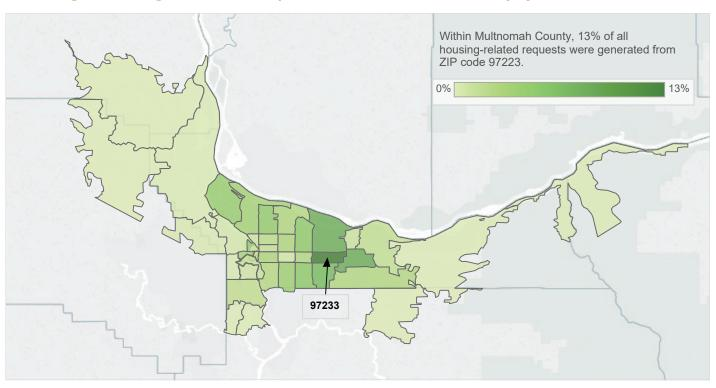
Housing was the greatest need for individuals across all races and ethnicities. However, housing need requests were disproportionate when compared between races and ethnicities. For example, 36% of all rent payment assistance requests were made by contacts who self-identified as African American or Black.

Top 4 housing-related service requests, segmented by race and ethnicity

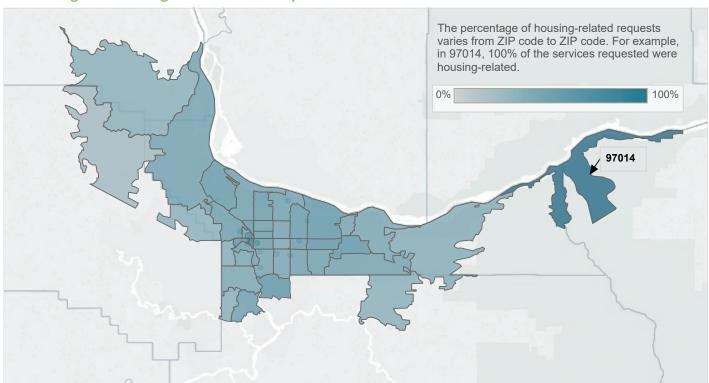




Percentage of housing-related need requested across Multnomah County by ZIP code

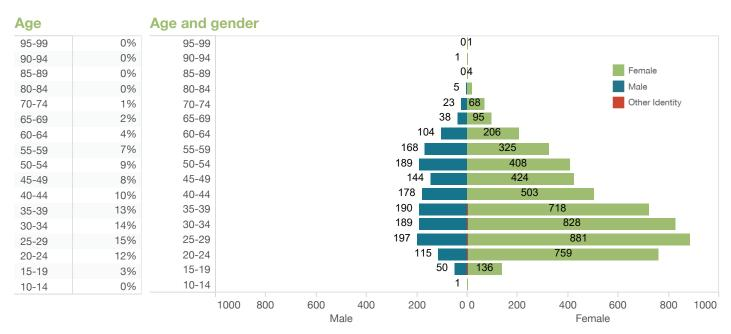


Percentage of housing-related need requests within each ZIP code

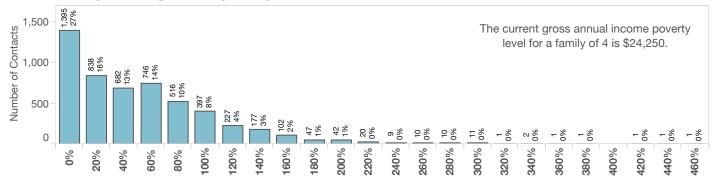


Multnomah County, Oregon July 1, 2016 - June 30, 2017

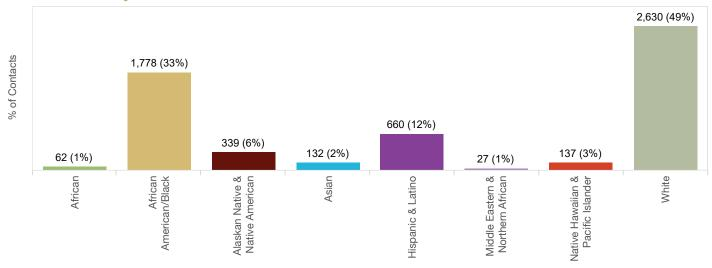




Income, as a percentage of the poverty level

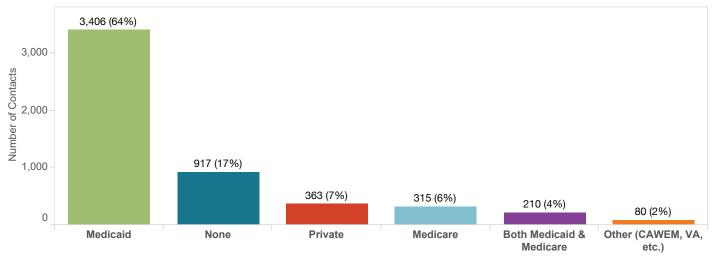


Race and ethnicity

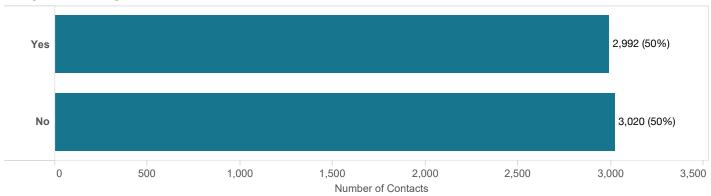




Health insurance status



Are you currently homeless?



Number of children in the household

