

From Farms to Tables Worldwide

House Economic Development and Trade Committee

2/13/2017



Blake Rowe, Chief Executive Officer



Oregon Wheat Industry

- Oregon Produces between 50-70 Million Bushels Annually (1.36-1.90 MMT)
- Produced in 30 of 36 Counties
- Produced on nearly 2000 farms across the state
- 85% to 90% is Exported
- 90% of Production is Soft White Wheat
- Wheat produced on about 30% of Oregon's harvested cropland



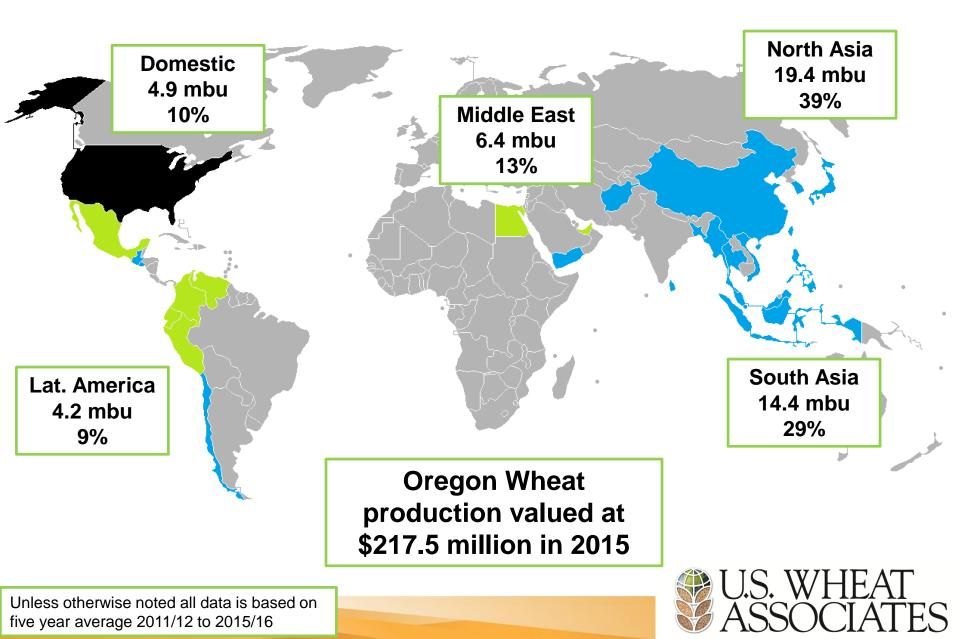


Economic Importance of Wheat

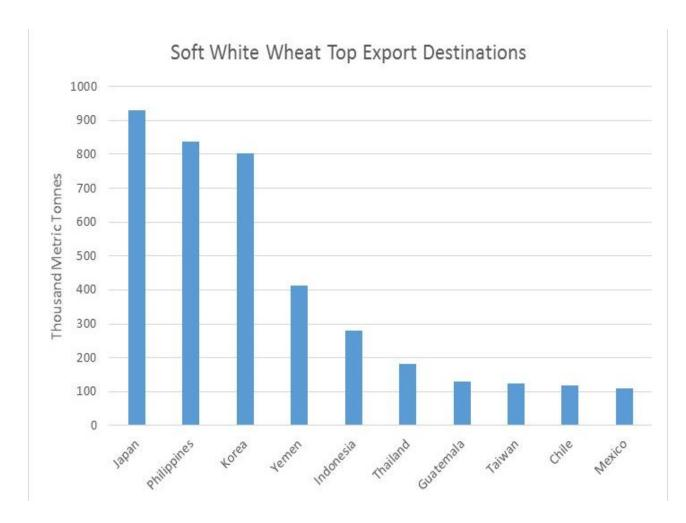
- Direct Value of Wheat Harvest Averaged Over \$410 million (2009-2013)
- Total Economic Output Averaged Over \$815 million
- Supports over 5,600 jobs
- Typically Oregon's #1 or #2 exported crop
- The top agricultural commodity export by tonnage from the Port of Portland



Oregon Soft White Exports



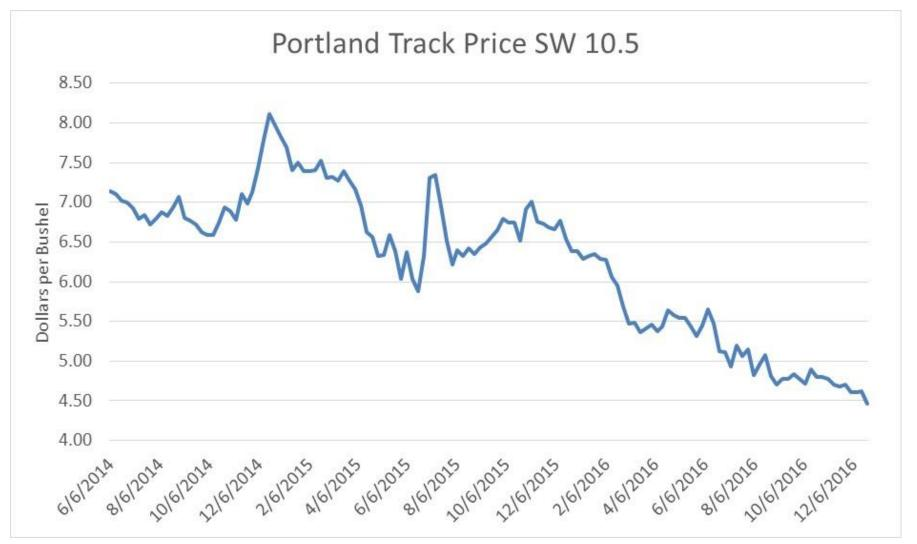




5-Yr Average (2011/12 – 2015/16)

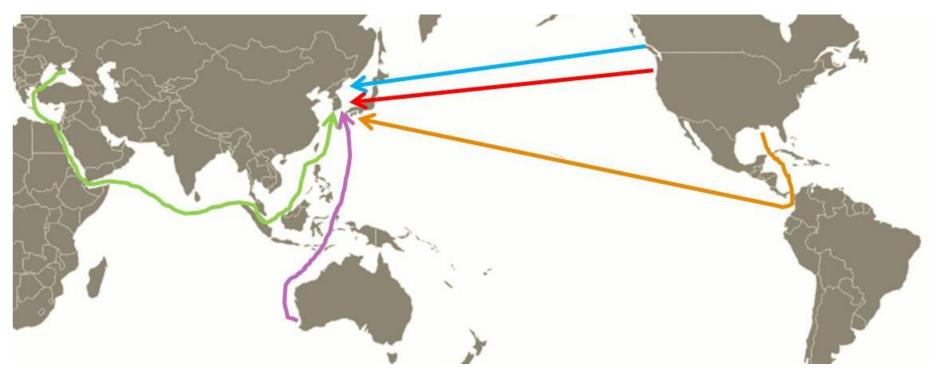


Soft White Prices





Korean Millers View



Portland			
HRS 14.0 \$8.44 HRW 11.5 \$6.78	<u>Vancouver, BC</u> CWRS 13.8 \$7.43	Perth, Australia	Black Sea Ukraine \$5.25
SW Unspec \$6.59 SW 10.5 \$6.59	CPS 11.2 \$6.02 CWSWS \$5.50	APW \$5.85 ASW \$5.58	New Orleans
SW 9.5\$7.05WW\$6.80			SRW \$5.77
	-		U.S. WHEAI

ES

Questions

Contact:

Blake Rowe, Chief Executive Officer browe@oregonwheat.org

Amanda Dalton, Lobbyist <u>amanda@daltonadvocacy.com</u>

Oregon Wheat Growers League 115 SE 8th Pendleton, OR 97801 541-276-7330

