
#### Department of Human Services

#### 2017 Joint Ways and Means Subcommittee on Human Services Child Welfare Programs

Clyde Saiki, DHS, Director Lena Alhusseini, Child Welfare, Director April 3 and 4, 2017





#### **Presentation Outline**

- Child Welfare Program Mission and Goals
- Who we serve
- Overview of services
- Priorities
- Budget Overview



Key Performance Measures



#### Our Mission

Keeping children safely at home whenever possible. Providing safe and appropriate placements for children that cannot remain at home.





### Goals & Operating Principles

Safety for all Oregon's children

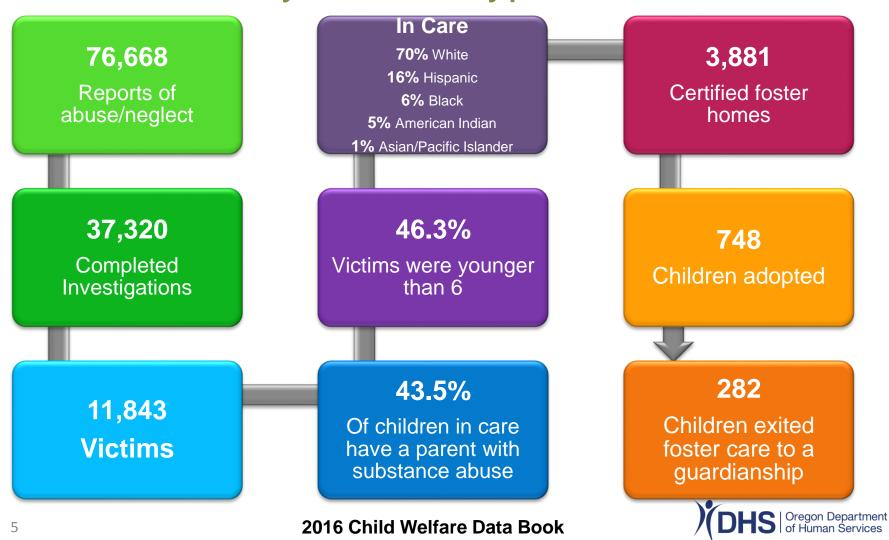
 Engage communities and partners to better support children and families

- Ensure equity and respect culture
- Recruit and support foster parents and partners

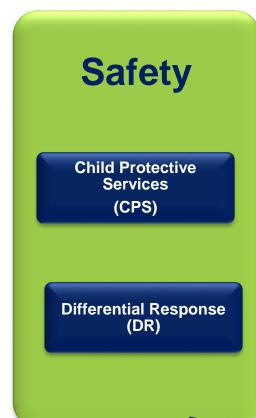




# In 2016, a total of 11,191 children spent at least one day in some type of foster care



#### Child Welfare Services



### Well-Being

**Foster Care** 

**Treatment Services** 

Independent Living Program (ILP)

Health and Wellness Program

Homeless & Runaway Youth

#### **Permanency**

Adoption/Guardianship Services

IV-E Waiver (LIFE)

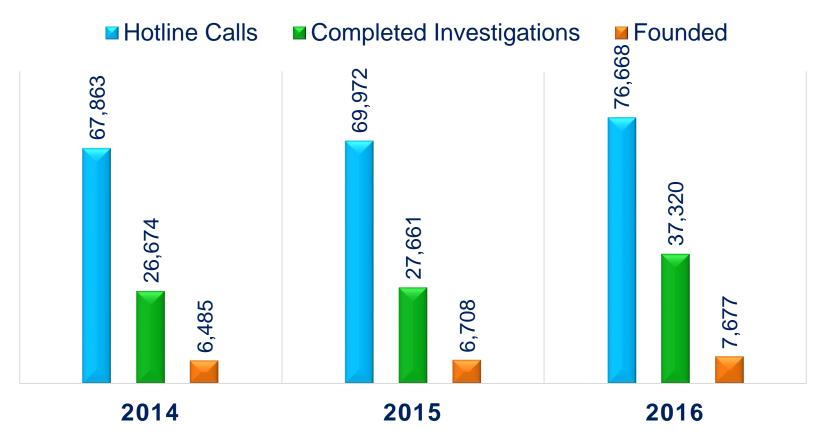
**Post Adoption Services** 

**Interstate Compact** 

Federal Policy Planning & Resources



#### Child Protective Services



DHS does not investigate every call that comes in only those that rise to the level of abuse and or neglect.

**Child Welfare Data Book** 



#### Differential Response

#### "Safe Children - Strong, Supported Families"

Differential response is a redesign of the child welfare system's front end that allows more than one path for intervention with families with a screened in report of abuse or neglect.






#### Differential Response

- More children safely at home with parents
- Fewer children in foster care
- Partner with families
- Reduce disproportionality
- Reduce re-reports
- Reduce abuse





#### Child Welfare Services



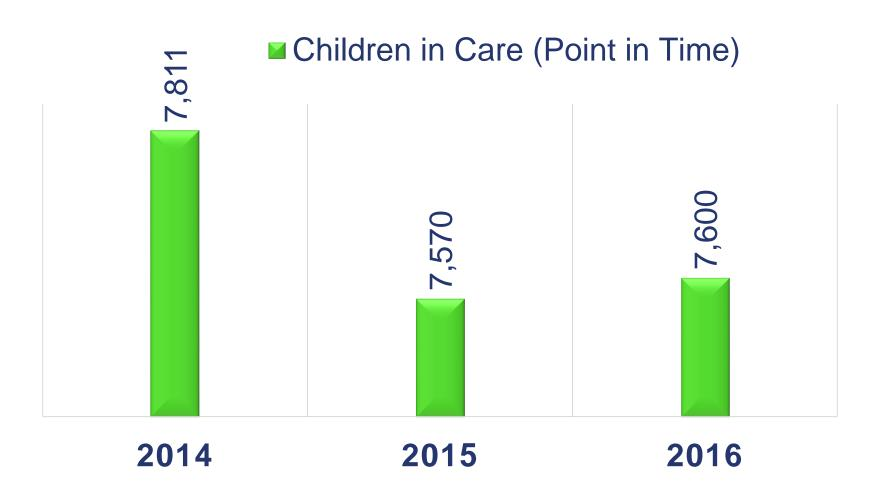




Federal Policy Planning & Resources



### Foster Care Population



**Child Welfare Data Book** 



#### Family Foster Homes



**Child Welfare Data Book** 



# Treatment Services Behavioral Rehabilitation Services

Behavioral Rehabilitation Services (BRS) is a higher level of care that provides the skill development necessary for children with debilitating emotional and behavioral challenges to return home or move to a less intensive level of care and to ultimately achieve permanence.

#### **Challenges**

- Safety
- Capacity
- Rates





### Well-Being

**1,359** youth received Independent Living Program **Services** provided by **19** contracted community-based providers.

**9,354** Homeless and Runaway Youth app **Downloads** in 2016.

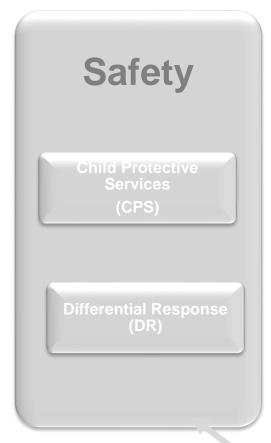
1915 children received in home nursing assessments through the Health and Wellness Program







#### Child Welfare Services







Federal Policy Planning & Resources



#### Permanency

**2,133** (58%) of the children leaving foster care were **Reunited** with their families.

748 children had Adoptions finalized.

**364** (90%) of the children adopted also had **Siblings** adopted by the same family as one or more siblings.

**3,321** (82%) of the siblings groups in care were placed with the **Same** family as one or more siblings





### Permanency

600 case planning meetings through Leveraging Intensive Family Engagement (LIFE) with 127 parents working with parent mentors

282 children exited foster care to a Guardianship.

101 Oregon placements and 142 outgoing; Interstate Compact for the Placement of Children (ICPC).

1,688 total contacts through Post Adoption Services, training 431 adoptive parents



### Service Delivery Structure



### Moving in the Right Direction

- New Worker Training Redesign
  - Implemented Foster Parent Support Line
    Apps for runaway youth and foster parents
- Community Partnerships
- Health and Wellness Program
- Licensing and Safety Review Team
- Title IV-E Waiver (LIFE)











### Centralized Screening

Screeners housed together with screening managers 24 hours a day 7 days a week will best meet our values and service goals:

- Child Safety
- Effective, efficient services
- Customer confidence
- Standardization
- 24/7 Live Customer Service
- Honoring community relationships



# Community Engagement and Partnerships

Family Support Centers

Strong relationships with our Child Caring Agencies

(CCAs)

Public/Private Partnerships

Differential Response



#### Staff Challenges



#### Reality for Our Staff

- Life and death decisions
- Trauma for children and families
- Demanding caseloads
- Traumatic stress
- Personal stress
- Lack of resources
- Insufficient time



**Turnover is Costly** (Oregon 23%)

Cost for each worker leaving an agency is \$54,000

(Courtesy of National Child Welfare Workforce Institute)

#### Department of Justice Representation

#### House Bill 2345 and Senate Bill 525

proposes consistent, high quality legal representation for the Oregon's children, parents and the Department of Human Services (DHS).





### Child and Family Services Review

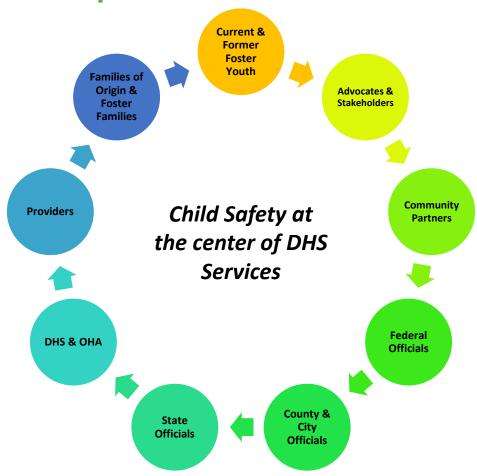




# Child Safety in Substitute Care Independent Review



### Unified Child and Youth Safety Implementation Plan





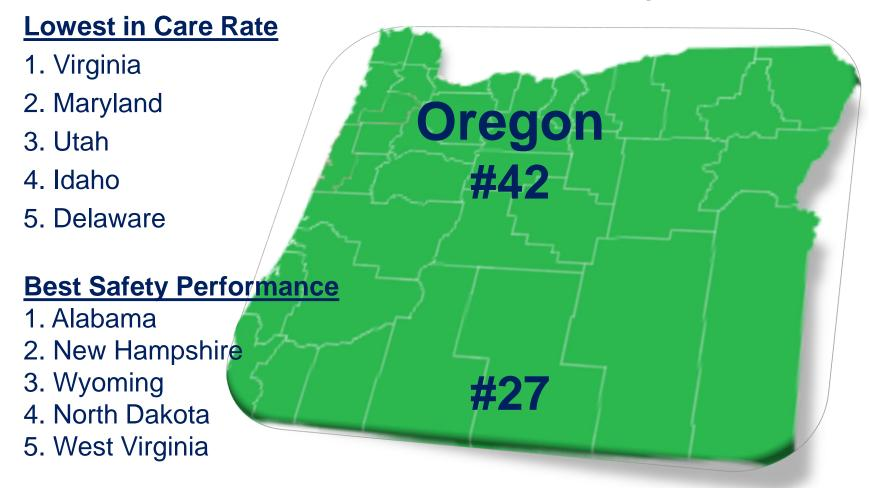
### How Oregon Child Welfare Ranks?

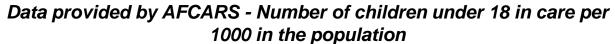
Key Indicators	National	Oregon
In Care *rate of children under age 18 in care per 1,000 children under the age of 18 in the general population	Rate 5.4	8.9
Kinship Care	Average 30%	32%
Permanency within 12 Months of Entering Care	Standard 40.5%	40%
Recurrence of Maltreatment in 12 Months	Standard 9.1%	11%

Comparison data provided by Casey Family Programs using National AFCARS and NCANDS data provided by NDACAN



### **Child Welfare Nationally**







#### **Priorities**

Safe and swift response to abuse in care

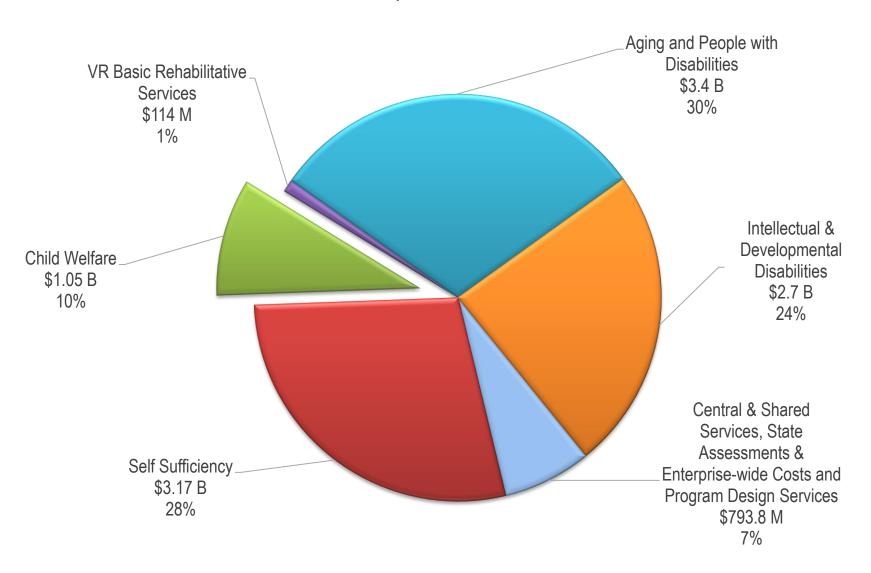
 Partner with community to ensure safe and appropriate levels of care for children

- Safe and equitable reduction in the number of children in foster care
- · Recruit, retain and support staff
- Continuing to invest in technology

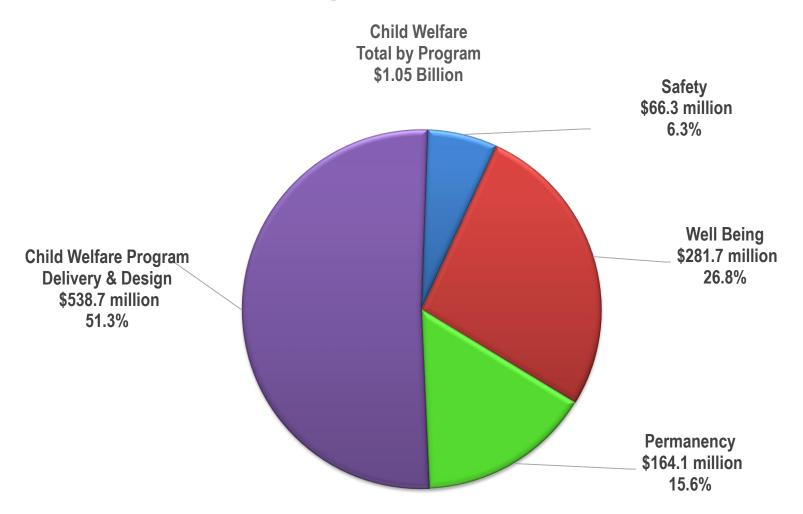




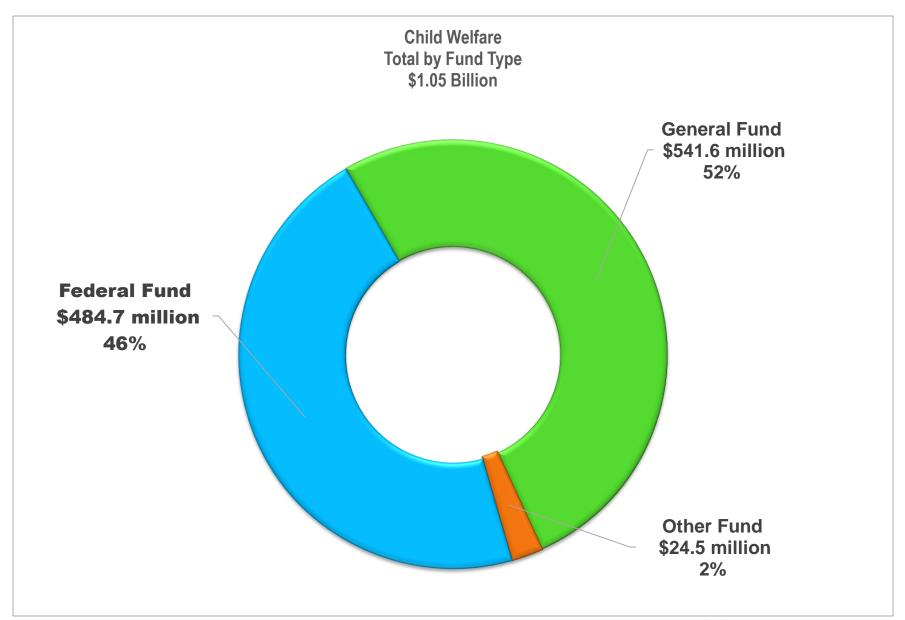
#### Department of Human Services 2017-19 Governor's Budget Total Fund by Program Area \$11.26 Billion



### **Budget Overview**

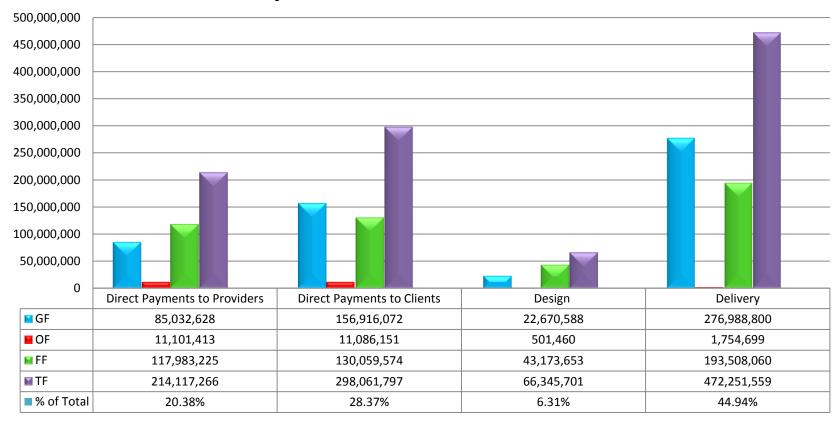






# DHS CW Direct Payments and Services 2017-19 GB

#### **Department of Human Services**



Note: 93.69% of budget is direct services or direct payments to clients or providers

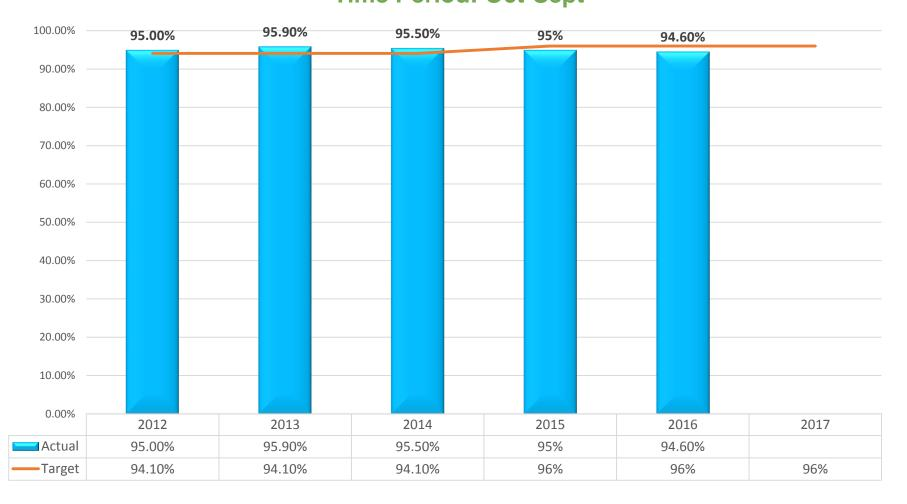


### Key Performance Measures

- Absence of Repeat Maltreatment
- Timely Reunification
- Timeliness of Adoption Legally Free
- Disparity in foster youth achieving permanency within 2 years by race/ethnicity
- Children Served by Child Welfare Residing in Parental Home

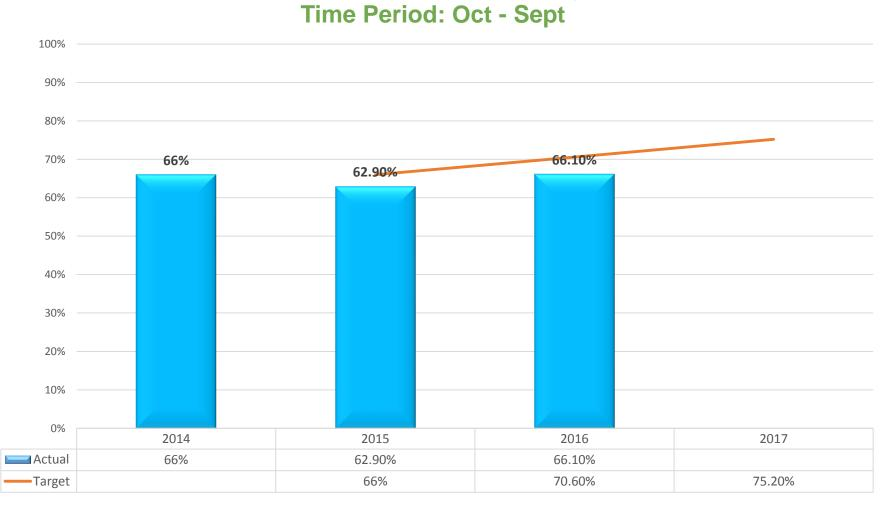


# KPM 7 ABSENCE OF REPEAT MALTREATMENT The % of abused/neglected children who were not subsequently victimized within 6 months of prior victimization. Time Period: Oct-Sept



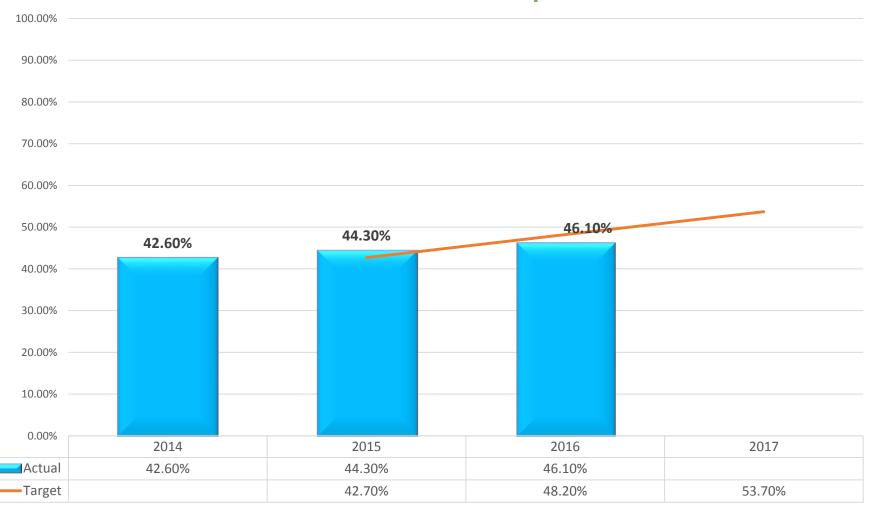


# KPM #8 TIMELY REUNIFICATION The % of foster children exiting to reunification within 12 months of foster care entry.



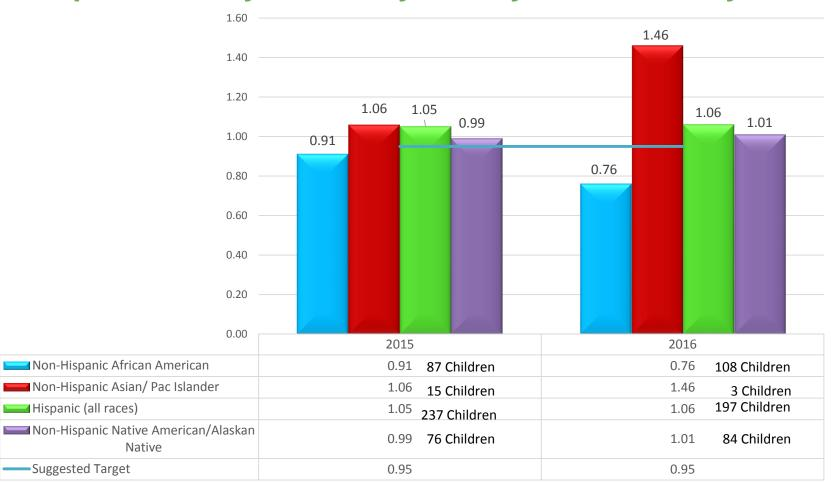


## KPM #9 TIMELINESS OF ADOPTION ONCE LEGALLY FREE % of Legally free children adopted in less than 12 months Time Period: Oct - Sept

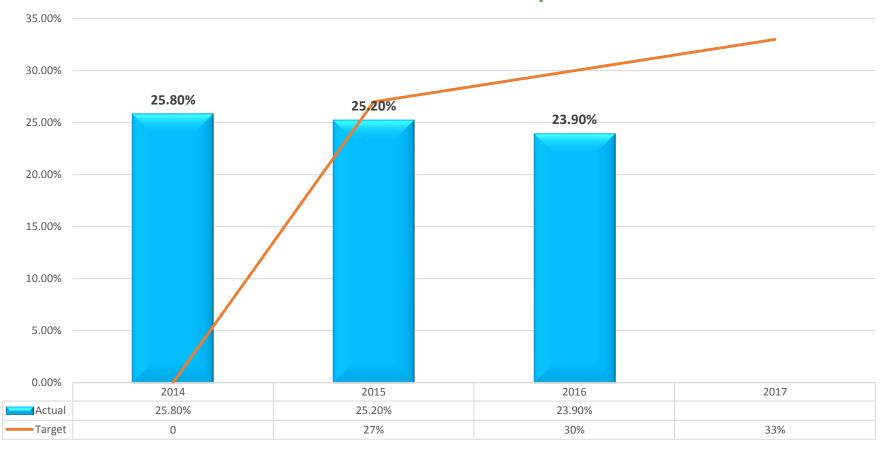




# Proposed: KPM #18 Disparity in foster youth achieving permanency within 2 years by race/ethnicity



# KPM #19 CHILDREN SERVED BY CHILD WELFARE RESIDING IN PARENTAL HOME - The percent of children served in Child Welfare on an average daily basis (In Home and Foster Care) who were served while residing in their parent's home. Time Period: Oct-Sept





### Contacts

#### Lena Alhusseini, Director Child Welfare

(503)945-6627 Lena.Alhusseini@state.or.us

Up Next:

April 5 – Public Testimony

April 6 – Central Services



#### Child Welfare Data Book

https://www.oregon.gov/DHS/CHILDREN/CHILD-ABUSE/Pages/Data-Publications.aspx

#### **Oregon Child Welfare Data Set**

https://rom.socwel.ku.edu/Oregon\_Public/MyHome.aspx

