### Department of Human Services

# Vocational Rehabilitation Overview Ways and Means Human Services Subcommittee March 2017

Trina M. Lee, Director, Vocational Rehabilitation Clyde Saiki, Director, DHS





# Today's Presentation

- Mission, Goals & Objectives
- Why VR Matters
- Services
  - Who, how we serve, and service delivery
- Accomplishments
- Challenges
- Key Performance measures
- Budget



### **VR's Mission**

# Assist Oregonians with disabilities to achieve, maintain, and advance in employment and independence





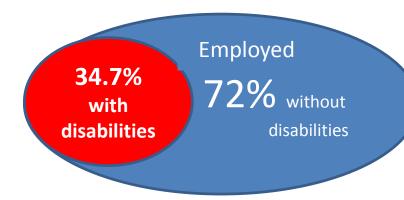






# Why Vocational Rehabilitation matters

**350,586**working age
Oregonians
with
disabilities



16,486 VR assisted in 2016






### **CUSTOMER-RELATED OBJECTIVES**



Youth Programs

**Customer Experience** 

Employer Engagement Model







Types of Consumer Services

(2016)

Supported Employment 755 people



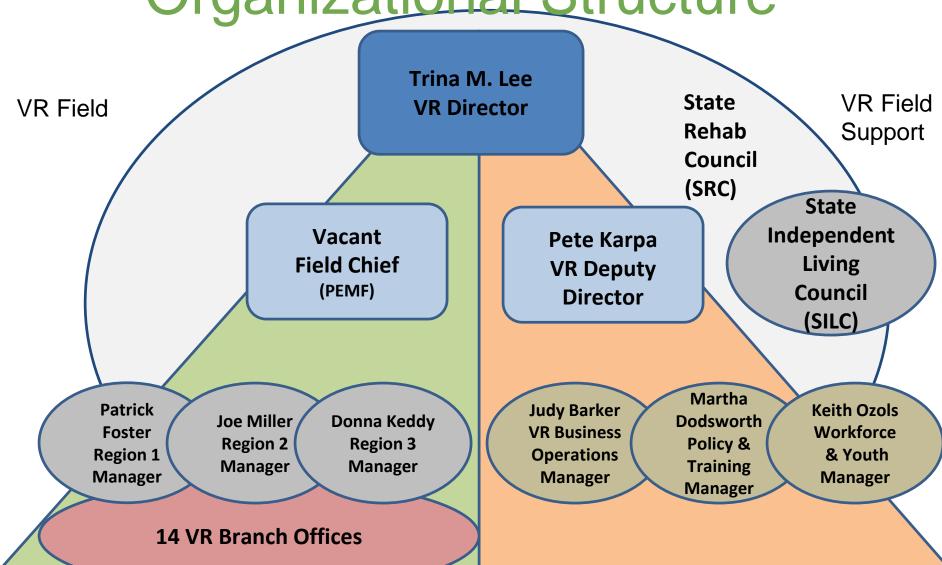
Youth Transition
Program
4,225 youth

Basic Services 13,980 people

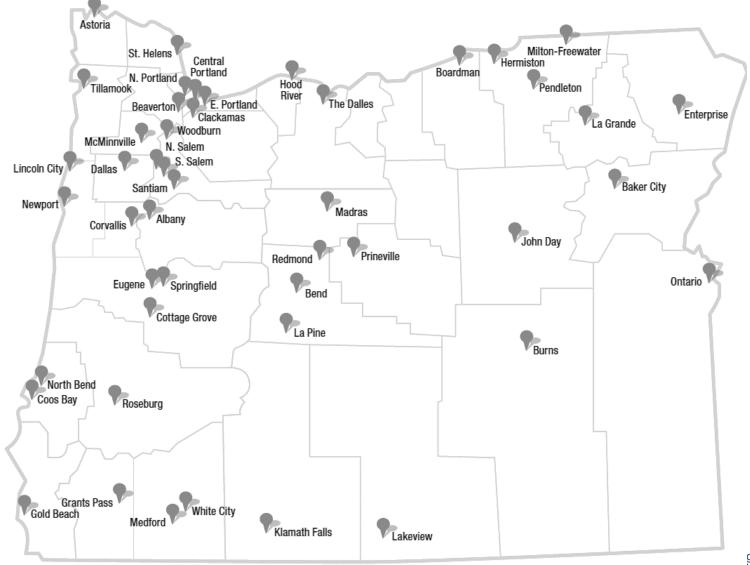
Independent Living21,158 people



Organizational Structure



# **VR Field Offices**



## Meet Rusty...

- He wanted to make more of his life.
- He now has the job of his dreams passing on knowledge in the trucking industry.
- He teaches the 220-hour commercial driving course at Klamath Community College.





### Meet Amelia...

- Realized her vocational dreams with the help of VR
- Youth Transition Program (YTP)
   Student
- Helped her balance work and school
- One of the first YTP students hired at Legacy Health.





### Meet Nick.....

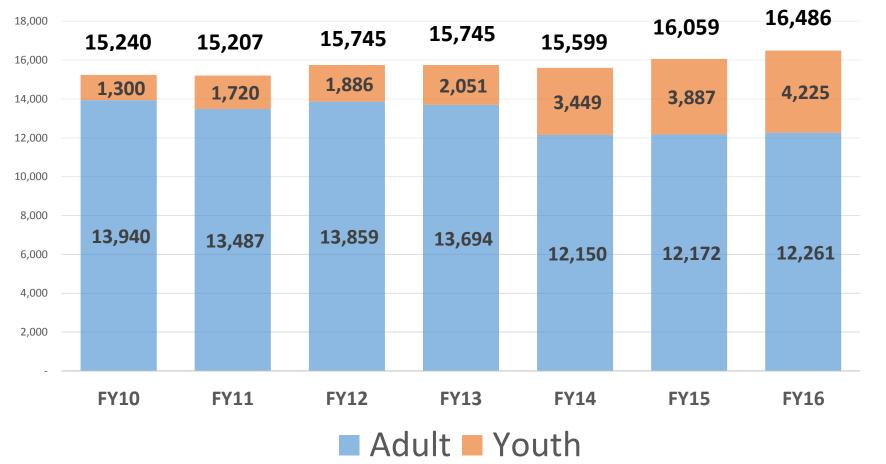
- Experienced and skilled welder
- Has used VR services several times since high school
- Selmet, Inc. a great match
- Being an ambassador for the trade to others at the School for the Deaf.
- Future goals:
  - Lead a team of individuals
  - Retire from this company





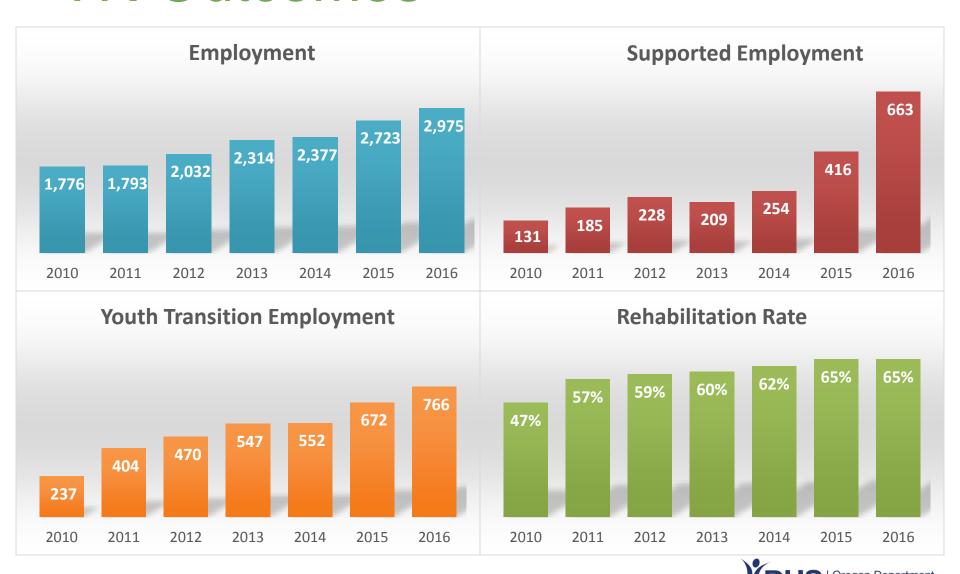
# Oregonians served



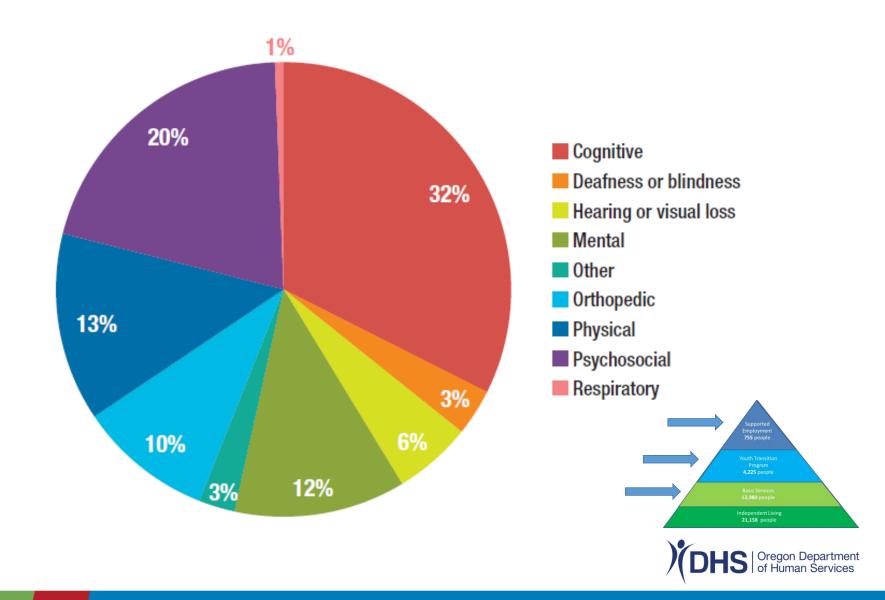




# **VR Outcomes**

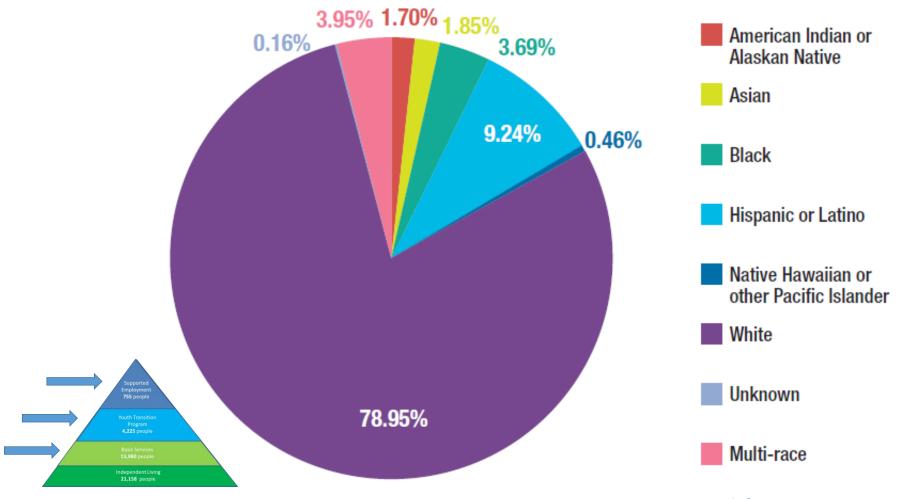


### VR Consumer demographics: Disabilities



**VR Consumer demographics** < 16 0.08% >70 Gender Age 0.09% 1.02% 60-69 Male 7.06% 16-19 11.14% 50-59 19.96% 45.15% 20-29 24.56% Female 54.76% 40-49 18.36% 30-39 17.81% Not Disclosed

# VR Consumer demographics: Race/Ethnicity





### The VR Process

60 days

90 days



### **Application**

- Intake
- Workshops
- Record Review
- Medical/ **Psychological Evaluations**
- Work assessment or Trial Work

### **Eligibility**

- Vocational and interest testing
- More VR Workshops
- **Evaluate** barriers
- Interests & capacities
- Research Jobs
- Job shadow and informational interviews
- Narrow choices

7,507

Plan

- Choose job goal
- Decide services needed to achieve goal
- Write and sign Individual Plan for **Employment**
- Proceed with plan services to achieve job goal

5,514

### **Program** Exit

- Obtain employment
- Achieve successful employment
- File closed as rehabilitated
- Provide supports

### Performance Metrics

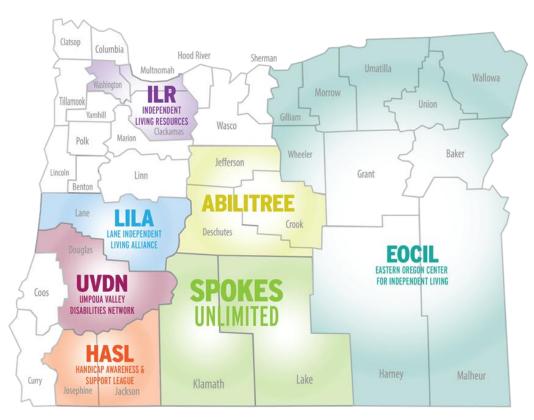
- Job Retention
  - 2nd Quarter
  - 4<sup>th</sup> Quarter
- Median Wage
- Credential Attainment
- Skill Gain
- **Employer** Satisfaction

8,234

2,975

DHS Oregon Department of Human Services

# Centers for Independent Living (CIL)





# **<u>5 Core</u>** Independent Living Services:

- Information & Referral
- Peer Counseling
- Independent Living Skills Training
- Systems Advocacy & Self-Advocacy Support
- Transition to Community Life (Youth & Adults)



## **VR Services for Employers**

- Employer engagement activities
  - Live resume
  - Meet business
  - Tapping Fresh Talent Job Fair
  - Options Conference
- Workforce training and supports
- Diversity and inclusion consultation and support
  - Disability awareness
  - Americans with Disabilities Act
  - 503 compliance support
  - Accommodation assessment and support





### **VR and Workforce**

- WIOA requires VR to be part of the Workforce System
  - Oregon Workforce Investment Board
  - Local Workforce Development Boards
  - Provide Services to Businesses
- Goals:
  - Create Access
  - Expand Capacity
  - Be a Resource





# Accomplishments 2015-17

- VR Program Goals, Objectives & Structure
  - Created/updated due to WIOA Requirements
- State Rehab Council & SILC partnership
- Comprehensive Statewide Needs Assessment
- <u>2016:</u>
  - Served 16,486 Oregonians
  - 2,975 rehabilitations (jobs)
    - 766 Youth
    - 663 Supported Employment
  - Lane v Brown
    - 143 jobs Goal 130
    - 80% youth with plans Goal 50%



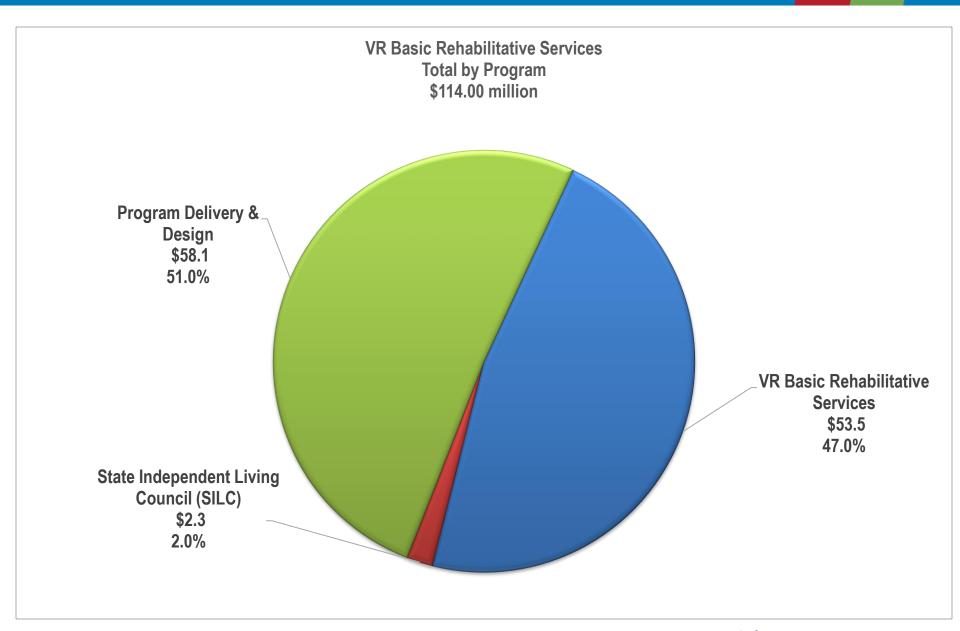


# Challenges for 2017-19

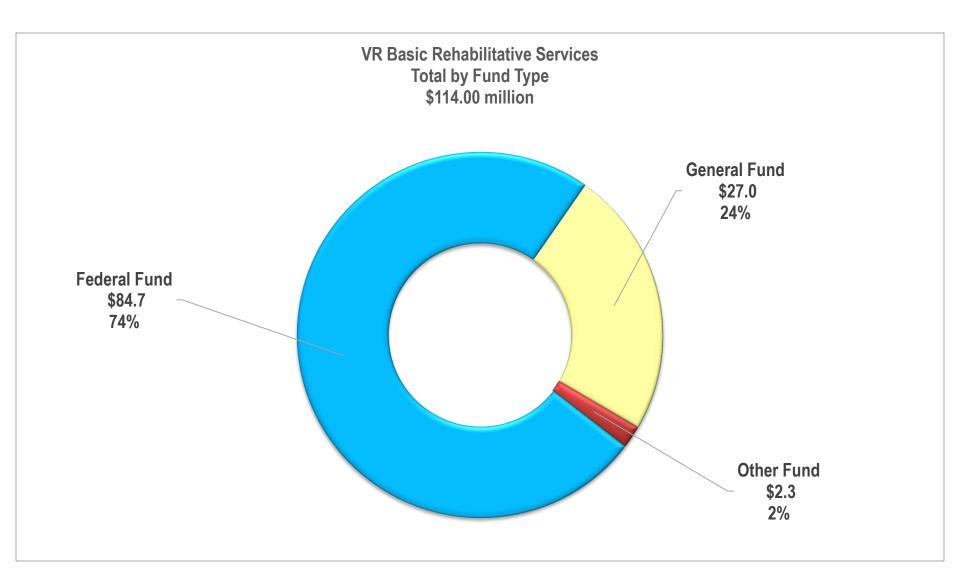


- RSA Monitoring (Fall 2017)
- Full Implementation of WIOA
- Possible of going into Order of Selection:
  - Reasons: funding, staff, capacity
  - Oregon's decisions:
    - At risk of losing a job (exempt)
    - 4 to 3 categories
      - Severity of disability
      - Number of functional limitations
      - Number and length of services
  - Contingency Planning Being prepared





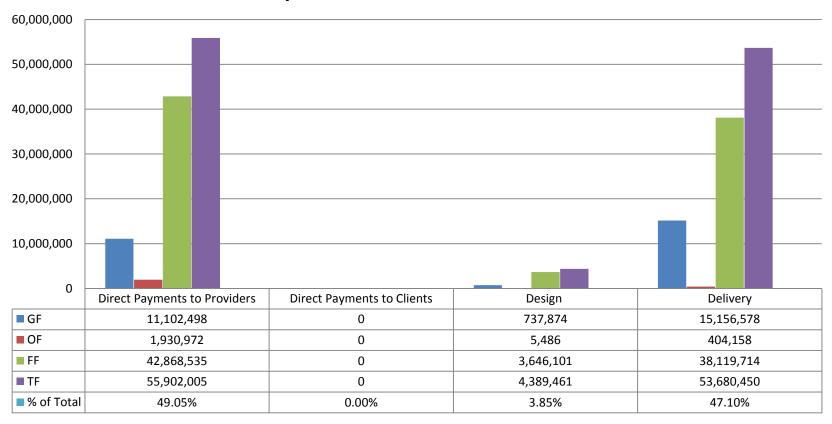






# DHS VR Direct Payments and Services 2017-19 GB

### **Department of Human Services**



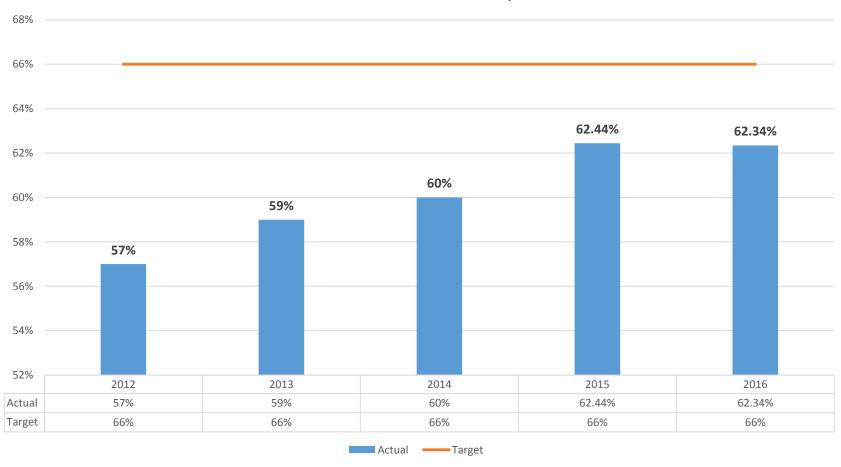
Note: 96.15% of budget is direct services or direct payments to clients or providers



### KPM #1 OVRS CLOSED - EMPLOYED

The percentage of Office of Vocational Rehabilitation Services (OVRS) consumers with a goal of employment who are employed.

Time Period: Oct - Sept





## Vocational Rehabilitation summary

Mission: Assist Oregonians with disabilities to achieve, maintain and advance in employment and independence

- Part of the State's workforce system that meets the needs of a complex population
- Oregon VR has a dual customer model
- VR has made some dynamic changes to the program due to WIOA
  - VR has a set of Goals and Objectives to focus the work
  - VR has built an Organizational structure to support WIOA
  - New focus areas
- Increased performance outcomes/measurements



### **Coming Up:**

- Public Testimony
  - March 28th
- Self Sufficiency Program
  - March 30th
- Child Welfare
  - April 3 & 4th

# THANK YOU

Department of Human Services <u>www.oregon.gov/dhs</u>

Safety, Health and Independence for all Oregonians

