2017 - 2019

GOVERNOR'S BUDGET

Oregon Employment Department



Agency Overview





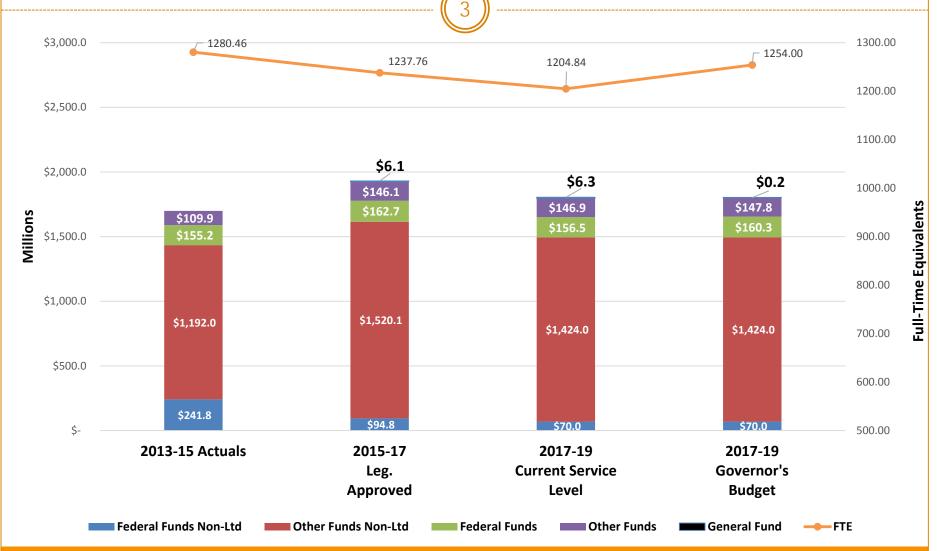
Agency's emerging issues

- As the economy strengthens, the agency receives fewer federal funds. Lowest unemployment rates historically: rates fell from the recessionary high of 11.9 percent in early 2009 to 5.0 percent in late 2016
- Businesses struggle to find qualified workers
- Connecting training to jobs
- Job growth in Oregon is greater than the job growth nationwide
- Core technology systems are aging and are in need of replacement



Expenditure History + 2017-19 Governor's Budget



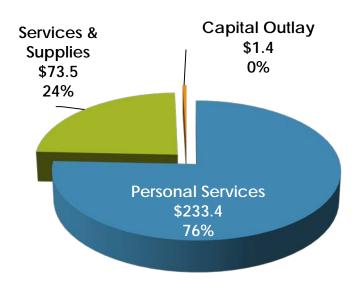


2017-19 Governor's Budget

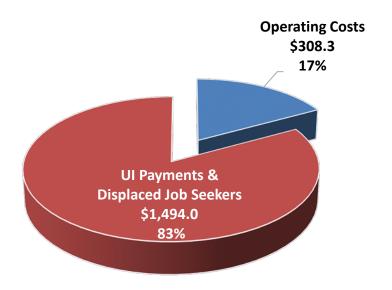


 $\left(4\right)$

Agency's Operating
Expenditures by Category
(in millions)



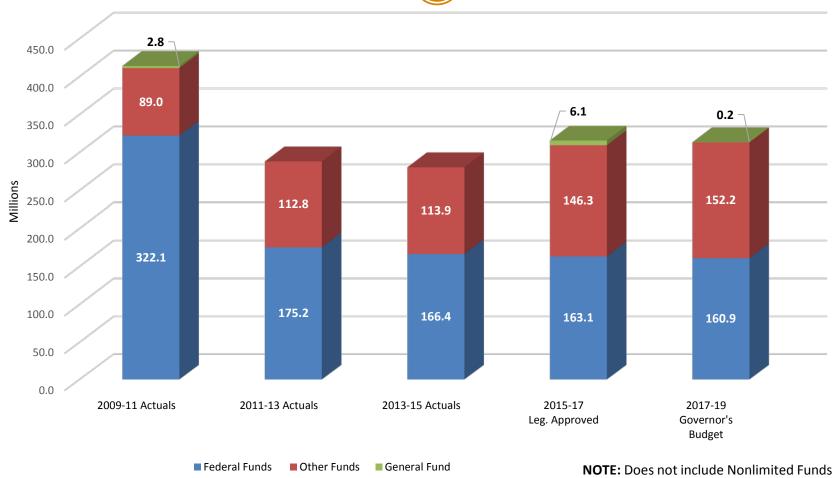
Agency Budget Expenditures
Budget by Major
Cost Categories (in millions)



Revenue History







2017-19 Governor's Budget





Investments

- Establishing permanent and limited duration positions to work with the Trade Act Program
- Provide \$6.6 million Other Funds expenditure limitation to modernize the business and information technology processes
- Establish positions to integrate the Opportunity Tax Credit Program into Oregon's business community and Workforce Development System
- Establish limited duration positions to assist with the interagency contract with the Department of Human Services

Statewide adjustments

 Updates to the DAS Price List and State Government Services Charges

2017-19 Governor's Budget/Revisions



$\overline{7}$

Reductions

- Abolish three IT security positions, in turn these positions would be security positions established within DAS OSCIO
- Eliminate General Fund Special Payments to the Oregon Talent Council and establishes a limited duration position to wind the program down.