#### Oregon Juvenile Court Improvement Program Strategic Plan

State Name: Oregon

Date Strategic Plan Submitted: February 28, 2012/Updated: 8/29/14
Timeframe Covered by Strategic Plan: Federal Fiscal Years 2012 -2016

Mission of the Juvenile Court Improvement Program (JCIP): Raising the profile and priority of child abuse and neglect cases in Oregon

courts.

**Oregon's Overall CQI Approach:** Oregon's JCIP program has been practicing CQI principles and activities since the FY 2005 creation of our local model court teams. JCIP model court teams are county-level, judicially lead, multidisciplinary teams committed to improving local practices and thereby improving outcomes for children in foster care.

JCIP staff provides training, technical assistance and support to local multidisciplinary model court teams. JCIP staff participate in local model court meetings to help teams assess county practices, prioritize initiatives, review and understand data reports, and identify measures and track progress. These meetings allow JCIP staff to provide suggestions, ideas, and contacts for strategies that have worked in other jurisdictions. Each year at our statewide summit, JCIP identifies several counties to highlight successful local strategies and promising initiatives. These presentations are usually done by a multidisciplinary local team so participants can learn about the role their entities have in these efforts.

JCIP provides quarterly reports to all court administrators, presiding judges, juvenile court judges, and court staff. These reports are a periodic reminder to monitor local efforts with the Oregon Judicial Department's (OJD) statewide measures. When these reports are distributed, JCIP responds to calls from local jurisdictions with questions, comments, or requests based on their data. JCIP staff create specialized reports to help local model court teams monitor specific initiatives. The quarterly reports are shared with model court teams at the local level, providing opportunities for local teams to review data, discuss how strategies were implemented, and make modifications to practices as necessary.

At the state level, data and activities are shared with the JCIP Advisory Committee and various workgroups or committees. This sharing of data and strategies provides an opportunity for other entities to provide input and suggestions. Additionally, this information is used to inform decisions that planning committees make when developing conference agendas for stakeholders.

WHAT IS AN OREGON MODEL JUVENILE COURT TEAM? Oregon Model Juvenile Court Teams remove barriers to permanency by changing the ways juvenile court communities process and respond to child abuse and neglect. Teams are:

- Mission driven. Teams work from a common understanding about the goal of state intervention into the lives of children and families.
- Collaborative. Teams are organized around local juvenile courts but include decision makers from each profession that participates in juvenile court proceedings.
- Experimental. Model Juvenile Courts are laboratories for discovering new ways to eliminate barriers to permanency. Teams act as learning organizations, questioning existing practices and seeking the best strategies for improvement.
- **Developmentally appropriate.** Teams work on the stages of court improvement that match their community's experience.
- Data Driven Teams work to accurately track

#### Outcome #1: Improved judicial practices and performance in juvenile dependency cases.

Need Driving Activities & Data Source: Since the initiation of JCIP in 1995, Oregon has dedicated grant resources for judicial education emphasizing the importance of permanency for children, timely and complete court proceedings, and active case-flow management to shorten the court process and improve outcomes. The cumulative impact of five years of budget reductions for Oregon courts has resulted in reduced public service hours, court closure days, and the near elimination of judicial education funding. JCIP educational activities for juvenile court judges is now the only opportunity that many of these judges have to share bench experiences with other judges, learn best practices for managing dependency cases, and gain information on child development and family issues. During 2011, JCIP conducted its third statewide assessment of juvenile dependency case processing in Oregon courts. The results of the 2011 Reassessment, which includes comparisons with earlier assessments and recommendations for future court improvement efforts, is a key source of information that drives each of the projects and activities of this strategic plan. Additionally, recent Court of Appeals decisions, particularly as they relate to the sufficiency of juvenile court judgments, and OJD's efforts to develop and implement Oregon eCourt have supported JCIP efforts to increase the number of local courts using the JCIP- developed Model Dependency Judgment Forms and more consistent statewide practices. JCIP's quarterly Juvenile Dependency Performance Measure Reports, conference evaluations, and the Oregon Department of Human Services (DHS) on-line monthly data reports are all important data sources that help us to monitor and measure our efforts.

Measurable Objective: Increase number of courts using legally sufficient dependency judgment forms and maintain (or increase) timeliness measures: Time to Jurisdiction, including % of cases not meeting the timeline that have a documented good cause finding for the delay. Time to First Permanency Hearing Time to Resolution of TPR **Strategic Category:** Capacity Building Court Function Improvement Systemic Reform CIP **Activity or Project Target** Feedback Collaborative Timefram **Anticipated Outputs and** Funding **Data Source** Vehicle **Description Partners Results of Activity Improvement** e

Stream

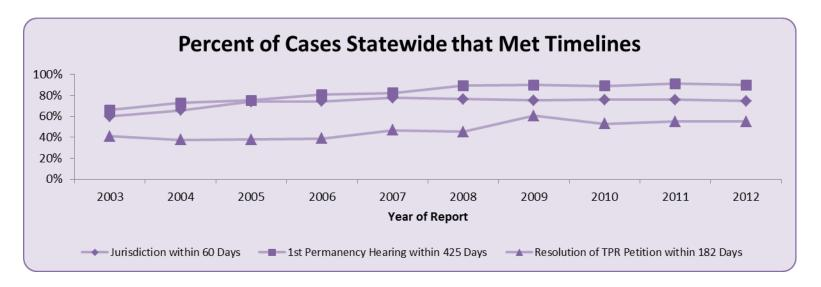
Activity or Project Description	CIP Funding Stream	Collaborative Partners	Timefram e	Anticipated Outputs and Results of Activity	Target Improvement	Data Source	Feedback Vehicle
Develop and deliver annual "Through the Eyes of a Child" Conference for Oregon judges who handle dependency cases.	Basic     Training     Data	<ul> <li>Judges</li> <li>Citizen Review Board (CRB)</li> <li>Tribes</li> <li>DHS</li> <li>Attorneys</li> <li>CASA</li> </ul>	Annually - Ongoing	<ul> <li>Annual 2-day conference for 60 judicial officers.</li> <li>Agendas include sessions on state and national priorities, case flow management, law updates, and performance measures.</li> <li>Each judicial officer will identify 3 sessions that will help them in their daily work.</li> </ul>	<ul> <li>Increase % of TPR petitions resolved in 182 Days or less to 70% by FY 2016.</li> <li>Maintain timeliness of jurisdiction and 1<sup>st</sup> permanency hearing performance despite current budget reductions and closures.</li> </ul>	<ul> <li>JCIP data reports</li> <li>DHS on-line data</li> <li>Conference evaluations</li> </ul>	JCIP staff will share data with judges and JCIP AC; feedback will be incorporated into CQI process; results will inform future conference agendas.
Maintenance of JCIP Model Dependency Judgment Forms and Juvenile Dependency Benchbook (updates & revisions)	• Basic • Data	<ul><li>Judges</li><li>DHS</li><li>Attorneys</li></ul>	Annual Updates - Ongoing	Forms Committee (including JCIP staff, judges, and DHS staff) annually review, update and distribute legally sufficient juvenile dependency forms and benchbook.	<ul> <li>Increase use of legally sufficient dependency judgment forms to 36/36 counties by FY 2016.</li> <li>Decrease Appellate Court reversals due to insufficient judgments.</li> </ul>	<ul> <li>Surveys</li> <li>File reviews</li> <li>Quarterly reports</li> <li>IV-E/CFSR data</li> </ul>	JCIP staff will share data with judges and JCIP AC; feedback will be incorporated into CQI process; results will inform work of forms committee.
Training, TA, and consultation on the implementation and use of the Model Dependency Judgment Forms	Basic     Training	<ul><li>Judges</li><li>Court staff</li><li>DHS</li><li>Attorneys</li></ul>	Ongoing	<ul> <li>Improved court hearings and consistent statewide practice by providing hands-on consultation and TA in six courts annually.</li> <li>Improved consistent statewide practice by providing consultation and TA to local courts when forms issues are identified by stakeholders, DHS, CRB, and Appellate Courts</li> </ul>	<ul> <li>Increase use of legally sufficient dependency judgment forms to 36/36 36 counties by FY 2016.</li> <li>Decrease Appellate reversals due to insufficient judgments.</li> </ul>	<ul> <li>Surveys</li> <li>File reviews</li> <li>quarterly reports</li> <li>IV-E/CFSR data</li> </ul>	JCIP staff will share data with judges and JCIP AC; feedback will be incorporated into CQI process focusing on local court performance; results will inform work of local courts.

Activity or Project Description	CIP Funding Stream	Collaborative Partners	Timefram e	Anticipated Outputs and Results of Activity	Target Improvement	Data Source	Feedback Vehicle
Increase opportunities for judges to participate in Webinars / On- Demand Training	Basic     Training     Data	<ul><li>Judges</li><li>Court staff</li><li>DHS</li><li>Tribes</li><li>Attorneys</li></ul>	Ongoing  September 2015	<ul> <li>Develop and/or distribute four juvenile dependency focused online training programs annually.</li> <li>Reconfigure JCIP website to better organize and catalog materials so needed information is easily retrieved</li> </ul>	Annually increase % of dependency court judgments that include documented well-being findings.	<ul><li>Surveys</li><li>File reviews</li><li>DHS data</li></ul>	JCIP staff will share data with judges and JCIP AC; feedback will be incorporated into CQI process focusing on local court performance; results will inform work of local courts.
Support judicial officer and JCIP staff attendance at state and national conferences.	Basic     Training     Data	<ul><li>Judges</li><li>Court staff</li><li>Tribes</li><li>DHS</li></ul>	Ongoing	Each year, eight individuals (judicial officers and staff) will participate in a state or national level conference designed to improve their practices in child abuse and neglect cases.	<ul> <li>Annually increase % of dependency court judgments that include documented well-being findings.</li> <li>Increase use of legally sufficient dependency judgment forms to 36/36 counties by FY 2016.</li> </ul>	<ul> <li>Event Registrations</li> <li>Surveys</li> <li>File reviews</li> </ul>	JCIP staff will share data with judges and JCIP AC; feedback will be incorporated into CQI process focusing on local court performance; results will inform work of local courts.

Activity or Project Description	CIP Funding Stream	Collaborative Partners	Timefram e	Anticipated Outputs and Results of Activity	Target Improvement	Data Source	Feedback Vehicle
Coordinate Juvenile Court Staff and Judicial Officer Workload Study	• Data	<ul> <li>Judges</li> <li>Court staff</li> <li>National Center for State Courts</li> </ul>	September 2015	Report detailing differences in allocation of resources to juvenile cases across the state, and detailing the judicial officer and staff resources necessary to conduct high-quality court proceedings on juvenile cases	Increased understanding by presiding judges and court administrators of the time and resources needed to conduct high-quality court proceedings on juvenile cases	<ul> <li>Workload surveys</li> <li>Court observation</li> <li>Interviews</li> </ul>	JCIP staff will engage judges and court staff in the workload study process, will disseminate results to judges and court staff, and will communicate with judges and staff about whether future resource allocations that better reflect the juvenile workload in courts across the state.

#### Narrative (Description of status of project as related to the outcome upon onset of funding):

Timeliness was one of the earliest targets for court improvement efforts in Oregon and is closely measured and monitored. Oregon currently tracks three timeliness measures: time to jurisdiction, time to first permanency hearing, and time to resolution of termination of parental rights (TPR) petitions. These timeliness measures have been identified in the literature as keys to assessing court practice (Flango & Kauder, 2008). Oregon started with the Time to Jurisdiction measure in 2000. JCIP began measuring the time to first permanency hearings in 2003. JCIP developed the time to resolution of the TPR petition in 2008. Unlike the strategic rollout of the previous measures, this report was simply provided to the trial courts. The table below shows the percent of dependency cases statewide that met these timelines over the past ten years.



The 2011 Reassessment paid close attention to the courts' newer review obligations related to foster children's well-being while in care. Well-being findings are findings related to a child's social and emotional health, their education, and their transition plan. The Oregon Legislature statutorily mandated these findings in recognition of the fact that children need to be more than just safe in foster care, they also need to be prepared for adulthood. Oregon courts are now responsible for monitoring the number of school placements, visits with parents and siblings, and face-to-face visits between caseworkers and children. For older youth, the court is also required to monitor their progress towards high school graduation and transition to independence.

Percent of Court Reviews with Documented Well-Being Findings									
Reassessmen	% of Judg	% of Judgments with findings on							
t Study	Placement	Placement   Visits with   Visits with   Schooling   Caseworker   Progress to							
Counties	S	Parents	Siblings		Contacts	Graduation			
2011 Total	72%	60%	53%	58%	68%	55%			

#### **Annual Update Year #1:**

#### DEVELOP AND DELIVER ANNUAL "THROUGH THE EYES OF A CHILD" CONFERENCE FOR OREGON JUDGES WHO

**HANDLE DEPENDENCY CASES:** Fifty-five judges attended the conference and forty-five (82%) completed the online evaluation. Respondents were asked to identify the three sessions which provided the information that will help them most in their daily work, 73% of respondents identified

three sessions and an additional 13% of respondents identified two sessions. The most frequently identified sessions were the Appellate Update, and the presentations by the three JELI Work Groups.

Additionally, ninety-three percent of respondents either strongly agreed or agreed with the statement "The conference focused on practical issues relating to dependency proceedings." The same percent strongly agreed or agreed with the following statement "The information presented at the conference will be useful to me in my work." Ninety-five percent of respondents strongly agreed or agreed that "The conference presenters were knowledgeable about the topics they presented." Seventy-nine percent of respondents strongly agreed or agreed with the statement "The conference provided sufficient opportunities for me to exchange ideas with other judicial officials."

Average level of agreement with statements					
Statement	Strongly disagree	Disagree	Agree	Strongly Agree	
practical issues relating to dependency	4.8%	2.4%	50.0%	42.9%	
useful to me in my work	4.8%	2.4%	45.2%	47.6%	
presenters were knowledgeable	4.8%	0.0%	33.3%	61.9%	
sufficient opportunities to exchange ideas	4.8%	16.7%	31.0%	47.6%	

INCREASE USE OF LEGALLY SUFFICIENT DEPENDENCY JUDGMENT FORMS: In May, all juvenile judges were sent a survey that asked about their use of JCIP model court forms or other legally sufficient forms for dependency judgments. The results of the survey were used to establish a provisional baseline for the JELI Juvenile Code and Forms Work Group. Twenty-six judges and referees representing twenty-seven counties completed the survey. The majority of those responding reported using either JCIP model court forms or legally sufficient forms (defined as forms that have been reviewed within the past two years determined to be legally sufficient under the applicable provisions of ORS chapter 419B and Oregon appellate case law) in juvenile dependency proceedings. JCIP is collecting sample forms from each county and will review those forms that are not model dependency judgment forms for legal sufficiency.

In the fall of 2011, JCIP provided the framework for and supported three work groups made up of juvenile court judges charged with developing three state-wide, judge-led initiatives to address problems in the juvenile dependency system. In addition to developing an initiative to be presented at the August 2012 "Through the Eyes of a Child" juvenile court judges conference, each work group was to identify the performance measure(s) to be used to determine whether the initiative had achieved its purpose. One of the 3 work groups developed and presented at the conference the following initiative and performance measure:

<u>INITIATIVE</u>: Circuit court judges and referees conducting juvenile court dependency proceedings will ensure that the forms used for judgments and orders entered in those proceedings are legally sufficient under ORS chapters 419A and 419B and current Oregon appellate case law – e.g., the JCIP Model Dependency Judgment Forms.

PERFORMANCE MEASURES and SUPPORTING DATA: By August 1, FFY 2013, all judges and referees in at least 27 of Oregon's 36 counties will be using JCIP Model Dependency Judgment Forms, or comparable forms that are "legally sufficient," for judgments and orders in all juvenile court dependency proceedings, and, by August 1, 2014, all judges and referees in all of Oregon's counties will be using JCIP Model Dependency Judgment Forms, or comparable forms that are "legally sufficient," for judgments and orders in all juvenile court dependency proceedings. State-wide surveys developed by the Work Group and sent to judges and referees in July 2012, July 2013, and July 2014 will provide the data necessary to determine whether or not these goals have been, and if, not, why not.

All of juvenile judges and referees attending the conference – approximately 55 – agreed to carry out this initiative.

<u>TIMELINESS</u>: JCIP staff facilitated the formation of new Model Court programs in two counties and the Model Court Teams in both counties identified and agreed to carry out changes in local court procedures to increase substantially the number of cases in which the statutory 60-day "time-to-jurisdiction" requirement is met.

INCREASE OPPORTUNITIES FOR JUDGES TO PARTICIPATE IN WEBINARS/ON-DEMAND TRAINING: JCIP staff, judges, and other stakeholders also participated in the following trainings and activities: Dr. Fisher's live web stream presentation on Applying Knowledge about How Early Experiences Shape the Developing Brain to Improve the Lives of Foster Children, and a Seneca Center webcast on Finding Family Connections were made available to Judges and Community Partners. Videos from the Citizen Review Board Conference were posted on their website and a link was sent to Judges and community partners. JCIP Staff were presenters at the conference. JCIP also developed an on-line discussion forum for Judges.

**Submission Date:** December 28, 2012

**Annual Update Year #2:** 

HANDLE DEPENDENCY CASES: In August 2013, 58 judges participated in the annual Through the Eyes of a Child Conference for Oregon judicial officers who handle child abuse and neglect cases. In addition to the usual sessions on Appellate Case Law, New Legislation, and A Practical Guide to Juvenile Court Dependency Hearings & Model Judgment Forms, judges actively participated in a 3-hour plenary session on Judicial Decision Making and Science-Based Inquiry in Juvenile Court Child Abuse and Neglect Cases. During this session, judges gained information about how early stress shapes brain development, and through case scenarios gained practical experience in how this information can inform judicial decision making. Other conference topics included: Consolidation of Dependency Cases with Other Matters, Public Defense Services Commission

DEVELOP AND DELIVER ANNUAL "THROUGH THE EYES OF A CHILD" CONFERENCE FOR OREGON JUDGES WHO

small group discussions focused on specific topics. judges engaged in discussions on *Current Risk of Harm, Reasonable Efforts, Visitation,* and *Differential Response*.

Percentage of Responses for JCIP Conference Evaluation								
Statements								
	Strong Strongly							
Statement	Disagree	Disagree	Neutral	Agree	Agree			
Focused on practical issues	9%	0%	3%	26%	62%			
Useful in performing my work	9%	0%	3%	24%	65%			
Included valuable information	9%	0%	3%	35%	53%			
Presenters were knowledgeable	9%	0%	0%	26%	65%			
Sufficient opportunities to exchange								
ideas	9%	0%	15%	18%	59%			

Thirty-five of the 58 attending judges (60%) filled out an evaluation survey on their conference experience. Eighty-eight percent of responding judges agreed or strongly agreed with statement "The sessions offered will be useful to me in performing my work." The same percentage of respondents agreed or strongly agreed that "the conference focused on practical issues relating to child abuse and neglect proceedings," and that "the conference included valuable information that I will refer back to." Ninety-one percent of respondents agreed or strongly agreed that "the presenters were knowledgeable about their topic areas," and 77% agreed or strongly agreed that "there were sufficient opportunities to exchange ideas with other judicial officers."

MAINTENANCE OF JCIP MODEL DEPENDENCY JUDGMENT FORMS AND JUVENILE DEPENDENCY BENCHBOOK (UPDATES & REVISIONS): Since early 2012, JCIP has been working with the (OJD) staff responsible for developing and implementing the new state-wide Oregon eCourt system for electronic case management and record keeping to ensure that the most current versions of the JCIP Model Judgment Forms are included in that system. In June 2013, JCIP submitted the "final" versions of the forms for uploading into the Oregon eCourt system. This work led to the juvenile Oregon eCourt forms being made available as part of the Oregon eCourt system in November 2013 when the courts upgraded to Odyssey 2013. State-wide access to these forms through the Oregon eCourt system will substantially increase the likelihood that the juvenile courts in all 36 counties of the state will be using legally sufficient judgment forms by, if not before, FY 2016. JCIP will continue to provide technical assistance and support to trial courts with implementing the model forms.

TRAINING, TA, AND CONSULTATION ON THE IMPLEMENTATION AND USE OF THE MODEL DEPENDENCY JUDGMENT FORMS: During FFY 2013 JCIP's Juvenile Staff Counsel presented the two-hour training module "Juvenile Court Dependency Hearings & Model Court Judgment Forms" in eight counties: Lincoln (November 2012), Klamath (November 2012), Josephine (March 2013), Douglas (March 2013), Polk (April 2013), Curry (June 2013), Yamhill (June 2013), and Lane (June 2013). Each local training was open to all stakeholders in the juvenile dependency system. These

multidisciplinary trainings used the model forms to deliver information on appellate decisions, law changes, and best practices for timely, thorough, and complete court hearings.

INCREASE OPPORTUNITIES FOR JUDGES TO PARTICIPATE IN WEBINARS/ON-DEMAND TRAINING: Training materials were added to the website in FFY 2013, including training materials from judicially led presentations at the CRB conference on Understanding Conditions for Return, Domestic Violence, Decision Making, and Adoption Policy and Advocacy. Additionally, JCIP and Model Court Teams send out information on upcoming webinars to their members. Examples of these are webinars on Trauma-Informed Care, Brain Science, and Supportive School Discipline. JCIP also explored options and invested in software to create on demand, on-line training programs for judges and stakeholders. Rather than conduct a "legislative road show," plans were developed to use this software for training on new laws related to confidentiality of juvenile court records and adoption records.

SUPPORT JUDICIAL OFFICER AND JCIP STAFF ATTENDANCE AT STATE AND NATIONAL CONFERENCES: JCIP supported at total of 20 judicial officers in attending state or national conferences in FFY 2013, far exceeding its goal of at least eight judicial officers or staff members participating in such conferences. This total includes 11 judges and multiple staff members in attending a total of three national conferences in FYF 2013. JCIP supported a state court judge, a tribal judge and a JCIP staff member in attending the National Indian Child Welfare Association Conference in Oklahoma in April 2013. Judge Beth Allen was supported by JCIP in attending the five-day National Council of Juvenile and Family Court Judges (NCJFCJ) Child Abuse/Neglect Institute in June 2013 in Reno, NV. JCIP also sent eight judges, one Juvenile Probation staff member, and one JCIP staff to attend the NCJFCJ Annual Conference in Seattle, July 14-17, 2013.

JCIP also supported judge and staff attendance at four state conferences. Two judges and a JCIP staff member attended and presented at the October 2012 Oregon Tribal/State ICWA Conference. A referee and a JCIP staff member attended and presented at the Shoulder to Shoulder Conference the following month. Four judges and JCIP staff attended and presented at the Citizen Review Board "Every Day Counts" conference, and two judges attended and presented at the Governor's Summit on Overrepresentation and Disproportionality in the Juvenile Justice and Child Welfare Systems.

<u>TIMELINESS</u>: In addition to the activities listed above, JCIP conducted numerous other activities, listed on other parts of this report that will serve to improve the timeliness of juvenile court cases. One example of such work is JCIP's dissemination of reports to courts on their adherence to juvenile time standards. In FFY 2013, the JCIP staff also worked to improve the timeliness of court cases by facilitating a Model Court Team in reconvening to identify strategies to improve the percentage of their county's termination of parental rights (TPR) petitions that are resolved within 182 days.

Submission Date: 12/27/13

Annual Update Year 3 (October 1, 2013 – September 30, 2014)

## DEVELOP AND DELIVER ANNUAL "THROUGH THE EYES OF A CHILD" CONFERENCE FOR OREGON JUDGES WHO

**HANDLE DEPENDENCY CASES:** The 2014 Through the Eyes of a Child Conference was held in Bend, Oregon on August 10-11, 2014, with 64 judicial officers attending. The judges discussed a sample case in detail and then heard presentations from experts on topics related to the case, including brain trauma, victims of trauma, domestic violence, and dissolution of adoptions. Other presentations included an update on juvenile appellate cases, research on how courts engaged older youth in foster care, dealing with vicarious trauma, and break-out sessions on a variety of topics. Evaluations are being collected online, and will be presented to the JCIP Advisory Committee in September.

#### MAINTENANCE OF JCIP MODEL DEPENDENCY JUDGMENT FORMS AND JUVENILE DEPENDENCY BENCHBOOK (UPDATES & REVISIONS): The

Judicial Engagement and Leadership Institute (JELI) Forms Committee, comprised of 7 juvenile court judges and JCIP staff, spent countless hours producing a new *DHS Uniform Report* intended to be acceptable to judges in all judicial districts. In April, 2014 the Forms Committee submitted the final product to DHS for adoption by the agency for use state wide. The Forms Committee and JCIP staff also modified the form *Letter to Guardian, Summary Sheet to Guardians Report and Guardian's Report.* In March, 2014, the Forms committee identified outdated forms and created a plan for revising those forms.

In May, 2014, JCIP staff began a comprehensive revision of the on-line Dependency *Benchbook*.

TRAINING, TA, AND CONSULTATION ON THE IMPLEMENTATION AND USE OF THE MODEL DEPENDENCY JUDGMENT FORMS: The JELI Forms Committee continued to survey the use of model forms by judicial district. The latest survey occurred in December, 2013. In April, 2014, the Forms Committee asked courts to verify the accuracy of the 2013 survey data and determined that there were only six courts which were not using all of the JCIP model forms. Some of these courts have taken the JCIP forms and modified them. Other courts use one or two JCIP forms for particular stages of the proceedings, and use local forms for other stages. All six courts report having systems in place to keep their forms legally sufficient. JCIP staff have continued to provide technical assistance and support to trial courts with implementing the model forms and provided staff to the JELI Forms Committee.

In 2014 JCIP staff taught a 2 day Child Abuse and Neglect Institute to 7 juvenile judges and referees, most of whom had less than one year on the bench. The portion of the training on Oregon dependency law emphasized use of model forms. In 2014 JCIP staff provided advice, by e-mail and phone --primarily to judges with less than 5 years on the bench --about particular problems the judges were having in pending dependency matters. In all those discussions, JCIP staff discussed with the judge the applicable model form which would ensure compliance with Oregon law.

INCREASE OPPORTUNITIES FOR JUDGES TO PARTICIPATE IN WEBINARS/ON-DEMAND TRAINING: Rather than present a traveling "Legislative Road show" as JCIP staff has done in the past, JCIP used on-line webinars to inform judges about new legislation. In December 2013 and January 2014, JCIP staff created 3 online training modules and accompanying materials regarding legislative changes made in the 2013 session. These trainings covered new rules for access to juvenile court records, adoption records and getting a Sexual Abuse Protective Order. The materials, but not the modules, were updated after the short 2014 session.

JCIP staff distributed the online modules and materials for review and held subsequent conference call meetings to answer questions. A Frequently Asked Questions document was then developed, distributed, and made available online.

SUPPORT JUDICIAL OFFICER AND JCIP STAFF ATTENDANCE AT STATE AND NATIONAL CONFERENCES: JCIP sent 2 judges to the five-day National Council of Juvenile and Family Court Judges (NCJFCJ) Child Abuse/Neglect Institute in June 2014 in Reno, NV. JCIP sent 2 JCIP staff to a portion of the 19<sup>th</sup> Annual Conference on Child Abuse and Neglect in New Orleans.

JCIP also supported judge and staff attendance at state conferences. Three judges and JCIP staff attended and presented at the Citizen Review Board "Every Day Counts" conference in May 2014. \_JCIP presented two workshops at the Shoulder to Shoulder conference. The first, "From the Bench" consisted of a panel of four judges and referees and was facilitated by JCIP Staff. Evaluations indicated that it was "Great to hear from personal perspectives of judges. They were great!", "I always attend the judge's panels as they provide helpful information and insight", "Loved this! I learned a lot and hope you do this again next year!, "etc. It was the third most attended session of the conference and several evaluation comments asked that it be presented again in 2014. The second, "When Child Welfare and Domestic Violence Intersect: Why Doesn't S/He Just Leave" was presented by a senior Judge and JCIP staff person. It was equally well received. Both workshops had a 4+ rating on a scale of five. JCIP staff sits on the conference planning committee and in addition to these two panels the committee brought in Anita Fineday to present on the "ICWA Supreme Court Decision 2013". JCIP participation in the Children's Justice Act Task Force resulted in their funding another workshop "Facilitating Effective Child and Youth Participation in the Juvenile Court Process" to which JCIP provided consultation and resources.

**TIMELINESS:** In addition to the activities noted above, JCIP staff implemented quarterly meetings with the top attorneys from the Office of Public Defense Services and the Oregon Department of Justice who handle the bulk of appeals in child abuse and neglect cases. The purpose of these regular meetings is to keep JCIP staff updated with information from the field about perceived or real problems experienced by counsel with timeliness and docketing issues as well as discussing issues of mutual concern related to the developing appellate case law.

#### Outcome #2: Improved state court compliance with the Indian Child Welfare Act

**Need Driving Activities & Data Source:** Courts must make additional findings when ICWA applies to a case. Through file reviews, the 2011 JCIP Reassessment looked for evidence that courts made the following findings in ICWA cases: active efforts to prevent removal of the child from the home or to reunify the family, a finding that continued custody by the Indian caregiver is likely to result in serious emotional or physical damage to the child, a finding that ICWA Placement Preferences had been considered, and a finding regarding DHS' efforts to prevent the break-up of the Indian family. The 2011 JCIP Reassessment found that judges are more likely to document active efforts findings than other findings required by ICWA.

The 2011 JCIP Reassessment tribal survey and focus group found that local DAs, AAGs, and DHS continue to struggle with identifying and using expert witnesses to justify removal decisions. Tribal participation in child welfare cases varies depending on the tribe involved. A lack of understanding about differing levels of participation among tribes may lead to confusion or frustration among other juvenile court participants. Tribal child welfare workers reported that attorneys and CASAs rarely contact tribes regarding case planning issues.

Measurable Objective: Increase documented judicial findings related to active efforts determinations and ICWA compliance.

Strategic Category: ☐ Capacity Building ☐ Court Function Improvement ☐ Systemic Reform

Activity or Project Description	CIP Funding Stream	Collaborative Partners	Timefram e	Anticipated Outputs & Results of Activity	Target Improvement	Data Source	Feedback Vehicle
Maintain JCIP's State Court Compliance with ICWA Work Group (SCC-ICWA WG)	<ul><li>Basic</li><li>Training</li><li>Data</li></ul>	<ul><li>Judges</li><li>Tribes</li><li>DHS</li><li>Attorneys</li></ul>	Ongoing	<ul> <li>Semi-annually Work Group meetings</li> <li>Improved State/ Tribal collaboration to develop and implement strategies to increase ICWA Compliance</li> </ul>	Increase % of dependency court orders that include documented ICWA findings.	<ul><li>Surveys</li><li>File reviews</li></ul>	JCIP staff will share data with SCC-ICWA WG; feedback will be incorporated into CQI process; results will inform development and implementation of future strategies.

Activity or Project Description	CIP Funding Stream	Collaborative Partners	Timefram e	Anticipated Outputs & Results of Activity	Target Improvement	Data Source	Feedback Vehicle
Develop and distribute tools to improve use of expert witnesses in court proceedings.	• Training • Data	<ul><li>Judges</li><li>Tribes</li><li>DHS</li><li>Attorneys</li></ul>	12/2014 12/2015	<ul> <li>Judicial Benchcard on qualifying expert witnesses</li> <li>Training program for judges and attorneys on using expert witnesses</li> <li>Improved use of expert witnesses</li> </ul>	Increase % of dependency court orders that include documentation that court considered expert witness testimony.	• File reviews	JCIP staff will share data with SCC-ICWA WG; feedback will be incorporated into CQI process; results will inform development and implementation of future strategies.
State Court/Tribal Court Visits	• Basic • Training	State and Tribal Court Judges	12/2013	<ul> <li>Five Oregon tribes         host meeting with 2-         5 state court judges         for on-site tribal         information sharing</li> <li>Increase circuit judge         understanding of         Oregon Tribes and         tribal courts</li> <li>Promote peer to peer         collaboration</li> </ul>	<ul> <li>Increase % of dependency court orders that include documented ICWA findings.</li> <li>Increase participation of tribal judges in JCIP educational programs.</li> </ul>	<ul><li>Surveys</li><li>File reviews</li><li>Event registrations</li></ul>	JCIP staff will share data with SCC-ICWA WG and JCIP AC; feedback will be incorporated into CQI process; results will inform development and implementation of future strategies.
Implementation and evaluation of CCC Benchcard	• Basic • Training • Data	• State and Tribal Court Judges • Tribal Reps • DHS • Attorneys	<del>2013</del>	Support and     coordinate NCJFCJ     evaluation of CCC     Benchcard in two     Oregon Counties     Promote     implementation of     principles of the CCC     Benchcard	Decrease in Safe and Equitable Foster Care Reduction (SEFCR) counties the level of disproportionality.	DHS data on disproportionality     Data in counties that are using the CCC Benchcard	JCIP staff will share data with SCC-ICWA WG and JCIP AC; feedback will be incorporated into CQI process; results will inform development and implementation of future strategies.

Activity or Project Description	CIP Funding Stream	Collaborative Partners	Timefram e	Anticipated Outputs & Results of Activity	Target Improvement	Data Source	Feedback Vehicle
Regional multidisciplinary educational programs on ICWA - utilizing tribal partners as part of the development and training team	Training	State and Tribal Court Judges CRB Tribal Reps DHS Attorneys CASA	Ongoing	Provide TA. Support, and/or coordination for two regional ICWA trainings per year Improved State/Tribal collaboration to develop and implement strategies to increase ICWA Compliance	80% of participants will report increased understanding of ICWA findings and the spirit behind the Act.     Increase % of dependency court orders that include documented ICWA findings.	<ul><li>Surveys</li><li>File reviews</li></ul>	JCIP staff will share data with SCC-ICWA WG and JCIP AC; feedback will be incorporated into CQI process; results will inform development and implementation of future strategies.
Training, TA, and consultation on the implementation and use of the Model Dependency Forms and assisting DHS with IV-e/CFSR data reviews on ICWA cases.	Basic Training	<ul><li>Judges</li><li>Court Staff</li><li>Attorneys</li><li>DHS</li></ul>	Ongoing	Improved court hearings and consistent statewide practice by providing hands-on consultation and TA in six courts annually.     Increased compliance with ICWA     Training program at Attorney Academy on ICWA compliance, model dependency judgment forms, and QUICWA	<ul> <li>Increase use of model juvenile dependency forms to 36/36 counties by FY 2016.</li> <li>Increase % of dependency court orders that include documented ICWA findings.</li> </ul>	<ul><li>Surveys</li><li>File reviews</li><li>quarterly reports</li><li>IV-E/CFSR data</li></ul>	JCIP staff will share data with judges, SSC-ICWA-WG, and JCIP AC; feedback will be incorporated into CQI process focusing on local court performance; results will inform work local court.

Activity or Project Description	CIP Funding Stream	Collaborative Partners	Timefram e	Anticipated Outputs & Results of Activity	Target Improvement	Data Source	Feedback Vehicle
Implement the QUICWA Compliance Collaborative Project in Oregon	Basic     Training     Data	<ul> <li>Judges</li> <li>Court Staff</li> <li>Tribes</li> <li>Attorneys</li> <li>CASA</li> <li>Minneapolis American Indian Center</li> <li>Casey Family Programs</li> </ul>	9/2014	Increased compliance with ICWA	Increase % of dependency court orders that include documented ICWA findings     Increase performance on checklist compliance items	<ul> <li>Data from QUICWA Performance Checklist</li> <li>File reviews</li> </ul>	Data collected will be shared with the QUICWA Implementation Team, judges, the State Court Compliance with ICWA Workgroup, and the JCIP AC The team will analyze data, identify trends and collaboratively plan to improve court compliance and stakeholder practice
Collaborate with efforts to explore the feasibility of a State Court/Tribal Court Consortium	<ul><li>Basic</li><li>Training</li><li>Data</li></ul>	<ul> <li>State and Tribal Court Judges</li> <li>Oregon State Bar</li> <li>Oregon Supreme Court</li> <li>Casey Family Programs</li> </ul>	10/2014 - 8/2015	<ul> <li>Promote peer to peer collaboration</li> <li>Improve court practice</li> <li>Facilitate communication and collaboration between state and tribal judges on common issues</li> </ul>	Improved     Compliance with ICWA     Development of     protocols for     tribal/state     coordination in     child support     enforcement,     placement across     jurisdictions,     domestic violence     cases etc.,	<ul><li>Surveys</li><li>File Reviews</li></ul>	JCIP staff will share data with judges, SCC-ICWA WG, OSB, Casey Family Programs, JCIP AC; feedback will be incorporated into CQI process; Results will inform development and implementation of future strategies.

Narrative (Description of status of project as related to the outcome upon onset of funding): The 2011 JCIP Reassessment file review sample was selected from a cohort of children who left care between October 1, 2009 and March 31, 2010. All of the 128 ICWA cases in the cohort were included in the file review. To capture the most current practices, only documents dated on or after July 1, 2008 were reviewed. It is important to note that the reassessment measured whether courts are performing their responsibilities under state and federal law, not the quality of the child welfare agency's work. Because of this, researchers tracked whether findings were made and how they were made, not what the findings were.

Researchers did not track when cases became subject to ICWA; future file reviews will need to collect this information to provide more meaningful data. The table below shows the specific ICWA findings and current performance:

Documented ICWA related judicial findings from study county file reviews (2011)							
	Shelter	Jurisdiction	Court	Permanency			
	Hearings	Hearings	Reviews	Hearings			
	(n = 71)	(n = 88)	(n = 68)	(n = 89)			
Percent of Proceedings with Documented Finding of Active	75%	82%	65%	88%			
Efforts to Prevent Removal or Reunify the Family							
Percent of Proceedings with Documented Finding that Continued	49%	47%					
Custody by the Indian Caregiver is Likely to Result in Serious							
Emotional or Physical Damage to the Child							
Percent of Proceedings with Documented Finding that ICWA	21%	21%	47%	34%			
Placement Preferences had been Considered							
Percent of Proceedings with Documented Finding of DHS Efforts		25%					
to Prevent the Break Up of the Indian Family							

#### **Annual Update Year #1:**

In collaboration with Casey Family Programs, JCIP was able to send both a state appellate court judge and a tribal court judge to the 2012 National Indian Child Welfare Act Conference hosted by the Mississippi Band of Choctaw Indians. We also sent a state and tribal court judge to the NCJFCJ conference along with 2 other circuit court judges. The Model Court and Training Analyst attended the NARA conference. A NICWA online training course on the Indian Child Welfare Act was offered to judges, staff and community partners.

JCIP shared ICWA Compliance data from the Reassessment with the State Court Compliance with ICWA Workgroup. A draft of the JCIP five-year plan was provided to them and they were asked to provide feedback on planned activities and develop priorities. The Work Group was also given a presentation on the QUICWA Compliance Collaborative and asked for their feedback on its use in Oregon. IN FY 2012, JCIP staff organized and hosted a presentation for the workgroup and stakeholders on the QUICWA Compliance Collaborative Project and asked for their feedback on the use of the QUICWA tool in Oregon. At this point DHS took leadership of this initiative and a planning team was designated of which JCIP is a part. The project uses court monitors to collect data on ICWA compliance utilizing an internet based checklist. The data can then be exported to an excel

spreadsheet. Results can be discussed collaboratively and used to identify trends, note strengths and concerns, and determine training needs. It can also be used in program improvement plans and to develop policy recommendations. This initiative will be piloted in four Oregon counties in FFY 2013.

Tribal representatives attended the CRB Conference and the JCIP Model Court Day Summit. Tribal Court Judges were invited and attended the 15<sup>th</sup> Annual Through the Eyes of a Child Conference for juvenile judges. An article on Oregon's Statewide ICWA Compliance efforts was published in the spring issue of the NCJFCJ Juvenile and Family Justice Today magazine.

Five state court judges, one tribal judge and a Trial Court Administrator participated in a JCIP State Court - Tribal Court visit to the Confederated Tribes of Siletz Indians. They were given a history of the tribe, the tribal court system and the nature of tribal court case; watched support enforcement and Oregon Department of Revenue hearings; were given a tour of the Siletz reservation by the Tribal Council Vice Chair and met with the tribal social worker and tribal wraparound provider. Multidisciplinary planning teams, including tribal partners have begun planning for three regional education programs in Coos/Curry, Deschutes and Washington Counties.

A memo was sent to judges and juvenile court staff reminding them to use the ICWA determination codes in OJIN. By improving use of the ICWA codes, JCIP staff will be able to easily identify ICWA cases for the 2014 file reviews.

**Submission Date:** December 28, 2012

#### **Annual Update Year #2:**

MAINTAIN JCIP'S STATE COURT COMPLIANCE WITH ICWA WORK GROUP (SCC-ICWA WG): JCIP continued to maintain the State Court Compliance with ICWA Workgroup, which chose the QUICWA Compliance Collaborative Project as their main emphasis for FFY 2013. Members of the SCC-ICWA WG are serving on the QUICWA steering committee. Details on the progress of the QUICWA Compliance Collaborative Project are provided below.

<u>DEVELOP AND DISTRIBUTE TOOLS TO IMPROVE USE OF EXPERT WITNESSES IN COURT PROCEEDINGS:</u> The JCIP staff is working in collaboration with DHS ICWA consultants to provide technical assistance and education to judges, stakeholders, and Model Court Teams on the use of expert witnesses. JCIP's Model Court and Training Analyst is also assisting DHS in identifying people in the community who can serve as expert witnesses, particularly for out-of-state tribes. File reviews planned for the second half of 2014 will measure whether these efforts have increased the percentage of ICWA court orders that document the court's consideration of expert testimony.

**STATE COURT/TRIBAL COURT VISITS**: JCIP helped plan a State Court/ Tribal Court visit to the Confederated Tribes of Warm Springs in May, 2013. Twelve judges and referees, a county DA, a Trial Court Administrator, and representatives from DHS and the Public Defender's office all attended. The day's agenda included a history of the Confederated Tribes and their tribal court, a question and answer session with the judges and child welfare staff, a tour of the reservation, attendance at bail bond hearings and a cultural presentation at the Museum at Warm Springs.

Twelve of the thirteen OJD employees who attended the tribal court visit filled out evaluations, and the responses were overwhelmingly positive. All twelve respondents agreed or strongly agreed with the statements "the tribal court visit increased my knowledge of the tribe's history and culture" and "I increased my understanding of the tribe and tribal court." Eleven of the twelve respondents agreed or strongly agreed that they found the visit useful for their work, and that they would recommend the visit to other judges. A prior Tribal Court Visit was also successful in motivating one of the attending judges to foster connections and mutual understanding with the tribal court by having a tribal court judge visit her courtroom. JCIP staff also worked with the Coquille Indian Tribe and the Confederated Tribes of Coos, Lower Umpqua, and Siuslaw to plan a State Court/Tribal Court visit to the two tribal courts on November 6-7, 2013.

IMPLEMENTATION AND EVALUATION OF CCC BENCHCARD: In 2009 and 2010 the National Council of Juvenile and Family Court Judges (NCJFCJ), Casey Family Programs and the Office of Juvenile Justice and Delinquency Prevention conducted research exploring outcomes associated with the use of the NCJFCJ Courts Catalyzing Change (CCC) Preliminary Protective Hearing Benchcard, which was designed as a practical and concrete judicial tool for use at a child's first hearing. The Benchcard asks judges to reflect on their decision-making process and to consider some key inquiries, analyses, and decisions relating to the removal, placement, and services for the children and families. Research findings suggested use of the Benchcard is associated with (a) increased quality and quantity of the discussion in Preliminary Protective Hearings; (b) reductions in foster care placement rates; (c) and, an increase in family placement rates.

Because Multnomah County was one of the initial implementers of the CCC Benchcard and several Oregon counties expressed an interest in implementing the CCC Benchcard based on the early research, NCJFCJ and Casey Family Programs approached JCIP to help identify two counties that would implement the CCC Benchcard to compare permanency outcomes using data from two similar counties that would not implement the Benchcard. There were practical concerns regarding implementing the CCC Benchcard verbatim – not enough time to go through questions verbatim particularly because not all questions seem applicable to every case and some questions were answered in advance of hearing. Some judges preferred to use the CCC Benchcard as a set of suggested guidelines (topical areas) over strict set of questions. Even without full implementation, intervention courts still got something from training and CCC Benchcard. Although the intervention sites did not demonstrate changes in judicial practice that would have been expected to occur with fidelity to full CCC Benchcard implementation, this experience gave us the opportunity to reflect on how we might structure future efforts to improve judicial practice. For example, we must keep in mind the following:

1. Insufficient Resources. Budget cuts and the current financial state of the court system could easily affect implementation. Implementation of the CCC Benchcard does require a time commitment, at least until parties are familiar enough with the material to integrate it smoothly into daily practice. With resource restrictions, adding to the workload of judicial officers and other stakeholders can be problematic and may be met with resistance.

**2.** Judicial Leadership and Commitment to Systems Change. Integration of new ideas or new projects into current practices requires strong judicial leadership and a commitment to the project by all parties involved. Leadership changes or a lack of buy-in from some of the stakeholders could deter implementation efforts. The Benchcard is essentially a product. If people do not believe in the product, they are unlikely to start using it or endorse its use by others.

- **3.** Other Change Efforts. Most juvenile dependency courts are making some systems change efforts. Rarely is it the case that no changes are being made to the current system, as we are all striving for a better system and better outcomes for children and families. Courts may already be overwhelmed with current change efforts (e.g., implementing new model court orders/judgments) that require behavioral or practice changes. Adding an additional change (such as the Benchcard) might have been too challenging.
- **4. Peer-to-peer Court Observations.** Judges don't have a lot of opportunity to get feedback on their practices; for instance, do hearings convey perception of procedural fairness, which is a good thing for hearing outcomes; difference between what you perceive yourself doing on the bench, and what others perceive; getting this independent feedback would be valuable and help to sustain change efforts.

REGIONAL MULTIDISCIPLINARY EDUCATIONAL PROGRAMS ON ICWA - UTILIZING TRIBAL PARTNERS AS PART OF THE DEVELOPMENT AND

**TRAINING TEAM:** JCIP worked with a number of tribal partners to conduct multi-disciplinary trainings throughout the state. One such training was presented to 66 attendees in Coos County, Oregon on November 8 and 9, 2012. The training featured cultural presentations from the Coos, Lower Umpqua and Siuslaw Indians and the Coquille Indian Tribe, and other presentations on 'The History and Background of ICWA', the 'Spirit Behind the Act', and 'Active Efforts'. Fifty-four out of sixty-six attendees (82%) returned evaluation forms. Eighty-nine percent of respondents reported that their knowledge of ICWA findings had increased, and 91% stated that they had increased their understanding of the spirit behind ICWA.

In another county, a judge requested training on ICWA, which JCIP staff presented to almost 70 judges and community partners. JCIP also worked to plan future trainings for judges and community partners in two other counties. One of these trainings is being planned in collaboration with the Confederated Tribes of Warm Springs. JCIP staff also presented a plenary session on "ICWA beyond the Basics" at the Juvenile Court Programs' Citizen Review Board conference in May 2013. This session followed keynote speaker Sandra White Hawk's presentation on "ICWA History and Impact on People of the First Nations." JCIP also engaged tribal representatives to participate in other statewide meetings, including the JCIP Model Court Day Summit and the 16<sup>th</sup> Annual Through the Eyes of a Child Conference for juvenile judges.

JCIP also educated judges and staff about ICWA by supporting attendance at two ICWA-related conferences. In April 2013, JCIP supported a state court judge, a tribal judge and a JCIP staff member in attending the National Indian Child Welfare Association Conference in Tulsa, Oklahoma, where the judges and staff presented a workshop on "The Spirit of ICWA: State Court-Tribal Court Collaboration." JCIP supported two judges in attending the October 2012 Tribal/State ICWA Conference and giving a presentation titled "State Court Process." A total of 31 attendees turned in evaluations for the judges' presentation, and 28, or 90% rated the presentation as 'Excellent' or 'Good'.

TRAINING, TA, AND CONSULTATION ON THE IMPLEMENTATION AND USE OF THE MODEL DEPENDENCY FORMS AND ASSISTING DHS WITH IV-E/CFSR DATA REVIEWS ON ICWA CASES: JCIP participated in the DHS Child and Family Services Review of ICWA cases, and laid the groundwork for Casey Family Programs to analyze audio recordings of court hearings to determine whether volunteer in-court monitors are more accurate than file reviews for evaluating compliance with ICWA. This work will not only improve ICWA data collection but also inform data collection on a range of other issues.

IMPLEMENT THE QUICWA COMPLIANCE COLLABORATIVE PROJECT IN OREGON: The QUICWA initiative is being piloted in four Oregon Counties, and members of the JCIP-supported State Court Compliance with ICWA Workgroup have participated on the QUICWA Planning and

Implementation Team. Each participating Court was briefed by DHS and JCIP staff on the project. Volunteer data collectors were selected from each county, and training on "ICWA" and "Filling out the Checklist" was provided by staff from the Minneapolis QUICWA Compliance Collaborative Project to data collectors, tribes, and DHS ICWA Unit Staff. Data collection was piloted in June 2013 and began the following month. JCIP is currently waiting for the data to be processed by the University of Minnesota. JCIP also arranged for staff from JCIP and DHS, along with a tribal member, to attend the 2013 national QUICWA meeting in Minneapolis to discuss the project and national efforts to date.

Submission Date: 12/27/13

Annual Update Year 3 (October 1, 2013 – September 30, 2014)

MAINTAIN JCIP'S STATE COURT COMPLIANCE WITH ICWA WORK GROUP (SCC-ICWA WG): JCIP continues to maintain the State Court Compliance with ICWA Workgroup, which has chosen the QUICWA Compliance Collaborative Project as their main emphasis. Members of the SCC-ICWA WG are serving on the QUICWA steering committee. Details on the progress of the QUICWA Compliance Collaborative Project are provided below

DEVELOP AND DISTRIBUTE TOOLS TO IMPROVE USE OF EXPERT WITNESSES IN COURT PROCEEDINGS: JCIP staff continues to work in collaboration with DHS ICWA consultants to provide technical assistance and education to judges, stakeholders, and Model Court Teams on the use of expert witnesses. Identification of expert witness for out-of-state tribes continues to be an issue. A call for expert witnesses was made at the QUICWA training in January. Two members of out-of-state tribes expressed interest. This is going to be a future agenda item at the Metro Native Advisory Committee.

STATE COURT/TRIBAL COURT VISITS: JCIP staff worked with the Coquille Indian Tribe and the Confederated Tribes of Coos, Lower Umpqua, and Siuslaw to plan a State Court/Tribal Court visit to the two tribal courts on November 6-7, 2013. The visit to the CLUSI reservation included an opening prayer and Tribal History by the Chiel, a Native American flute presentation, and a traditional salmon bake with the Chief, members of Tribal Council, Tribal Administrator, Chief Judge and Tribal court personnel. The Chief Judge then presented a powerpoint presentation on "The Tribal Court in Today's Society" followed by a Roundtable Q&A with the Judge and Peacegivers. The group then traveled to Coos Head, Lighthouse, Reservation Housing and other tribal lands. The Coquille visit included breakfast with the Tribal Council, Chief Judge and court clerk and an introduction to Tribal Governance. Judges then met in the Tribal Courtroom for a history and jurisdiction of the tribe and the Tribal code, and an introduction to the Peacegiving court. This was followed by a visit to the plank house on the reservation and a cultural presentation. Judges then had lunch with the tribal judge where a state court/tribal court consortium was discussed along with one judge's decision to try a Peacegiving Court in his jurisdiction. Four state court judges, court staff, a Citizen Review Board Field Manager and a CRB volunteer attended.

#### REGIONAL MULTIDISCIPLINARY EDUCATIONAL PROGRAMS ON ICWA - UTILIZING TRIBAL PARTNERS AS PART OF THE DEVELOPMENT AND

TRAINING TEAM: A judge requested regional training on ICWA and the Oregon Safety Model (OSM), which JCIP staff was planning when DHS requested that we delay the training until they could complete their OSM refresh throughout the state. They believed that the supervisors needed to be trained and familiar with the model before it was presented to community stakeholders. DHS has now completed their refresh and training plans can resume. Tribes will be involved in the planning process. JCIP staff worked with tribes to present a workshop on "Culturally Appropriate Services: A Tribal Perspective" at the Juvenile Court Programs' Citizen Review Board(CRB)conference in May 2014. Representatives from Warm Springs, Grand Ronde, the Native American Youth Association and a DHS ICWA consultant presented their perspectives. This session was video taped and posted on the CRB website. JCIP staff presented a workshop on the QUICWA project at the 2013 Tribal/State ICWA Conference and attended a meeting of the QUICWA partners in Minnesota to receive more training on the project. The Minneapolis Indian Center came to Oregon in January to present training on QUICWA Data Collection. JCIP staff followed with a presentation on "ICWA Knowledge and the Oregon Court Process. There were 32 attendees. This was followed in May with a re-training of current data collectors. Presentations were also made to the Metro Indian Advisory Committee. As previously mentioned, Anita Fineday was brought to Oregon to present training on the 2013 Supreme Court ICWA decision.

#### TRAINING, TA, AND CONSULTATION ON THE IMPLEMENTATION AND USE OF THE MODEL DEPENDENCY FORMS AND ASSISTING DHS WITH

IV-E/CFSR DATA REVIEWS ON ICWA CASES: JCIP staff continues to work with DHS on IVE-E and review of ICWA cases. For example, JCIP participates on the ICWA Advisory Committee where there was discussion of active efforts and IVE requirements. Committee members were in the belief that judges should be making active efforts findings in APPLA cases. They believed this was a necessary component of their IVE Compliance. They were upset because some judges were refusing to make these findings. JCIP staff worked with the IVE compliance officer and Region X staff to clarify that active efforts under ICWA are required only in cases of removal and return to parent. Once the case plan has changed to other than reunification, reasonable efforts under ASFA, not active efforts under ICWA are required. Judicial education was also addressed. JCIP staff is also a member of the Tribal Enrollment sub-committee. This subcommittee was developing policy and protocol requiring judge's to make enrollment decisions for Indian Children. It is a subcommittee in need of the court's voice and applicable case law.

IMPLEMENT THE QUICWA COMPLIANCE COLLABORATIVE PROJECT IN OREGON: This has required considerable JCIP staff time and attention this period. We received preliminary findings from the Minneapolis Indian Center on Oregon data for the period of June 28, 2013 to November 14, 2013. There were several errors in the data. For example: Multnomah County judges were listed as Linn County judges; tribes did not align with our hand count of tribes; petition and hearing types were incorrect; answers were not able to be filtered by hearing types so you were unable to determine if this were a hearing that a particular finding would have been required; it showed that the judge allowed the tribe to participate 33.3% of the time, but they tried to participate 0%; there were 14 hearings where tribes presented a recommendation on placement, but 18 where the judge allowed a recommendation, etc. Different versions of the checklist further complicated the validity of the data as the same question was listed under different numbers (5g, 5j, an 5h) on the various checklist. JCIP worked with Minneapolis to correct hearing, petition, judges, counties etc. Some of the data had been incorrectly coded and some data monitor errors were acknowledged. JCIP staff re-trained a number of data monitors. A data committee was formed that included JCIP staff, the JCIP data analyst, a DHS data analyst, SCCW-ICWA workgroup members, tribal representatives, etc. It was decided that the data could not be presented in its current form and JCIP asked for and received an excel spreadsheet of the raw data from the

QUICWA project. JCIP staff formulated a sample report for the ICWA Advisory Committee of a few data elements (attached) and asked them to look at the checklist and prioritize 5-10 items on which we could continue attempts to provide data. This data will also be shared at the JCIP Advisory Committee. JCIP staff was set up as an administrator of the new on-line-system and trained a part time person funded by Casey Family Programs to enter data on-line. We have now entered 128 cases in the new system. Unfortunately, Minnesota has no way of running reports from the data at this time and are unable to give us a time line of when that might be possible. Discussions are occurring as to whether to remain part of the QUICWA project or develop our own checklist and/or data base. We are working with Dr. Thomas Crofoot, Clark College, and Dr. Johnston-Goodstar, University of Minnesota on possible solutions. All agree on the value of having a data oriented report to provide to judges and community stakeholders to inform increased ICWA compliance. JCIP staff is now on a number of data committees looking at ICWA compliance. One such committee is developing active efforts metrics.

Court State Court Visit both Tribal Judges had discussions about the value of a forum where tribal and state court judges could get together to talk about common issues and institutionalize arrangements between state and tribal courts... JCIP was later approached by the head of the Indian Law Section of the Oregon State Bar about establishing a state/court tribal court consortium. He had been in conversation with one of the justices of our Supreme Court. JCIP staff met with the Chief Justice, the representative of the OSB to further discuss a consortium/informational meeting with tribal and state court judges. This has since become a JCIP strategy in our Safe and Equitable Foster Care Reduction Initiative and JCIP has drafted a Policy Option Package for the Chief Justice to consider in our budget request to the legislature that would provide a small amt of staff support for this along with some funding to bring people together a couple of times a year.

#### Outcome #3: Improved Stakeholder Response in Child Abuse and Neglect Cases

**Need Driving Activities & Data Source:** JCIP has long worked under the premise that juvenile court hearings best serve children and families when:

- Hearings occur in a timely manner,
- All the necessary parties, including parents, children, attorneys, Court Appointed Special Advocates (CASAs), relatives, and foster parents are in attendance,
- Enough time is docketed to allow for adequate review of the case and for making all necessary findings of fact and conclusions of law, and
- The court enters detailed legal judgments that clearly memorialize findings and expectations, using language all parties understand.

In order for the above to happen, judicial officers and professionals who do this work need adequate support and training.

Oregon has many local examples of judicially led system reforms, including use of the Court Catalyzing Change Bench Card; revised shelter hearings that frontload judicial, attorney, and child welfare attention to dependency cases; adoption of protocols for consulting with children in dependency cases; and court and community collaboration that improves access to services for children in foster care. Oregon Model Court Teams and the DHS/OJD/SCCF/Casey Family Programs Safe and Equitable Foster Care Reduction (SEFCR) initiative provide substantial opportunities to improve Oregon's child welfare and juvenile court systems. However, implementation of court improvement efforts varies widely among judicial districts. Whether local courts have implemented fundamental court improvement practices that are indicators of quality court hearings, such as time-certain hearings and appointing counsel at shelter hearings are a function of local priorities, resources available for innovation, and willingness to change. Some counties and stakeholders fully embrace best practices, while others struggle to implement changes. When stakeholders work from a shared body of knowledge (i.e. substantive and procedural law requirements (e.g., Model Dependency Judgment Forms), current child development science and best practices, effects of abuse and neglect ...) their willingness to collaborate to improve outcomes for children and reduce time to permanency increases.

Measurable Objective: Increase number of co		and maintain (or increase) timeliness measures: ot meeting the timeline that have a documented good
cause finding for the delay.	Time to surisdiction, melading 75 of cases he	theeting the timeline that have a accumented good
•	Time to First Permanency Hearing	
•	Time to Resolution of TPR	
Strategic Category:	Court Function Improvement	Systemic Reform

Activity or Project Description	CIP Funding Stream	Collaborative Partners	Timefram e	Anticipated Outputs and Results of Activity	Target Improvement	Data Source	Feedback Vehicle
Develop and deliver annual statewide Summit on Child Abuse and Neglect for Oregon model court teams and stakeholders involved in dependency cases.	<ul><li>Basic</li><li>Training</li><li>Data</li></ul>	<ul><li>Judges</li><li>CRB</li><li>Tribes</li><li>DHS</li><li>Attorneys</li><li>CASA</li></ul>	Annually - Ongoing	Annual 1 day Summit for 250+ judges and stakeholders. Agendas include sessions on state and national priorities, child development, case flow management, law updates, and performance measures. Each team will identify strategies to improve local system responses in CAN cases.     80% of participants who complete the conference evaluation will identify one new tool or strategy to help them with their daily work.  Maintain or increase % of cases meeting timeliness measures despite current budget reductions and closures.		<ul> <li>JCIP data reports</li> <li>DHS on-line data</li> <li>Conference evaluations measuring the self- report of knowledge acquisition</li> </ul>	JCIP staff will share data with judges and JCIP AC; feedback will be incorporated into CQI process; results will inform future conference agendas.
Encourage and support further development of Dependency Improvement Workgroups or Model Court Teams	Basic     Data	<ul> <li>Judges</li> <li>Court staff</li> <li>CRB</li> <li>DHS</li> <li>Attorneys</li> <li>Service Providers</li> </ul>	Ongoing	<ul> <li>On-site TA and consultation for 3 or more local model court teams each year.</li> <li>Improved information-sharing and problem-solving system improvement through local work group initiatives.</li> <li>Increased stakeholder cooperation in local system improvement</li> <li>Development and distribution of JCIP Newsletter 3 times a year.</li> </ul>	Increase number of stakeholders involved in local court improvement efforts.	<ul> <li>Survey of local courts</li> <li>Contact lists for local teams</li> </ul>	JCIP staff will share data with judges and JCIP AC; feedback will be incorporated into CQI process; results will inform future conference agendas.
Multidisciplinary educational programs	Basic     Training     Data	<ul> <li>Judges</li> <li>Court staff</li> <li>CRB</li> <li>DHS</li> <li>Attorneys</li> <li>Service Providers</li> </ul>	Provide TA, support, and/or coordination for two regional trainings per year.      Multidisciplinary training made available at the local/regional level result in increased stakeholders who      80% o complete valuation in training mew to them to them to them to them to them to the mean to the state of them to the mean training made available at the local/regional level result in juveni		<ul> <li>80% of participants who complete the conference evaluation will identify one new tool or strategy to help them with their daily work.</li> <li>Increase use of model juvenile dependency forms to 36/36 counties by FY 2016.</li> </ul>	• Surveys • File reviews	JCIP staff will share data with judges and JCIP AC; feedback will be incorporated into CQI process; results will inform future conference agendas.

Activity or Project Description	CIP Funding Stream	Collaborative Partners	Timefram e	Anticipated Outputs and Results of Activity	Target Improvement	Data Source	Feedback Vehicle
Develop and implement training for foster parents on court and CRB process	Basic     Training	<ul> <li>Foster /Adopt Parents</li> <li>DHS</li> <li>Relative Providers</li> </ul>	•12/2013 •6/2015	<ul> <li>Develop and deliver session at Shoulder to Shoulder</li> <li>Develop and distribute one online module</li> <li>Improved understanding of court processes</li> </ul>	<ul> <li>Increase foster parent knowledge of the court process.</li> <li>Increase presence of foster parents in court/CRB proceedings.</li> </ul>	<ul> <li>Pre/Post         Tests for         educational         sessions</li> <li>Evaluations</li> <li>File reviews</li> </ul>	JCIP staff will share data with judges and JCIP AC; feedback will be incorporated into CQI process; results will inform future conference agendas.
Develop, implement and update specialized educational program for attorneys on appellate case law.	<ul><li>Training</li></ul>	<ul> <li>DAs</li> <li>AAGs</li> <li>Parents' Attorneys</li> <li>Children's Attorneys</li> </ul>	12/2015	<ul> <li>Appellate Case Law curriculum is developed and delivered 2 times a year.</li> <li>Attorneys are able to better represent their clients and the state</li> </ul>	Increase presence and effectiveness of children's and parents' attorneys at dependency hearings	• File reviews	JCIP staff will share data with judges and JCIP AC; feedback will be incorporated into CQI process; results will inform future conference agendas.
Maintain and implement JCIP mini-grant process	• Training • Data • Basic	All Child     Welfare and     Juvenile     Dependency     Stakeholders	Annually - Ongoing	<ul> <li>Provide financial support to stakeholder groups for trainings, pilot projects, and technology activities that address the goals and priorities of JCIP, through mini grant project.</li> <li>Increase number and role diversity of stakeholders receiving specialized child welfare and juvenile court education.</li> </ul>	80% of participants who complete the program evaluations will identify one new tool or strategy to help them with their daily work.	Attendance lists     Evaluations	JCIP staff will share data with judges and JCIP AC; feedback will be incorporated into CQI process; results will inform future conference agendas.

Activity or Project Description	CIP Funding Stream	Collaborative Partners	Timefram e	Anticipated Outputs and Results of Activity Improvement		Data Source	Feedback Vehicle
Improve delivery of appropriate mental health services and interventions to cross-over youth.	• Basic • Training • Data	<ul> <li>Judges</li> <li>DHS</li> <li>ODE</li> <li>Juvenile Depts</li> <li>CRB</li> <li>Attorneys</li> <li>Community Mental Health</li> <li>Law Enforcement</li> </ul>	12/2015	<ul> <li>Convene stakeholders</li> <li>Identify current gaps in services (including lack of coordination between stakeholders) for cross – over youth</li> <li>Identify potential solutions</li> <li>In collaboration with stakeholders, plan summit to provide training and help communities plan for reform</li> </ul>	<ul> <li>Improve collaboration and coordination between ODE, DHS, Juvenile Departments so that the mental health needs of at risk youth are identified and addressed as early as possible.</li> <li>Increase number of cross-over youth whose mental health needs are effectively addressed and decrease the number and length of contacts with the juvenile justice system.</li> </ul>	<ul> <li>Data         Measure         s</li> <li>File         reviews</li> </ul>	JCIP staff will share data with stakeholders and JCIP AC; feedback will be incorporated into CQI process; results will inform future conference agendas.

Narrative (Description of status of project as related to the outcome upon onset of funding): JCIP has been a driving force in Oregon encouraging cross system collaborations and multi-disciplinary trainings. Since the first JCIP grants 15 years ago, JCIP has collaborated with CRB, DHS, attorneys, CASAs, and community partners to provide training throughout the state. These trainings have strengthened links between child welfare initiatives such as the Oregon Safety Model and court practice, provided specialized child development information, and encouraged data tracking and performance measures to improve practices.

JCIP focused on the implementation of legally sufficient dependency judgment forms in 2011, and it became apparent during file reviews that court forms do not consistently prompt judges to document foster parent or relative presence or participation at dependency proceedings, making their presence difficult to verify during file reviews. Conversely, CRB Findings and Recommendations reports consistently prompt coordinators to note whether foster parents or relatives are present. Model dependency judgment forms have been updated to clearly prompt judges to make an

inquiry regarding notice to and presence of foster parents. According to recent file reviews; foster parents were more likely to be present at CRB reviews than court hearings. In a recent survey of foster parents, foster parents reported being routinely invited to both court and CRB reviews, however, some foster parents reported being discouraged from attending these proceedings. Foster parents also reported having significantly more opportunities to speak during CRB reviews than in court hearings. Foster parents need specialized training on the court process and the specific information about the children in their care that they should be prepared to report to the court.

#### **Annual Update Year #1:**

#### DEVELOP AND DELIVER ANNUAL STATEWIDE SUMMIT ON CHILD ABUSE AND NEGLECT FOR OREGON MODEL COURT

TEAMS AND STAKEHOLDERS INVOLVED IN DEPENDENCY CASES: The Model Court Day: Summit on Child Abuse and Neglect focused on educational outcomes for children in foster care. Foster youth shared information about their educational experience in a panel presentation moderated by Bill Stanton. The executive director of Youth, Rights, & Justice Attorneys at Law, Mark McKechnie, provided a plenary session focused on "Education for Foster Children: Risks, Needs, & Opportunities." Two local collaborative initiatives that support educational well-being outcomes were highlighted, and Oregon's new Foster Youth Tuition Waivers were explained in detail. Model Court Teams were asked to bring representatives from education to the summit. Participants were asked to evaluate their own knowledge before and after the presentations, to discuss educational outcomes for foster youth as a team, and to develop a plan with strategies for improving those outcomes. The Summit also had presentations on Trauma Brain Science and Strengthening, Preserving and Reunifying Families Implementation.

232 stakeholders attended the 2012 Model Court Day Summit on Child Abuse and Neglect. During lunch, each model court team was asked to identify county strategies to improve educational outcomes for foster youth. Five of sixteen teams (31%) completed the assignment. Also during lunch, attendees were asked to complete a self-reflection exercise evaluating their knowledge on five educational topics before and after hearing the sessions on education. Ninety-three attendees completed their forms (40%). The largest reported gains in knowledge were in the areas of statistics related to the educational outcomes of foster youth and stakeholder strategies to improve the educational experience of foster youth.

Average score on self reflection exercise								
Topic Area	Before	After	Change					
Statistics related to the educational outcomes of foster youth	1.8	2.6	0.9					
The Fostering Connections Act	1.6	2.3	0.8					
IDEA/Special Education	1.8	2.4	0.6					
Educational Surrogates	1.8	2.4	0.6					
Stakeholder strategies to improve the educational experience of foster youth	1.5	2.4	0.9					
Based on a scale of 1 to 3								

ENCOURAGE AND SUPPORT FURTHER
DEVELOPMENT OF DEPENDENCY
IMPROVEMENT WORKGROUPS OR
MODEL COURT TEAMS: JCIP staff
provided on-site technical assistance and
consultation to two counties, one who wanted
to refresh their model court team and the other
who wants to start a brand new model court

team. Both demonstrated substantial stakeholder representation from the court, the Citizen Review Board, DHS, the defense bar, DA's office, CASA, and treatment providers. Both teams developed strategies to ensure dependency petitions are adjudicated within 60 days. The JCIP eNewsletter is distributed three times per year.

MULTIDISCIPLINARY EDUCATIONAL PROGRAMS: As part of the Safe and Equitable Foster Care Reduction Initiative Partnership, JCIP has collaborated on multidisciplinary regional training on Neglect, Systems of Care, Differential Response, Trauma and Family Engagement, Shoulder to Shoulder, Statewide ICWA Conference, and the Attorney Academy. JCIP staff provided *Guardian Ad Litem* training in eastern Oregon.

MAINTAIN AND IMPLEMENT JCIP MINI-GRANT PROCESS: JCIP mini grants were awarded for a Foster Youth Convening to support foster youth and foster parents in transition; to a family drug court to support families and train team members; to purchase a parenting curriculum for incarcerated families; to send a multidisciplinary team to a conference on the neurological impact of early childhood trauma, to support the Citizen Review Board Conference, and to send Judges to the NCJFCJ conference.

**Submission Date:** December 28, 2012

#### **Annual Update Year #2:**

# <u>DEVELOP AND DELIVER ANNUAL STATEWIDE SUMMIT ON CHILD ABUSE AND NEGLECT FOR OREGON MODEL COURT TEAMS AND STAKEHOLDERS INVOLVED IN DEPENDENCY CASES:</u>

In August 2013, 282 stakeholders attended the 2013 Model Court Summit on Child Abuse and Neglect. David Mandel introduced the Safe and Together Model, a framework for improving competencies and cross-system collaboration in domestic violence cases involving children. Dr. Melanie Berry from the Oregon Social Learning Center presented research findings related to families involved in the foster care system, focusing on parent-child visitation. She shared strategies for visitation that research suggests might improve child functioning and parent-child attachment. Judge Ned Gordon from New Hampshire discussed his work to address policy and practice issues related to children with APPLA plans. This presentation encouraged court teams to actively pursue all possible permanency options for the child or youth with an APPLA plan. Model Court teams had the opportunity to meet as a team during the Summit to discuss how well their local jurisdictions handle issues around domestic violence, parent/child visitation, and achieving higher-level permanency options for children on APPLA plans. Jurisdictions were asked to identify and describe any successful initiatives related to one of these areas. Additionally, teams were asked to select at least one of these areas that they wanted to improve, and to identify specific strategies that they would commit to implementing at the local level. Twenty-three plans were submitted to JCIP, with each plan including action items that local court improvement teams will pursue for one or more of these topics. In the coming months, JCIP staff will check in with local teams to monitor their efforts with their plans, offer and provide technical assistance when requested, share information between teams, and facilitate and encourage peer-to-peer mentorship. Specific strategies identified by county are in the tables below:

Local Strategies to Implement Safe and Together Model Practices							
Hold the batterer more accountable.		Baker, Linn					
Hold the father to the same standard	as the mother; focus on the perpetrator.	Benton, Curry, Lane, Linn, Polk, Yamhill					

Local Strategies to Implement Safe and Together Model Practices							
Empower fathers	Umatilla						
Order fathers to pay bills	Baker, Umatilla						
Incorporate expectations into release and probation conditions	Clatsop, Columbia, Coos, Grant, Harney, Malheur						
Focus on the Strengths and protective efforts of survivor	Coos, Lane, Douglas, Jackson						
Closer look at language in petitions	Benton, Curry, Linn, Yamhill						
Address jurisdictional issues	Marion						
Identify safety issues for victims and the need for clear concise safety planning	Curry, Polk, Multnomah						
Provide additional training on the Safe and Together Model	Marion, Yamhill, Deschutes						
Focus on behavior and patterns of behavior	Multnomah, Lane, Klamath, Lake, Umatilla, Wasco						
Screen every case for DV/Coordinate with DV Court	Douglas, Lincoln						
Improve communication between systems (criminal and dependency)	Wasco, Benton, Union, Grant, Harney						
Develop a protocol on Women's' crisis	Josephine						
Develop Team Strategies/ Involve DA and DHS in Cross System Collaboration	Benton, Grant, Harney, Lane, Baker						
Identify specifically tailored services	Douglas						

Local Strategies to Improve Parent/Child Visitation Practices							
Focus on positives with parents. Talk about what they are doing well.	Baker, Coos, Douglas, Jackson, Lane, Yamhill						
Utilize Relationship-Based Visitation.	Coos, Clatsop, Columbia, Polk, Tillamook, Umatilla						
Increase Social Services Assistants (SSA) Staffing levels	Clatsop, Columbia, Polk, Tillamook. Washington						
Conduct Weekly Staffing in counties with SSA's	Clatsop, Columbia						
Implement FIND Model / Document serve and return	Coos, Deschutes, Klamath, Lake, Lincoln, Malheur, Multnomah, Umatilla						
Encourage Visits within 48 to 72 hours	Benton, Klamath, Lake, Linn, Multnomah, Yamhill						
Increase Visitation Services to Families, both Quantity and Quality/Consistent, Frequent,	Curry, Deschutes, Douglas, Jackson, Josephine,						
Safe and Age Appropriate Visitation	Marion, Multnomah						
Assure Children are able to call parents after placement	Klamath, Lake, Linn, Wasco						
Involve / Encourage Community Volunteers to assist with transportation, or Supervision	Grant, Harney. Lincoln, Multnomah, Union,						
at visits	Washington, Yamhill						

Local Strategies to Decrease the Number of children in APPLA Placements							
Ensure that all APPLA plans are thoughtful and incorporate family and friends for support	Baker, Lincoln						
Avoid APPLA Plans / Commit to rule out all other permanency plans annually	Benton, Clatsop, Columbia, Douglas, Grant, Harney Malheur, Tillamook, Polk, Umatilla						
Get children to attend court hearings and CRB Reviews / Encourage their involvement in case plans	Coos, Jackson, Klamath, Lake, Lane, Linn, Umatilla						
Recognize that APPLA is not a default.	Deschutes, Jackson						
Provide funding for Guardianships	Douglas						
Focus on Reconnecting Families	Josephine, Yamhill						
Focus on Children's Education, health care, employment, and living arrangements	Lane						
Implement Internal DHS Reviews of all APPLA cases	Marion						
Ensure the Intentionality of APPLA	Multnomah						
Implement Permanency Round Tables with DHS	Umatilla, Union, Wasco						

One-hundred and thirty-four Model Court Summit attendees submitted evaluations on their conference experience. Responses came from a wide range of stakeholders, including 27 attorneys, 26 DHS staff, 19 CASA staff, 18 judges, and 16 court staff. Seventy-four percent of respondents agreed or strongly agreed with the statement "Today's presentations will be useful in shaping my jurisdiction's juvenile court." Sixty-eight percent agreed or strongly agreed with the statement "I had sufficient opportunity to exchange ideas with other participants," and 70% agreed or strongly agreed that "The presentations facilitated meaningful and challenging discussion among my team." Evaluations were particularly positive for the presentation on the Safe and Together Model, with 75% of respondents rating the presentation as a "4" or "5" on a scale from 1 to 5.

Percentage of Responses for Model Court Day Evaluation Statements									
Statement Strongly Disagree Disagree Neutral Agree Strongly Agree									
Presentations will be useful in shaping my juvenile court	1%	2%	23%	61%	13%				
Sufficient opportunity to exchange ideas	2%	12%	18%	45%	23%				
Facilitated meaningful and challenging discussion	1%	4%	26%	51%	19%				

#### ENCOURAGE AND SUPPORT FURTHER DEVELOPMENT OF DEPENDENCY IMPROVEMENT WORKGROUPS OR MODEL

COURT TEAMS: In FFY 2013, JCIP staff facilitated a re-start of a county Model Court Team that had a lapse of local court improvement meetings and activities. This sometimes happens due to competing demands or a change in a key stakeholder at the local level. With JCIP staff support and assistance, twenty-two community partners joined the judge in convening to re-prioritize the team and identify strategies to improve the percentage of TPR proceedings resolved within 182 days of filing. Fourteen of the twenty-two attendees returned evaluations on the re-start training, and the results showed that JCIP was successful in increasing knowledge on how the court was performing, and on assisting the Model Court Team in developing a strategy to improve performance. All fourteen respondents agreed or strongly agreed that they became better aware of how their court was functioning on performance outcomes. The respondents also all agreed or strongly agreed that their court had a plan for improving the outcomes of children in care.

FFY 2013 also showed positive results from JCIP's support of existing Model Court Teams. The Wasco County Model Court Team, for example, met in December 2012 and targeted an improvement in their Time to First Permanency measures. The percentage of cases that had their first permanency hearing within 14 months rose from 60% in the reports for the three quarters before the intervention (covering April-December 2012) to 88% in the three quarters following it. Across the same time periods, the mean days to the first permanency hearing declined from 567 to 410. In FFY 2013, JCIP also prepared to provide FY2014 support to two additional counties that requested assistance in setting up model-court teams. MULTIDISCIPLINARY EDUCATIONAL PROGRAMS: As part of the Safe and Equitable Foster Care Reduction (SEFCR) Initiative Partnership, JCIP collaborated on multidisciplinary regional trainings on Neglect, Systems of Care, Differential Response, Trauma and Family Engagement, and JCIP grant funds helped to support judicial officer participation in these events. JCIP also participated in planning and delivering training at the state Shoulder to Shoulder Conference, the statewide ICWA Conference, and the Attorney Academy. JCIP staff provided Guardian Ad Litem training in eastern Oregon and conducted three regional trainings—one on Trauma-Informed Care, and the other two on ICWA. One of the regional trainings also featured a foster youth panel that was very well received. Another took advantage of video conferencing to allow other counties to participate. Planning also began during FFY 2013 to conduct the Trauma-Informed Care Training in another county. In October 2012, a panel of judges and JCIP staff also presented a workshop entitled "A Practical Guide to Juvenile Court Dependency Hearings." This workshop was requested to help tribal social workers understand the purpose and decisions made at each hearing and how they could appropriately participate in court hearings and present relevant information.

As noted above (page 14), attendees at the ICWA Training in Coos County reported that the training held there increased both their knowledge of ICWA and the spirit that led to its enactment. The Trauma-Informed Care Training, which was held in Tillamook County, received similarly positive reviews from the 20 out of 32 attendees who turned in their evaluations. On a scale from 1 (poor) to 5 (excellent), the respondents gave the value of information presented an average rating of 4.67, their ability to apply information at work a rating of 4.33, and the overall quality of the session a 4.6 average rating. Attendees were also asked to rate, on a scale of 1 to 5, their level of knowledge on the topic both before and after the workshop. Preworkshop knowledge averaged 2.33, while post-workshop knowledge levels were at an average of 3.78, showing that, in addition to providing valuable and applicable information, the workshop also brought about a substantial (1.53-point) improvement in the respondents' knowledge of trauma-informed care.

DEVELOP AND IMPLEMENT TRAINING FOR FOSTER PARENTS ON COURT AND CRB PROCESS: A referee and JCIP staff made a presentation at the Shoulder to Shoulder conference entitled "The Court and CRB Want to Hear from You." Information was given on the purpose of the various dependency hearings and information foster parents could provide to help the court make its required findings. The room was filled to capacity. Pre- and post-tests were given to participants to evaluate their understanding of their right to notice, right to be heard, party status, how Citizen Review Board reviews differ from court hearings, and the type of information they should share with the judge. Additionally, the conference organizers conducted an evaluation of the entire conference including this workshop. Comments received for this session include the following:

- Awesome, helpful information, excellent presentation.
- Because there was a cancellation and then 15 mins. still no instructor I moved to a third option. I was pleasantly surprised to have a judge there. I missed having judges panel which I had missed taking last year.
- Great class great handouts. Always good to hear from judges.
- Excellent presentation on how the system works good or bad.
- Foster Parents are not a legal party to the juvenile court proceedings.
- It was helpful but very county based
- The judge needs to update his information.
- The room was too small to accommodate the level of interest. It would have benefited from more time. One speaker only had a few
  minutes to talk.
- This was my third choice--others were full. I first wanted Trauma Informed Care and 2<sup>nd</sup> Empowering Children in Foster Care. Two spaces were left in The Court and CRB--this was my third choice--but a great class.

29. Please evaluate the workshop & speaker you attended in Workshop Series B (1:30 p.m.
- 3:00 p.m.) "The Court and CRB Want to Hear From You!- Shary Mason, Leola McKenzie,
and Honorable David Knofler"

	Excellent	Very Good	Satisfactory	Fair	Poor	N/A	Rating Average	Response Count
Met expectations based on title & description	45.2% (14)	38.7% (12)	12.9% (4)	0.0%	3.2%	0.0%	4.23	31
Speaker(s) was engaging & knowledgeable	45.2% (14)	38.7% (12)	9.7% (3)	3.2%	3.2% (1)	0.0%	4.19	31
Practical use information obtained	45.2% (14)	32.3% (10)	19.4% (6)	0.0%	3.2% (1)	0.0%	4.16	31

 Very helpful overview of the foster care court process! Very informative.

Additional Comments Regarding Workshop

514

9

31

#### **MAINTAIN AND IMPLEMENT JCIP MINI-GRANT PROCESS:**

During FFY 2013, JCIP awarded several mini-grants to improve stakeholder response in child abuse and neglect cases. A \$5000 grant went to a Parent Mentor Program for the provision of orientation for dependency preliminary hearings for parents new to the system. This program supports a parent mentor to be present daily from 1:00 to 3:00 p.m. to provide general support and information to all parents. The goal of this program is that support will increase parent engagement in the court and child welfare process.

Grants for parent education enabled two organizations—Coastal Families Together of Lincoln County and the Deschutes Family Drug Court—to purchase curricula and implement education programs. Coastal Families Together used their grant to purchase a parenting education curriculum, and delivered six-week Nurturing Parenting Workshops to over 100 incarcerated parents in Lincoln County. The success of the classes led to additional funding from the Lincoln County Sherriff's Department to expand the curriculum. The Deschutes Family Drug Court used a curriculum developed by Healthy Families of the High Desert, and implemented a pre- and post-evaluation. The eleven participants who have thus far completed the program and post-evaluation showed over a 60% increase in parenting knowledge.

JCIP also awarded \$4775 for replication costs for an emerging Relief Nursery, with an eye toward development of a successful model to be funded through the state legislative process. In September 2013, an additional \$4500 was awarded to Lutheran Community Services Northwest to support A Family Place Emerging Relief Nursery by assisting with the purchase of Family Tracker software.

Another grant was awarded to the Coos County Foster Parent Association to document children's cultural and personal histories in Life Story Books. The grant was used to purchase digital cameras, color printers, ink, paper, and supplies for the purpose of taking and printing pictures of children in foster care. Two books were completed this past year, documenting children as they went through the adoption process. Staff from the Foster Parent Association reported that these books give children a documented history of who they are and give them hope for their future. The grant also enabled pictures of key events to be taken for future Life Story Books for children who are currently moving through the permanency process.

JCIP also supported four conferences with mini-grants of up to \$5,000: the Juvenile Law Training Academy, the Shoulder to Shoulder Conference, the CRB conference, and the Statewide ICWA Conference. In all these events provided more than 1,600 people across the state with two or more days of training specific to juvenile court dependency proceedings and child welfare cases.

**Submission Date: 12/27/13** 

Annual Update Year 3 (October 1, 2013 – September 30, 2014)

**DEVELOP AND DELIVER ANNUAL STATEWIDE SUMMIT ON CHILD ABUSE AND NEGLECT FOR OREGON MODEL COURT TEAMS AND STAKEHOLDERS INVOLVED IN DEPENDENCY CASES:** Last year, Model Court teams had the opportunity to meet as a team during the August 2013 Summit to discuss how well their local jurisdictions handle issues around domestic violence, parent/child visitation, and achieving higher-level permanency options for children on APPLA plans. Jurisdictions were asked to identify and describe any successful initiatives related to one of these areas. Additionally, teams were asked to select at least one of these areas that they wanted to improve, and to identify specific strategies that they would commit to implementing at the local level. Twenty-three plans were submitted to JCIP, with each plan including action items that local court improvement teams will pursue for one or more of these topics. Since August, 2013, JCIP staff checked in with local teams to monitor their efforts with their plans, offer and provide technical assistance when requested, share information between teams, and facilitate and encourage peer-to-peer mentorship.

The 2014 Summit was held in Bend, Oregon, and sought to have groups build on the plans from last year. Attendees heard a number of presentation's on DHS's differential response rollout, Model Court successes over the past year, and permanency round tables. The collection of online evaluations on the Summit should be completed by mid September.

#### ENCOURAGE AND SUPPORT FURTHER DEVELOPMENT OF DEPENDENCY IMPROVEMENT WORKGROUPS OR MODEL

COURT TEAMS: JCIP staff facilitated the start up of a model court team in Curry County in October. They have been working on providing a training on alcohol/drug addiction, recovery and mental health issues; reviewing JCIP data statistical reports to track and meet timelines; At Risk Youth and a Cross-Over Youth Practice Model; distribution of forms at hearings; and improving attendance at CRB and Court hearings, especially by older Youth. JCIP has been working with representatives from Grant and Harney Counties to identify stakeholders in the community and start a Model Court Team. Efforts were made to convene stakeholders in early, 2014, but due to date conflicts and transitioning personnel at DHS, the meeting has been rescheduled to September 4, 2014. JCIP staff will travel to the meeting, present information on the formation and workings of a Model Court Team and help facilitate discussions among stakeholders. Lane County has also requested information about model court teams and initial conversations have begun with the Judge in that County.

Multnomah County Model Court formed an Immigration sub-committee that provided three brownbag luncheons: "Immigration & Children" by Immigration and Counseling Services; "Consulate of Mexico in Portland: Family Law Cases" by the Consul for the Protection Department and the Consular's officer, and "International Issues and Oregon DHS Child Welfare".

MULTIDISCIPLINARY EDUCATIONAL PROGRAMS: JCIP staff managed seven sessions at the CRB's Annual Conference in May, 2014. The conference was attended by 225 stakeholders, including CRB members, CASA volunteers, judges, and presenters from DHS and other outside entities. First, staff worked with a nationally known expert on the dynamics of sex abuse, Cory Jewell Jensen, who presented the latest research regarding the incidence and dynamic of sex abuse, and risk assessment for purposes of reunification. In addition, Ms. Jewell Jensen presented on a panel with JCIP staff about appropriate services for child victims of sex abuse, which included an overview of what sex abuse victims experience, the

role of child abuse assessment centers, and how CRB members should review cases involving child sex abuse. Also, JCIP staff moderated a panel of judges who discussed how case law and DHS policy impact how these cases are reviewed by the court and the CRB. Second, JCIP staff led two sessions on Differential Response. The sessions focused on explaining the difference between the traditional track for abuse and neglect cases and those that will be routed to the new alternative response track. In addition, staff explained the DHS's Strengthening, Reunifying and Preserving Families (SPRF) program, and how that fits in with Differential Response. JCIP staff explained how these changes impact CRB reviews. Last, JCIP staff presented information about how to review cases to ensure the medical and mental health needs of foster children are met. JCIP staff also developed and presented a "CRB Health Care Checklist" for use in CRB reviews, providing CRB members with an easy reference tool to help them assess whether DHS has provided the necessary services to safeguard a child's health and well-being. JCIP staff also organized a panel presentation on "Culturally Appropriate Services: A Tribal Perspective"

As shown in the table below, conference attendees reported large increases in knowledge from attending the sessions described above.

Presentation Name	Average	Average Knowledge	Average Increase in	<b>Total Responses</b>
	<b>Knowledge Before</b>	After Session*	Knowledge	
	Session*			
Decision-Making in Cases of Child Sex Abuse, Part 1	2.88	4.51	1.63	42
Decision-Making in Cases of Child Sex Abuse: How and	3.01	4.57	1.56	68
When to Let Offenders Live with Children				
Sexual Victimization of Children: Understanding the	3.04	4.52	1.48	46
Impact on Children				
What Does Differential Response Mean for CRB	2.43	3.84	1.41	40
Views from the Bench (Judge's Panel)	2.94	4.21	1.27	39
Health and Medical Care	3.06	4.13	1.07	16
Culturally Appropriate Services Panel				
*Attendees were asked to rate their knowledge before and	after the session on a sc	eale from 1 (very little) to	5 (excellent).	

JCIP staff, through the Children's Justice Act Task Force, approved funding for a session at the Shoulder to Shoulder conference in November, 2013, entitled "Facilitating Effective Child and Youth Participation in the Juvenile Court Process". A benchcard and other materials provided at the session are linked on the JCIP website for court and stakeholder use.

	Excellent	Very Good	Satisfactory	Fair	Poor	N/A	Average	Count
Met Expectations based on title and description	47.1% (24)	23.5% (12)	13.7%(7)	11.8%	2.0% (1)	2.0% (1)	4.04	51
Speaker(s) was engaging and knowledgeable	47.1% (24)	23.5% (12)	15.7% (8)	7.8% (4)	2.0%(1)	3.9%(2)	4.10	51
Practical use information obtained	38.0% (19)	26.0%(13)	18.0%(9)	12.0% (6)	2.0%(1)	4.0% (2)	3.90	50

DEVELOP AND IMPLEMENT TRAINING FOR FOSTER PARENTS ON COURT AND CRB PROCESS: JCIP has also been working with DHS and Portland State University to review the current curricululm offered to foster parents about appearing in court, and ensure it is accurate and up to date. This process has included review and feedback by a juvenile court judge and referee in Washington County.

**DEVELOP, IMPLEMENT AND UPDATE SPECIALIZED EDUCATIONAL PROGRAM FOR ATTORNEYS ON APPELLATE CASE LAW:** JCIP staff has been compiling summaries of Oregon appellate opinions issued since July 1, 2013 into two outlines for use by judges and attorneys. One is a quick reference tool classifying cases into searchable categories, and the other provides more detail about the facts and holdings of the cases. These outlines will provide the necessary ground work for an educational program for attorneys.

MAINTAIN AND IMPLEMENT JCIP MINI-GRANT PROCESS: JCIP has awarded three mini-grants since October 1, 2013. JCIP provided \$5,000 for the Juvenile Law Training Academy, a two day conference in October, 2013 primarily designed to improve attorney representation of children and parents in juvenile dependency cases. In addition, a \$5,000 grant was provided for the Shoulder to Shoulder Conference in November 2013, a multidisciplinary training addressing a wide range of topics relevant to child welfare cases. Finally, JCIP awarded \$4,020 to Jackson County and \$2,925.00 to Josephine County for a Trauma Informed Conference in February and March, 2014. The funds were used to supplement an award through Casey Family Programs to hire Mandy Davis as a speaker, with the JCIP funds covering meal costs for attendees and continuing education credits, and videotaping and 10 DVD's of the Josephine County training.

### Outcome #4: Improved outcomes in child abuse and neglect cases through system improvements and advocacy

**Need Driving Activities & Data Source:** Oregon's Executive, Legislative, and Judicial Branches have all experienced significant agency budget reductions in response to revenue shortfalls in the past two biennia and the current budget period. Now more than ever, maximizing existing resources through interbranch collaborations and cross-training programs is necessary to ensure that reduced resources are directed towards initiatives and practices with demonstrated effectiveness.

Measurable Objective: Increase number of courts using Model Juvenile Dependency Forms and maintain (or increase) timeliness measures:

• Time to Jurisdiction, including % of cases not meeting the timeline that have a documented good cause finding for the delay.

Time to First Permanency Hearing

Time to Resolution of TPR

Strategic Category:	Capacity B			tion Improvement Systemic Reform		ic Reform	
Activity or Project Description	CIP Funding Stream	Collaborative Partners	Timefram e	Anticipated Outputs & Results of Activity	Target Improvement	Data Source	Feedback Vehicle
Develop and recommend long term structure for CASA administration in Oregon.	• Basic	<ul> <li>Judicial Branch</li> <li>Executive Branch</li> <li>Legislative Branch</li> <li>CASAs</li> </ul>	9/2014	<ul> <li>Committee     established to meet     requirements of     HB4082</li> <li>Report to Legislative     Assembly</li> </ul>	Increase legislator understanding and support of CASA programs and administrative issues.	<ul><li>Meeting notes</li><li>Report</li></ul>	JCIP staff will share information with stakeholders and partners and encourage legislative support of the report.

Activity or Project Description	CIP Funding Stream	Collaborative Partners	Timefram e	Anticipated Outputs & Results of Activity	Target Improvement	Data Source	Feedback Vehicle
Juvenile Dependency Interbranch Workgroup	• Basic	<ul> <li>Judicial Branch</li> <li>Executive Branch</li> <li>Legislative Branch</li> </ul>	Ongoing	<ul> <li>2 -4 workgroup meetings a year including members of the 3 branches.</li> <li>Problem-solving and continuing system improvement based on shared body of knowledge of current science and evidence-based practices.</li> </ul>	<ul> <li>Ensure effective application and thoughtful amendment of Juvenile Dependency Code.</li> <li>Increase legislator understanding of and support for effective resolution of child welfare issues.</li> </ul>	<ul><li> Meeting notes</li><li> Legislation</li><li> Legislative trainings</li></ul>	JCIP staff will share data with Juvenile Dependency Interbranch Work group; feedback will be incorporated into CQI process; results will inform work of JCIP and courts with this Work group.

Activity or Project	CIP Funding	Collaborative	Timefram	Anticipated Outputs	Target	Data Source	Feedback Vehicle
Develop a framework and implement Judicial Engagement and Leadership Institute (JELI)	Stream  Basic Training Data	Partners  Oregon Judges	e Completed and Ongoing	Results of Activity      Establish JELI steering committee, JELI description, goals, and survey.     Support attendance of JELI steering committee at NCJFCJ conference     Develop and support workgroups for 3 JELI initiatives     Develop and support 1 day issues work group summit for JELI participants.     Create and support online resource and discussion forum for judges	Improvement  Increased understanding of judicial officer role in leading systemic change at the local level. Increased use of legally sufficient forms & juvenile code reform Increase timeliness of adoptions through quicker identification of the adoptive resource Increase number of court reports with clearly defined conditions of return	<ul> <li>File Reviews</li> <li>Meeting notes</li> <li>Agendas</li> <li>On-line discussion data base</li> <li>Survey</li> </ul>	JCIP staff will share data with JELI Steering Committee and JCIP AC; feedback will be incorporated into CQI process focusing on local court performance; results will inform JCIP and local court reform efforts.
Support JELI activities	<ul><li>Basic</li><li>Training</li><li>Data</li></ul>	<ul><li>Judges</li><li>Law Schools</li></ul>	Ongoing	<ul> <li>Develop and support workgroups for 2-3         JELI initiatives.</li> <li>Develop and support annual 1 day issues work group summit for JELI participants.</li> <li>Workgroups report out at annual Eyes Conference.</li> <li>Tools created for judicial leadership at local level.</li> </ul>	Increased understanding of judicial officer role in leading systemic change at the local level.	<ul><li> Meeting notes</li><li> Agendas</li><li> On-line discussion data base</li></ul>	JCIP staff will share data with JELI Steering Committee and JCIP AC; feedback will be incorporated into CQI process focusing on local court performance; results will inform JCIP and local court reform efforts.

Activity or Project  Description	CIP Funding Stream	Collaborative Partners	Timefram e	Anticipated Outputs & Results of Activity	Target Improvement	Data Source	Feedback Vehicle
JCIP participation in DHS Policy Committees or TA on issues intersecting with court process	• Basic • Data	<ul><li>DHS</li><li>Judges</li><li>CRB</li></ul>	Ongoing	<ol> <li>Termination of wardship and finalizing adoptions through ORKids.</li> <li>Trial Reunification hearing requirements with ORKids changes.</li> <li>FFY 2013:         <ul> <li>Guardianships,</li> <li>Foster Children Bill of Rights,</li> <li>Grand Parent Rights</li> <li>Face to face contact</li> </ul> </li> </ol>	Dependent on goals of committees, task forces, and workgroups.	Dependent on goals of committees, task forces, and workgroups	Dependent on goals of committees, task forces, and workgroups.

Activity or Project	CIP Funding	Collaborative	Timefram	Anticipated Outputs	Target	D-4- C	E. J. 1. 1. 17.1.2.1.
Description	Stream	Partners	e	& Results of Activity	Improvement	Data Source	Feedback Vehicle
JCIP and judicial officer participation in statewide committees, task forces, and workgroups	<ul> <li>Basic</li> <li>Training</li> <li>Data</li> </ul>	All Child     Welfare and     Juvenile     Dependency     Stakeholders	Ongoing	Court and JCIP input on statewide committees, task forces, and workgroups, for example:     CASA Task Force     CASA Task	Dependent on goals of committees, task forces, and workgroups.	Dependent on goals of committees, task forces, and workgroups.	Dependent on goals of committees, task forces, and workgroups.

Narrative (Description of status of project as related to the outcome upon onset of funding): The dependency court and the child welfare agency are both responsible for protecting children and achieving permanency. Yet, at times, the court and the agency work independently of one

another sometimes resulting in the crafting of policies and procedures that are troubling or difficult for each other, or another child welfare system stakeholder, to implement. JCIP has long encouraged dependency stakeholders to commit time, effort, energy, and resources to collaborative efforts. At the state level, it is easy to see the power of collaborative efforts to transform systems, and to improve the lives and outcomes of children in foster care. Dedication of JCIP staff time and resources to these efforts is an investment worth making.

### **Annual Update Year #1:**

JCIP PARTICIPATION IN DHS POLICY COMMITTEES OR TA ON ISSUES INTERSECTING WITH COURT PROCESS: JCIP staff has been actively involved in the Safe and Equitable Foster Care Reduction Partnership. Activity has most recently centered around three regional convening's consisting of topics on family engagement, trauma and working with the media. JCIP staff presented feedback to the Differential Design Team from the perspective of the court, facilitated a break-out session at the Differential Response Orientations, helped to set priorities and funding for the Children's Justice Act Task force, and has been actively involved in planning for the October ICWA Conference and November Shoulder to Shoulder Conference. A panel of judges will present information on the state court process at the ICWA conference and JCIP staff will present information on the court process to foster parents, relatives and youth at the Shoulder to Shoulder conference. JCIP staff attended Knowing Who You Are Training and participated in a Shared Learning Collaborative on Knowing who You Are

JELI: In the fall of 2011, JCIP staff and four juvenile court judges formed a steering committee to develop and support the OREGON JUDICIAL ENGAGEMENT AND LEADERSHIP INSTITUTE (JELI). The JELI's mission is to assist and encourage judges and referees to be actively engaged year-round in examining juvenile court dependency system issues and developing solutions and strategies to address them, with the goal of improving outcomes for Oregon children and families. To carry out its mission, the JELI has done the following: (1) conducted an "issue identification survey" of Oregon juvenile court judges and referees asking them to identify and prioritize the problems of law, "process," and policy that should be addressed and resolved during the next 12-24 months; (2) based on the survey responses, identified and supported 3 Work Groups—"Reasonable Efforts," "Adoption Timeliness," and "Juvenile Code and Legally Sufficient Forms" -- each made up of judicial officers and each charged with developing a specific state-wide, judge-led initiative (and performance measures) to address the identified problem and presenting the initiative at the August 2012 "Through the Eyes of a Child" conference of the state's juvenile court judges and referees; (3) developed and supported an on-line resource and discussion forum where judges and referees can ask and answer the legal and procedural questions that confront them; and (4) taken initial steps to develop a "Juvenile Law Research Project" for judges and referees who, in collaboration with Oregon's three law schools, wish to engage in research, multidisciplinary training and symposia related to field of juvenile law.

Submission Date: December 28, 2012

### **Annual Update Year #2:**

<u>DEVELOP AND RECOMMEND LONG TERM STRUCTURE FOR CASA ADMINISTRATION IN OREGON:</u> JCIP has worked with other departments and stakeholders on creating a report with recommendations to the Oregon Legislature on future administration for the CASA program. Several meetings occurred in FFY 2013 to develop a work plan and gather input from local CASA programs on the role and function of a state administering agency. The committee's work is ongoing, and is not due to be completed until September 2014.

<u>JUVENILE DEPENDENCY INTERBRANCH WORKGROUP:</u> The Juvenile Dependency Interbranch Workgroup was largely inactive in FFY 2013, but JCIP continued to advocate with individual legislators to promote awareness and support for effective resolution of child welfare issues.

DEVELOP A FRAMEWORK AND IMPLEMENT OREGON JUDICIAL ENGAGEMENT AND LEADERSHIP INSTITUTE (JELI)/ SUPPORT JELI ACTIVITIES: At the second annual JELI spring conference in May 2013, current members of the three JELI work groups met to consider and address the following question: "How can JELI, including its Work Group component, be structured so that it is truly judge-led and self-sustaining?". In response to that charge, the judges and referees in attendance developed a new organizational structure and draft charter for the JELI program that meets those two criteria. At the conference, the three work groups also planned the "next steps" to be taken with respect to the initiatives developed by the groups and presented at the August 2012 "Through the Eyes of a Child" conference, including outcome and performance measurement.

The JELI Charter has since been finalized and signed by the Chief Justice. JELI is an important part of Oregon's JCIP. The membership of JELI consists of any Oregon trial or appellate judge or referee who agrees to participate in JELI activities and promote its purpose. An Executive Committee was established, to include a Chair, Chair-elect, Secretary, and such other officers as the committee shall deem necessary. The JCIP Staff Counsel and Oregon's Juvenile Court Programs Director are ex-officio non-voting members of the Executive Committee. The purpose of the Executive Committee is to execute the JELI goals and work plan and to develop such additional activities as it deems necessary and proper.

JCIP is committed to assisting JELI with convening a spring conference each year devoted to a topic specific to judicial engagement and leadership. The spring JELI conference will also be the forum for setting JELI's goals and work plan for the coming year. The Executive Committee creates subject matter committees, both standing and ad hoc, to address juvenile justice system problems and juvenile court improvement goals and initiatives. The Executive Committee provides each committee with a charge identifying the work requested and a deadline for its completion. Recommendations and formal plans for OJD adoption on education, system improvement, and administration, if any, will be provided to the Chief Justice for consideration and approval.

Although JELI remains a new organization, it has already created workgroups dealing with Forms, Code Revision, Reasonable Efforts, Conditions for Return, and Adoption/Concurrent Planning. The work of these groups has already produced positive results, including the creation an adoption tool kit calling for judges to hold a review hearing or require an explanation from DHS if a child has been freed but not placed in an adoptive

placement within 90 days. The Forms Workgroup is also working to create a standard form for DHS to use in submitting its reports to courts across the state.

### JCIP PARTICIPATION IN DHS POLICY COMMITTEES OR TECHNICAL ASSISTANCE ON ISSUES INTERSECTING WITH

COURT PROCESS: JCIP has continued its participation in the SEFCR initiative, serving as the liaison between the SEFCR Core Team and SEFCR Family Finding Programs. As DHS moved towards implementing their Differential Response program, JCIP staff and a judge participated in a two-day Differential Response Peer Technical Assistance match with Ohio. This was followed by JCIP participation Differential Response Implementation Meeting. JCIP also served as a member of the Family Connections Oregon Task Force, and was again actively involved in planning the October ICWA Conference and the November Shoulder to Shoulder Conference.

JCIP AND JUDICIAL OFFICER PARTICIPATION IN STATEWIDE COMMITTEES, TASK FORCES, AND WORKGROUPS: See full list on pages 1-3 of FFY

2013 Self Assessment.

**Submission Date: 12/27/13** 

Annual Update Year 3 (October 1, 2013 – September 30, 2014)

**DEVELOP AND RECOMMEND LONG TERM STRUCTURE FOR CASA ADMINISTRATION IN OREGON:** JCIP has worked with other departments and stakeholders on creating a report with recommendations to the Oregon Legislature on future administration for the CASA program. Monthly meetings occurred in FFY 2014 to implement the work plan and gather input from state agency heads and local CASA programs on the feasibility administering state fund distribution and reporting for local CASA programs. The committee concluded their work and submitted their report to the Oregon Legislature in August 2014.

JUVENILE DEPENDENCY INTERBRANCH WORKGROUP: JCIP staff and several Oregon judges met with legislators in spring 2014 to discuss key issues and areas of concern that may require legislative policy or support as well as the reconvening of the Juvenile Dependency Interbranch Workgroup. Legislators appreciated the opportunity to learn about the judicial role in child welfare cases, the impacts of current issues on juvenile court cases and processes, and agreed that the workgroup promotes awareness of child welfare issues. The legislative members will invite bipartisan participation and reconvene the workgroup.

### DEVELOP A FRAMEWORK AND IMPLEMENT OREGON JUDICIAL ENGAGEMENT AND LEADERSHIP INSTITUTE (JELI)/ SUPPORT JELI ACTIVITIES:

JELI work continues through several judicial lead workgroups: Anatomy of a Case, Forms, Code Revision, Reasonable Efforts, Conditions for Return, and Adoption/Concurrent Planning. This year, the work of these groups produced: a model DHS court report, updated model court forms, a full day experiential training for judges who attended the annual conference. JCIP staff support the workgroups, but the groups are formed and lead by judicial officers

### JCIP PARTICIPATION IN DHS POLICY COMMITTEES OR TECHNICAL ASSISTANCE ON ISSUES INTERSECTING WITH

COURT PROCESS: JCIP staff are active members of the DHS Child Welfare Advisory Committee, Children's Justice Act Task Force, and the DHS caseload forecast steering committee. JCIP has continued its participation in the SEFCR initiative, serving as the liaison between the SEFCR Core Team and SEFCR Family Finding Programs. As DHS moved towards implementing their Differential Response program, JCIP staff was actively involved in Differential Response Implementation Meetings. JCIP also served as a member of the Family Connections Oregon Task Force, and was again actively involved in planning the October ICWA Conference and the November Shoulder to Shoulder Conference.

Submission Date: 8/29/14

Outcome #5: Increased Technological Capabilities and Data Sharing Across Systems

**Need Driving Activities & Data Source:** In August 2011 DHS implemented ORKids, the new child welfare case management system. Since that time, there have been issues with the daily electronic data transfers from DHS to OJD. OJD's first trial court went live with Oregon eCourt's Odyssey CMS in June, with subsequent trial courts implementing over the next two years. Implementing new case management systems requires changes in existing reports to maintain performance measures in the new system. It is critical to have resources dedicated to the managing, assessing, and troubleshooting data issues.

Court Function Improvement

Measurable Objective: Maintain existing data reports and develop new reports to measure improvement efforts.

Strategic Category:									
Activity or Project Description	CIP Funding Stream	Collaborative Partners	Timefram e	Anticipated Outputs and Results of Activity	Target Improvement	Data Source	Feedback Vehicle		
Configure dependency components of Odyssey Oregon eCourt case management system	• Data	OJD DHS Oregon eCourt Design Team JCIP Advisory Committee	9/2016	New Oregon eCourt case management system captures all needed juvenile dependency case information to continue existing reporting and develop new reports.	• Increased in ability to track juvenile data points (ex. ICWA eligibility, presence of child, foster parents, and relatives at hearings,)	<ul><li>OJD Oregon eCourt</li><li>JOIN</li><li>OJIN</li></ul>	JCIP staff will share data with JCIP AC; feedback will be incorporated into CQI process; results will inform work of local courts.		

Ctratagia Catagorny Conscity Duilding

Activity or Project Description	CIP Funding Stream	Collaborative Partners	Timefram e	Anticipated Outputs and Results of Activity	Target Improvement	Data Source	Feedback Vehicle
Ensure accurate data entry in OJIN and Odyssey	• Data • Training	• Court Staff	Ongoing  Completed 12/2013	<ul> <li>Quarterly data reports are reviewed, checked for accuracy, and identified issues are resolved with trial courts.</li> <li>Juvenile dependency case data are entered into OJIN and Odyssey accurately.</li> <li>Regional training on Juvenile Dependency Data Entry Protocols</li> <li>Facilitate best practices meeting for data entry staff from Odyssey counties to establish data entry protocols and prepare for the next generation of quarterly reports in Odyssey.</li> </ul>	Local courts report that local data continues to be accurate or is more accurate	OJD Oregon eCourt JOIN OJIN	JCIP staff will share data with JCIP AC and local courts; feedback will be incorporated into CQI process; results will inform work of local courts.
Modify and enhance dependency timeliness reports for the required CIP performance measures	• Data	ETSD     JCIP Data & Analysis     Committee	Completed 7/2012  Completed 7/2012  12/2014	<ul> <li>Development and distribution of new timeliness reports by county that calculate mean and median time.</li> <li>Development of time to permanency measure by permanency type at the statewide and local level.</li> <li>Create new required CIP performance measure reports to run from Odyssey CMS</li> </ul>	<ul> <li>Courts will examine and work with timeliness data in a new way (compared to % of cases within time lines)</li> <li>Courts will maintain or improve performance on required CIP performance measures</li> </ul>	OJD Oregon eCourt JOIN OJIN	JCIP staff will share data with Region X and National CIP staff with annual reports; feedback will be incorporated into CQI process; results will inform work of JCIP data analyst.

Activity or Project Description	CIP Funding Stream	Collaborative Partners	Timefram e	Anticipated Outputs and Results of Activity	Target Improvement	Data Source	Feedback Vehicle
Provide court data to DHS as requested (i.e. CFSR, IV-E)	• Data	• DHS	Ongoing	Development and distribution of data reports as requested by DHS.	DHS will supplement their data with court data	OJD Oregon eCourt JOIN OJIN	JCIP staff will share data with JCIP AC and DHS; feedback will be incorporated into CQI process; results will inform work of local courts.
Configure Odyssey CMS to accept data transfer from DHS	• Data	<ul> <li>DHS</li> <li>CRB</li> <li>ETSD</li> <li>Tyler Tech.</li> <li>Oregon eCourt Sponsors</li> <li>Oregon Legislature</li> </ul>	9/2016	<ul> <li>Accurate daily downloads of child welfare data provided for use by courts and CRB</li> <li>Linking of dependency cases with Child Welfare and CRB data</li> </ul>	<ul> <li>Establishment of data exchange for Odyssey courts</li> <li>Incorporation of Child Welfare data in JCIP Odyssey reports</li> <li>Increased ability to provide courts and stakeholders with data on time in care and permanency planning</li> <li>Decrease in the percentage of transferred cases on exception reports (as compared with JOIN data transfers)</li> </ul>	<ul> <li>OJD Oregon         eCourt</li> <li>DHS Data         Transfer</li> </ul>	JCIP will share data with the courts, DHS, stakeholders, and Model Court teams; data will be incorporated into JCIP reports to inform CQI and will be used as needed to guide JCIP, court, and Model Court initiatives.
Troubleshoot ORKids data transfer issues	• Data	• DHS • ETSD	Ongoing	Timely and accurate Child Welfare data is provided for use by courts and CRB.	<ul> <li>Accurate data exchange</li> <li>Decrease number of cases that show up on daily exception reports (indicating data transfer errors)</li> </ul>	• JOIN	JCIP staff will share data with JCIP AC and DHS; feedback will be incorporated into CQI process; results will inform work of local CRB and JCIP.

Activity or Project Description	CIP Funding Stream	Collaborative Partners	Timefram e	Anticipated Outputs and Results of Activity	Target Improvement	Data Source	Feedback Vehicle
Provide monthly and quarterly juvenile dependency data reports and special reports upon request	• Data	<ul> <li>Judges</li> <li>CRB</li> <li>DHS</li> <li>Stakeholders</li> <li>Legislature</li> <li>National orgs.</li> </ul>	Ongoing	Development and distribution of data reports as requested by child welfare stakeholder groups.	Stakeholders will supplement their data with court data	OJD Oregon eCourt JOIN OJIN	JCIP staff will share data with JCIP AC and stakeholders; feedback will be incorporated into CQI process; results will inform work of local courts.
Develop and implement evaluation tools for JCIP educational and grant sponsored activities	• Data	<ul><li>Judges</li><li>CRB</li><li>Court staff</li><li>DHS</li><li>Stakeholders</li></ul>	Ongoing  12/2014 and ongoing	<ul> <li>Evaluation summaries for JCIP educational programs, JELI activities, Model Court Activities are developed and reviewed with JCIP Advisory Committee.</li> <li>File reviews conducted by JCIP and CRB staff to monitor improvements in court practice</li> </ul>	Activities are consistently tracked and monitored to ensure opportunities to track outcomes	<ul><li>Surveys</li><li>File reviews</li><li>Court observation</li><li>Interviews</li></ul>	JCIP staff will share data with JCIP AC and stakeholders; feedback will be incorporated into CQI process; results will inform work of JCIP.

Narrative (Description of status of project as related to the outcome upon onset of funding): Oregon JCIP began to focus on data in fall 1999 by bringing together a statewide committee of court staff, supervisors, and administrators to develop data entry protocols. JCIP worked with the JCIP Advisory Committee to identify and define performance measures, and in July 2000 JCIP started distributing data reports to local courts - number and length of hearings and number of cases meeting time to jurisdiction standards. We believe that PMs that provide local courts with continuous data at regular intervals are one of the best tools for program improvement! JCIP took responsibility for training local court teams - including judges, administrators, and data entry staff as well as all system partners - to understand performance measures, how to read and interpret data reports, and how to identify possible ways each participant in the process can tweak practices that might improve the measure. JCIP also encourages the court staff meet regularly to report successes and challenges in changes in practices, monitor data, and try new approaches. Through data and our model court teams, we helped local teams implement continuous improvement strategies. Because of statewide measures, the work at the local level is prioritized. Despite the budget cuts that included layoffs and furloughs, our Time to Jurisdiction statewide measure remains above our statewide target (70%)!

### **Annual Update Year #1:**

Yamhill Circuit Court went live with Odyssey (the new case management system) on May 30, 2012. There have been numerous issues related to how the juvenile dependency case information was converted from the old system (OJIN). JCIP staff is working with Tyler Technologies to ensure that there are changes in how juvenile dependency cases are converted in subsequent courts. JCIP also dedicated staff time to helping Yamhill accurately convert their dependency cases. Once a few courts have moved to the Odyssey system, JCIP will develop new data entry protocols, and re-write the existing performance measure (PM) reports in Odyssey. The five new PMs required by CIP have been written and are in the process of being finalized (Attachment 1). Every judge attending Through the Eyes of a Child, XV received statewide and court level reports for each of the new PMs. JCIP staff also led a workshop which presented the reports to the judges and explained what each report measures. Judges were asked to review their court level reports with their staff and report any needed changes to JCIP staff. Once the new CIP reports are finalized, courts will received 13 juvenile performance measure reports quarterly!

**New Performance Measures for April through June 2012** 

Report – Statewide Data		n	Mean Number of Days between Events	Median Number of Days between Events
Time to First Permanency Hearing	<b>Looking Back</b>	796	443	366
Time between Subsequent Permane	ncy Hearings 1	1689	258	286
Time to Filing of TPR Petition		187	454	411
Time to Resolution of TPR		242	681	633
	Reunification	152	800	488
Children Achieving Permanency <sup>2</sup>	Adoption	66	1357	1229
	Guardianship	36	882	794

<sup>&</sup>lt;sup>1</sup>Includes guardianships.

<sup>&</sup>lt;sup>2</sup> This report is set six months back (October to December) to account for a lag in agency data entry.

Oregon Timeliness Measures Re July through September 20:	-	n	Mean Number of Days between Events	Median Number of Days between Events
Time to First Permanency Hearing Lookin	g Back	753	381	365
Time between Subsequent Permanency I	Hearings	1,644	263	308
Time to Filing of TPR Petition		204	452	417
Time to Resolution of TPR		167	668	662
	Reunification	286	901	727
Children Achieving Permanency <sup>2</sup>	Adoption	123	1,463	1,198
	Guardianship	51	1,040	879

Judges and court staff continue to receive the eight current PMs quarterly, and upon request. The most recent data report memo also included four commonly seen data entry errors and a link to the OJIN Juvenile Data Entry Protocols and Flowchart. JCIP staff will be holding regional trainings on the OJIN Data Entry Protocols in Spring/Summer of 2013. Eleven judges/TCAs have already contacted JCIP staff to request training and suggest local trainers to participate on the panel.

**Submission Date:** December 28, 2012

**Annual Update Year #2:** 

CONFIGURE DEPENDENCY COMPONENTS OF ODYSSEY OREGON ECOURT CASE MANAGEMENT SYSTEM & ENSURE

ACCURATE DATA ENTRY IN OJIN AND ODYSSEY: In FFY 2013, JCIP laid the groundwork for a November 2013 meeting that will

assemble key invenile court staff from Odyssey counties across the state to develop and refine best practices for invenile data entry in Odyssey.

assemble key juvenile court staff from Odyssey counties across the state to develop and refine best practices for juvenile data entry in Odyssey. JCIP staff also worked with other OJD staff to produce data entry guides for inclusion on the Odyssey 'Help' screen, and continued to provide answers to inquiries on data entry issues from court staff across the state.

MODIFY AND ENHANCE DEPENDENCY TIMELINESS REPORTS FOR THE REQUIRED CIP PERFORMANCE MEASURES: After

finalizing the reports on the required CIP performance measures in FFY 2012, JCIP disseminated the reports, with state-wide and county-level data, on a quarterly basis in FFY 2013. These reports are used by courts to evaluate progress in processing juvenile cases. Statewide data for each quarter in FFY 2013 are presented below. Further information on data progress and trends follows in this year's annual data report.

Report – Statewide Data 2012 Q 4 (October – Decemb		n	Mean Number of Days between Events	Median Number of Days between Events
Time to First Permanency Hearing	<b>Looking Back</b>	816	408	365
Time between Subsequent Permane	ncy Hearings <sup>2</sup>	1,684	256	281
Time to Filing of TPR Petition		227	514	431
Time to Resolution of TPR		207	678	615
	Reunification	211	752	695
<b>Children Achieving Permanency</b> <sup>3</sup>	Adoption	98	1,321	1,139
	Guardianship	72	1,086	919

<sup>&</sup>lt;sup>1</sup> Crook, Jefferson, and Linn counties implemented Odyssey on 12.08.12 and Yamhill County implemented Odyssey prior to this reporting period; this table does not include case activity entered within the Odyssey system.

<sup>&</sup>lt;sup>2</sup>This measure is set six months back (January to March) to account for a lag in agency data entry.

<sup>&</sup>lt;sup>2</sup> This measure may include cases of children who had a disrupted guardianship that resulted in a subsequent permanency hearing.

<sup>&</sup>lt;sup>3</sup> This measure is set six months back (April - June) to account for a lag in agency data entry.

Report – Statewide Dat 2013 Q 1 (January – March		n	Mean Number of Days between Events	Median Number of Days between Events
Time to First Permanency Hearing	Looking Back	647	414	369
Time between Subsequent Permaner	ncy Hearings <sup>2</sup>	1,569	244	240
Time to Filing of TPR Petition		193	529	454
Time to Resolution of TPR		199	666	577
	Reunification	159	743	479
<b>Children Achieving Permanency</b> <sup>3</sup>	Adoption	101	1,293	1,142
	Guardianship	49	905	660

<sup>&</sup>lt;sup>1</sup> Jackson County implemented Odyssey on 3.09.13 and Yamhill ,Crook, Jefferson, and Linn counties implemented Odyssey prior to this reporting period; this table does not include case activity entered within the Odyssey system.

<sup>2</sup> This measure may include cases of children who had a disrupted guardianship that resulted in a subsequent permanency hearing.

<sup>&</sup>lt;sup>2</sup> This measure is set six months back (July - September) to account for a lag in agency data entry.

Report – Statewide Da 2013 Q 2 (April – June 20	ta 13) <sup>1</sup>	n	Mean Number of Days between Events	Median Number of Days between Events
Time to First Permanency Hearing	Looking Back	669	375	362
Time between Subsequent Permane	ncy Hearings <sup>2</sup>	1,664	252	262
Time to Filing of TPR Petition		285	476	434
Time to Resolution of TPR		195	679	588
	Reunification	171	729	507
<b>Children Achieving Permanency</b> <sup>3</sup>	Adoption	174	1,346	1,263
	Guardianship	49	1,194	1,054

<sup>&</sup>lt;sup>1</sup> Jackson, Yamhill, Crook, Jefferson, and Linn counties implemented Odyssey prior to this reporting period; this table does not include case activity entered within the Odyssey system.

Report – Statewide Dat 2013 Q 3 (July – September		n	Mean Number of Days between Events	Median Number of Days between Events
Time to First Permanency Hearing	Looking Back	645	408	363
Time between Subsequent Permane	ncy Hearings <sup>2</sup>	1,465	248	264
Time to Filing of TPR Petition		192	436	407
Time to Resolution of TPR		201	649	609
	Reunification	135	815	582
Children Achieving Permanency <sup>3</sup>	Adoption	94	1,251	1,170
	Guardianship	39	997	915

<sup>&</sup>lt;sup>1</sup> Clatsop, Columbia, and Tillamook counties implemented Odyssey on 8.10.13. Jackson, Yamhill, Crook, Jefferson, and Linn counties implemented Odyssey prior to this reporting period; this table does not include case activity entered within the Odyssey system.

During FFY 2013, JCIP staff also continued to work to create reports on the CIP performance measures for counties that have transitioned onto the Odyssey Oregon eCourt system. To further this process, in September 2013, JCIP sponsored a three-day training in the use of the Odyssey database and its associated querying and report-writing software.

<sup>&</sup>lt;sup>2</sup> This measure may include cases of children who had a disrupted guardianship that resulted in a subsequent permanency hearing.

<sup>&</sup>lt;sup>3</sup> This measure is set six months back (October - December) to account for a lag in agency data entry.

<sup>&</sup>lt;sup>2</sup> This measure may include cases of children who had a disrupted guardianship that resulted in a subsequent permanency hearing.

<sup>&</sup>lt;sup>3</sup>This measure is set six months back (January - March) to account for a lag in agency data entry.

### PROVIDE MONTHLY AND QUARTERLY JUVENILE DEPENDENCY DATA REPORTS AND SPECIAL REPORTS UPON

**REQUEST:** In FFY 2013, JCIP continued providing judges and court staff with quarterly reports on statewide and county-level juvenile court proceedings. These reports include the five required federal timeliness measures, along with eight other reports on timeliness and counts of petitions filed and hearings held. JCIP also continues to produce detailed county-level reports for judges or court staff, and to produce special reports for court staff, judges, and stakeholders upon request. This information assists courts in better understanding and evaluating their juvenile court operations. Data from the survey of community partners administered during the JCIP Re-assessment has also been helpful in identifying community perceptions of court practice and community issues.

### **DEVELOP AND IMPLEMENT EVALUATION TOOLS FOR JCIP EDUCATIONAL AND GRANT SPONSORED ACTIVITIES:** JCIP

used surveys, the results of which are

detailed above, to evaluate the effectiveness of its Through the Eyes of a Child Conference and Model Court Day Summit. JCIP also conducted evaluation surveys of its Model Court session in Umatilla County, its Tribal Court Visit to Warm Springs Reservation, and several of its trainings and presentations across the state. In each case, the material presented was largely well received, and the input was used to inform planning and content for subsequent conferences and training sessions.

**Submission Date: 12/27/13** 

Annual Update Year 3 (October 1, 2013 – September 30, 2014)

### CONFIGURE DEPENDENCY COMPONENTS OF ODYSSEY OREGON ECOURT CASE MANAGEMENT SYSTEM & ENSURE ACCURATE DATA ENTRY IN OJIN AND ODYSSEY

In November 2013, JCIP convened a two-day meeting to establish best practices for juvenile data entry in Odyssey. Eighteen juvenile court staff from 11 counties (including all eight counties that were on Odyssey at the time), in addition to representatives from CRB and OJD's Office of Education, Training, and Outreach, attended. The meeting discussed a range of topics, including data points for statistical reporting, and, following the meeting, JCIP circulated draft data entry protocols to the juvenile courts. Feedback from the courts is currently being incorporated into the protocols, and a follow-up meeting will be held in June 2014 to finalize the protocols and identify areas where data entry practices are not in line with the assumptions in the draft reports.

In the months following the November meeting, JCIP also worked with OETO and ETSD to formulate and implement the Odyssey configuration changes that came out of the discussions held with court staff. JCIP also provided input on statewide and court-specific Odyssey juvenile business processes, and provided on-site support to Oregon's largest juvenile court (Multnomah County, which includes the City of Portland) during the week that they went live on Odyssey.

### MODIFY AND ENHANCE DEPENDENCY TIMELINESS REPORTS FOR THE REQUIRED CIP PERFORMANCE MEASURES

JCIP'S work on required CIP performances measures has focused on the development of performance measure reports in Odyssey. JCIP has begun creating draft version of its Dependency Events, Time to Jurisdiction, and Time to Permanency Hearing reports, and intends to have the Odyssey CIP performance measure reports rolled out by the end of FY 2014. Draft reports were distributed and presented at our Through the Eyes of a Child Conference in August. Quarterly dissemination of the performance measures for the OJIN counties has continued uninterrupted.

The following tables show data for the OJIN counties for the first two quarters of FY2014. Two small counties (Benton and Polk) that transitioned onto Odyssey in January 2014 are included in the 2013 Q4 reports but not in the data for 2014 Q1.

Report – Statewide Da 2013 Q 4 (October–December		n	Mean Number of Days between Events	Median Number of Days between Events
Time to First Permanency Hearing	<b>Looking Back</b>	553	393	369
Time between Subsequent Permane	ncy Hearings <sup>2</sup>	1596	242	245
Time to Filing of TPR Petition		158	449	410
Time to Resolution of TPR		215	695	622
	Reunification	524	795	542
Children Achieving Permanency <sup>3</sup>	Adoption	151	1286	1115
	Guardianship	48	977	769

<sup>&</sup>lt;sup>1</sup> Jackson, Yamhill, Crook, Jefferson, Linn, Clatsop, Columbia, and Tillamook counties implemented Odyssey prior to this reporting period; this table does not include case activity entered within the Odyssey system.

<sup>&</sup>lt;sup>3</sup>This measure is set six months back (April-June) to account for a lag in agency data entry.

Report – Statewide Da 2014 Q1 (January–March	ta 2014) <sup>1</sup>	n	Mean Number of Days between Events	Median Number of Days between Events
Time to First Permanency Hearing	<b>Looking Back</b>	557	369	357
<b>Time between Subsequent Permane</b>	ncy Hearings <sup>2</sup>	1565	231	247
Time to Filing of TPR Petition		144	458	389
Time to Resolution of TPR		208	745	620
	Reunification	464	796	623
<b>Children Achieving Permanency</b> <sup>3</sup>	Adoption	114	1334	1210
	Guardianship	36	854	864

<sup>&</sup>lt;sup>1</sup> Jackson, Yamhill, Crook, Jefferson, Linn, Clatsop, Columbia, Tillamook, Benton, and Polk counties implemented Odyssey prior to or during this reporting period; this table does not include case activity for those counties.

<sup>&</sup>lt;sup>2</sup> This measure may include cases of children who had a disrupted guardianship that resulted in a subsequent permanency hearing.

<sup>&</sup>lt;sup>2</sup> This measure may include cases of children who had a disrupted guardianship that resulted in a subsequent permanency hearing.

<sup>&</sup>lt;sup>3</sup> This measure is set six months back (July- September) to account for a lag in agency data entry.

Report – Statewide Da 2014 Q2 (April–June 20	ta 14) <sup>1</sup>	n	Mean Number of Days between Events	Median Number of Days between Events
Time to First Permanency Hearing	<b>Looking Back</b>	381	342	350
Time between Subsequent Permane	ncy Hearings <sup>2</sup>	1087	227	190
Time to Filing of TPR Petition		96	480	415
Time to Resolution of TPR		121	651	617
	Reunification	336	707	536
<b>Children Achieving Permanency</b> <sup>3</sup>	Adoption	95	1209	1106
	Guardianship	20	777	746

<sup>&</sup>lt;sup>1</sup> Jackson, Yamhill, Crook, Jefferson, Linn, Clatsop, Columbia, Tillamook, Benton, Polk, and Multnomah counties implemented Odyssey prior to or during this reporting period; this table does not include case activity for those counties.

**PROVIDE COURT DATA TO DHS AS REQUESTED:** JCIP continues to provide DHS with court data for use in DHS's annual reports and federal grant reporting requirements.

### PROVIDE MONTHLY AND QUARTERLY JUVENILE DEPENDENCY DATA REPORTS AND SPECIAL REPORTS UPON

**REQUEST**: JCIP continues to provide quarterly and annual data reports to the courts, and to provide detailed-case specific reports on request. The reports, which include four event count reports, four OJD timeliness measures, and the five CIP timeliness measures, currently cover only OJIN courts. JCIP also provides county-specific data to Model Court Teams, including illustrations of trends in counts and timeliness measures, as requested.

CONFIGURE ODYSSEY CMS TO ACCEPT DATA TRANSFER FROM DHS: JCIP has had an active role in discussion with CRB, ETSD, DHS, and Tyler Technologies to determine the feasibility of using Odyssey to house child welfare data that are transferred from DHS. JCIP staff participated in a three-day meeting with the stakeholders above in December 2013, and then worked with CRB staff to identify potential problems and solutions ahead of a follow-up meeting in February 2014.

The report presented by Tyler at that meeting, as well as the ensuing discussion, was favorable to using Odyssey to complete the data transfer, link the child welfare data with dependency case information, and serve as the case management system for the Citizen Review Board (CRB). The advantage of doing this is that CRB would link data from DHS with court cases, enabling full reporting to the courts on several measures that can't currently be incorporated into Odyssey because they data utilize that is received by CRB. JCIP and CRB staff are working to develop specific deliverables to be included in OJD's contract with Tyler Technologies. We anticipate that in FY2015 we will hold detailed process requirements

<sup>&</sup>lt;sup>2</sup> This measure may include cases of children who had a disrupted guardianship that resulted in a subsequent permanency hearing.

<sup>&</sup>lt;sup>3</sup> This measure is set six months back (October - December) to account for a lag in agency data entry.

session so configuration and implementation can rollout in FY 2016. A meeting of the Oregon eCourt Sponsors in April 2014 approved ETSD's project plan and chose to go forward with a request for the necessary funding.

**DEVELOP AND IMPLEMENT EVALUATION TOOLS FOR JCIP EDUCATIONAL AND GRANT SPONSORED ACTIVITIES:** JCIP also continues to evaluate training activities as they occur, and to offer technical assistance to mini-grantees in evaluating their activities.

FFY 2013 Data Report:

Court Function Indicator [Specific, observable, and measurable indicators to track change toward the desirable outcome]	Target Improvement (if applicable) [Projected levels of improvement in performance measure by end of granting period]  Preliminary – for further discussion with JCIP AC	CIP Projects Targeting Measure (if applicable)  [If this measure was targeted by an intervention, please list the project or activity impacting the measure.]	Measure	Initial Baseline Rate or Level (October 1, 2010- September 30, 2011)  [Baseline level of the measure at beginning of granting	Annual Rate or Level Year 1 (October 1, 2011- September 30, 2012) [Level of performance measure after one year of program implementation]	Timeframe (October 1, 2012- September 30, 2013) [Period of time covered by data]	Difference From Previous Annual Rate [Difference in annual level at end of fiscal year from rate at start of fiscal year. If appropriate, note significant change.]	Difference From Baseline  [Difference in the annual level from the baseline. If appropriate, note significant changes.]
Timeliness Indicators				period]				
Time to First	Maintain timeliness of permanency hearing performance despite current	Timeliness measures are addressed with model court	Median	363	365	364	-1	+1
Permanency Hearing	budget reductions, court closures, and possible delays caused by implementation of	meetings and the technical assistance and support that JCIP staff provide to	Mean	420	399	400	+1	-20
Time to Subsequent	Odyssey.	local model court teams.	Median	298	308	313	+5	+15
Permanency Hearings		Additionally, local forms trainings also	Mean	259	270	272	+2	+13
Time to Permanent	NA – see notes below	stress timeliness measures and	Median	759	868	848	-20	+89
Placement		the importance of scheduling the	Mean	952	1026	986	-40	+34
Time to Termination of	450	next court proceeding at the	Median	458	452	427	-25	-31

Parental Rights Petition	480	conclusion of each court	Mean	503	485	488	+3	-15
Time to	605	proceeding.	Median	678	681	608	-73	-70
Termination of Parental Rights	665		Mean	709	731	677	-54	-32

JCIP began tracking the five measures above in 2012, and, beginning with the April-June 2012 period, has issued quarterly reports on the measures to county judges and staff. The table above retroactively tracks these measures for FFY 2011, which represents the base period before the beginning of this grant, as well as for FFY 2012 and for FFY 2013. It is important to note that FFY 2013 was the first full year for which the measures were tracked and reported to Oregon's courts.

It is also important to note that because OJD is in transition between data management systems, the data above do not cover the entire state in FFY 2012 and FFY 2013. The staged roll-out of the new Oregon eCourt Case Information (OECI) System began on June 2, 2012, and a total of eight counties have since transitioned to the new system. Data for these counties are included in the above tables only up until the date they implemented the OECI System. While only four months of data from Yamhill County are missing from the FFY 2012 figures, the statistics for FFY 2013 completely exclude Yamhill County and include only partial data for seven other counties.<sup>2</sup> JCIP is currently working to report the timeliness measures in the new system, and will have full statewide numbers for the FY2014 annual report.

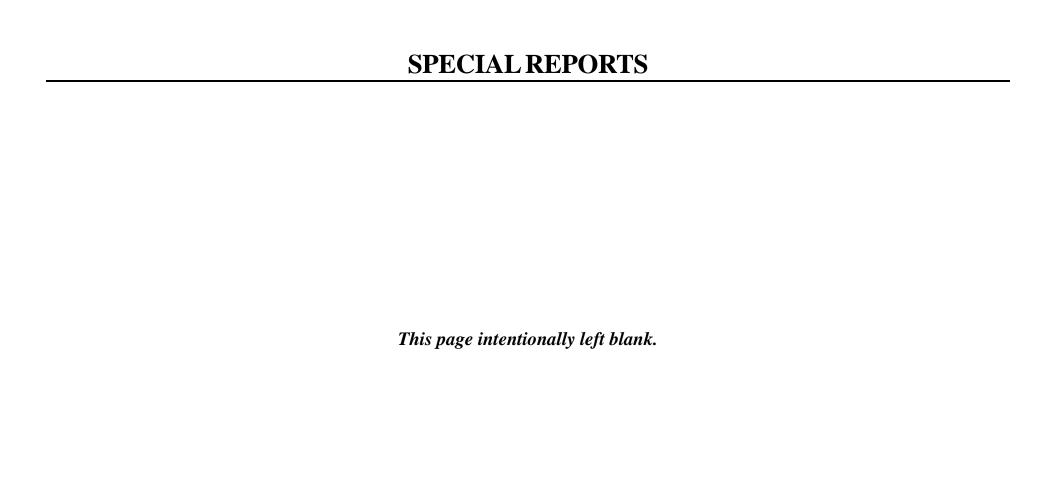
Data on the timeliness measures show that, since the beginning of this grant period, Oregon has succeeded in maintaining its performance regarding timely permanency hearings, and improved its time to both filing and resolving terminations of parental rights. Between FFY 2011, which serves as the baseline for this report, and FFY 2013, the median for the Time to the First Permanency Hearing remained virtually unchanged, and the mean time decreased by 20 days? Both the median and mean times remain well below the 14-month requirement in Oregon statute. While median and mean Time to Subsequent Permanency Hearings have both increased slightly during the grant period, these measures also remain well below the one-year timeline that guides Oregon's courts. The maintenance of this strong performance during a time of budget reductions and closures meets one of JCIP's targets, and represents a significant accomplishment for Oregon's juvenile court system.

During the same period, measures regarding terminations of parental rights showed great improvement. Between FFY 2011 and FFY 2013, the median Time to Termination of Parental Rights Petition declined by 31 days, and the median Time to Termination of Parental Rights (measured here as the time from the filing of the dependency petition to the resolution of an associated termination of the parental rights (TPR) petition) declined by 70 days. The courts' improved timeliness with TPR petitions is further indicated by the smaller, but still substantial, decreases in median times for each measure.

2

<sup>&</sup>lt;sup>2</sup> These counties, with the end date for their data in parentheses, are: Crook, Jefferson, and Linn (December 8, 2012); Jackson (March 9, FFY 2013); and Clatsop, Columbia, and Tillamook (August 10, FFY 2013).

One area that has not shown improvement since the baseline period is Time to Permanent Placement, which saw its median increase by 89 days over the past two years. This measure has improved, however, since FFY 2012, when JCIP first began tracking and reporting the measure. One possible reason for this up-and-down performance within the grant period is that Time to Permanent Placement is a measure of the performance of the entire child welfare system, and therefore influenced by changes, both positive and negative, at agencies outside the juvenile courts. For example, a 2012 initiative by DHS to move APPLA children into permanent living situations may have increased overall Time to Permanent Placement measures by including more long-term foster care cases. Although JCIP's activities, including dissemination of information about Time to Permanent Placement to courts throughout the state, may lead to progress in coming years, this measure will also continue to be affected by changes elsewhere in the foster care system. For example, DHS's roll out of a Differential Response program will likely reduce the number of children taken into care. If this change means that only serious cases of abuse and neglect reach the courts, it may raise average times to permanency even if it improves overall services to children and families.



### Citizen Review Board 2013 Annual Report

2013 ANNUAL REPORT

CITIZEN REVIEW BOARD

Oregon's Foster Care Review Program

2015-17 Chief Justice's Recommended Budget

### MESSAGE FROM H DIRECTOR



Director of Juvenile Court Programs

excited that our program has used videoconference technology to bring more overall quality and accessibility of volunteer board member trainings. I am strengthen our program by focusing attention and resources on recruiting almost four years of difficult budget reductions. traumatizing to the vulnerable children and parents who attend. am also proud that with the assistance of Portland State University's Trauma complete parts of the orientation training at home and at their own pace. our new online training modules will enable prospective volunteers to board member orientation trainings to the rural parts of our state, and how volunteers in areas with high board member vacancies and improving the For the Citizen Review Board (CRB), 2013 marked a year of stability following Informed Care Project, our CRB reviews have become more effective and less We used this time to

served on one of the CAPTA citizen review panels as well as all the local child welfare staff and community On behalf of the CRB, I would like to thank all of the volunteer board members and community partners who could learn more about visitation practices and how they evolve over the life of a case. County child welfare workers completed lengthy surveys on 188 randomly selected cases so panel members Lincoln counties embraced the work of the panels and contributed to their success. special advocates. I was pleased and humbled how the child welfare community in Deschutes, Lane, and that, in 2013, our panels included representatives from child welfare, public defense, looking forward to how the panels' recommendations will contribute to local system improvements. partners who attended the panels' meetings and contributed to their work. We learned a great deal and are and court appointed For example, Lane

from the first year the importance of having community partners fully engaged in the process and ensured evaluate state and local child welfare practices and make recommendations for improvement. We learned Abuse Prevention and Treatment Act (CAPTA) that each state establish three citizen review panels to This was the second year the CRB has been responsible for meeting the requirement of the federal Child

part of such important work. recommendations of the CAPTA citizen review panels. It has been an exciting year and I am grateful to be various projects and initiatives we undertook in The following annual report contains information about our reviews and volunteer board members, the the 2013 calendar year, and the findings

Sincerely

Leola L. McKenzie

Oregon Judicial Department Leola L. McKenzie Juvenile Court Programs Director



## Trauma Informed Reviews

2013 AT A GLANCE

program practices in need of modification to better parents and children during reviews. she discussed also serve to enhance participation of traumatizing participants. modify its practices to reduce the possibility of retrauma informed care, and outlining how the CRB can Annual Conference, explaining the basic concepts of Ms. Davis delivered the keynote address at the CRB's accommodate individuals with a history of trauma. on those observations, developed a list of several State University observed several boards and, based Mandy Davis and Diane Yatchmenoff of Portland parties who attend, particularly parents and children. by finding ways to make them less traumatic for the Project to improve the effectiveness of CRB reviews Portland State University's Trauma Informed Care In 2013, Juvenile Court Programs contracted with Many of the techniques

The presentation was videotaped for board members who were not able to attend the conference. Field staff also carried the information back to local boards and worked with board members to implement the recommended changes. Additionally, a small group of staff were tasked with revising various CRB forms in light of the recommendations. Final versions of the forms were approved in 2014 and have been implemented.

# More Accessible Orientation Trainings

CRB continued efforts to recruit and train new board members during 2013. Over the course of the year, the CRB held eight two-day orientation trainings. The orientation provides prospective board members with training on state and federal dependency law, required legal findings in CRB reviews, and board processes and procedures. It also includes two mock reviews, allowing board members to practice skills prior to being placed on a board. During 2013, 81 prospective board members were referred by field managers for training, and 67 completed the training and were sworn in as board members.

Sandra White Hawk presenting at the 2013 CRB conference

The CRB has one dedicated staff person who conducts orientation training for every new board member in the state. In an effort to reach as many volunteers as possible with limited staff resources, the program began regularly offering orientation training through videoconferencing in multiple parts of the state. Almost half of the trainings held in 2013 included one satellite site connected by videoconference.

reach more volunteers throughout all pockets of the resources at times that are more convenient to developed, providing the framework for completion portions of the orientation training remotely. development of additional e-learning modules, which for some prospective volunteers. volunteers, eliminating a potential barrier to service training will provide board member use in 2014. Online availability of modules and make them available for prospective of the modules. A plan is in place to complete the November 2013, an outline of the project was will allow prospective board members to complete The CRB continues to explore technology as a way to The program readier began planning access for

### **CRB Annual Conference**

The CRB kicked off National Foster Care month with the 2013 CRB Annual Conference, "Every Day Counts" on May 3rd and 4th, at the Sheraton Portland Airport Hotel. The conference began with a keynote



presentation from trauma expert Mandy Davis, who explained how service systems can unknowingly retraumatize survivors of complex trauma, and offered strategies that board members can use to reduce retraumatization. Chief Justice Balmer spoke at the Volunteer Appreciation Dinner, noting the valuable contribution board members make to ensure permanency and well being for children in foster care.

On the second day of the conference, board members heard from Sandra White Hawk about her personal experience with the past U.S. practice of systemic removal of First Nations (Indian) children from their homes, and the impact these practices have had on First Nations children, their parents, and communities. Her presentation was followed with an overview of the legal requirements of the Indian Child Welfare Act.

Consistent with past tradition at the conference, volunteer board members and CRB field staff donated baskets for a raffle to raise money for scholarships to Camp To Belong, an organization that offers summer camp opportunities for siblings who have been separated in foster care. Through the raffle and related fundraising efforts, a total of \$4,600 was raised, enough to send seven children to camp.

During the two day conference, participants had a total of 16 break-out sessions to choose from, ranging from law and policy, board process and decision making, child well being and attachment, educational outcomes, disability and aging out. Over 200 CRB volunteer board members and staff, child welfare stakeholders, and presenters attended the conference.

### Volunteer Recruitment

community bulletin boards. contacting local press, included sending mailers to community organizations, tasked with developing specific recruitment plans and attendance for the last 3 or more months) were Field staff of boards in "crisis" (i.e., those having 2 or supervisory staff to increase recruitment efforts. only 3 active members or 2 consecutive months of Field staff of "vulnerable" boards (i.e., those having attendance was closely tracked in monthly reports. active volunteer board members and board member attention on volunteer recruitment. Throughout 2013, the CRB focused a great deal of received enhanced support from the CRB Volunteer less active members Coordinator. members or 2 or less members in present) and creating posters for That enhanced support Were prompted The number of by

## Planning a New Computer System

The CRB uses a sophisticated computer system called JOIN (Juvenile OJIN Integrated Network) to track cases of children in foster care, schedule CRB reviews, and collect various other data. In 2013, the CRB was informed that the platform hosting JOIN would be going away once all the circuit courts had transitioned to Odyssey, the Judicial Department's new computer system. This combined with problems JOIN had been experiencing since implementation of ORKids, child welfare's new computer system, prompted the CRB to make the decision to replace JOIN entirely.

A team of CRB staff was assembled to develop a list of requirements for the new system, one of them being



that it would use the same system the courts were using. The team met with representatives from Tyler Technologies, the software vendor that supports Odyssey, for a week-long "fit analysis" where the list of requirements was compared with the functionality of Odyssey.

### **Board Member Handbook**

CRB volunteer board members and staff are responsible for knowing about a dizzying array of federal and state laws, child welfare policies, CRB policies, assessments, diagnosis, and the many services available to children and families. This is critically important to ensuring that child welfare workers are complying with what is required of them. To assist volunteer board members in learning what they need to know, a team of CRB field staff was tasked with developing a handbook of almost everything that is likely to come up during a review. A draft of the manual was completed in December 2013 and will be finalized and made available to volunteer board members in 2014.

# Ensuring Compliance with Federal Periodic Review Requirement

Oregon is currently preparing for its next round of Child and Family Services Reviews (CFSRs) to determine how well the state is complying with federal child welfare requirements. One of those requirements is that each child in foster care must be reviewed no less frequently than once every 6 months by a court or by administrative review.

The CRB ensures compliance with this periodic review requirement by carefully tracking every child who enters foster care in its JOIN case management system. Every weeknight, the CRB receives a data download from child welfare of every child who entered foster care the prior day. JOIN automatically creates a first review due date 6 months from that date. If the child does not return home or have a court hearing that meets the periodic review requirement, it will be reviewed by the CRB on or before the review due date. Each time a CRB review,



permanency hearing, or other complete judicial review is held, a new 6-month review due date is set in JOIN.

While the CRB has been noted as a strength in past CFSRs, it has also been noted that too often, the CRB will conduct a review around the same time as the court. These are referred to as duplicate reviews. In 2012, the CRB implemented a policy to eliminate duplicate reviews. Before a CRB review is scheduled, CRB staff manually check the court's case register to ensure the court has not scheduled or already conducted a periodic review for the current review period.

### Voluntary Reviews Guide

Approximately 3% of CRB reviews statewide involve cases where the child has been placed in foster care under a voluntary agreement between a parent or legal guardian and the Department of Human Services (DHS). Due to the nature of these cases, and the fact that they are relatively infrequent, there is a lot of confusion about them among DHS workers and CRB volunteers and staff.

In early 2013, a workgroup of CRB staff was convened to develop a technical assistance guide of myths and facts about voluntary cases. Before finalization, the guide was submitted to the CRB Advisory Committee, juvenile court judges, DHS, and defense attorneys for review and comment.

Child Removed

Day Zero Oregon's Dependency Court Process

## WHO ARE THE CHILDREN THE CRB REVIEWS?

Federal regulations require periodic reviews of children in foster care to ensure their placements and services are appropriate and timely. These reviews begin 6 months after a child enters care and continue at least every 6 months until the child leaves care. In Oregon, the courts and CRB share responsibility for conducting these reviews.

This report provides information about the children whose cases were reviewed by the CRB in the 2013 calendar year. It is important to remember that these are not all of the cases that are managed by DHS. According to DHS data, a little less than a quarter of the children who enter foster care are returned home within three weeks; therefore, these cases are not review cases that are being investigated or cases involving children who stay in the home while the family receives services. Thus, unless otherwise noted, the statistics and other descriptive information in this

Length of Time in Foster Care at Time of CRB Review

report are limited to the cases of those children in foster care for 6 months or longer.

The CRB; therefore, has a unique perspective on children and families who are involved in the foster care system. A little over a quarter of the cases that are reviewed each month are "new" to the CRB, which means the children have actually been in foster care for 6 months. About half of the cases reviewed each month are of those children who have been in care between 1 and 3 years. Nearly a quarter of the cases reviewed each month involve children who have been in foster care for 3 years or longer.

## (Statewide CRB Data from 2013 Calendar Year) 36 Months or More, 24% 0-6 Months, 24% 30% 18-35 Months, 24% 7-11 Months, 10% 11%



*CRB data from the 2013 calendar year.  **Estimates for 2012 from US Census Bureau, 2008-12 American Community Survey 5  *Year Estimates. Census statistics for age include persons 19 or under.	20 – 21 Years	15 – 19 Years	10 – 14 Years	5 – 9 Years	Under 5 Years		
sar. s Bureau, 2008-12 American age include persons 19 or ui	0.9%	22.4%	20.7%	24.2%	31.9%	Children Reviewed by CRB*	Age
Community Survey 5 nder.	NA	26.1%	24.9%	24.7%	24.3%	Oregon Children**	

Jurisdiction & Disposition Hearing

Day 60

Shelter Hearing

> Day 1

**CRB Review** 

Day 180 (6 months)

rom race. The indi- other categories.	spanic ethnicity separately fi re also included in one of the	Survey 5-Year Estimates.  ***The US Census Bureau reports Hispanic ethnicity separately from race. The individuals who identified as Hispanic were also included in one of the other categories.
nerican Community	ar. Census Bureau, 2008-12 Ar	"CRB data from the 2013 calendar year. ""Estimates for 2012 from the US Census Bureau, 2008-12 American Community
13.3%	10.4%	Other (including 2 or more races)
1.8%	3.6%	Native American
20.7%***	16.7%	Hispanic
78.5%	82.0%	Caucasian
4.2%	0.9%	Asian/Pacific Islander
2.3%	3.2%	African American
Oregon Children**	Children Reviewed by CRB*	
	Race/Ethnicity	Rac

CRB Review or Permanency Hearing

Alternating every 6 months while child in

Permanency Hearing

Day 420 (14 months)

**CRB Review** 

Day 360 (12 months)

"This timeline shows the <u>maximum</u> times permitted by state and federal law. After the first permanency hearing, permanency hearings are required every welve months, and the CRB reviews are held at the six month mark between permanency hearings.

# CRB Volunteer Board Members

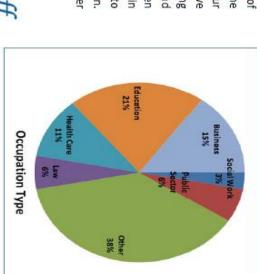
CRB volunteer board members have a role that is more challenging than most volunteer experiences. In addition to understanding the complex legal issues related to child protection, they must comprehend the intricate social and clinical considerations that determine what is in the child's best interest.

All volunteer board members receive training on key aspects of the child welfare and juvenile dependency systems, including agency policy and rules, and federal statutes regarding child protection. They are continually trained and supported by professional staff within the Oregon Judicial Department.

achieve successful outcomes for Oregon's children. families. Additionally, during 2013, these citizen volunteers completed 4,367 hours of training in perspective on how the foster care system is working citizen reviews have in providing an objective state of \$894,226, and underscores the value our children in foster care. This is a cost benefit to the donated 31,531 hours of service to the state volunteer. That is an average of 15.88 hours of training per order to improve the lives of children in care and to preparing for and conducting 3,744 reviews of In 2013, 275 volunteer board members collectively Oregon's children, youth, and

# Graduate 2% Degree GEDor High Some 28% School College College Work 18% Some Post-Graduate Work Degree 24% Education Levels

# A word of thanks from CRB staff



From lower left: CRB Field Managers Sam Tazumal, Maiya Hall-Olsen, Jennifer Goff, Shary Mason (JCIP Model Court and Training Analyst), Amy Benedum, Molly Johnson. From upper left: CRB Field Managers Laurie Judd, Walt Gullett, Robin de Alicante, Tina Qualls, Suzanne Callahan, Rakeem Washington, David Smith, Usa Romano, Sandy Berger, Steven Lindeman, Amy Church (CRB Volunteer Resource Coordinator).

The CRB would not exist without such a passionate network of volunteer board members who dedicate themselves to taking action and solving problems in their communities.

We thank you for your dedication and service ... you make a big difference in the lives of the children and families involved in Oregon's foster care system!

# One of the requirements of the federal Child Abuse

CAPTA CITIZEN REVIEW PANELS

containing a summary of panel activities panels prepare, on an annual basis, a report effectively discharging their child states create at least three citizen review panels Prevention and services system. recommendations to improve the child protection requirement to the CRB. responsibility for ensuring compliance with this Department of Human Services (DHS) transferred responsibilities. (CRPs) to evaluate the extent to which state and child protection In September 2012, the Oregon Treatment Act (CAPTA) is that system The law requires that agencies protection

explore, to review DHS policies, collect data and the recommendations or establish policies or system improvements. information, The role of the panels is to identify issues to and make recommendations for Panels do not implement

from Maurita Johnson, Deputy Director of DHS' Office of Child Welfare Programs, about various 2013 for a two-day kickoff session. Attendees heard system. Panels met in Newport, Oregon on July 30, programs, and others involved in the child welfare defense, local court appointed special advocate community stakeholders from child welfare, public volunteer board members and staff as well as and Lincoln counties. Panel members included CRB "hot topics" within Oregon's child welfare system; The CRB established three CRPs in Deschutes, Lane, Kentucky's Citizen Review Panels for a national Blake Jones, Program Coordinator for



issues for panels to explore perspective on CAPTA and guidance on identifying

two to explore throughout the year. panel prioritized those issues and selected one or system issues they were concerned about. Panels were then asked to brainstorm a list of

recommendations. recommendations, and solicit community input and a community forum to share their findings and draft recommendations. In April 2014, each panel hosted service providers, educators, and business leaders staff, child advocates, attorneys, court judges and staff, child welfare managers and community stakeholders, including local juvenile reviewed data and resources; and met with examined federal and state laws and policies; Between August 2013 and March 2014, each panel discuss system issues and review foster parents,

meetings. Your questions, comments, and support for the thank you to all the community members who attended panel The Citizen Review Panels would like to extend a warm CAPTA work was greatly appreciated.

## DESCHUTES COUNTY CITIZEN REVIEW PANEL

### Members of the Deschutes County CRP:

- Patricia Craveiro, CRB Volunteer Board Member
- Kathrine Edwards, CRB Volunteer Board
- Marcia Houston, CRB Volunteer Board Membe
- Joan Springer-Wellman, CRB Volunteer Board Kristina Knittel, CRB Volunteer Board Member
- Bill Wagner, CRB Volunteer Board Member Patrick Carey, DHS District Manager
- Tom Crabtree, Public Defender
- Pam Fortier, CASA Executive Director
- Jennifer Goff, CRB Field Manager

ren in Substitute	dar year except for "Child by DHS on 9/30/12.	*The table is OJD data from the 2013 calendar year except for "Children in Substitute Care," which is point-in-time data collected by DHS on 9/30/12.
202	15	No Reasonable Efforts Findings
4,830	186	Children Reviewed
3,744	129	CRB Reviews
8,770	170	Children in Substitute Care*
4,670	82	Dependency Petitions Filed
Statewide	Deschutes County	

issues most concerning to Deschutes County CRP of child welfare workers emerged as the two system Financial disincentives to permanency and workload

# **Financial Disincentives to Permanency**

more pressing financial disincentives to permanency. exploring this issue, the panel discovered additional, ineligible to have their college tuition paid. find a permanent home. Specifically, if older youth for foster youth inadvertently impacts their ability to statute which allows for payment of college tuition permanency. At the beginning of its work, the Deschutes County leave care before their 16th birthday, they become focused The CRP raised concern that the 9 financial disincentives While

in care presently, the panel worked with the CASA interviewed a small sample of 13 foster youth aged program to gather information. To better understand the supports in place for youth CASA volunteers

> they pursued their educational and career goals Survey questions focused on whether the youth had a continue their education. barriers to achieving their vision, and a desire to with their schoolwork, a mentor or strong support person in their lives, help 14 and above to learn whether they felt supported as vision for their future,

if funding was provided. not have a role model in their lives, yet all stated they However, almost all stated they would attend college future, only 4 attended or planned to attend college While most of the youth had a positive view of their have someone "in their corner" to support them. Of the 13 foster youth interviewed, 5 said they did

about the program. youth who were involved, their opinions were mixed referrals and one was on the waiting list. living services. Of those 7, some were waiting for Seven of the youth were not involved in independent

### Barriers to Permanency

consequences is regardless of sometimes youth are so eager to leave the system tuition payments, which foster youth can access from HOUSING ASSISTANCE: Housing emerged as a much services through child welfare until they are 21. reinstated, not even if the youth seeks voluntary immediately upon closure of the case and cannot be when they turn 18 that they want their cases closed cases remain open. Child welfare workers noted that assistance payments until age 21 as long as their numerous more pressing disincentive to sources. the consequences. that housing assistance Youth can permanency than One of housing

that youth receive written information about all Independent Living Program (ILP) coordinators ensure information about benefits to which they are entitled consistently provide older youth with comprehensive child welfare workers are not required and do not however, are enrolled in ILP. For those not enrolled, education benefits available to them. Not all youth, UNDERSTANDING ACCESS 10 BENEFITS:



ILP staff also noted that there are common misperceptions that some youth cannot get into the program because there is a waiting list or a belief that the youth would not benefit from the program and should not be referred. In truth, there is not a waiting list and all youth should be referred.

## Community Forum Feedback

The Deschutes County CRP conducted its community forum on April 3, 2014. The forum was attended by the local juvenile court judge, attorneys, child welfare staff, CRB volunteer board members and staff, court appointed special advocates, community members, and the press. Participants noted that there are many financial disincentives to permanency and multiple road blocks to preparing older foster youth for successful adulthood. These include:

- DHS pays a lower subsidy for adoption than the foster care payment. Relatives and foster families may be less likely to pursue adoption because of the decrease in financial support.
- Older youth are often eager to leave foster care and do not understand that they will lose access to housing subsidies once their cases are closed.
- If child welfare would consider changing the Oregon Administrative Rule that ends housing subsidies once a youth's case closes, there would likely be an important ancillary benefit of reducing the homeless population of older youth and young adults.

- Oregon law provides support for "children attending school" if parents are divorced yet the state does not provide the same benefits for children in the foster care system.
- ◆ All children 14 years and older should be referred to ILP. Participants also suggested child welfare hold a yearly seminar for all children in foster care over the age of 14 to clearly outline the benefits to which they are entitled. Youth participation in this seminar, however, should be voluntary.

# Workload of Child Welfare Workers

In addition to financial disincentives to permanency, the Deschutes County CRP expressed concern that workload often prevents child welfare workers from spending face to face time with families. Results from the last two federal Child and Family Services Reviews note that more caseworker contact often corresponds with a higher likelihood of successful reunification. As a result of budget increases, child welfare will be staffed at 75% of the capacity they require to ensure workers can effectively manage their caseloads. This is an improvement from prior budget cycles, however, child welfare remains concerned about mandates on worker's time.

created by sharing information. tasks were duplicative and efficiencies could be of role and independence, all also agreed that some acknowledged the importance of maintaining clarity Executive While all panel members, including the CASA relatives; and meeting with service providers, etc.). activities as child welfare workers (visiting foster advocates are mandated to do some of the same The panel discussed that court appointed specia homes; talking to foster Director and DHS children, District Manager, parents, and

The panel worked with community partners to craft a pilot project in which court appointed special advocates and child welfare workers come together to avoid duplication of activities while still maintaining independence of each others roles. A focus group of representatives from the two organizations was held to identify ways to enhance

responsibilities were cited as barriers to effective workers, and lack of ineffective time management by some child welfare working relationships. New volunteer inexperience, of cases may arise were cited as elements of successful understanding that disagreements over the direction through, true responsiveness to requests for help, effective followthem to be partnerships as well as conditions that might cause less successful. understanding understanding of roles and **今** Mutual respect, roles, and

## Community Forum Feedback

2

Participants in the community forum noted that there are many ways that court appointed special advocates can coordinate activities with child welfare workers. There are current prohibitions, however, that make the most effective partnership opportunities difficult. These include:

- The inability of court appointed special advocates to transport children in foster care.
   Elimination of this prohibition would enable court appointed special advocates in Oregon to drive foster children to appointments as they do in other states such as California and Nevada.
- ILP staff do not know the identity of the assigned court appointed special advocate. If they did, ILP staff could better utilize court appointed special advocates to encourage older youth to participate in ILP and assist with transportation and coordination of other activities related to participation.

9

# **DESCHUTES COUNY RECOMMENDATIONS**

۳

- DHS provide all foster youth and their foster parents written documentation of the benefits to which older foster youth are entitled. Attorneys and CASAs should also receive this information so they can most effectively advocate for the youth they represent. The court and CRB should inquire at each hearing and review to ensure this information has been provided to all foster youth.
- The Independent Living Program conduct a yearly, voluntary, in-person seminar for all foster youth outlining all the education and other benefits to which they are entitled.
- DHS explore whether the requirement that housing benefits are eliminated once a youth's case is closed is an Oregon Administrative Rule and whether it can be amended to allow for a former foster youth to access housing
- DHS propose amendments to the foster youth tuition legislation to allow the use of funds for housing while attending school.

4

been closed.

assistance until age 21 even if the case has

DHS and CASA work together to outline, in writing, ways in which the caseworkers and CASAs can coordinate activities.

ç,

- New workers receive training, by DHS and CASA staff, about the role of CASAs and ways in which the relationship between the DHS worker and CASA can be most effective.

  DHS and CASA explore the viability of a staffing between DHS and CASA early in the case
- DHS and CASA work together to explore allowing CASAs to drive children and youth to appointments and other activities.

œ

activities might be coordinated.

management process to clearly outline how

DHS provide CASA appointment orders to the ILP staff so they can connect with the youth's CASA.

# LANE COUNTY CITIZEN REVIEW PANEL

## Members of the Lane County CRP:

- Marjorie Biehler, CRB Volunteer Board Member
- Wagoma Burdon, CRB Volunteer Board
- Ellen Hyman, CRB Volunteer Board Member Norton Cabell, CRB Volunteer Board Member
- LouAnn Martin, CRB Volunteer Board Member Stephen John, CRB Volunteer Board Member
- Barbara Newman, CRB Volunteer Board
- Roz Slovic, CRB Volunteer Board Member Bev Schenler, CRB Volunteer Board Member
- Tricia Hedin, Public Defender
- Amanda Monet, DHS Supervisor
- Melissa Pistono, Defense Attorney
- Sydney Putnam, DHS Program Manage
- Julie Spencer, DHS Program Manager John Radich, DHS District Manager
- Training Coordinator Christina Sterling, CASA Program Supervisor/
- Lisa Romano, CRB Field Manager

					_	_
**The table is OID data from the 2013 calendar year except for "Children in Substitute Care," which is point-in-time data collected by DHS on 9/30/12.	No Reasonable Efforts Findings	Children Reviewed	CRB Reviews	Children in Substitute Care*	Dependency Petitions Filed	
ndar year except for "Child by DHS on 9/30/12.	21	1,033	702	1,158	583	Lane County
dren in Substitute	202	4,830	3,744	8,770	4,670	Statewide

emerged as the issue most concerning to Lane County Parent/child visitation for children in foster care

### Parent/Child Visitation

successful reunification. child contact is one of the strongest predictors of research has shown that frequent, quality parent/ long as the child's safety can be assured. with the parents and siblings is critically important so When a child is placed in foster care, regular contact National

policies governing parent/child visitation and their staff and other stakeholders multiple times to review Beginning in July 2013, the CRP met with child welfare

> last several years. to reductions in funding that have occurred over the practice more than policy does. This is due, in part, working patterns of the agency actually policy, however, visitation time is laid out in current child welfare which they indicated that the structure of effective heard a candid presentation from DHS staff during implementation. At one of those meetings, the panel the internal mechanisms and govern

by DHS for CRB reviews. are not typically included with documents submitted plans are not updated. In addition, visitation plans of the initial plan, which raises concern that initial there is no mechanism for internal supervisory review threat to the child diminishes. In practice, however, visitation is becoming less restrictive as the safety supposed to be updated every 90 days to ensure that an Ongoing Visitation and Contact Plan, which is later, the child welfare worker is required to develop supervised if supervision is required. temporary plan must articulate why visits must be as soon as the child is placed in substitute care. This development of a Temporary Visit and Contact plan For example, child welfare policy requires the Thirty days

### Visitation Survey

January 2014. about visits that occurred during the review period, to review their case files for specific information intensive as many of the questions required workers welfare workers. a 64-question survey to be completed by they evolve over the life of a case, the panel created To learn more about visitation practices and how The survey was quite

criteria of 1) having a permanency plan of return to January 2014 child not being in a trial reunification placement in parent through the end of January 2014; and 2) the parent permanency plans. This was a response rate for 188 of 200 randomly selected cases with return to Ultimately, child welfare workers completed surveys Of those responses, 103 cases met the

entered foster care because of neglect (61%) and/or The results showed that the majority of children

parent substance abuse (also 61%). Just over half (54%) of the children were placed with relatives, and most of the remainder (37%) were placed with non-relative foster parents.

On average, children in the survey had 7.8 visits in January 2014, for a total of 15 hours of visitation. This amounts to roughly two 2-hour visits per week. While 43% of the visits took place at DHS, 54% of total visitation hours occurred in the home of a parent or relative. Thus, not surprisingly, visits tend to be longer when they occur in the home of a parent or relative.

visits and more total visitation hours. by DHS and the court could result in more in-home possible that more frequent review of visitation plans parents (33%) with a low assessed risk of harm had in visitation levels. giving DHS authority to determine order beyond the standard boilerplate language quarter (24%) had been addressed in the last court reviewed in the past 90 days and fewer than a Fewer than half (43%) of all visitation plans had been visitation plans, including moving visits out of DHS. infrequently there are opportunities to update This result is troubling when it is paired with how home visits with their children. Additionally, only a minority of It is, therefore, appropriate

Survey results also showed:

- Supervision (70%), transportation for the child (60%), and transportation for a parent (53%) were each provided for visits in more than half the cases.
- A parent mentor or coach was provided during visits in 34% of cases.

  81% of children who had siblings in other

placements had at least one visit with siblings

during the review period (January 2014).

93% of children aged 11 to 18 were consulted during formulation of the visitation plan.

Barriers to Visitation

Canceled Visits: Visits are sometimes canceled by DHS as a punitive measure even though they are not supposed to be canceled as punishment for a parent

The Lane County Citizen Review Panel would like to thank all of the child welfare workers and supervisors who participated in the visitation survey. The insights gained from that effort were invaluable to the panel's work.

failing to comply with a service plan.

Transportation: Parents must be participating in three services in order to receive a monthly bus pass. If they don't qualify, they can get daily passes but must pick them up at the office. However, if they cannot get to the office, they cannot get a pass.

Visitation Plans are Not Updated: DHS staff report that the very reason the child is placed in foster care establishes safety concerns, so it makes sense that visits need to be supervised at the beginning of the case. However, supervision should "step down" as the safety threat diminishes. Concerns were expressed that in most cases this does not happen.

Part of the problem may be that the request for supervised visits that is made to the court is pro



forma and the court order includes standard language giving child welfare broad latitude in determining the amount of visitation and level of supervision. Additionally, attorneys and court appointed special advocates do not routinely ask for unsupervised visits.

Technology: DHS encounters difficulties in utilizing technology to maximize the contact parents have with their children. For example, DHS only has one computer set up to use Skype for all three local DHS branch offices. The Department of Corrections also has policies, like fees for use of the videoconferencing equipment, that tend to discourage inmates from utilizing technology to visit more with their children.

Space Limitations: Space at the DHS office to conduct supervised visitation is limited. The panel discussed ways in which DHS could partner with community organizations to expand their capacity for visits. For example, churches are currently providing visitation space for families.

One CRP member noted that the United Way is an excellent convener and may be willing to bring community resources together with child welfare to explore options. The Lane County Safe and Equitable Foster Care Reduction team, sponsored by Casey Family Programs, is also focused on the issue of visitation.

## Community Forum Feedback

Lane County's CRP held its community forum on March 21, 2013. It was attended by the local juvenile court judge, attorneys, DHS staff, CRB volunteer board members and staff, court appointed special advocates, community members, and the press. The panel received the following feedback:

• There does not seem to be an objective methodology to assess current safety threats.

- There does not seem to be an objective methodology to assess current safety threats.
   Conducting refresher training on the Oregon Safety Model might help workers apply more case specific and present-time criteria.
- While visitation guidelines are reviewed with all parents, more intensive pre-visit coaching is only being made available to approximately 25% of parents.

- Case plan documentation and court order language is often not case specific. Updating plans and methods to step-down supervision should be better defined so decision-making is case specific and consistent across the agency.
- Expanding the use of technology to increase visitation would be helpful on several levels, not the least of which would help increase visitation with children and incarcerated parents. Participants suggested that DHS appoint a single point person to work with the Oregon Department of Corrections to establish methods and safety mechanisms to increase visitation with incarcerated parents.

# LANE COUNTY RECOMMENDATIONS

- DHS and CRB work together to create and deliver interdisciplinary training on DHS visitation policy, including content focused on the importance of visitation and methods to assess current safety threats.
- DHS expand technology options to increase parent/child/sibling contact including contact with incarcerated parents. Appointment of a single DHS point person with DOC would assist in ensuring development of a viable plan that could be implemented statewide.
- DHS provide updated visitation plans to the court and CRB for all hearings and reviews.
- The Juvenile Court and CRB consider visitation when making reasonable efforts findings.
- CRB and DHS work together to create a 90 day review process to ensure that visitation plans are created and updated in accordance with DHS policy. This review process, whether it is internal or external to DHS would provide opportunity to assess all levels of case progress.
- DHS expand partnerships with local churches and other potential partners, including resources in rural areas in Lane County, to increase opportunities for visitation in churches and other community facilities.

6

# LINCOLN COUNTY CITIZEN REVIEW PANEL

# Members of the Lincoln County CRP:

- Ned Brittain, CRB Volunteer Board Member
- Diane Flansburg, CRB Volunteer Board Member
- Fawn Hewitt, CRB Volunteer Board Member
- Sandy Allen, CRB Volunteer Board Member Steve Waterman, CRB Volunteer Board Member
- Jamie Auborn, DHS Certifier
- Angela Cazares, DHS Supervisor
- Carol James, CASA Program Manager & Coordinator of Volunteers
- Jeff Pridgeon, Defense Attorney
- Amy Benedum, CRB Field Manager

	Lincoln County	Statewide
Dependency Petitions Filed	101	4,670
Children in Substitute Care*	137	8,770
CRB Reviews	100	3,744
Children Reviewed	155	4,830
No Reasonable Efforts Findings	7	202
**The table is OJD data from the 2013 calendar year except for "Children in Substitute Care," which is point-in-time data collected by DHS on 9/30/12.	ndar year except for "Child by DHS on 9/30/12.	dren in Substitute

Community engagement in the foster care system emerged as the issue most concerning to Lincoln County CRP members. The county is in need of foster parents, CRB and CASA volunteers, mentors, volunteer drivers, and other paid and volunteer positions.

### Need for Foster Parents

In 2013, there were over 130 children in foster care in Lincoln County. About half of them were placed with relatives, therefore, non-relative foster homes were required for the remaining half. Unfortunately, DHS in Lincoln County does not have enough foster homes to meet this need, particularly in Newport and the Southern part of the county.

# Barriers to Foster Parent Recruitment

Accessing Services: Foster parents report it is challenging to access services for children in their care. A foster parent navigator would be of help. The system is very complex and having someone help

foster parents navigate it would relieve some of the pressure on foster parents.

surprise if they are not fully informed about the who have experienced trauma often exhibit behavior behavior even more difficult to manage. child's background and experiences, This type of behavior may catch a foster parent by including severe temper tantrums and night terrors. background on the children in their care. important Receiving Complete Information: that foster parents receive = making the œ. Children critically

Foster Parent Training: Foster parents need ongoing training and want to be involved in selecting the training topics.

Information Overload: Foster parents describe the training manual they receive as being very large and somewhat overwhelming. Additionally, many online training opportunities for foster parents exist, yet all foster parents do not have access to the internet so they are not available to all.

Misperceptions About Opportunities to Foster: Some people interested in fostering do not think they are the kind of family that DHS is recruiting.

Fear of Retaliation: While DHS has worked hard to communicate that the agency is interested in hearing directly from foster parents, whether it be about successes, concerns, or needs; some foster parents still believe they may be subject to retaliation if they challenge the agency at all. This perception is difficult to eliminate, although the agency is committed to doing so.

# **Need for Community Volunteers**

Many volunteer opportunities are available in the community including serving as a CRB volunteer board member or CASA, volunteering to drive for foster parents and children, mentorships, navigators, and respite care providers, among others. Volunteer navigators who could help interested community members understand all the options are needed.

A member of the press noted that the community must be made aware, and not just once in awhile, about the opportunities to help children and families involved in the foster care system. Agency and volunteer programs need to be relentless in their pursuit of community involvement. Keeping the story of foster children and families front and center in the eyes of the community might garner more success in community buy-in and willingness to serve.

The panel discussed whether it is possible to track the outcomes for children and families if more people in the community would become involved. For example, if there were more respite care providers, would foster parent retention be higher? If there were more places for safe and longer quality family visits, would permanency be achieved more quickly? Tracking these types of outcomes and reporting them to the community might breed success in getting more people involved. If people can see how they are making a difference, they may be more likely to engage.

2

## Community Forum Feedback



4

Picture of the Lincoln County Community Forum

Various opportunities for community engagement in the foster care system were presented at a community forum on April 4, 2014. Elizabeth Platt, President of the Lincoln County Foster Parents' Association, spoke about the myths and realities of foster parenting. Representatives from DHS, CRB, and CASA explained both paid and volunteer opportunities. While few members of the public at large attended the forum, the presentations did excite those that did attend and assisted the panel in finalizing their recommendations.

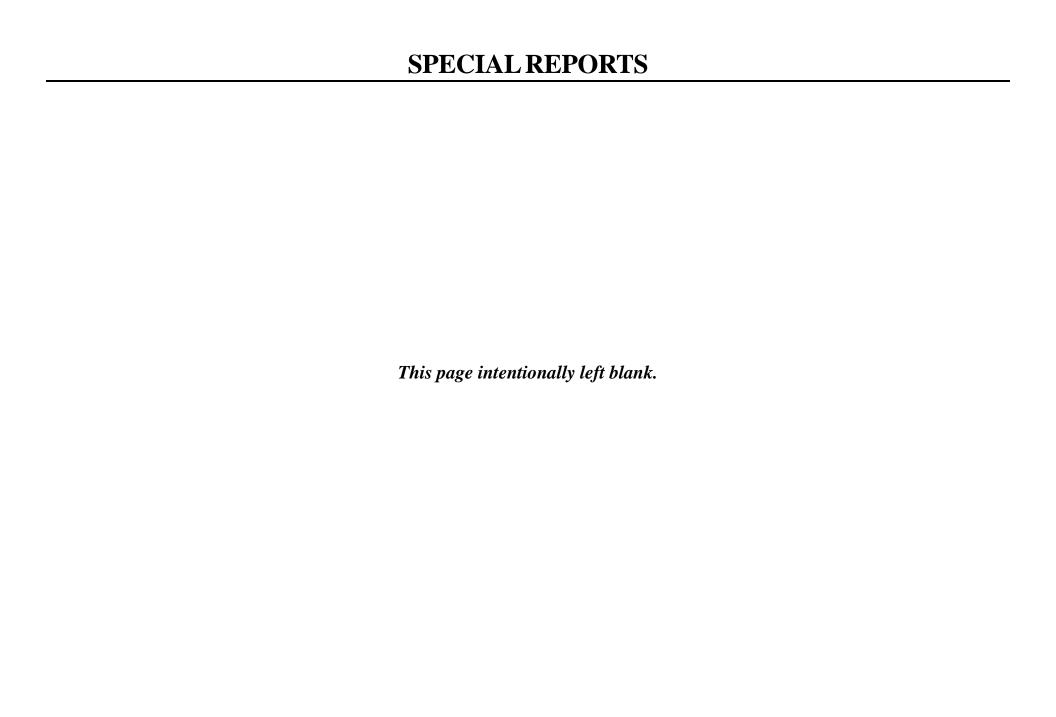
# **LINCOLN COUNTY RECOMMENDATIONS**

۳

- DHS review its foster parent recruitment materials and ensure that people can see themselves in those materials. Using the "22 Ways to Help Children in Foster Care" document, DHS, CASA, and CRB work together to write and publish regular and ongoing press stories about foster care and ways in which the community can get involved. Recruitment should create ever-present celebrations of the accomplishments of foster parents and community volunteers to excite people to get involved.
- DHS work through the interfaith board to reach churches in the community and explore ways in which churches might be able to assist in providing space for visitation and volunteers to serve as mentors, drivers, and other opportunities.
- DHS ensure that all foster parents receive complete background information on the children in their care. Retention may increase if foster parents are clear on the issues children are facing.
- DHS explore creating a foster parent navigator paid or volunteer position and ensure that the person in that position is well equipped to guide foster parents in seeking services and supports. The panel recommends that DHS convene a group of stakeholders to define what is needed for the person in the position to succeed.

# STATEWIDE STATISTICS 2013 CALENDAR YEAR

			MIRREGIED		AVERAGE	
COUNTY	CRB REVIEWS	CHILDREN REVIEWED*	PARTIES IN ATTENDANCE	BOARD DAYS	MINUTES PER CRB REVIEW	NUMBER OF VOLUNTEERS**
Baker	26	32	114	10	45	3
Benton	34	48	219	6	36	3
Clackamas	164	213	554	35	34	12
Clatsop	62	71	230	12	28	4
Columbia	126	173	505	19	31	6
C00S	132	172	448	24	35	9
Crook/Jefferson	53	67	225	12	45	2
Curry	28	29	65	7	27	4
Deschutes	129	136	695	24	46	6
Douglas	165	223	697	33	37	15
Grant/Harney	20	24	901	10	49	3
Hood River	11	10	88	6	29	3
Jackson	240	300	1,095	48	36	19
Josephine	171	212	686	26	33	10
Klamath	175	207	925	30	34	10
Lake	15	14	57	5	38	3
Lane	702	891	3,171	108	31	42
Lincoln	100	128	961	19	36	5
Linn	206	272	751	35	32	13
Malheur	66	93	338	12	49	1
Marion	432	608	2,297	95	36	34
Multnomah	91	106	198	40	34	18
Polk	109	132	384	24	37	9
Tillamook	30	43	121	6	33	4
Umatilla/Morrow	100	115	555	20	38	8
Union/Wallowa	24	22	103	7	49	3
Wasco	54	69	232	12	36	4
Washington	184	263	798	48	40	16
Yamhill	95	144	562	13	33	6
STATEWIDE	3,744	4,830	16,993	746	35	275
*Children reviewed multiple times in the same year are only counted once  **Number of volunteers is point in time data collected in December 2013.	Itiple times in t	he same year are o	only counted once.			



### **Summary Level ORBITS Reports BSU003A - Summary Cross Reference Listing and Packages**

### Judicial Dept

Summary Cross Reference Listing and Packages 2015-17 Biennium

Agency Number: 19800

BAM Analyst: Lisper, Michelle

Budget Coordinator: Fagan, John - (503)986-5403

Cross Reference	Cross Reference Description	Package	Priority	Package Description	Package Group
Number	-	Number			
010-00-00-00000	Judicial Compensation	010	0	Non-PICS Psnl Svc / Vacancy Factor	Essential Packages
010-00-00-00000	Judicial Compensation	021	0	Phase-in	Essential Packages
010-00-00-00000	Judicial Compensation	022	0	Phase-out Pgm & One-time Costs	Essential Packages
010-00-00-00000	Judicial Compensation	031	0	Standard Inflation	Essential Packages
010-00-00-00000	Judicial Compensation	032	0	Above Standard Inflation	Essential Packages
010-00-00-00000	Judicial Compensation	033	0	Exceptional Inflation	Essential Packages
010-00-00-00000	Judicial Compensation	305	0	Increase Judicial Compensation	Policy Packages
010-00-00-00000	Judicial Compensation	306	0	New Judgeships and Support Staff	Policy Packages
087-00-00-00000	OJD Debt Service	010	0	Non-PICS Psnl Svc / Vacancy Factor	Essential Packages
087-00-00-00000	OJD Debt Service	021	0	Phase-in	Essential Packages
087-00-00-00000	OJD Debt Service	022	0	Phase-out Pgm & One-time Costs	Essential Packages
087-00-00-00000	OJD Debt Service	031	0	Standard Inflation	Essential Packages
087-00-00-00000	OJD Debt Service	032	0	Above Standard Inflation	Essential Packages
087-00-00-00000	OJD Debt Service	033	0	Exceptional Inflation	Essential Packages
087-00-00-00000	OJD Debt Service	301	0	Oregon eCourt Debt Service	Policy Packages
087-00-00-00000	OJD Debt Service	303	0	OCCIF Debt Service	Policy Packages
088-00-00-00000	Capital Improvement	010	0	Non-PICS Psnl Svc / Vacancy Factor	Essential Packages
088-00-00-00000	Capital Improvement	021	0	Phase-in	Essential Packages
088-00-00-00000	Capital Improvement	022	0	Phase-out Pgm & One-time Costs	Essential Packages
088-00-00-00000	Capital Improvement	031	0	Standard Inflation	Essential Packages
088-00-00-00000	Capital Improvement	032	0	Above Standard Inflation	Essential Packages
088-00-00-00000	Capital Improvement	033	0	Exceptional Inflation	Essential Packages

08/12/14 9:10 AM Page 1 of 5

Summary Cross Reference Listing and Packages

### Judicial Dept

Summary Cross Reference Listing and Packages 2015-17 Biennium

Agency Number: 19800

BAM Analyst: Lisper, Michelle

Budget Coordinator: Fagan, John - (503)986-5403

Cross Reference	Cross Reference Description	Package	Priority	Package Description	Package Group
Number		Number			
089-00-00-00000	Capital Construction	010	0	Non-PICS Psnl Svc / Vacancy Factor	Essential Packages
089-00-00-00000	Capital Construction	021	0	Phase-in	Essential Packages
089-00-00-00000	Capital Construction	022	0	Phase-out Pgm & One-time Costs	Essential Packages
089-00-00-00000	Capital Construction	031	0	Standard Inflation	Essential Packages
089-00-00-00000	Capital Construction	032	0	Above Standard Inflation	Essential Packages
089-00-00-00000	Capital Construction	033	0	Exceptional Inflation	Essential Packages
089-00-00-00000	Capital Construction	315	0	Supreme Court Building Preservation & Seismic Retrofit	Policy Packages
100-00-00-00000	Trial Courts	010	0	Non-PICS Psnl Svc / Vacancy Factor	Essential Packages
100-00-00-00000	Trial Courts	021	0	Phase-in	Essential Packages
100-00-00-00000	Trial Courts	022	0	Phase-out Pgm & One-time Costs	Essential Packages
100-00-00-00000	Trial Courts	031	0	Standard Inflation	Essential Packages
100-00-00-00000	Trial Courts	032	0	Above Standard Inflation	Essential Packages
100-00-00-00000	Trial Courts	033	0	Exceptional Inflation	Essential Packages
100-00-00-00000	Trial Courts	306	0	New Judgeships and Support Staff	Policy Packages
100-00-00-00000	Trial Courts	308	0	Restore Effective Programs (Treatment Courts)	Policy Packages
100-00-00-00000	Trial Courts	309	0	Restore Effective Programs (Pro Se Facilitation)	Policy Packages
100-00-00-00000	Trial Courts	310	0	Restore Timely Public Services Staff	Policy Packages
100-00-00-00000	Trial Courts	312	0	Continue Effective Grant Programs (Treatment Courts)	Policy Packages
100-00-00-00000	Trial Courts	316	0	Judicial Resources Pro-Tem & Hearings Referees	Policy Packages
101-00-00-00000	Appellate/Tax Courts	010	0	Non-PICS Psnl Svc / Vacancy Factor	Essential Packages
101-00-00-00000	Appellate/Tax Courts	021	0	Phase-in	Essential Packages
101-00-00-00000	Appellate/Tax Courts	022	0	Phase-out Pgm & One-time Costs	Essential Packages

08/12/14 9:10 AM Page 2 of 5

Summary Cross Reference Listing and Packages

### Judicial Dept

Summary Cross Reference Listing and Packages 2015-17 Biennium

Agency Number: 19800

BAM Analyst: Lisper, Michelle

Budget Coordinator: Fagan, John - (503)986-5403

Cross Reference	Cross Reference Description	Package	Priority	Package Description	Package Group
Number		Number			
101-00-00-00000	Appellate/Tax Courts	031	0	Standard Inflation	Essential Packages
101-00-00-00000	Appellate/Tax Courts	032	0	Above Standard Inflation	Essential Packages
101-00-00-00000	Appellate/Tax Courts	033	0	Exceptional Inflation	Essential Packages
102-00-00-00000	Administration and Central Support	010	0	Non-PICS Psnl Svc / Vacancy Factor	Essential Packages
102-00-00-00000	Administration and Central Support	021	0	Phase-in	Essential Packages
102-00-00-00000	Administration and Central Support	022	0	Phase-out Pgm & One-time Costs	Essential Packages
102-00-00-00000	Administration and Central Support	031	0	Standard Inflation	Essential Packages
102-00-00-00000	Administration and Central Support	032	0	Above Standard Inflation	Essential Packages
102-00-00-00000	Administration and Central Support	033	0	Exceptional Inflation	Essential Packages
102-00-00-00000	Administration and Central Support	304	0	OCCCIF Program	Policy Packages
102-00-00-00000	Administration and Central Support	307	0	Support Effective Programs (Central Family Law)	Policy Packages
102-00-00-00000	Administration and Central Support	311	0	eCourt Technical Ops, Training and Bis Processes	Policy Packages
200-00-00-00000	Mandated Payments	010	0	Non-PICS Psnl Svc / Vacancy Factor	Essential Packages
200-00-00-00000	Mandated Payments	021	0	Phase-in	Essential Packages
200-00-00-00000	Mandated Payments	022	0	Phase-out Pgm & One-time Costs	Essential Packages
200-00-00-00000	Mandated Payments	031	0	Standard Inflation	Essential Packages
200-00-00-00000	Mandated Payments	032	0	Above Standard Inflation	Essential Packages
200-00-00-00000	Mandated Payments	033	0	Exceptional Inflation	Essential Packages
210-00-00-00000	3rd Party Debt Collection	010	0	Non-PICS Psnl Svc / Vacancy Factor	Essential Packages
210-00-00-00000	3rd Party Debt Collection	021	0	Phase-in	Essential Packages
210-00-00-00000	3rd Party Debt Collection	022	0	Phase-out Pgm & One-time Costs	Essential Packages
210-00-00-00000	3rd Party Debt Collection	031	0	Standard Inflation	Essential Packages

08/12/14 9:10 AM Page 3 of 5

Summary Cross Reference Listing and Packages

### Judicial Dept

Summary Cross Reference Listing and Packages 2015-17 Biennium

Agency Number: 19800

BAM Analyst: Lisper, Michelle

Budget Coordinator: Fagan, John - (503)986-5403

Cross Reference	Cross Reference Description	Package	Priority	Package Description	Package Group
Number	-	Number		-	
210-00-00-00000	3rd Party Debt Collection	032	0	Above Standard Inflation	Essential Packages
210-00-00-00000	3rd Party Debt Collection	033	0	Exceptional Inflation	Essential Packages
220-00-00-00000	External Pass-Throughs	010	0	Non-PICS Psnl Svc / Vacancy Factor	Essential Packages
220-00-00-00000	External Pass-Throughs	021	0	Phase-in	Essential Packages
220-00-00-00000	External Pass-Throughs	022	0	Phase-out Pgm & One-time Costs	Essential Packages
220-00-00-00000	External Pass-Throughs	031	0	Standard Inflation	Essential Packages
220-00-00-00000	External Pass-Throughs	032	0	Above Standard Inflation	Essential Packages
220-00-00-00000	External Pass-Throughs	033	0	Exceptional Inflation	Essential Packages
400-00-00-00000	State Court Facilities Security Account	010	0	Non-PICS Psnl Svc / Vacancy Factor	Essential Packages
400-00-00-00000	State Court Facilities Security Account	021	0	Phase-in	Essential Packages
400-00-00-00000	State Court Facilities Security Account	022	0	Phase-out Pgm & One-time Costs	Essential Packages
400-00-00-00000	State Court Facilities Security Account	031	0	Standard Inflation	Essential Packages
400-00-00-00000	State Court Facilities Security Account	032	0	Above Standard Inflation	Essential Packages
400-00-00-00000	State Court Facilities Security Account	033	0	Exceptional Inflation	Essential Packages
400-00-00-00000	State Court Facilities Security Account	313	0	Restore Local Court Security Account Funding Levels	Policy Packages
400-00-00-00000	State Court Facilities Security Account	314	0	Address Local Court Facilities Infrastructure	Policy Packages
500-00-00-00000	eCourt Program	010	0	Non-PICS Psnl Svc / Vacancy Factor	Essential Packages
500-00-00-00000	eCourt Program	021	0	Phase-in	Essential Packages
500-00-00-00000	eCourt Program	022	0	Phase-out Pgm & One-time Costs	Essential Packages
500-00-00-00000	eCourt Program	031	0	Standard Inflation	Essential Packages
500-00-00-00000	eCourt Program	032	0	Above Standard Inflation	Essential Packages
500-00-00-00000	eCourt Program	033	0	Exceptional Inflation	Essential Packages

08/12/14 9:10 AM Page 4 of 5

Summary Cross Reference Listing and Packages

### Judicial Dept

Summary Cross Reference Listing and Packages 2015-17 Biennium

Agency Number: 19800

BAM Analyst: Lisper, Michelle

Budget Coordinator: Fagan, John - (503)986-5403

Cross Reference	Cross Reference Description	Package	Priority	Package Description	Package Group
Number		Number			
500-00-00-00000	eCourt Program	302	0	Oregon eCourt Program	Policy Packages
900-00-00-00000	Justice System Surcharge Account	010	0	Non-PICS Psnl Svc / Vacancy Factor	Essential Packages
900-00-00-00000	Justice System Surcharge Account	021	0	Phase-in	Essential Packages
900-00-00-00000	Justice System Surcharge Account	022	0	Phase-out Pgm & One-time Costs	Essential Packages
900-00-00-00000	Justice System Surcharge Account	031	0	Standard Inflation	Essential Packages
900-00-00-00000	Justice System Surcharge Account	032	0	Above Standard Inflation	Essential Packages
900-00-00-00000	Justice System Surcharge Account	033	0	Exceptional Inflation	Essential Packages

08/12/14 9:10 AM Page 5 of 5

Summary Cross Reference Listing and Packages BSU-003A

This page intentionally left blank.

### **BSU004A - Cross Reference Listing and Packages**

Judicial Dept


Policy Package List by Priority 2015-17 Biennium Agency Number: 19800

BAM Analyst: Lisper, Michelle

Budget Coordinator: Fagan, John - (503)986-5403

Priority	Policy Pkg Number	Policy Pkg Description	Summary Cross Reference Number	Cross Reference Description
0	301	Oregon eCourt Debt Service	087-00-00-00000	OJD Debt Service
	302	Oregon eCourt Program	500-00-00-00000	eCourt Program
	303	OCCIF Debt Service	087-00-00-00000	OJD Debt Service
	304	OCCCIF Program	102-00-00-00000	Administration and Central Support
	305	Increase Judicial Compensation	010-00-00-00000	Judicial Compensation
	306	New Judgeships and Support Staff	010-00-00-00000	Judicial Compensation
			100-00-00-00000	Trial Courts
	307	Support Effective Programs (Central Family La	102-00-00-00000	Administration and Central Support
	308	Restore Effective Programs (Treatment Court	100-00-00-00000	Trial Courts
	309	Restore Effective Programs (Pro Se Facilitatio	100-00-00-00000	Trial Courts
	310	Restore Timely Public Services Staff	100-00-00-00000	Trial Courts
	311	eCourt Technical Ops, Training and Bis Proces	102-00-00-00000	Administration and Central Support
	312	Continue Effective Grant Programs (Treatment	100-00-00-00000	Trial Courts
	313	Restore Local Court Security Account Funding	400-00-00-00000	State Court Facilities Security Account
	314	Address Local Court Facilities Infrastructure	400-00-00-00000	State Court Facilities Security Account
	315	Supreme Court Building Preservation & Seism	089-00-00-00000	Capital Construction
	316	Judicial Resources Pro-Tem & Hearings Refer	100-00-00-00000	Trial Courts

08/12/14 Policy Package List by Priority
9:11 AM
BSU-004A



### BDV001A - Agency Worksheet - Revenues and Expenditures (Agency/SCR)

Judicial Dept Agency Number: 19800

Agency Worksheet - Revenues & Expenditures

2015-17 Biennium

Version: V - 01 - Agency Request Budget Cross Reference Number: 19800-000-00-00-00000

Judicial Dept

	DESCRIPTION	2011-13 Actuals	2013-15 Leg Adopted Budget	2013-15 Emergency Boards	2013-15 Leg Approved Budget	2015-17 Base Budget	2015-17 Current Service Level
BEGINNING BA	LANCE						
0025 Beg	ginning Balance						
3200	0 Other Funds Non-Ltd	711,004	-	-	-	-	-
3400	0 Other Funds Ltd	38,906,537	6,719,737	-	6,719,737	13,837,204	13,837,204
6400	0 Federal Funds Ltd	57,451	385,006	-	385,006	-	-
All F	Funds	39,674,992	7,104,743	-	7,104,743	13,837,204	13,837,204
0030 Beg	ginning Balance Adjustment						
3200	0 Other Funds Non-Ltd	(711,004)	-	-	-	-	-
3400	0 Other Funds Ltd	(23,183,706)	(1,471,395)	-	(1,471,395)	-	-
8800	General Fund Revenue	7,517,881	-	-	-	-	-
6400	0 Federal Funds Ltd	-	(385,006)	-	(385,006)	-	-
All F	Funds	(16,376,829)	(1,856,401)	-	(1,856,401)	-	-
TOTAL BEGINN	IING BALANCE						
3200	0 Other Funds Non-Ltd	-	-	-	-	-	-
3400	0 Other Funds Ltd	15,722,831	5,248,342	-	5,248,342	13,837,204	13,837,204
8800	General Fund Revenue	7,517,881	-	-	-	-	-
6400	0 Federal Funds Ltd	57,451	-	-	-	-	-
TOTAL BEGINN	IING BALANCE	\$23,298,163	\$5,248,342	-	\$5,248,342	\$13,837,204	\$13,837,204

REVENUE CATEGORIES

GENERAL FUND APPROPRIATION

08/12/14 9:12 AM Page 1 of 103

BDV001A - Agency Worksheet - Revenues & Expenditures BDV001A

Judicial Dept Agency Number: 19800

Agency Worksheet - Revenues & Expenditures 2015-17 Biennium Judicial Dept

DESCRIPTION	2011-13 Actuals	2013-15 Leg Adopted Budget	2013-15 Emergency Boards	2013-15 Leg Approved Budget	2015-17 Base Budget	2015-17 Current Service Level
0050 General Fund Appropriation	•					
8000 General Fund	347,549,856	376,333,475	8,347,875	384,681,350	402,875,001	405,980,690
8030 General Fund Debt Svc	20,258,576	18,133,375	-	18,133,375	24,156,428	24,156,428
All Funds	387,808,432	394,466,850	8,347,875	402,814,725	427,031,429	430,137,118
LICENSES AND FEES						
0205 Business Lic and Fees						
3400 Other Funds Ltd	97,870	80,000	512	80,512	70,416	70,416
0227 State Court Fees						
3010 Other Funds Cap Improvement	137,364	-	-	-	-	-
3400 Other Funds Ltd	17,337,887	18,899,338	-	18,899,338	20,192,678	20,192,678
8800 General Fund Revenue	128,086,868	131,963,098	-	131,963,098	123,942,908	123,942,908
All Funds	145,562,119	150,862,436	-	150,862,436	144,135,586	144,135,586
TOTAL LICENSES AND FEES						
3010 Other Funds Cap Improvement	137,364	-	-	-	-	-
3400 Other Funds Ltd	17,435,757	18,979,338	512	18,979,850	20,263,094	20,263,094
8800 General Fund Revenue	128,086,868	131,963,098	-	131,963,098	123,942,908	123,942,908
TOTAL LICENSES AND FEES	\$145,659,989	\$150,942,436	\$512	\$150,942,948	\$144,206,002	\$144,206,002
FEDERAL FUNDS AS OTHER FUNDS						
0355 Federal Revenues						
3400 Other Funds Ltd	1,248,923	-	-	-	-	-
2/14 AM		Page 2 of 103		BDV001A - A	lgency Worksheet - Re	venues & Expenditure BDV001

Judicial Dept Agency Number: 19800

Agency Worksheet - Revenues & Expenditures 2015-17 Biennium

Version: V - 01 - Agency Request Budget Cross Reference Number: 19800-000-00-00-00000

**Judicial Dept** 

DESCRIPTION	2011-13 Actuals	2013-15 Leg Adopted Budget	2013-15 Emergency Boards	2013-15 Leg Approved Budget	2015-17 Base Budget	2015-17 Current Service Level
CHARGES FOR SERVICES	•					
0410 Charges for Services						
3400 Other Funds Ltd	4,406,830	3,617,022	-	3,617,022	3,561,000	3,561,000
FINES, RENTS AND ROYALTIES						
0505 Fines and Forfeitures						
3400 Other Funds Ltd	132,361,636	122,982,566	-	122,982,566	117,710,157	117,710,157
BOND SALES						
0555 General Fund Obligation Bonds						
3020 Other Funds Cap Construction	-	4,400,000	-	4,400,000	-	-
3400 Other Funds Ltd	19,733,408	25,190,002	456,254	25,646,256	25,646,256	-
All Funds	19,733,408	29,590,002	456,254	30,046,256	25,646,256	-
INTEREST EARNINGS						
0605 Interest Income						
3400 Other Funds Ltd	210,953	-	-	-	-	-
SALES INCOME						
0705 Sales Income						
3400 Other Funds Ltd	1,071,170	650,000	-	650,000	715,000	715,000
DONATIONS AND CONTRIBUTIONS						
0905 Donations						
3400 Other Funds Ltd	1,826,983	500,610	-	500,610	496,248	496,248
08/12/14 9:12 A <b>M</b>		Page 3 of 103		BDV001A - A	Agency Worksheet - Re	venues & Expenditures BDV001A

Agency Number: 19800 Judicial Dept

Agency Worksheet - Revenues & Expenditures 2015-17 Biennium

Version: V - 01 - Agency Request Budget

Cross Reference Number: 19800-000-00-00-00000

Judicial Dept

DESCRIPTION	2011-13 Actuals	2013-15 Leg Adopted Budget	2013-15 Emergency Boards	2013-15 Leg Approved Budget	2015-17 Base Budget	2015-17 Current Service Level
0910 Grants (Non-Fed)	•		•			
3400 Other Funds Ltd	-	1,247,546	2,565,968	3,813,514	634,522	634,522
TOTAL DONATIONS AND CONTRIBUTIONS						
3400 Other Funds Ltd	1,826,983	1,748,156	2,565,968	4,314,124	1,130,770	1,130,770
TOTAL DONATIONS AND CONTRIBUTIONS	\$1,826,983	\$1,748,156	\$2,565,968	\$4,314,124	\$1,130,770	\$1,130,770
OTHER						
0975 Other Revenues						
3400 Other Funds Ltd	47,465	-	-	-	-	-
FEDERAL FUNDS REVENUE						
0995 Federal Funds						
6400 Federal Funds Ltd	1,211,753	1,490,080	5,242	1,495,322	1,258,284	1,258,284
TRANSFERS IN						
1010 Transfer In - Intrafund						
3010 Other Funds Cap Improvement	137,384	-	-	-	-	-
3400 Other Funds Ltd	313,727	13,332,266	-	13,332,266	15,985,520	15,985,520
All Funds	451,091	13,332,266	-	13,332,266	15,985,520	15,985,520
1100 Tsfr From Human Svcs, Dept of						
3400 Other Funds Ltd	1,169,283	1,440,643	-	1,440,643	1,870,062	1,870,062
1107 Tsfr From Administrative Svcs						
3400 Other Funds Ltd	2,324,212	2,392,804	-	2,392,804	2,368,040	2,368,040
V12/14 12 AM		Page 4 of 103		BDV001A - A	lgency Worksheet - Re	venues & Expenditures BDV001A

Judicial Dept Agency Number: 19800

Agency Worksheet - Revenues & Expenditures

2015-17 Biennium Judicial Dept Version: V - 01 - Agency Request Budget Cross Reference Number: 19800-000-00-00-00000

DESCRIPTION	2011-13 Actuals	2013-15 Leg Adopted Budget	2013-15 Emergency Boards	2013-15 Leg Approved Budget	2015-17 Base Budget	2015-17 Current Service Level
1137 Tsfr From Justice, Dept of		'				
3400 Other Funds Ltd	146,506	-	-	-	-	-
1150 Tsfr From Revenue, Dept of						
3400 Other Funds Ltd	9,921,074	9,374,580	41,347	9,415,927	9,807,016	6,471,244
1213 Tsfr From Criminal Justice Comm						
3400 Other Funds Ltd	62,752	-	-	-	-	-
1257 Tsfr From Police, Dept of State						
3400 Other Funds Ltd	22,544	-	-	-	-	-
1404 Tsfr From Public Def Svcs Comm						
3400 Other Funds Ltd	2,490,300	2,722,500	-	2,722,500	3,168,756	3,168,756
TOTAL TRANSFERS IN						
3010 Other Funds Cap Improvement	137,364		-	-	-	-
3400 Other Funds Ltd	16,450,398	29,262,793	41,347	29,304,140	33,199,394	29,863,622
TOTAL TRANSFERS IN	\$16,587,762	\$29,262,793	\$41,347	\$29,304,140	\$33,199,394	\$29,863,622
EVENUES						
8000 General Fund	347,549,856	376,333,475	8,347,875	384,681,350	402,875,001	405,980,690
8030 General Fund Debt Svc	20,258,576	18,133,375	-	18,133,375	24,156,428	24,156,428
3010 Other Funds Cap Improvement	274,728	-	-	-	-	-
3020 Other Funds Cap Construction	-	4,400,000	-	4,400,000	-	-
3400 Other Funds Ltd	194,793,523	202,429,877	3,064,081	205,493,958	202,225,671	173,243,643
/12/14 12 AM		Page 5 of 103		BDV001A - A	lgency Worksheet - Re	venues & Expenditure

2015-17 Chief Justice's Recommended Budget

Judicial Dept Agency Number: 19800

Agency Worksheet - Revenues & Expenditures 2015-17 Biennium Version: V - 01 - Agency Request Budget Cross Reference Number: 19800-000-00-00-00000

**Judicial Dept** 

DESCRIPTION	2011-13 Actuals	2013-15 Leg Adopted Budget	2013-15 Emergency Boards	2013-15 Leg Approved Budget	2015-17 Base Budget	2015-17 Current Service Level
8800 General Fund Revenue	128,086,868	131,963,098	-	131,963,098	123,942,908	123,942,908
6400 Federal Funds Ltd	1,211,753	1,490,080	5,242	1,495,322	1,258,284	1,258,284
OTAL REVENUES	\$692,175,304	\$734,749,905	\$11,417,198	\$746,167,103	\$754,458,292	\$728,581,953
RANSFERS OUT						
2010 Transfer Out - Intrafund						
3010 Other Funds Cap Improvement	(137,384)	-	-	-	-	
3400 Other Funds Ltd	(313,727)	(13,332,266)	-	(13,332,266)	(15,985,520)	(15,985,520
All Funds	(451,091)	(13,332,266)	-	(13,332,266)	(15,985,520)	(15,985,520
2050 Transfer to Other						
3400 Other Funds Ltd	(11,900,000)	-	-	-	-	
2060 Transfer to General Fund						
8800 General Fund Revenue	(135,604,749)	(131,963,098)	-	(131,963,098)	(123,942,908)	(123,942,908
2070 Transfer to Cities						
3400 Other Funds Ltd	(24,385,813)	(24,232,678)	-	(24,232,678)	(24,399,425)	(24,399,425
2080 Transfer to Counties						
3400 Other Funds Ltd	(7,987,351)	(7,618,649)	-	(7,618,649)	(7,611,275)	(7,611,275
2150 Tsfr To Revenue, Dept of						
3400 Other Funds Ltd	(99,195,687)	(91,422,437)	-	(91,422,437)	(85,699,457)	(85,699,457
2257 Tsfr To Police, Dept of State						
3400 Other Funds Ltd	(85,385)	-	-	-	-	
/12/14 12 AM		Page 6 of 103		BDV001A - A	gency Worksheet - Re	venues & Expenditur BDV00

Judicial Dept Agency Number: 19800

Agency Worksheet - Revenues & Expenditures 2015-17 Biennium

Judicial Dept

Version: V - 01 - Agency Request Budget Cross Reference Number: 19800-000-00-00-00000

DESCRIPTION	2011-13 Actuals	2013-15 Leg Adopted Budget	2013-15 Emergency Boards	2013-15 Leg Approved Budget	2015-17 Base Budget	2015-17 Current Service Level
2404 Tsfr To Public Def Svcs Comm						
3400 Other Funds Ltd	(4,310,376)	(4,433,018)	-	(4,433,018)	(3,705,255)	(3,705,255)
2443 Tsfr To Oregon Health Authority						
3400 Other Funds Ltd	(288,540)	-	-	-	-	-
TOTAL TRANSFERS OUT						
3010 Other Funds Cap Improvement	(137,384)	-	-	-	-	-
3400 Other Funds Ltd	(148,466,859)	(141,039,048)	-	(141,039,048)	(137,400,932)	(137,400,932)
8800 General Fund Revenue	(135,604,749)	(131,963,098)	-	(131,963,098)	(123,942,908)	(123,942,908)
TOTAL TRANSFERS OUT	(\$284,208,972)	(\$273,002,146)	-	(\$273,002,146)	(\$261,343,840)	(\$261,343,840)
AVAILABLE REVENUES						
8000 General Fund	347,549,856	376,333,475	8,347,875	384,681,350	402,875,001	405,980,690
8030 General Fund Debt Svc	20,258,576	18,133,375	-	18,133,375	24,156,428	24,156,428
3010 Other Funds Cap Improvement	137,364	-	-	-	-	-
3020 Other Funds Cap Construction	-	4,400,000	-	4,400,000	-	-
3400 Other Funds Ltd	62,049,495	66,639,171	3,064,081	69,703,252	78,661,943	49,679,915
6400 Federal Funds Ltd	1,269,204	1,490,080	5,242	1,495,322	1,258,284	1,258,284
TOTAL AVAILABLE REVENUES	\$431,264,495	\$466,996,101	\$11,417,198	\$478,413,299	\$506,951,656	\$481,075,317

EXPENDITURES

PERSONAL SERVICES

SALARIES & WAGES

08/12/14 9:12 AM Page 7 of 103

BDV001A - Agency Worksheet - Revenues & Expenditures
BDV001A

JV0014

Judicial Dept Agency Number: 19800

Agency Worksheet - Revenues & Expenditures

2015-17 Biennium Judicial Dept

Version: V - 01 - Agency Request Budget Cross Reference Number: 19800-000-00-00-00000

	DESCRIPTION	2011-13 Actuals	2013-15 Leg Adopted Budget	2013-15 Emergency Boards	2013-15 Leg Approved Budget	2015-17 Base Budget	2015-17 Current Service Level
3110	Class/Unclass Sal. and Per Diem	•					
	8000 General Fund	170,960,759	195,854,660	(347,388)	195,507,292	207,479,556	207,479,556
	3400 Other Funds Ltd	11,136,135	12,673,967	1,883,395	14,537,362	7,135,824	7,135,824
	6400 Federal Funds Ltd	550,861	207,600	4,273	211,873	206,136	206,136
	All Funds	182,647,755	208,736,227	1,520,300	210,256,527	214,821,516	214,821,516
3160	Temporary Appointments						
	8000 General Fund	2,254,093	954,014	-	954,014	954,014	982,635
	3400 Other Funds Ltd	313,870	247,406	-	247,406	247,406	254,828
	6400 Federal Funds Ltd	-	1,067	-	1,067	1,067	1,099
	All Funds	2,567,963	1,202,487	-	1,202,487	1,202,487	1,238,562
3170	Overtime Payments						
	8000 General Fund	225,738	-	-	-	-	
	3400 Other Funds Ltd	7,685	-	-	-	-	-
	All Funds	233,421	-	-	-	-	-
3180	Shift Differential						
	8000 General Fund	8,710	-	-	-	-	-
	3400 Other Funds Ltd	2,509	-	-	-	-	-
	All Funds	11,219	-	-	-	-	-
3190	All Other Differential						
	8000 General Fund	1,244,782	1,247,148	-	1,247,148	1,247,148	1,284,564
14			Page 8 of 103		BDV001A - A	gency Worksheet - Re	venues & Expenditure

08/12/14 9:12 AM

BDV001A - Agency Worksheet - Revenues & Expenditures BDV001A

Judicial Dept Agency Number: 19800

Agency Worksheet - Revenues & Expenditures 2015-17 Biennium

Judicial Dept

DESCRIPTION	2011-13 Actuals	2013-15 Leg Adopted Budget	2013-15 Emergency Boards	2013-15 Leg Approved Budget	2015-17 Base Budget	2015-17 Current Service Level
3400 Other Funds Ltd	159,849	178,833	-	178,833	178,833	184,198
6400 Federal Funds Ltd	4,273	-	-	-	-	-
All Funds	1,408,904	1,425,981	-	1,425,981	1,425,981	1,468,762
TOTAL SALARIES & WAGES						
8000 General Fund	174,694,080	198,055,822	(347,368)	197,708,454	209,680,718	209,746,755
3400 Other Funds Ltd	11,620,048	13,100,206	1,883,395	14,963,601	7,562,063	7,574,850
6400 Federal Funds Ltd	555,134	208,667	4,273	212,940	207,203	207,235
TOTAL SALARIES & WAGES	\$186,869,262	\$211,364,695	\$1,520,300	\$212,884,995	\$217,449,984	\$217,528,840
OTHER PAYROLL EXPENSES						
3210 Empl. Rel. Bd. Assessments						
8000 General Fund	56,770	60,039	-	60,039	65,745	65,745
3400 Other Funds Ltd	4,112	4,341	-	4,341	2,719	2,719
6400 Federal Funds Ltd	153	80	-	80	88	88
All Funds	61,035	64,460	-	64,460	68,552	68,552
3220 Public Employees' Retire Cont						
8000 General Fund	29,804,298	33,681,636	5,525	33,687,161	38,005,634	36,011,542
3400 Other Funds Ltd	1,600,482	1,885,504	270,922	2,156,426	1,154,989	1,155,836
6400 Federal Funds Ltd	82,037	30,455	616	31,071	32,549	32,549
All Funds	31,486,817	35,597,595	277,063	35,874,658	37,193,172	37,199,927
3221 Pension Obligation Bond						
2/14 2 AM		Page 9 of 103		BDV001A - A	gency Worksheet - Re	venues & Expenditures BDV001A

Judicial Dept Agency Number: 19800

Agency Worksheet - Revenues & Expenditures 2015-17 Biennium Judicial Dept Version: V - 01 - Agency Request Budget Cross Reference Number: 19800-000-00-00-00000

	DESCRIPTION	2011-13 Actuals	2013-15 Leg Adopted Budget	2013-15 Emergency Boards	2013-15 Leg Approved Budget	2015-17 Base Budget	2015-17 Current Service Level
	8000 General Fund	7,827,291	9,388,642	-	9,388,642	9,388,642	9,907,123
	3400 Other Funds Ltd	674,635	402,351	418,122	820,473	820,473	453,033
	6400 Federal Funds Ltd	33,302	12,824	-	12,824	12,824	12,758
	All Funds	8,535,228	9,803,817	418,122	10,221,939	10,221,939	10,372,914
3230	Social Security Taxes						
	8000 General Fund	13,052,111	15,104,236	4,967	15,109,203	15,980,660	15,985,713
	3400 Other Funds Ltd	870,066	1,002,172	143,692	1,145,864	578,510	579,488
	6400 Federal Funds Ltd	41,887	15,964	353	16,317	15,852	15,854
	All Funds	13,984,044	16,122,372	149,012	16,271,384	16,575,022	16,581,055
3240	Unemployment Assessments						
	8000 General Fund	814,571	711,266	-	711,266	711,266	732,604
3250	Worker's Comp. Assess. (WCD)						
	8000 General Fund	79,122	99,976	-	99,976	116,484	116,484
	3400 Other Funds Ltd	5,015	6,403	-	6,403	4,264	4,264
	6400 Federal Funds Ltd	183	118	-	118	138	138
	All Funds	84,320	106,497	-	106,497	120,886	120,886
3260	Mass Transit Tax						
	8000 General Fund	777,195	894,264	-	894,264	894,264	914,376
	3400 Other Funds Ltd	49,040	37,475	1,203	38,678	38,678	42,142
	All Funds	826,235	931,739	1,203	932,942	932,942	956,518

08/12/14 9:12 AM Page 10 of 103

BDV001A - Agency Worksheet - Revenues & Expenditures BDV001A

\_\_\_\_

Judicial Dept Agency Number: 19800

Agency Worksheet - Revenues & Expenditures 2015-17 Biennium Judicial Dept

DESCRIPTION	2011-13 Actuals	2013-15 Leg Adopted Budget	2013-15 Emergency Boards	2013-15 Leg Approved Budget	2015-17 Base Budget	2015-17 Current Service Level
3270 Flexible Benefits	'					
8000 General Fund	47,422,783	56,925,104	-	56,925,104	59,984,255	59,984,255
3400 Other Funds Ltd	2,921,161	3,599,905	571,354	4,171,259	2,192,545	2,192,545
6400 Federal Funds Ltd	119,974	65,856	-	65,856	69,360	69,360
All Funds	50,463,918	60,590,865	571,354	61,162,219	62,246,160	62,246,160
3280 Other OPE						
8000 General Fund	-	2,730,717	-	2,730,717	2,730,717	159,573
3400 Other Funds Ltd	-	671,046	-	671,046	671,046	-
6400 Federal Funds Ltd	-	344,371	-	344,371	344,371	354,702
All Funds	-	3,746,134	-	3,746,134	3,746,134	514,275
TOTAL OTHER PAYROLL EXPENSES						
8000 General Fund	99,834,141	119,595,880	10,492	119,606,372	125,877,667	123,877,415
3400 Other Funds Ltd	6,124,511	7,609,197	1,405,293	9,014,490	5,463,224	4,430,027
6400 Federal Funds Ltd	277,516	469,668	969	470,637	475,182	485,449
TOTAL OTHER PAYROLL EXPENSES	\$106,236,168	\$127,674,745	\$1,416,754	\$129,091,499	\$131,816,073	\$128,792,891
P.S. BUDGET ADJUSTMENTS						
3455 Vacancy Savings						
8000 General Fund	-	(17,011)	-	(17,011)	(17,011)	(17,011)
3465 Reconciliation Adjustment						
8000 General Fund	-	8,465,524	-	8,465,524	-	-
08/12/14 9:12 AM		Page 11 of 103		BDV001A - A	Agency Worksheet - Re	venues & Expenditures BDV001A

Judicial Dept Agency Number: 19800

Agency Worksheet - Revenues & Expenditures 2015-17 Biennium Judicial Dept Version: V - 01 - Agency Request Budget Cross Reference Number: 19800-000-00-00-00000

DESCRIPTION	2011-13 Actuals	2013-15 Leg Adopted Budget	2013-15 Emergency Boards	2013-15 Leg Approved Budget	2015-17 Base Budget	2015-17 Current Service Level
3400 Other Funds Ltd	-	810,216	-	810,216	-	-
6400 Federal Funds Ltd	-	9,135	-	9,135	-	-
All Funds	-	9,284,875	-	9,284,875	-	-
3470 Undistributed (P.S.)						
8000 General Fund	-	(5,271,500)	5,271,500	-	-	-
3991 PERS Policy Adjustment						
8000 General Fund	-	(8,149,830)	-	(8,149,830)	-	-
3400 Other Funds Ltd	-	(449,973)	-	(449,973)	-	-
6400 Federal Funds Ltd	-	(7,474)	-	(7,474)	-	-
All Funds	-	(8,607,277)	-	(8,607,277)	-	-
TOTAL P.S. BUDGET ADJUSTMENTS						
8000 General Fund	-	(4,972,817)	5,271,500	298,683	(17,011)	(17,011)
3400 Other Funds Ltd	-	360,243	-	360,243	-	-
6400 Federal Funds Ltd	-	1,661	-	1,661	-	-
TOTAL P.S. BUDGET ADJUSTMENTS	-	(\$4,610,913)	\$5,271,500	\$660,587	(\$17,011)	(\$17,011)
TOTAL PERSONAL SERVICES						
8000 General Fund	274,528,221	312,678,885	4,934,624	317,613,509	335,541,374	333,607,159
3400 Other Funds Ltd	17,744,559	21,069,646	3,268,688	24,338,334	13,025,287	12,004,877
6400 Federal Funds Ltd	832,650	679,996	5,242	685,238	682,385	692,684
TOTAL PERSONAL SERVICES	\$293,105,430	\$334,428,527	\$8,208,554	\$342,637,081	\$349,249,046	\$346,304,720

08/12/14 9:12 AM Page 12 of 103

BDV001A - Agency Worksheet - Revenues & Expenditures
BDV001A

Judicial Dept Agency Number: 19800

Agency Worksheet - Revenues & Expenditures 2015-17 Biennium

Jud	dicia	I D	ept

DESCRIPTION	2011-13 Actuals	2013-15 Leg Adopted Budget	2013-15 Emergency Boards	2013-15 Leg Approved Budget	2015-17 Base Budget	2015-17 Current Service Level
SERVICES & SUPPLIES	1					
4100 Instate Travel						
8000 General Fund	986,338	551,051	-	551,051	551,051	567,583
3400 Other Funds Ltd	259,143	597,506	-	597,506	597,506	49,286
6400 Federal Funds Ltd	19,587	42,000	-	42,000	42,000	43,260
All Funds	1,265,068	1,190,557	-	1,190,557	1,190,557	660,129
4125 Out of State Travel						
8000 General Fund	12,299	37,274	-	37,274	37,274	38,393
3400 Other Funds Ltd	5,473	746	-	746	746	768
6400 Federal Funds Ltd	4,021	34	-	34	34	35
All Funds	21,793	38,054	-	38,054	38,054	39,196
4150 Employee Training						
8000 General Fund	1,129,372	542,874	-	542,874	542,874	559,16
3400 Other Funds Ltd	198,632	133,647	-	133,647	133,647	112,937
6400 Federal Funds Ltd	180,963	54,061	-	54,061	54,061	55,683
All Funds	1,508,967	730,582	-	730,582	730,582	727,78
4175 Office Expenses						
8000 General Fund	6,815,150	4,979,987	761,607	5,741,594	5,741,594	5,913,841
3010 Other Funds Cap Improvement	58	-	-	-	-	
3400 Other Funds Ltd	895,181	945,889	-	945,889	945,889	844,831
2/14 AM		Page 13 of 103		BDV001A - A	lgency Worksheet - Re	venues & Expenditur BDV00

Judicial Dept Agency Number: 19800

Agency Worksheet - Revenues & Expenditures 2015-17 Biennium Judicial Dept

	DESCRIPTION	2011-13 Actuals	2013-15 Leg Adopted Budget	2013-15 Emergency Boards	2013-15 Leg Approved Budget	2015-17 Base Budget	2015-17 Current Service Level
	6400 Federal Funds Ltd	16,941	18,607	-	18,607	18,607	19,165
	All Funds	7,727,330	5,944,483	761,607	6,706,090	6,706,090	6,777,837
4200	Telecommunications						
	8000 General Fund	3,775,632	3,323,215	-	3,323,215	3,323,215	3,422,911
	3400 Other Funds Ltd	998,894	50,258	-	50,258	50,258	34,462
	6400 Federal Funds Ltd	3,691	4,089	-	4,089	4,089	4,212
	All Funds	4,778,217	3,377,562	-	3,377,562	3,377,562	3,461,585
4225	State Gov. Service Charges						
	8000 General Fund	6,065,859	5,036,505	-	5,036,505	4,338,882	7,538,078
4250	Data Processing						
	8000 General Fund	1,520,579	1,871,835	-	1,871,835	1,834,420	1,889,452
	3400 Other Funds Ltd	98,453	20,006	-	20,006	20,006	20,606
	6400 Federal Funds Ltd	-	616	-	616	616	634
	All Funds	1,619,032	1,892,457	-	1,892,457	1,855,042	1,910,692
4275	Publicity and Publications						
	8000 General Fund	14,775	-	-	-	-	-
	3400 Other Funds Ltd	84,513	29,916	-	29,916	29,916	30,813
	All Funds	99,288	29,916	-	29,916	29,916	30,813
4300	Professional Services						
	8000 General Fund	3,434,075	6,169,479	2,917	6,172,396	6,172,396	6,288,195
/12/14 12 AM			Page 14 of 103		BDV001A - A	lgency Worksheet - Re	venues & Expenditures BDV001A

Judicial Dept Agency Number: 19800

Agency Worksheet - Revenues & Expenditures 2015-17 Biennium Judicial Dept

DESCRIPTION	2011-13 Actuals	2013-15 Leg Adopted Budget	2013-15 Emergency Boards	2013-15 Leg Approved Budget	2015-17 Base Budget	2015-17 Current Service Level
3010 Other Funds Cap Improvement	89,012	-	-	-	-	
3400 Other Funds Ltd	1,991,984	664,477	-	664,477	684,477	624,424
6400 Federal Funds Ltd	25,624	216,129	-	216,129	216,129	223,261
All Funds	5,540,695	7,050,085	2,917	7,053,002	7,053,002	7,135,880
4315 IT Professional Services						
8000 General Fund	1,776,472	1,585,391	405,841	1,991,232	1,991,232	2,056,943
3400 Other Funds Ltd	10,517,664	11,714,670	-	11,714,670	11,714,670	2,565,483
6400 Federal Funds Ltd	33,198	199,598	-	199,598	199,598	206,185
All Funds	12,327,334	13,499,659	405,841	13,905,500	13,905,500	4,828,61
4325 Attorney General						
8000 General Fund	83,744	190,891	-	190,891	190,891	227,542
3400 Other Funds Ltd	8,742		-	-	-	
All Funds	92,486	190,891	-	190,891	190,891	227,54
4375 Employee Recruitment and Develop						
8000 General Fund	10,252	137,025	-	137,025	147,588	152,017
3400 Other Funds Ltd	-	1,808	-	1,808	1,808	1,86
6400 Federal Funds Ltd	-	429	-	429	429	442
All Funds	10,252	139,262	-	139,262	149,825	154,32
4400 Dues and Subscriptions						
8000 General Fund	512,748	1,357,789	-	1,357,789	1,357,789	1,398,52
714 AM		Page 15 of 103		BDV001A - A	gency Worksheet - Re	venues & Expenditu BDV00

Judicial Dept Agency Number: 19800

Agency Worksheet - Revenues & Expenditures 2015-17 Biennium Judicial Dept Version: V - 01 - Agency Request Budget Cross Reference Number: 19800-000-00-00-00000

BDV001A

DESCRIPTION	2011-13 Actuals	2013-15 Leg Adopted Budget	2013-15 Emergency Boards	2013-15 Leg Approved Budget	2015-17 Base Budget	2015-17 Current Service Level
3400 Other Funds Ltd	320,201	8,057	-	8,057	8,057	8,299
6400 Federal Funds Ltd	968	1,958	-	1,958	1,958	2,017
All Funds	833,915	1,367,804	-	1,367,804	1,387,804	1,408,840
4425 Facilities Rental and Taxes						
8000 General Fund	3,187,990	3,496,685	-	3,496,685	3,496,685	3,636,424
3400 Other Funds Ltd	490,060	789,652	-	789,652	789,652	-
6400 Federal Funds Ltd	5,295	-	-	-	-	-
All Funds	3,683,345	4,286,337	-	4,286,337	4,286,337	3,636,424
4450 Fuels and Utilities						
8000 General Fund	99,430	251,056	-	251,056	251,056	258,587
3400 Other Funds Ltd	1,921	171	-	171	171	176
6400 Federal Funds Ltd	-	50	-	50	50	52
All Funds	101,351	251,277	-	251,277	251,277	258,815
4475 Facilities Maintenance						
8000 General Fund	278,113	190,400	-	190,400	190,400	196,111
3010 Other Funds Cap Improvement	23,700	-	-	-	-	-
3400 Other Funds Ltd	25,244	483	-	483	483	497
6400 Federal Funds Ltd	-	143	-	143	143	147
All Funds	327,057	191,026	-	191,026	191,026	196,755
4575 Agency Program Related S and S						
14		Page 16 of 103	i	BDV001A - A	gency Worksheet - Re	venues & Expenditure

2015-17 Chief Justice's Recommended Budget

9:12 AM

Judicial Dept Agency Number: 19800

Agency Worksheet - Revenues & Expenditures 2015-17 Biennium Judicial Dept

	DESCRIPTION	2011-13 Actuals	2013-15 Leg Adopted Budget	2013-15 Emergency Boards	2013-15 Leg Approved Budget	2015-17 Base Budget	2015-17 Current Service Level
	8000 General Fund	5,874,723	5,270,950	465,645	5,736,595	5,736,595	5,908,692
	3400 Other Funds Ltd	106	487,466	-	487,466	487,466	502,090
	6400 Federal Funds Ltd	-	315	-	315	315	324
	All Funds	5,874,829	5,758,731	465,645	6,224,376	6,224,376	6,411,106
4600	Intra-agency Charges						
	8000 General Fund	750	-	-	-	-	-
	3010 Other Funds Cap Improvement	750	-	-	-	-	-
	All Funds	1,500	-	-	-	-	-
4625	Other COP Costs						
	3400 Other Funds Ltd	-	530,319	-	530,319	530,319	-
4650	Other Services and Supplies						
	8000 General Fund	12,627,759	11,772,913	65,644	11,838,557	12,525,617	12,901,386
	3010 Other Funds Cap Improvement	23,844	-	-	-	-	-
	3400 Other Funds Ltd	168,537	335,979	-	335,979	335,979	346,058
	6400 Federal Funds Ltd	42,731	602	-	602	602	620
	All Funds	12,862,871	12,109,494	65,644	12,175,138	12,862,198	13,248,064
4675	Undistributed (S.S.)						
	8000 General Fund	-	(1,009,589)	972,174	(37,415)	-	-
4700	Expendable Prop 250 - 5000						
	8000 General Fund	1,569,358	695,749	615,916	1,311,665	1,311,665	1,351,016
/14 AM			Page 17 of 103	ı	BDV001A - A	Agency Worksheet - Re	venues & Expenditure BDV001/

Judicial Dept Agency Number: 19800

Agency Worksheet - Revenues & Expenditures 2015-17 Biennium Judicial Dept

DESCRIPTION	2011-13 Actuals	2013-15 Leg Adopted Budget	2013-15 Emergency Boards	2013-15 Leg Approved Budget	2015-17 Base Budget	2015-17 Current Service Level
3400 Other Funds Ltd	571,086	278,887	-	278,887	278,887	287,254
6400 Federal Funds Ltd	6,710	5,823	-	5,823	5,823	5,998
All Funds	2,147,154	980,459	615,916	1,596,375	1,596,375	1,644,268
4715 IT Expendable Property						
8000 General Fund	4,507,800	486,558	-	486,558	486,558	501,156
3400 Other Funds Ltd	8,438,696	2,061,646	-	2,061,646	2,061,646	457,385
6400 Federal Funds Ltd	26,429	3,461	-	3,461	3,461	3,565
All Funds	12,972,925	2,551,665	-	2,551,665	2,551,665	962,106
TOTAL SERVICES & SUPPLIES						
8000 General Fund	54,283,216	46,938,038	3,289,744	50,227,782	50,227,782	54,806,012
3010 Other Funds Cap Improvement	137,364	-	-	-	-	-
3400 Other Funds Ltd	25,074,530	18,651,583	-	18,651,583	18,651,583	5,887,231
6400 Federal Funds Ltd	366,158	547,915	-	547,915	547,915	565,600
TOTAL SERVICES & SUPPLIES	\$79,861,268	\$66,137,536	\$3,289,744	\$69,427,280	\$69,427,280	\$61,258,843
CAPITAL OUTLAY						
5100 Office Furniture and Fixtures						
8000 General Fund	79,395	87,383	-	87,383	87,383	90,004
3400 Other Funds Ltd	-	9,066	-	9,066	9,066	9,338
All Funds	79,395	96,449	-	96,449	96,449	99,342
5150 Telecommunications Equipment						
/12/14 12 AM					venues & Expenditure BDV001	

Judicial Dept Agency Number: 19800

Agency Worksheet - Revenues & Expenditures 2015-17 Biennium Version: V - 01 - Agency Request Budget Cross Reference Number: 19800-000-00-00-00000

Judicial Dept

	DESCRIPTION	2011-13 Actuals	2013-15 Leg Adopted Budget	2013-15 Emergency Boards	2013-15 Leg Approved Budget	2015-17 Base Budget	2015-17 Current Service Level
	8000 General Fund	234,735	-	-	-	-	-
	3400 Other Funds Ltd	29,564	-	-	-	-	-
	All Funds	264,299	-	-	-	-	-
5350	Industrial and Heavy Equipment						
	3400 Other Funds Ltd	26,434	-	-	-	-	-
5550	Data Processing Software						
	8000 General Fund	1,042,168	-	-	-	-	-
	3400 Other Funds Ltd	-	3,145,685	-	3,145,685	3,145,685	9,068
	All Funds	1,042,168	3,145,685	-	3,145,685	3,145,685	9,068
5600	Data Processing Hardware						
	8000 General Fund	578,005	2,267,112	-	2,267,112	2,267,112	2,335,125
	3400 Other Funds Ltd	180,964	527,598	-	527,598	527,598	543,426
	All Funds	758,969	2,794,710	-	2,794,710	2,794,710	2,878,551
5650	Land and Improvements						
	3020 Other Funds Cap Construction	-	206,259	-	206,259	-	-
5800	Professional Services						
	3020 Other Funds Cap Construction	-	4,193,741	-	4,193,741	-	
	3400 Other Funds Ltd	-	3,545,858	-	3,545,858	3,545,858	-
	All Funds	-	7,739,599	-	7,739,599	3,545,858	-
5950	Undistributed (C.O.)						
12/14 2 AM			Page 19 of 103		BDV001A - A	Agency Worksheet - Re	evenues & Expenditure

Judicial Dept Agency Number: 19800

Agency Worksheet - Revenues & Expenditures 2015-17 Biennium Judicial Dept

DESCRIPTION	2011-13 Actuals	2013-15 Leg Adopted Budget	2013-15 Emergency Boards	2013-15 Leg Approved Budget	2015-17 Base Budget	2015-17 Current Service Level
8000 General Fund	-	(45,265)	-	(45,265)	-	-
TOTAL CAPITAL OUTLAY						
8000 General Fund	1,934,303	2,309,230	-	2,309,230	2,354,495	2,425,129
3020 Other Funds Cap Construction	-	4,400,000	-	4,400,000	-	-
3400 Other Funds Ltd	236,962	7,228,207	-	7,228,207	7,228,207	561,832
TOTAL CAPITAL OUTLAY	\$2,171,265	\$13,937,437	-	\$13,937,437	\$9,582,702	\$2,986,961
SPECIAL PAYMENTS						
6020 Dist to Counties						
8000 General Fund	-	14,424,768	50,000	14,474,768	14,474,768	14,857,511
3400 Other Funds Ltd	-	2,960,118	-	2,960,118	2,960,118	3,048,922
All Funds	-	17,384,886	50,000	17,434,886	17,434,886	17,906,433
6025 Dist to Other Gov Unit						
8000 General Fund	14,282,000	-	-	-	-	-
3400 Other Funds Ltd	4,701,919	-	-	-	-	-
All Funds	18,983,919	-	-	-	-	-
6030 Dist to Non-Gov Units						
8000 General Fund	275,000	276,582	-	276,582	276,582	284,879
3400 Other Funds Ltd	77,860	11,900,000	-	11,900,000	11,900,000	11,900,000
All Funds	352,860	12,176,582	-	12,176,582	12,176,582	12,184,879
6090 Undistributed (S.P.)						
12/14 2 AM		Page 20 of 103		BDV001A - A	lgency Worksheet - Re	venues & Expenditure BDV001.

Judicial Dept Agency Number: 19800

Agency Worksheet - Revenues & Expenditures 2015-17 Biennium

Version: V - 01 - Agency Request Budget Cross Reference Number: 19800-000-00-00-00000

BDV001A

Judicial Dept

DESCRIPTION	2011-13 Actuals	2013-15 Leg Adopted Budget	2013-15 Emergency Boards	2013-15 Leg Approved Budget	2015-17 Base Budget	2015-17 Current Service Level
8000 General Fund	-	(294,028)	73,507	(220,521)	-	-
TOTAL SPECIAL PAYMENTS						
8000 General Fund	14,557,000	14,407,322	123,507	14,530,829	14,751,350	15,142,390
3400 Other Funds Ltd	4,779,779	14,860,118	-	14,860,118	14,860,118	14,948,922
TOTAL SPECIAL PAYMENTS	\$19,336,779	\$29,267,440	\$123,507	\$29,390,947	\$29,611,468	\$30,091,312
DEBT SERVICE						
7050 Pmt To Ret Bond Escrow						
8030 General Fund Debt Svc	-	-	144,201	144,201	-	
7100 Principal - Bonds						
8030 General Fund Debt Svc	5,205,000	9,125,000	(144,201)	8,980,799	20,005,000	20,005,000
7150 Interest - Bonds						
8030 General Fund Debt Svc	1,356,649	1,517,250	-	1,517,250	4,151,428	4,151,428
7200 Principal - COP						
8030 General Fund Debt Svc	12,090,000	7,065,000	-	7,065,000	-	
7250 Interest - COP						
8030 General Fund Debt Svc	1,462,725	426,125	-	426,125	-	
TOTAL DEBT SERVICE						
8030 General Fund Debt Svc	20,114,374	18,133,375	-	18,133,375	24,156,428	24,156,428
TOTAL DEBT SERVICE	\$20,114,374	\$18,133,375	-	\$18,133,375	\$24,156,428	\$24,156,428
XPENDITURES						
/12/14		Page 21 of 103		BDV001A - A	gency Worksheet - Re	venues & Expenditure

9:12 AM

Judicial Dept Agency Number: 19800

Agency Worksheet - Revenues & Expenditures 2015-17 Biennium Version: V - 01 - Agency Request Budget Cross Reference Number: 19800-000-00-00-00000

BDV001A - Agency Worksheet - Revenues & Expenditures

BDV001A

Judicial Dept

DESCRIPTION	2011-13 Actuals	2013-15 Leg Adopted Budget	2013-15 Emergency Boards	2013-15 Leg Approved Budget	2015-17 Base Budget	2015-17 Current Service Level
8000 General Fund	345,302,740	376,333,475	8,347,875	384,681,350	402,875,001	405,980,690
8030 General Fund Debt Svc	20,114,374	18,133,375	-	18,133,375	24,156,428	24,156,428
3010 Other Funds Cap Improvement	137,364	-	-	-	-	-
3020 Other Funds Cap Construction	-	4,400,000	-	4,400,000	-	-
3400 Other Funds Ltd	47,835,830	61,809,554	3,268,688	65,078,242	53,765,195	33,402,862
6400 Federal Funds Ltd	1,198,808	1,227,911	5,242	1,233,153	1,230,300	1,258,284
TOTAL EXPENDITURES	\$414,589,116	\$461,904,315	\$11,621,805	\$473,526,120	\$482,026,924	\$464,798,264
REVERSIONS						
9900 Reversions						
8000 General Fund	(2,247,116)	-	-	-	-	-
8030 General Fund Debt Svc	(144,202)	-	-	-	-	-
All Funds	(2,391,318)	-	-	-	-	-
ENDING BALANCE						
8000 General Fund	-	-	-	-	-	-
8030 General Fund Debt Svc	-	-	-	-	-	-
3010 Other Funds Cap Improvement	-	-	-	-	-	-
3020 Other Funds Cap Construction	-	-	-	-	-	-
3400 Other Funds Ltd	14,213,665	4,829,617	(204,607)	4,625,010	24,896,748	16,277,053
6400 Federal Funds Ltd	70,396	262,169	-	262,169	27,984	-
TOTAL ENDING BALANCE	\$14,284,061	\$5,091,786	(\$204,607)	\$4,887,179	\$24,924,732	\$16,277,053

2015-17 Chief Justice's Recommended Budget

08/12/14

9:12 AM

Page 22 of 103

Judicial Dept Agency Number: 19800

Agency Worksheet - Revenues & Expenditures 2015-17 Biennium Version: V - 01 - Agency Request Budget Cross Reference Number: 19800-000-00-00-00000

**Judicial Dept** 

DESCRIPTION	2011-13 Actuals	2013-15 Leg Adopted Budget	2013-15 Emergency Boards	2013-15 Leg Approved Budget	2015-17 Base Budget	2015-17 Current Service Level
AUTHORIZED POSITIONS					,	
8150 Class/Unclass Positions	1,869	1,889	-	1,889	1,834	1,834
AUTHORIZED FTE POSITIONS						
8250 Class/Unclass FTE Positions	1,742.95	1,763.15	-	1,763.15	1,722.18	1,722.18
8280 FTE Reconciliation	-	0.45	-	0.45	-	-
TOTAL AUTHORIZED FTE	1,742.95	1,763.60	-	1,763.60	1,722.18	1,722.18

08/12/14 9:12 AM Page 23 of 103

Judicial Dept Agency Number: 19800

Agency Worksheet - Revenues & Expenditures 2015-17 Biennium Version: V - 01 - Agency Request Budget Cross Reference Number: 19800-010-00-00-00000

Judicial Compensation

DESCRIPTION	2011-13 Actuals	2013-15 Leg Adopted Budget	2013-15 Emergency Boards	2013-15 Leg Approved Budget	2015-17 Base Budget	2015-17 Current Service Level
REVENUE CATEGORIES	•					
GENERAL FUND APPROPRIATION						
0050 General Fund Appropriation						
8000 General Fund	64,740,982	68,869,970	297,163	69,167,133	73,463,511	70,885,909
REVENUES						
8000 General Fund	64,740,982	68,869,970	297,163	69,167,133	73,463,511	70,885,909
AVAILABLE REVENUES						
8000 General Fund	64,740,982	68,869,970	297,163	69,167,133	73,463,511	70,885,909
EXPENDITURES						
PERSONAL SERVICES						
SALARIES & WAGES						
3110 Class/Unclass Sal. and Per Diem						
8000 General Fund	43,454,447	44,714,565	-	44,714,565	48,686,680	48,686,680
OTHER PAYROLL EXPENSES						
3220 Public Employees' Retire Cont						
8000 General Fund	11,005,981	11,326,287	-	11,326,287	10,735,347	10,735,347
3230 Social Security Taxes						
8000 General Fund	3,161,499	3,396,252	-	3,396,252	3,697,518	3,697,518
3250 Worker's Comp. Assess. (WCD)						
8000 General Fund	10,932	11,422	-	11,422	13,386	13,386
08/12/14 9:12 AM	Page 24 of 103 BDV001A - Agency Worksheet - Revenues & Expendit					

Judicial Dept Agency Number: 19800

Agency Worksheet - Revenues & Expenditures 2015-17 Biennium Version: V - 01 - Agency Request Budget Cross Reference Number: 19800-010-00-00-00000

Judicial Compensation

DESCRIPTION	2011-13 Actuals	2013-15 Leg Adopted Budget	2013-15 Emergency Boards	2013-15 Leg Approved Budget	2015-17 Base Budget	2015-17 Current Service Level
3260 Mass Transit Tax	•					
8000 General Fund	183,551	188,788	-	188,788	188,788	186,978
3270 Flexible Benefits						
8000 General Fund	6,446,420	7,374,789	-	7,374,789	7,566,000	7,566,000
3280 Other OPE						
8000 General Fund	-	2,575,792	-	2,575,792	2,575,792	-
TOTAL OTHER PAYROLL EXPENSES						
8000 General Fund	20,808,383	24,873,330	-	24,873,330	24,776,831	22,199,229
TOTAL OTHER PAYROLL EXPENSES	\$20,808,383	\$24,873,330	-	\$24,873,330	\$24,776,831	\$22,199,229
P.S. BUDGET ADJUSTMENTS						
3465 Reconciliation Adjustment						
8000 General Fund	-	1,974,121	-	1,974,121	-	-
3470 Undistributed (P.S.)						
8000 General Fund	-	(297,163)	297,163	-	-	-
3991 PERS Policy Adjustment						
8000 General Fund	-	(2,394,883)	-	(2,394,883)	-	-
TOTAL P.S. BUDGET ADJUSTMENTS						
8000 General Fund	-	(717,925)	297,163	(420,762)	-	-
TOTAL P.S. BUDGET ADJUSTMENTS	-	(\$717,925)	\$297,163	(\$420,762)	-	-
TOTAL PERSONAL SERVICES						
08/12/14 9:12 AM		Page 25 of 103	l .	BDV001A - A	lgency Worksheet - Re	venues & Expenditures BDV001A

Judicial Dept Agency Number: 19800

Agency Worksheet - Revenues & Expenditures 2015-17 Biennium

Judicial Compensation

Version: V - 01 - Agency Request Budget Cross Reference Number: 19800-010-00-00-00000

DESCRIPTION	2011-13 Actuals	2013-15 Leg Adopted Budget	2013-15 Emergency Boards	2013-15 Leg Approved Budget	2015-17 Base Budget	2015-17 Current Service Level
8000 General Fund	64,262,830	68,869,970	297,163	69,167,133	73,463,511	70,885,909
TOTAL PERSONAL SERVICES	\$64,262,830	\$68,869,970	\$297,163	\$69,167,133	\$73,463,511	\$70,885,909
SERVICES & SUPPLIES						
4100 Instate Travel						
8000 General Fund	72,165	-	-	-	-	-
EXPENDITURES						
8000 General Fund	64,334,995	68,869,970	297,163	69,167,133	73,463,511	70,885,909
REVERSIONS						
9900 Reversions						
8000 General Fund	(405,987)	-	-	-	-	-
ENDING BALANCE						
8000 General Fund	-	-	-	-	-	-
TOTAL ENDING BALANCE	-	-	-	-	-	-
AUTHORIZED POSITIONS						
8150 Class/Unclass Positions	191	194	-	194	194	194
AUTHORIZED FTE POSITIONS						
8250 Class/Unclass FTE Positions	191.00	193.64	-	193.64	194.00	194.00

08/12/14 9:12 AM Page 26 of 103

Judicial Dept Agency Number: 19800

Agency Worksheet - Revenues & Expenditures

2015-17 Biennium OJD Debt Service

DESCRIPTION	2011-13 Actuals	2013-15 Leg Adopted Budget	2013-15 Emergency Boards	2013-15 Leg Approved Budget	2015-17 Base Budget	2015-17 Current Service Level
REVENUE CATEGORIES						
GENERAL FUND APPROPRIATION						
0050 General Fund Appropriation						
8030 General Fund Debt Svc	20,258,576	18,133,375	-	18,133,375	24,156,428	24,156,428
BOND SALES						
0555 General Fund Obligation Bonds						
3400 Other Funds Ltd	-	530,319	-	530,319	530,319	-
REVENUES						
8030 General Fund Debt Svc	20,258,576	18,133,375	-	18,133,375	24,156,428	24,156,428
3400 Other Funds Ltd	-	530,319	-	530,319	530,319	-
TOTAL REVENUES	\$20,258,576	\$18,663,694	-	\$18,663,694	\$24,686,747	\$24,156,428
AVAILABLE REVENUES						
8030 General Fund Debt Svc	20,258,576	18,133,375	-	18,133,375	24,156,428	24,156,428
3400 Other Funds Ltd	-	530,319	-	530,319	530,319	-
TOTAL AVAILABLE REVENUES	\$20,258,576	\$18,663,694	-	\$18,663,694	\$24,686,747	\$24,156,428
EXPENDITURES						
SERVICES & SUPPLIES						
4625 Other COP Costs						
3400 Other Funds Ltd	-	530,319	-	530,319	530,319	-
DEBT SERVICE						
08/12/14 9:12 AM		Page 27 of 103		BDV001A - A	Agency Worksheet - Re	venues & Expenditure BDV001/

Judicial Dept Agency Number: 19800

Agency Worksheet - Revenues & Expenditures

2015-17 Biennium OJD Debt Service

DESCRIPTION	2011-13 Actuals	2013-15 Leg Adopted Budget	2013-15 Emergency Boards	2013-15 Leg Approved Budget	2015-17 Base Budget	2015-17 Current Service Level
7050 Pmt To Ret Bond Escrow						
8030 General Fund Debt Svc	-	-	144,201	144,201	-	-
7100 Principal - Bonds						
8030 General Fund Debt Svc	5,205,000	9,125,000	(144,201)	8,980,799	20,005,000	20,005,000
7150 Interest - Bonds						
8030 General Fund Debt Svc	1,356,649	1,517,250	-	1,517,250	4,151,428	4,151,428
7200 Principal - COP						
8030 General Fund Debt Svc	12,090,000	7,065,000	-	7,065,000	-	-
7250 Interest - COP						
8030 General Fund Debt Svc	1,462,725	426,125	-	426,125	-	-
TOTAL DEBT SERVICE						
8030 General Fund Debt Svc	20,114,374	18,133,375	-	18,133,375	24,156,428	24,156,428
TOTAL DEBT SERVICE	\$20,114,374	\$18,133,375	-	\$18,133,375	\$24,156,428	\$24,156,428
EXPENDITURES						
8030 General Fund Debt Svc	20,114,374	18,133,375	-	18,133,375	24,156,428	24,156,428
3400 Other Funds Ltd	-	530,319	-	530,319	530,319	-
TOTAL EXPENDITURES	\$20,114,374	\$18,663,694	-	\$18,663,694	\$24,686,747	\$24,156,428
REVERSIONS						
9900 Reversions						
8030 General Fund Debt Svc	(144,202)	-	-	-	-	-
08/12/14 9:12 AM		Page 28 of 103		BDV001A - A	gency Worksheet - Re	venues & Expenditures BDV001A

Judicial Dept Agency Number: 19800

Agency Worksheet - Revenues & Expenditures 2015-17 Biennium

Version: V - 01 - Agency Request Budget Cross Reference Number: 19800-087-00-00-00000

OJD Debt Service

DESCRIPTION	2011-13 Actuals	2013-15 Leg Adopted Budget	2013-15 Emergency Boards	2013-15 Leg Approved Budget	2015-17 Base Budget	2015-17 Current Service Level
ENDING BALANCE						
8030 General Fund Debt Svc	-	-	-	-	-	-
3400 Other Funds Ltd	-	-	-	-	-	-
TOTAL ENDING BALANCE	-	-	-	-	-	-

08/12/14 9:12 AM Page 29 of 103

Judicial Dept Agency Number: 19800

Agency Worksheet - Revenues & Expenditures

2015-17 Biennium

Capital Construction

DESCRIPTION	2011-13 Actuals	2013-15 Leg Adopted Budget	2013-15 Emergency Boards	2013-15 Leg Approved Budget	2015-17 Base Budget	2015-17 Current Service Level
REVENUE CATEGORIES	•					
BOND SALES						
0555 General Fund Obligation Bonds						
3020 Other Funds Cap Construction	-	4,400,000	-	4,400,000	-	-
REVENUES						
3020 Other Funds Cap Construction	-	4,400,000	-	4,400,000	-	-
AVAILABLE REVENUES						
3020 Other Funds Cap Construction	-	4,400,000	-	4,400,000	-	-
EXPENDITURES						
CAPITAL OUTLAY						
5650 Land and Improvements						
3020 Other Funds Cap Construction	-	206,259	-	206,259	-	-
5800 Professional Services						
3020 Other Funds Cap Construction	-	4,193,741	-	4,193,741	-	-
TOTAL CAPITAL OUTLAY						
3020 Other Funds Cap Construction	-	4,400,000	-	4,400,000	-	-
TOTAL CAPITAL OUTLAY	-	\$4,400,000	-	\$4,400,000	-	-
EXPENDITURES						
3020 Other Funds Cap Construction	-	4,400,000	-	4,400,000	-	-
ENDING BALANCE						
08/12/14 9:12 AM		Page 30 of 103	ı	BDV001A - A	lgency Worksheet - Re	evenues & Expenditures BDV001A

Judicial Dept Agency Number: 19800

Agency Worksheet - Revenues & Expenditures 2015-17 Biennium Version: V - 01 - Agency Request Budget Cross Reference Number: 19800-089-00-00-00000

Capital Construction

DESCRIPTION	2011-13 Actuals	2013-15 Leg Adopted Budget	2013-15 Emergency Boards	2013-15 Leg Approved Budget	2015-17 Base Budget	2015-17 Current Service Level
3020 Other Funds Cap Construction	-	-	-	-	-	-
TOTAL ENDING BALANCE	-	-	-	-	-	-

08/12/14 9:12 AM Page 31 of 103

Judicial Dept Agency Number: 19800

Agency Worksheet - Revenues & Expenditures

2015-17 Biennium

Trial Courts

DESCRIPTION	2011-13 Actuals	2013-15 Leg Adopted Budget	2013-15 Emergency Boards	2013-15 Leg Approved Budget	2015-17 Base Budget	2015-17 Current Service Level
BEGINNING BALANCE						
0025 Beginning Balance						
3200 Other Funds Non-Ltd	93,666	-	-	-	-	-
3400 Other Funds Ltd	-	92,960	-	92,960	750,000	750,000
All Funds	93,666	92,960	-	92,960	750,000	750,000
0030 Beginning Balance Adjustment						
3200 Other Funds Non-Ltd	(93,666)	-	-	-	-	-
3400 Other Funds Ltd	72,457	2,159,204	-	2,159,204	-	-
All Funds	(21,209)	2,159,204	-	2,159,204	-	-
TOTAL BEGINNING BALANCE						
3200 Other Funds Non-Ltd	-	-	-	-	-	-
3400 Other Funds Ltd	72,457	2,252,164	-	2,252,164	750,000	750,000
TOTAL BEGINNING BALANCE	\$72,457	\$2,252,164	-	\$2,252,164	\$750,000	\$750,000
REVENUE CATEGORIES						
GENERAL FUND APPROPRIATION						
0050 General Fund Appropriation						
8000 General Fund	177,490,314	197,478,616	5,028,532	202,507,148	212,000,839	212,675,780
LICENSES AND FEES						
0227 State Court Fees						
3400 Other Funds Ltd	-	18,899,338	-	18,899,338	20,192,678	20,192,678
08/12/14 9:12 AM						

Judicial Dept Agency Number: 19800

Agency Worksheet - Revenues & Expenditures

2015-17 Biennium

Trial Courts

DESCRIPTION	2011-13 Actuals	2013-15 Leg Adopted Budget	2013-15 Emergency Boards	2013-15 Leg Approved Budget	2015-17 Base Budget	2015-17 Current Service Level	
8800 General Fund Revenue	-	131,963,098	-	131,963,098	123,942,908	123,942,908	
All Funds	-	150,862,436	-	150,862,436	144,135,586	144,135,586	
FEDERAL FUNDS AS OTHER FUNDS							
0355 Federal Revenues							
3400 Other Funds Ltd	1,248,923	-	-	-	-		
CHARGES FOR SERVICES							
0410 Charges for Services							
3400 Other Funds Ltd	-	317,022	-	317,022	-		
FINES, RENTS AND ROYALTIES							
0505 Fines and Forfeitures							
3400 Other Funds Ltd	-	122,982,566	-	122,982,566	117,710,157	117,710,15	
SALES INCOME							
0705 Sales Income							
3400 Other Funds Ltd	14,377	-	-	-	-		
DONATIONS AND CONTRIBUTIONS							
0905 Donations							
3400 Other Funds Ltd	1,298,979	-	-	-	-		
0910 Grants (Non-Fed)							
3400 Other Funds Ltd	-	1,247,546	2,565,968	3,813,514	634,522	634,522	
TOTAL DONATIONS AND CONTRIBUTIONS							
2/14 AM		Page 33 of 103		BDV001A - Agency Worksheet - Revenues & Expenditur BDV00			

Judicial Dept Agency Number: 19800

Agency Worksheet - Revenues & Expenditures 2015-17 Biennium Version: V - 01 - Agency Request Budget Cross Reference Number: 19800-100-00-00-00000

Trial Courts

DESCRIPTION	2011-13 Actuals	2013-15 Leg Adopted Budget	2013-15 Emergency Boards	2013-15 Leg Approved Budget	2015-17 Base Budget	2015-17 Current Service Level
3400 Other Funds Ltd	1,298,979	1,247,546	2,565,968	3,813,514	634,522	634,522
TOTAL DONATIONS AND CONTRIBUTIONS	\$1,298,979	\$1,247,546	\$2,565,968	\$3,813,514	\$634,522	\$634,522
OTHER						
0975 Other Revenues						
3400 Other Funds Ltd	32	-	-	-	-	
TRANSFERS IN						
1010 Transfer In - Intrafund						
3010 Other Funds Cap Improvement	137,364	-	-	-	-	
3400 Other Funds Ltd	313,701	-	-	-	-	
All Funds	451,065	-	-	-	-	
1213 Tsfr From Criminal Justice Comm						
3400 Other Funds Ltd	62,752	-	-	-	-	
1404 Tsfr From Public Def Svcs Comm						
3400 Other Funds Ltd	2,490,300	2,722,500	-	2,722,500	3,067,491	3,067,491
TOTAL TRANSFERS IN						
3010 Other Funds Cap Improvement	137,364	-	-	-	-	
3400 Other Funds Ltd	2,866,753	2,722,500	-	2,722,500	3,067,491	3,067,491
TOTAL TRANSFERS IN	\$3,004,117	\$2,722,500	-	\$2,722,500	\$3,067,491	\$3,067,491
EVENUES						
8000 General Fund	177,490,314	197,478,616	5,028,532	202,507,148	212,000,839	212,675,780
V12/14 12 AM		Page 34 of 103		BDV001A - A	gency Worksheet - Re	venues & Expenditur

Judicial Dept Agency Number: 19800

Agency Worksheet - Revenues & Expenditures 2015-17 Biennium

Trial Courts

	DESCRIPTION	2011-13 Actuals	2013-15 Leg Adopted Budget	2013-15 Emergency Boards	2013-15 Leg Approved Budget	2015-17 Base Budget	2015-17 Current Service Level
	3010 Other Funds Cap Improvement	137,384	-	-	-	-	-
	3400 Other Funds Ltd	5,429,064	146,168,972	2,565,968	148,734,940	141,604,848	141,604,848
	8800 General Fund Revenue	-	131,963,098	-	131,963,098	123,942,908	123,942,908
TOTAL REV	'ENUES	\$183,056,742	\$475,610,686	\$7,594,500	\$483,205,186	\$477,548,595	\$478,223,536
TRANSFER	s out						
2010	Transfer Out - Intrafund						
	3400 Other Funds Ltd	-	(13,332,266)	-	(13,332,266)	(15,985,520)	(15,985,520)
2060	Transfer to General Fund						
	8800 General Fund Revenue	-	(131,963,098)	-	(131,963,098)	(123,942,908)	(123,942,908)
2070	Transfer to Cities						
	3400 Other Funds Ltd	-	(24,232,678)	-	(24,232,678)	(24,399,425)	(24,399,425)
2080	Transfer to Counties						
	3400 Other Funds Ltd	-	(7,618,649)	-	(7,618,649)	(7,611,275)	(7,611,275)
2150	Tsfr To Revenue, Dept of						
	3400 Other Funds Ltd	-	(91,422,437)	-	(91,422,437)	(85,699,457)	(85,699,457)
2404	Tsfr To Public Def Svcs Comm						
	3400 Other Funds Ltd	-	(4,433,018)	-	(4,433,018)	(3,705,255)	(3,705,255)
TOTA	L TRANSFERS OUT						
	3400 Other Funds Ltd	-	(141,039,048)	-	(141,039,048)	(137,400,932)	(137,400,932)
	8800 General Fund Revenue	-	(131,963,098)	-	(131,963,098)	(123,942,908)	(123,942,908)
08/12/14 9:12 AM							

Judicial Dept Agency Number: 19800

Agency Worksheet - Revenues & Expenditures

2015-17 Biennium

Trial Courts

DESCRIPTION	2011-13 Actuals	2013-15 Leg Adopted Budget	2013-15 Emergency Boards	2013-15 Leg Approved Budget	2015-17 Base Budget	2015-17 Current Service Level
TOTAL TRANSFERS OUT	-	(\$273,002,146)	-	(\$273,002,146)	(\$261,343,840)	(\$261,343,840)
AVAILABLE REVENUES						
8000 General Fund	177,490,314	197,478,616	5,028,532	202,507,148	212,000,839	212,675,780
3010 Other Funds Cap Improvement	137,364	-	-	-	-	-
3400 Other Funds Ltd	5,501,521	7,382,088	2,565,968	9,948,056	4,953,916	4,953,916
TOTAL AVAILABLE REVENUES	\$183,129,199	\$204,860,704	\$7,594,500	\$212,455,204	\$216,954,755	\$217,629,696
EXPENDITURES						
PERSONAL SERVICES						
SALARIES & WAGES						
3110 Class/Unclass Sal. and Per Diem						
8000 General Fund	98,711,528	116,465,705	(386,835)	116,078,870	121,687,280	121,687,280
3400 Other Funds Ltd	3,287,301	2,723,865	1,567,568	4,291,433	2,264,000	2,264,000
All Funds	101,998,829	119,189,570	1,180,733	120,370,303	123,951,280	123,951,280
3160 Temporary Appointments						
8000 General Fund	1,773,960	12,566	-	12,566	12,566	12,943
3400 Other Funds Ltd	64,536	218,318	-	218,318	218,318	224,867
All Funds	1,838,496	230,884	-	230,884	230,884	237,810
3170 Overtime Payments						
8000 General Fund	202,278	-	-	-	-	-
3400 Other Funds Ltd	2,443	-	-	-	-	-
08/12/14 9:12 AM		Page 36 of 103		BDV001A - A	lgency Worksheet - Re	venues & Expenditure BDV001.

Judicial Dept Agency Number: 19800

Agency Worksheet - Revenues & Expenditures 2015-17 Biennium

Trial Courts

DESCRIPTION	2011-13 Actuals	2013-15 Leg Adopted Budget	2013-15 Emergency Boards	2013-15 Leg Approved Budget	2015-17 Base Budget	2015-17 Current Service Level		
All Funds	204,721	-	-	-	-	-		
3180 Shift Differential								
8000 General Fund	7,547	-	-	-	-	-		
3400 Other Funds Ltd	2,502	-	-	-	-	-		
All Funds	10,049	-	-	-	-	-		
3190 All Other Differential								
8000 General Fund	855,687	809,020	-	809,020	809,020	833,291		
3400 Other Funds Ltd	23,536	84,632	-	84,632	84,632	87,171		
All Funds	879,223	893,652	-	893,652	893,652	920,462		
TOTAL SALARIES & WAGES								
8000 General Fund	101,551,000	117,287,291	(386,835)	116,900,456	122,508,886	122,533,514		
3400 Other Funds Ltd	3,380,318	3,026,815	1,567,568	4,594,383	2,566,950	2,576,038		
TOTAL SALARIES & WAGES	\$104,931,318	\$120,314,106	\$1,180,733	\$121,494,839	\$125,075,816	\$125,109,552		
OTHER PAYROLL EXPENSES								
3210 Empl. Rel. Bd. Assessments								
8000 General Fund	47,359	49,798	-	49,798	54,527	54,527		
3400 Other Funds Ltd	1,471	1,322	-	1,322	1,133	1,133		
All Funds	48,830	51,120	-	51,120	55,680	55,660		
3220 Public Employees' Retire Cont								
8000 General Fund	14,579,329	17,204,335	-	17,204,335	19,342,138	19,345,970		
08/12/14 9:12 AM								

Judicial Dept Agency Number: 19800

Agency Worksheet - Revenues & Expenditures 2015-17 Biennium Trial Courts Version: V - 01 - Agency Request Budget Cross Reference Number: 19800-100-00-00-00000

BDV001A - Agency Worksheet - Revenues & Expenditures

BDV001A

	DESCRIPTION	2011-13 Actuals	2013-15 Leg Adopted Budget	2013-15 Emergency Boards	2013-15 Leg Approved Budget	2015-17 Base Budget	2015-17 Current Service Level
340	00 Other Funds Ltd	439,370	412,011	228,744	640,755	370,851	371,252
All F	Funds	15,018,699	17,616,346	228,744	17,845,090	19,712,989	19,717,222
3221 Pe	nsion Obligation Bond						
800	00 General Fund	6,073,919	7,241,023	-	7,241,023	7,241,023	7,582,746
340	00 Other Funds Ltd	186,025	151,111	96,880	247,991	247,991	145,514
All F	Funds	6,259,944	7,392,134	96,880	7,489,014	7,489,014	7,728,260
3230 So	cial Security Taxes						
800	00 General Fund	7,679,037	8,965,652	-	8,965,652	9,358,281	9,360,167
340	00 Other Funds Ltd	233,244	231,559	121,100	352,659	196,379	197,074
All F	Funds	7,912,281	9,197,211	121,100	9,318,311	9,554,660	9,557,241
3250 Wo	orker's Comp. Assess. (WCD)						
800	00 General Fund	56,913	73,450	-	73,450	85,505	85,505
340	00 Other Funds Ltd	1,741	1,950	-	1,950	1,778	1,778
All F	Funds	58,654	75,400	-	75,400	87,283	87,283
3260 Ma	ss Transit Tax						
800	00 General Fund	411,146	483,566	-	483,566	483,566	496,488
340	00 Other Funds Ltd	7,330	12,888	-	12,888	12,888	12,172
All F	Funds	418,476	496,454	-	496,454	496,454	508,660
3270 Fle	exible Benefits						
800	00 General Fund	35,487,028	41,051,039	-	41,051,039	43,320,426	43,320,426

2015-17 Chief Justice's Recommended Budget

08/12/14

9:12 AM

Page 38 of 103

Judicial Dept Agency Number: 19800

Agency Worksheet - Revenues & Expenditures 2015-17 Biennium

Version: V - 01 - Agency Request Budget

Cross Reference Number: 19800-100-00-00-00000

Trial Courts

DESCRIPTION	2011-13 Actuals	2013-15 Leg Adopted Budget	2013-15 Emergency Boards	2013-15 Leg Approved Budget	2015-17 Base Budget	2015-17 Current Service Level
3400 Other Funds Ltd	1,013,097	1,055,497	551,676	1,607,173	897,054	897,054
All Funds	36,480,125	42,106,536	551,676	42,658,212	44,217,480	44,217,480
3280 Other OPE						
8000 General Fund	-	100,000	-	100,000	100,000	103,000
TOTAL OTHER PAYROLL EXPENSES						
8000 General Fund	64,314,731	75,168,863	-	75,168,863	79,985,466	80,348,829
3400 Other Funds Ltd	1,882,278	1,866,338	998,400	2,864,738	1,728,074	1,625,977
TOTAL OTHER PAYROLL EXPENSES	\$66,197,009	\$77,035,201	\$998,400	\$78,033,601	\$81,713,540	\$81,974,806
P.S. BUDGET ADJUSTMENTS						
3465 Reconciliation Adjustment						
8000 General Fund	-	5,349,538	-	5,349,538	-	-
3400 Other Funds Ltd	-	6,808	-	6,808	-	-
All Funds	-	5,356,346	-	5,356,346	-	-
3470 Undistributed (P.S.)						
8000 General Fund	-	(3,867,508)	3,867,508	-	-	-
3991 PERS Policy Adjustment						
8000 General Fund	-	(4,418,216)	-	(4,418,216)	-	-
3400 Other Funds Ltd	-	(98,709)	-	(98,709)	-	-
All Funds	-	(4,516,925)	-	(4,516,925)	-	-
TOTAL P.S. BUDGET ADJUSTMENTS						
12/14 Page 39 of 103 BDV001A - Agency Worksheet - Revenues & Expenditu 2 AM BDV0						

Judicial Dept Agency Number: 19800

Agency Worksheet - Revenues & Expenditures 2015-17 Biennium

Trial Courts

DESCRIPTION	2011-13 Actuals	2013-15 Leg Adopted Budget	2013-15 Emergency Boards	2013-15 Leg Approved Budget	2015-17 Base Budget	2015-17 Current Service Level
8000 General Fund	-	(2,936,186)	3,867,508	931,322	-	-
3400 Other Funds Ltd	-	(91,901)	-	(91,901)	-	-
TOTAL P.S. BUDGET ADJUSTMENTS	-	(\$3,028,087)	\$3,867,508	\$839,421	-	-
TOTAL PERSONAL SERVICES						
8000 General Fund	165,865,731	189,519,968	3,480,673	193,000,641	202,494,332	202,882,343
3400 Other Funds Ltd	5,262,596	4,801,252	2,565,968	7,367,220	4,295,024	4,202,015
TOTAL PERSONAL SERVICES	\$171,128,327	\$194,321,220	\$6,046,641	\$200,367,861	\$206,789,356	\$207,084,358
SERVICES & SUPPLIES						
4100 Instate Travel						
8000 General Fund	449,853	434,797	-	434,797	434,797	447,841
3400 Other Funds Ltd	6,510	-	-	-	-	-
All Funds	456,363	434,797	-	434,797	434,797	447,841
4125 Out of State Travel						
8000 General Fund	5,989	10,408	-	10,408	10,408	10,720
4150 Employee Training						
8000 General Fund	365,931	363,868	-	363,868	363,868	374,784
3400 Other Funds Ltd	7,652	-	-	-	-	-
All Funds	373,583	363,868	-	363,868	363,868	374,784
4175 Office Expenses						
8000 General Fund	4,415,329	3,091,807	761,585	3,853,392	3,853,392	3,968,994
08/12/14 9:12 AM		Page 40 of 103		BDV001A - A	Agency Worksheet - Re	venues & Expenditures BDV001A

Judicial Dept Agency Number: 19800

Agency Worksheet - Revenues & Expenditures 2015-17 Biennium Version: V - 01 - Agency Request Budget Cross Reference Number: 19800-100-00-00-00000

Trial Courts

DESCRIPTION	2011-13 Actuals	2013-15 Leg Adopted Budget	2013-15 Emergency Boards	2013-15 Leg Approved Budget	2015-17 Base Budget	2015-17 Current Service Level
3010 Other Funds Cap Improvement	58	-	-	-	-	-
3400 Other Funds Ltd	152,038	479,910	-	479,910	479,910	494,307
All Funds	4,567,423	3,571,717	761,585	4,333,302	4,333,302	4,463,301
4200 Telecommunications						
8000 General Fund	1,509,795	1,734,616	-	1,734,616	1,734,616	1,786,654
3400 Other Funds Ltd	1,151	-	-	-	-	-
All Funds	1,510,946	1,734,616	-	1,734,616	1,734,616	1,786,654
4250 Data Processing						
8000 General Fund	239,300	158,849	-	158,849	158,849	163,614
3400 Other Funds Ltd	11,373	90	-	90	90	93
All Funds	250,673	158,939	-	158,939	158,939	163,707
4275 Publicity and Publications						
8000 General Fund	11,793	-	-	-	-	-
4300 Professional Services						
8000 General Fund	361,017	610,318	-	610,318	610,318	630,459
3010 Other Funds Cap Improvement	89,012	-	-	-	-	-
3400 Other Funds Ltd	31,828	-	-	-	-	-
All Funds	481,857	610,318	-	610,318	610,318	630,459
4315 IT Professional Services						
8000 General Fund	35,858		-		-	-

08/12/14 9:12 AM Page 41 of 103

Judicial Dept Agency Number: 19800

Agency Worksheet - Revenues & Expenditures 2015-17 Biennium Trial Courts Version: V - 01 - Agency Request Budget Cross Reference Number: 19800-100-00-00-00000

BDV001A

	DESCRIPTION	2011-13 Actuals	2013-15 Leg Adopted Budget	2013-15 Emergency Boards	2013-15 Leg Approved Budget	2015-17 Base Budget	2015-17 Current Service Level
4375	Employee Recruitment and Develop						
	8000 General Fund	9,834	109,485	-	109,485	109,485	112,77
4400	Dues and Subscriptions						
	8000 General Fund	109,926	499,133	-	499,133	499,133	514,10
4425	Facilities Rental and Taxes						
	8000 General Fund	2,732	3,200	-	3,200	3,200	3,20
4450	Fuels and Utilities						
	8000 General Fund	11,521	12,874	-	12,874	12,874	13,26
4475	Facilities Maintenance						
	8000 General Fund	50,045	36,505	-	36,505	36,505	37,60
	3010 Other Funds Cap Improvement	23,700	-	-	-	-	
	All Funds	73,745	36,505	-	36,505	36,505	37,60
4575	Agency Program Related S and S						
	8000 General Fund	28,889	62,106	-	62,106	62,106	63,96
4600	Intra-agency Charges						
	8000 General Fund	250	-	-	-	-	
	3010 Other Funds Cap Improvement	750	-	-	-	-	
	All Funds	1,000	-	-	-	-	
4650	Other Services and Supplies						
	8000 General Fund	191,227	153,494	-	153,494	153,494	158,00
114			Page 42 of 103 BDV001A - Agency Worksheet - Revenues & Expendit				

2015-17 Chief Justice's Recommended Budget

9:12 AM

Judicial Dept Agency Number: 19800

Agency Worksheet - Revenues & Expenditures 2015-17 Biennium Trial Courts Version: V - 01 - Agency Request Budget Cross Reference Number: 19800-100-00-00-00000

	DESCRIPTION	2011-13 Actuals	2013-15 Leg Adopted Budget	2013-15 Emergency Boards	2013-15 Leg Approved Budget	2015-17 Base Budget	2015-17 Current Service Level
	3010 Other Funds Cap Improvement	23,844	-	-	-	-	-
	3400 Other Funds Ltd	12	-	-	-	-	-
	All Funds	215,083	153,494	-	153,494	153,494	158,099
4675	Undistributed (S.S.)						
	8000 General Fund	-	(170,358)	170,358	-	-	-
4700	Expendable Prop 250 - 5000						
	8000 General Fund	1,190,078	547,611	615,916	1,163,527	1,163,527	1,198,433
	3400 Other Funds Ltd	344	-	-	-	-	-
	All Funds	1,190,422	547,611	615,916	1,163,527	1,163,527	1,198,433
4715	IT Expendable Property						
	8000 General Fund	1,459,156	212,552	-	212,552	212,552	218,929
	3400 Other Funds Ltd	10,525	-	-	-	-	-
	All Funds	1,469,681	212,552	-	212,552	212,552	218,929
TOTA	L SERVICES & SUPPLIES						
	8000 General Fund	10,448,523	7,871,265	1,547,859	9,419,124	9,419,124	9,703,433
	3010 Other Funds Cap Improvement	137,364	-	-	-	-	-
	3400 Other Funds Ltd	221,431	480,000	-	480,000	480,000	494,400
TOTA	L SERVICES & SUPPLIES	\$10,807,318	\$8,351,265	\$1,547,859	\$9,899,124	\$9,899,124	\$10,197,833

CAPITAL OUTLAY

5100 Office Furniture and Fixtures

08/12/14 9:12 AM Page 43 of 103

Judicial Dept Agency Number: 19800

Agency Worksheet - Revenues & Expenditures

2015-17 Biennium

Trial Courts

DESCRIPTION	2011-13 Actuals	2013-15 Leg Adopted Budget	2013-15 Emergency Boards	2013-15 Leg Approved Budget	2015-17 Base Budget	2015-17 Current Service Level
8000 General Fund	66,274	87,383	-	87,383	87,383	90,004
3400 Other Funds Ltd	-	9,066	-	9,066	9,066	9,338
All Funds	66,274	96,449	-	96,449	96,449	99,342
5150 Telecommunications Equipment						
8000 General Fund	40,053	-	-	-	-	-
5600 Data Processing Hardware						
8000 General Fund	45,902	-	-	-	-	-
TOTAL CAPITAL OUTLAY						
8000 General Fund	152,229	87,383	-	87,383	87,383	90,004
3400 Other Funds Ltd	-	9,066	-	9,066	9,066	9,338
TOTAL CAPITAL OUTLAY	\$152,229	\$96,449	-	\$96,449	\$96,449	\$99,342
EXPENDITURES						
8000 General Fund	176,466,483	197,478,616	5,028,532	202,507,148	212,000,839	212,675,780
3010 Other Funds Cap Improvement	137,364	-	-	-	-	-
3400 Other Funds Ltd	5,484,027	5,290,318	2,565,968	7,856,286	4,784,090	4,705,753
TOTAL EXPENDITURES	\$182,087,874	\$202,768,934	\$7,594,500	\$210,363,434	\$216,784,929	\$217,381,533
REVERSIONS						
9900 Reversions						
8000 General Fund	(1,023,831)	-	-	-	-	-
ENDING BALANCE						
08/12/14 9:12 AM		Page 44 of 103		BDV001A - A	Agency Worksheet - Re	venues & Expenditures BDV001A

Judicial Dept Agency Number: 19800

Agency Worksheet - Revenues & Expenditures 2015-17 Biennium

Trial Courts

Version: V - 01 - Agency Request Budget Cross Reference Number: 19800-100-00-00-00000

DESCRIPTION	2011-13 Actuals	2013-15 Leg Adopted Budget	2013-15 Emergency Boards	2013-15 Leg Approved Budget	2015-17 Base Budget	2015-17 Current Service Level
8000 General Fund	-	-	-	-	-	-
3010 Other Funds Cap Improvement	-	-	-	-	-	-
3400 Other Funds Ltd	17,494	2,091,770	-	2,091,770	169,826	248,163
TOTAL ENDING BALANCE	\$17,494	\$2,091,770	-	\$2,091,770	\$169,826	\$248,163
AUTHORIZED POSITIONS						
8150 Class/Unclass Positions	1,357	1,360	-	1,360	1,347	1,347
AUTHORIZED FTE POSITIONS						
8250 Class/Unclass FTE Positions	1,242.09	1,244.68	-	1,244.68	1,238.90	1,238.90
8280 FTE Reconciliation	-	0.39	-	0.39	-	-
TOTAL AUTHORIZED FTE	1,242.09	1,245.07	-	1,245.07	1,238.90	1,238.90

08/12/14 9:12 AM Page 45 of 103

Judicial Dept Agency Number: 19800

Agency Worksheet - Revenues & Expenditures

2015-17 Biennium

Appellate/Tax Courts

DESCRIPTION	2011-13 Actuals	2013-15 Leg Adopted Budget	2013-15 Emergency Boards	2013-15 Leg Approved Budget	2015-17 Base Budget	2015-17 Current Service Level
BEGINNING BALANCE						
0025 Beginning Balance						
3400 Other Funds Ltd	-	1,035,140	-	1,035,140	1,534,989	1,534,989
0030 Beginning Balance Adjustment						
3400 Other Funds Ltd	1,090,209	(138,300)	-	(138,300)	-	-
TOTAL BEGINNING BALANCE						
3400 Other Funds Ltd	1,090,209	896,840	-	896,840	1,534,989	1,534,989
TOTAL BEGINNING BALANCE	\$1,090,209	\$896,840	-	\$896,840	\$1,534,989	\$1,534,989
REVENUE CATEGORIES						
GENERAL FUND APPROPRIATION						
0050 General Fund Appropriation						
8000 General Fund	16,727,885	20,485,079	419,443	20,904,522	22,306,813	22,471,944
LICENSES AND FEES						
0205 Business Lic and Fees						
3400 Other Funds Ltd	1,215	-	-	-	-	-
SALES INCOME						
0705 Sales Income						
3400 Other Funds Ltd	1,053,981	650,000	-	650,000	715,000	715,000
TRANSFERS IN						
1010 Transfer In - Intrafund						
08/12/14 9:12 AM		Page 46 of 103	ı	BDV001A - A	Agency Worksheet - Re	venues & Expenditures BDV001A

Judicial Dept Agency Number: 19800

Agency Worksheet - Revenues & Expenditures 2015-17 Biennium

Appellate/Tax Courts

Version: V - 01 - Agency Request Budget Cross Reference Number: 19800-101-00-00-00000

DESCRIPTION	2011-13 Actuals	2013-15 Leg Adopted Budget	2013-15 Emergency Boards	2013-15 Leg Approved Budget	2015-17 Base Budget	2015-17 Current Service Level
3400 Other Funds Ltd	26	-	-	-	-	-
1107 Tsfr From Administrative Svcs						
3400 Other Funds Ltd	2,324,212	2,392,804	-	2,392,804	2,368,040	2,368,040
TOTAL TRANSFERS IN						
3400 Other Funds Ltd	2,324,238	2,392,804	-	2,392,804	2,368,040	2,368,040
TOTAL TRANSFERS IN	\$2,324,238	\$2,392,804	-	\$2,392,804	\$2,368,040	\$2,368,040
REVENUES						
8000 General Fund	16,727,885	20,485,079	419,443	20,904,522	22,306,813	22,471,944
3400 Other Funds Ltd	3,379,434	3,042,804	-	3,042,804	3,083,040	3,083,040
TOTAL REVENUES	\$20,107,319	\$23,527,883	\$419,443	\$23,947,326	\$25,389,853	\$25,554,984
TRANSFERS OUT						
2010 Transfer Out - Intrafund						
3400 Other Funds Ltd	(161,684)	-	-	-	-	-
AVAILABLE REVENUES						
8000 General Fund	16,727,885	20,485,079	419,443	20,904,522	22,306,813	22,471,944
3400 Other Funds Ltd	4,307,959	3,939,644	-	3,939,644	4,618,029	4,618,029
TOTAL AVAILABLE REVENUES	\$21,035,844	\$24,424,723	\$419,443	\$24,844,166	\$26,924,842	\$27,089,973

EXPENDITURES

PERSONAL SERVICES

SALARIES & WAGES

08/12/14 9:12 AM Page 47 of 103

Judicial Dept Agency Number: 19800

Agency Worksheet - Revenues & Expenditures 2015-17 Biennium Appellate/Tax Courts

DESCRIPTION	2011-13 Actuals	2013-15 Leg Adopted Budget	2013-15 Emergency Boards	2013-15 Leg Approved Budget	2015-17 Base Budget	2015-17 Current Service Level
3110 Class/Unclass Sal. and Per Diem	'					
8000 General Fund	9,862,906	12,117,894	-	12,117,894	12,816,725	12,816,725
3400 Other Funds Ltd	804,042	799,953	-	799,953	759,888	759,888
All Funds	10,666,948	12,917,847	-	12,917,847	13,576,613	13,576,613
3160 Temporary Appointments						
8000 General Fund	112,788	487,154	-	487,154	487,154	501,769
3400 Other Funds Ltd	20,320	-	-	-	-	-
All Funds	133,108	487,154	-	487,154	487,154	501,769
3170 Overtime Payments						
8000 General Fund	13,279	-	-	-	-	-
3400 Other Funds Ltd	90	-	-	-	-	-
All Funds	13,369	-	-	-	-	-
3180 Shift Differential						
8000 General Fund	1,163	-	-	-	-	-
3190 All Other Differential						
8000 General Fund	121,799	136,648	-	136,648	136,648	140,748
3400 Other Funds Ltd	4,498	-	-	-	-	-
All Funds	126,297	136,648	-	136,648	136,648	140,748
TOTAL SALARIES & WAGES						
8000 General Fund	10,111,935	12,741,696	-	12,741,696	13,440,527	13,459,242
114 MM		Page 48 of 103	1	BDV001A - A	Agency Worksheet - Re	venues & Expenditure BDV001/

Judicial Dept Agency Number: 19800

Agency Worksheet - Revenues & Expenditures 2015-17 Biennium

Version: V - 01 - Agency Request Budget Cross Reference Number: 19800-101-00-00-00000

Appellate/Tax Courts

DESCRIPTION	2011-13 Actuals	2013-15 Leg Adopted Budget	2013-15 Emergency Boards	2013-15 Leg Approved Budget	2015-17 Base Budget	2015-17 Current Service Level
3400 Other Funds Ltd	828,950	799,953	-	799,953	759,888	759,888
TOTAL SALARIES & WAGES	\$10,940,885	\$13,541,649	-	\$13,541,649	\$14,200,415	\$14,219,130
OTHER PAYROLL EXPENSES						
3210 Empl. Rel. Bd. Assessments						
8000 General Fund	3,610	4,032	-	4,032	4,268	4,268
3400 Other Funds Ltd	296	270	-	270	264	26-
All Funds	3,906	4,302	-	4,302	4,532	4,53
3220 Public Employees' Retire Cont						
8000 General Fund	1,368,162	1,797,754	-	1,797,754	2,045,329	2,045,97
3400 Other Funds Ltd	115,788	117,354	-	117,354	119,986	119,986
All Funds	1,483,950	1,915,108	-	1,915,108	2,165,315	2,165,963
3221 Pension Obligation Bond						
8000 General Fund	572,568	707,250	-	707,250	707,250	801,93
3400 Other Funds Ltd	48,309	39,871	-	39,871	39,871	47,02
All Funds	620,875	747,121	-	747,121	747,121	848,96
3230 Social Security Taxes						
8000 General Fund	760,713	972,207	-	972,207	1,026,270	1,027,70
3400 Other Funds Ltd	61,635	61,196	-	61,196	58,132	58,13
All Funds	822,348	1,033,403	-	1,033,403	1,084,402	1,085,83
3250 Worker's Comp. Assess. (WCD)						
/14 AM		Page 49 of 103		BDV001A - A	gency Worksheet - Re	venues & Expenditur BDV00

Judicial Dept Agency Number: 19800

Agency Worksheet - Revenues & Expenditures 2015-17 Biennium

Cross Reference Number: 19800-101-00-00-00000

Version: V - 01 - Agency Request Budget

Appellate/Tax Courts

DESCRIPTION	2011-13 Actuals	2013-15 Leg Adopted Budget	2013-15 Emergency Boards	2013-15 Leg Approved Budget	2015-17 Base Budget	2015-17 Current Service Level
8000 General Fund	4,309	5,947	-	5,947	6,693	6,693
3400 Other Funds Ltd	360	398	-	398	414	414
All Funds	4,669	6,345	-	6,345	7,107	7,107
3260 Mass Transit Tax						
8000 General Fund	60,868	79,036	-	79,036	79,036	80,642
3400 Other Funds Ltd	4,900	3,878	-	3,878	3,878	4,559
All Funds	65,768	82,914	-	82,914	82,914	85,201
3270 Flexible Benefits						
8000 General Fund	2,513,322	3,301,551	-	3,301,551	3,413,880	3,413,880
3400 Other Funds Ltd	218,467	227,376	-	227,376	215,760	215,760
All Funds	2,731,789	3,528,927	-	3,528,927	3,629,640	3,629,640
3280 Other OPE						
8000 General Fund	-	54,925	-	54,925	54,925	56,573
TOTAL OTHER PAYROLL EXPENSES						
8000 General Fund	5,283,550	6,922,702	-	6,922,702	7,337,651	7,437,667
3400 Other Funds Ltd	449,755	450,343	-	450,343	438,305	446,144
TOTAL OTHER PAYROLL EXPENSES	\$5,733,305	\$7,373,045	-	\$7,373,045	\$7,775,956	\$7,883,811
P.S. BUDGET ADJUSTMENTS						
3465 Reconciliation Adjustment						
8000 General Fund	-	144,333	-	144,333	-	-
12/14 2 AM		Page 50 of 103		BDV001A - A	gency Worksheet - Re	venues & Expenditure BDV001

Judicial Dept Agency Number: 19800

Agency Worksheet - Revenues & Expenditures 2015-17 Biennium

Version: V - 01 - Agency Request Budget Cross Reference Number: 19800-101-00-00-00000

Appellate/Tax Courts

DESCRIPTION	2011-13 Actuals	2013-15 Leg Adopted Budget	2013-15 Emergency Boards	2013-15 Leg Approved Budget	2015-17 Base Budget	2015-17 Current Service Level
3400 Other Funds Ltd	-	401,122	-	401,122	-	-
All Funds	-	545,455	-	545,455	-	-
3470 Undistributed (P.S.)						
8000 General Fund	-	(387,518)	387,518	-	-	-
3991 PERS Policy Adjustment						
8000 General Fund	-	(432,844)	-	(432,844)	-	-
3400 Other Funds Ltd	-	(37,273)	-	(37,273)	-	-
All Funds	-	(470,117)	-	(470,117)	-	-
TOTAL P.S. BUDGET ADJUSTMENTS						
8000 General Fund	-	(676,029)	387,518	(288,511)	-	-
3400 Other Funds Ltd	-	363,849	-	363,849	-	-
TOTAL P.S. BUDGET ADJUSTMENTS	-	(\$312,180)	\$387,518	\$75,338	-	-
TOTAL PERSONAL SERVICES						
8000 General Fund	15,395,485	18,988,369	387,518	19,375,887	20,778,178	20,896,909
3400 Other Funds Ltd	1,278,705	1,614,145	-	1,614,145	1,198,193	1,206,032
TOTAL PERSONAL SERVICES	\$16,674,190	\$20,602,514	\$387,518	\$20,990,032	\$21,976,371	\$22,102,941
SERVICES & SUPPLIES						
4100 Instate Travel						
8000 General Fund	15,443	33,874	-	33,874	33,874	34,890
3400 Other Funds Ltd	50	29,223	-	29,223	29,223	30,100
08/12/14 9:12 AM		Page 51 of 103	i e	BDV001A - A	Agency Worksheet - Re	evenues & Expenditures BDV001A

Judicial Dept Agency Number: 19800

Agency Worksheet - Revenues & Expenditures 2015-17 Biennium Appellate/Tax Courts Version: V - 01 - Agency Request Budget Cross Reference Number: 19800-101-00-00-00000

BDV001A

DESCRIPTION	2011-13 Actuals	2013-15 Leg Adopted Budget	2013-15 Emergency Boards	2013-15 Leg Approved Budget	2015-17 Base Budget	2015-17 Current Service Level
All Funds	15,493	63,097	-	63,097	63,097	64,990
4125 Out of State Travel						
8000 General Fund	4,807	4,078	-	4,078	4,078	4,201
3400 Other Funds Ltd	-	303	-	303	303	312
All Funds	4,807	4,381	-	4,381	4,381	4,513
4150 Employee Training						
8000 General Fund	79,054	91,081	-	91,081	91,081	93,814
3400 Other Funds Ltd	24,951	76,620	-	76,620	76,620	78,919
All Funds	104,005	167,701	-	167,701	167,701	172,733
4175 Office Expenses						
8000 General Fund	105,960	836,226	22	836,248	836,248	861,335
3400 Other Funds Ltd	640,340	340,315	-	340,315	340,315	350,524
All Funds	746,300	1,176,541	22	1,176,563	1,176,563	1,211,859
4200 Telecommunications						
8000 General Fund	142,050	139,181	-	139,181	139,181	143,356
3400 Other Funds Ltd	4,636	33,458	-	33,458	33,458	34,462
All Funds	146,686	172,639	-	172,639	172,639	177,818
4250 Data Processing						
8000 General Fund	335	482	-	482	482	496
3400 Other Funds Ltd	-	2,013	-	2,013	2,013	2,073
8/12/14		Page 52 of 103		BDV001A - A	gency Worksheet - Re	venues & Expenditures

2015-17 Chief Justice's Recommended Budget

9:12 AM

Judicial Dept Agency Number: 19800

Agency Worksheet - Revenues & Expenditures 2015-17 Biennium Version: V - 01 - Agency Request Budget Cross Reference Number: 19800-101-00-00-00000

Appellate/Tax Courts

DESCRIPTION	2011-13 Actuals	2013-15 Leg Adopted Budget	2013-15 Emergency Boards	2013-15 Leg Approved Budget	2015-17 Base Budget	2015-17 Curren Service Level
All Funds	335	2,495	-	2,495	2,495	2,56
4275 Publicity and Publications						
8000 General Fund	255	-	-	-	-	
3400 Other Funds Ltd	82,605	29,916	-	29,916	29,916	30,8
All Funds	82,860	29,916	-	29,916	29,916	30,8
4300 Professional Services						
8000 General Fund	94,546	149,095	-	149,095	149,095	154,0
3400 Other Funds Ltd	1,145	175,541	-	175,541	175,541	181,3
All Funds	95,691	324,636	-	324,636	324,636	335,3
4315 IT Professional Services						
8000 General Fund	-	30,840	-	30,840	30,840	31,8
3400 Other Funds Ltd	51,700	-	-	-	-	
All Funds	51,700	30,840	-	30,840	30,840	31,8
4375 Employee Recruitment and Develop						
8000 General Fund	148	12,677	-	12,677	12,677	13,0
3400 Other Funds Ltd	-	1,808	-	1,808	1,808	1,8
All Funds	148	14,485	-	14,485	14,485	14,9
4400 Dues and Subscriptions						
8000 General Fund	398,452	101,581	-	101,581	101,581	104,6
3400 Other Funds Ltd	317,161	8.057		8,057	8,057	8,2

08/12/14 9:12 AM Page 53 of 103

Judicial Dept Agency Number: 19800

Agency Worksheet - Revenues & Expenditures 2015-17 Biennium

	DESCRIPTION	2011-13 Actuals	2013-15 Leg Adopted Budget	2013-15 Emergency Boards	2013-15 Leg Approved Budget	2015-17 Base Budget	2015-17 Current Service Level
	All Funds	715,613	109,638	-	109,638	109,638	112,928
4425	Facilities Rental and Taxes						
	8000 General Fund	964	-	-	-	-	-
	3400 Other Funds Ltd	19,233	-	-	-	-	-
	All Funds	20,197	-	-	-	-	-
4450	Fuels and Utilities						
	8000 General Fund	33,948	1,371	-	1,371	1,371	1,412
	3400 Other Funds Ltd	-	171	-	171	171	176
	All Funds	33,948	1,542	-	1,542	1,542	1,588
4475	Facilities Maintenance						
	8000 General Fund	111,183	314	-	314	314	323
	3400 Other Funds Ltd	-	483	-	483	483	497
	All Funds	111,183	797	-	797	797	820
4575	Agency Program Related S and S						
	8000 General Fund	5,712	72	-	72	72	74
	3400 Other Funds Ltd	4	1,066	-	1,066	1,066	1,098
	All Funds	5,716	1,138	-	1,138	1,138	1,172
4600	Intra-agency Charges						
	8000 General Fund	500	-	-	-	-	-
4650	Other Services and Supplies						
B/12/14 :12 AM			Page 54 of 103		BDV001A - A	Agency Worksheet - Re	venues & Expenditures BDV001A

Judicial Dept Agency Number: 19800

Agency Worksheet - Revenues & Expenditures 2015-17 Biennium Appellate/Tax Courts

DESCRIPTION	2011-13 Actuals	2013-15 Leg Adopted Budget	2013-15 Emergency Boards	2013-15 Leg Approved Budget	2015-17 Base Budget	2015-17 Current Service Level
8000 General Fund	19,339	10,136	-	10,136	10,136	10,440
3400 Other Funds Ltd	20,139	978	-	978	978	1,007
All Funds	39,478	11,114	-	11,114	11,114	11,44
4675 Undistributed (S.S.)						
8000 General Fund	-	(31,903)	31,903	-	-	
4700 Expendable Prop 250 - 5000						
8000 General Fund	135,703	98,427	-	98,427	98,427	101,380
3400 Other Funds Ltd	274,079	278,887	-	278,887	278,887	287,25
All Funds	409,782	377,314	-	377,314	377,314	388,63
4715 IT Expendable Property						
8000 General Fund	88,487	19,178	-	19,178	19,178	19,75
3400 Other Funds Ltd	19,046	444,063	-	444,063	444,063	457,38
All Funds	107,533	463,241	-	463,241	463,241	477,13
TOTAL SERVICES & SUPPLIES						
8000 General Fund	1,236,886	1,496,710	31,925	1,528,635	1,528,635	1,575,03
3400 Other Funds Ltd	1,455,089	1,422,902	-	1,422,902	1,422,902	1,466,114
TOTAL SERVICES & SUPPLIES	\$2,691,975	\$2,919,612	\$31,925	\$2,951,537	\$2,951,537	\$3,041,14
CAPITAL OUTLAY						
5600 Data Processing Hardware						
8000 General Fund	5,431	-	-	-	-	
12/14 2 AM		Page 55 of 103	ı	BDV001A - A	Agency Worksheet - Re	venues & Expenditur BDV00

Judicial Dept Agency Number: 19800

Agency Worksheet - Revenues & Expenditures 2015-17 Biennium

Appellate/Tax Courts

Version: V - 01 - Agency Request Budget Cross Reference Number: 19800-101-00-00-00000

DESCRIPTION	2011-13 Actuals	2013-15 Leg Adopted Budget	2013-15 Emergency Boards	2013-15 Leg Approved Budget	2015-17 Base Budget	2015-17 Current Service Level
EXPENDITURES	•					
8000 General Fund	16,637,802	20,485,079	419,443	20,904,522	22,306,813	22,471,944
3400 Other Funds Ltd	2,733,794	3,037,047	-	3,037,047	2,621,095	2,672,146
TOTAL EXPENDITURES	\$19,371,596	\$23,522,126	\$419,443	\$23,941,569	\$24,927,908	\$25,144,090
REVERSIONS						
9900 Reversions						
8000 General Fund	(90,083)	-	-	-	-	-
ENDING BALANCE						
8000 General Fund	-	-	-	-	-	-
3400 Other Funds Ltd	1,574,165	902,597	-	902,597	1,996,934	1,945,883
TOTAL ENDING BALANCE	\$1,574,165	\$902,597	-	\$902,597	\$1,996,934	\$1,945,883
AUTHORIZED POSITIONS						
8150 Class/Unclass Positions	99	108	-	108	103	103
AUTHORIZED FTE POSITIONS						
8250 Class/Unclass FTE Positions	94.11	103.09	-	103.09	101.80	101.80
8280 FTE Reconciliation	-	0.03	-	0.03	-	-
TOTAL AUTHORIZED FTE	94.11	103.12	-	103.12	101.80	101.80

08/12/14 9:12 AM Page 56 of 103

Judicial Dept Agency Number: 19800

Agency Worksheet - Revenues & Expenditures

2015-17 Biennium

Administration and Central Support

Version: V - 01 - Agency Request Budget Cross Reference Number: 19800-102-00-00-00000

DESCRIPTION	2011-13 Actuals	2013-15 Leg Adopted Budget	2013-15 Emergency Boards	2013-15 Leg Approved Budget	2015-17 Base Budget	2015-17 Current Service Level
BEGINNING BALANCE	'					
0025 Beginning Balance						
3400 Other Funds Ltd	32,957,505	5,388,447	-	5,388,447	5,096,000	5,096,000
6400 Federal Funds Ltd	57,451	385,006	-	385,006	-	-
All Funds	33,014,956	5,773,453	-	5,773,453	5,096,000	5,096,000
0030 Beginning Balance Adjustment						
3400 Other Funds Ltd	(30,279,480)	(3,617,485)	-	(3,617,485)	-	-
8800 General Fund Revenue	965,756	-	-	-	-	-
6400 Federal Funds Ltd	-	(385,006)	-	(385,006)	-	-
All Funds	(29,313,724)	(4,002,491)	-	(4,002,491)	-	-
TOTAL BEGINNING BALANCE						
3400 Other Funds Ltd	2,678,025	1,770,962	-	1,770,962	5,096,000	5,096,000
8800 General Fund Revenue	965,756	-	-	-	-	-
6400 Federal Funds Ltd	57,451	-	-	-	-	-
TOTAL BEGINNING BALANCE	\$3,701,232	\$1,770,962	-	\$1,770,962	\$5,096,000	\$5,096,000
REVENUE CATEGORIES						
GENERAL FUND APPROPRIATION						
0050 General Fund Appropriation						
8000 General Fund	46,065,576	48,046,887	953,083	48,999,970	51,418,482	55,130,735
LICENSES AND FEES						
08/12/14 9:12 AM		Page 57 of 103		BDV001A - A	Agency Worksheet - Re	venues & Expenditure

Judicial Dept Agency Number: 19800

Version: V - 01 - Agency Request Budget

Agency Worksheet - Revenues & Expenditures

2015-17 Biennium Cross Reference Number: 19800-102-00-00000

Administration and Central Support

DESCRIPTION	2011-13 Actuals	2013-15 Leg Adopted Budget	2013-15 Emergency Boards	2013-15 Leg Approved Budget	2015-17 Base Budget	2015-17 Current Service Level
0227 State Court Fees	•					•
3010 Other Funds Cap Improvement	137,364	-	-	-	-	-
3400 Other Funds Ltd	16,746,581	-	-	-	-	-
8800 General Fund Revenue	128,086,868	-	-	-	-	-
All Funds	144,970,813	-	-	-	-	-
CHARGES FOR SERVICES						
0410 Charges for Services						
3400 Other Funds Ltd	4,406,830	3,300,000	-	3,300,000	3,561,000	3,561,000
FINES, RENTS AND ROYALTIES						
0505 Fines and Forfeitures						
3400 Other Funds Ltd	132,381,636	-	-	-	-	-
BOND SALES						
0555 General Fund Obligation Bonds						
3400 Other Funds Ltd	-	335,001	-	335,001	335,001	-
INTEREST EARNINGS						
0605 Interest Income						
3400 Other Funds Ltd	3,353	-	-	-	-	-
SALES INCOME						
0705 Sales Income						
3400 Other Funds Ltd	2,812	-	-	-	-	-
714 AM		Page 58 of 103		BDV001A - A	Agency Worksheet - Re	evenues & Expenditure BDV001

Judicial Dept Agency Number: 19800

Agency Worksheet - Revenues & Expenditures 2015-17 Biennium

Administration and Central Support

Version: V - 01 - Agency Request Budget Cross Reference Number: 19800-102-00-00-00000

	DESCRIPTION	2011-13 Actuals	2013-15 Leg Adopted Budget	2013-15 Emergency Boards	2013-15 Leg Approved Budget	2015-17 Base Budget	2015-17 Current Service Level
DON	ATIONS AND CONTRIBUTIONS						
0905	Donations						
	3400 Other Funds Ltd	37,939	-	-	-	-	-
OTHE	ER						
0975	Other Revenues						
	3400 Other Funds Ltd	47,433	-	-	-	-	-
FEDE	ERAL FUNDS REVENUE						
0995	Federal Funds						
	6400 Federal Funds Ltd	1,211,753	1,490,080	5,242	1,495,322	1,258,284	1,258,284
TRAN	NSFERS IN						
1010	Transfer In - Intrafund						
	3400 Other Funds Ltd	-	1,432,266	-	1,432,266	4,085,520	4,085,520
1100	Tsfr From Human Svcs, Dept of						
	3400 Other Funds Ltd	1,169,283	1,440,643	-	1,440,643	1,870,062	1,870,062
1137	Tsfr From Justice, Dept of						
	3400 Other Funds Ltd	146,506	-	-	-	-	-
1150	Tsfr From Revenue, Dept of						
	3400 Other Funds Ltd	77,860	-	-	-	-	-
1257	Tsfr From Police, Dept of State						
	3400 Other Funds Ltd	22,544	-	-	-	-	-
08/12/14 9:12 AM			Page 59 of 103	1	BDV001A - A	Agency Worksheet - Re	venues & Expenditures BDV001A

Judicial Dept Agency Number: 19800

Agency Worksheet - Revenues & Expenditures

2015-17 Biennium

Cross Reference Number: 19800-102-00-00-00000

Version: V - 01 - Agency Request Budget

Administration and Central Support

DESCRIPTION	2011-13 Actuals	2013-15 Leg Adopted Budget	2013-15 Emergency Boards	2013-15 Leg Approved Budget	2015-17 Base Budget	2015-17 Current Service Level
1404 Tsfr From Public Def Svcs Comm	•					
3400 Other Funds Ltd	-	-	-	-	101,265	101,265
TOTAL TRANSFERS IN						
3400 Other Funds Ltd	1,416,193	2,872,909	-	2,872,909	6,056,847	6,056,847
TOTAL TRANSFERS IN	\$1,416,193	\$2,872,909	-	\$2,872,909	\$6,056,847	\$6,056,847
REVENUES						
8000 General Fund	46,085,576	48,046,887	953,083	48,999,970	51,418,482	55,130,735
3010 Other Funds Cap Improvement	137,364	-	-	-	-	-
3400 Other Funds Ltd	155,022,777	6,507,910	-	6,507,910	9,952,848	9,617,847
8800 General Fund Revenue	128,086,868	-	-	-	-	-
6400 Federal Funds Ltd	1,211,753	1,490,080	5,242	1,495,322	1,258,284	1,258,284
TOTAL REVENUES	\$330,524,338	\$56,044,877	\$958,325	\$57,003,202	\$62,629,614	\$66,006,866
TRANSFERS OUT						
2010 Transfer Out - Intrafund						
3010 Other Funds Cap Improvement	(137,384)	-	-	-	-	-
3400 Other Funds Ltd	(152,043)	-	-	-	-	-
All Funds	(289,407)	-	-	-	-	-
2050 Transfer to Other						
3400 Other Funds Ltd	(11,900,000)	-	-	-	-	-
2060 Transfer to General Fund						
08/12/14 9:12 AM		Page 60 of 103	1	BDV001A - A	Agency Worksheet - Re	venues & Expenditures BDV001A

Judicial Dept Agency Number: 19800

Agency Worksheet - Revenues & Expenditures 2015-17 Biennium

Cross Reference Number: 19800-102-00-00-00000

Version: V - 01 - Agency Request Budget

Administration and Central Support

	DESCRIPTION	2011-13 Actuals	2013-15 Leg Adopted Budget	2013-15 Emergency Boards	2013-15 Leg Approved Budget	2015-17 Base Budget	2015-17 Current Service Level
	8800 General Fund Revenue	(129,052,624)	-	-	-		-
2070	Transfer to Cities						
	3400 Other Funds Ltd	(24,385,813)	-	-	-	-	-
2080	Transfer to Counties						
	3400 Other Funds Ltd	(7,987,351)	-	-	-	-	-
2150	Tsfr To Revenue, Dept of						
	3400 Other Funds Ltd	(99,195,687)	-	-	-	-	-
2257	Tsfr To Police, Dept of State						
	3400 Other Funds Ltd	(85,385)	-	-	-	-	-
2404	Tsfr To Public Def Svcs Comm						
	3400 Other Funds Ltd	(4,310,376)	-	-	-	-	-
2443	Tsfr To Oregon Health Authority						
	3400 Other Funds Ltd	(288,540)	-	-	-	-	-
TOTA	L TRANSFERS OUT						
	3010 Other Funds Cap Improvement	(137,384)		-	-	-	-
	3400 Other Funds Ltd	(148,305,175)	-	-	-	-	-
	8800 General Fund Revenue	(129,052,624)	-	-	-	-	-
TOTA	L TRANSFERS OUT	(\$277,495,163)	-	-	-	-	-
AVAILABLE	REVENUES						
	8000 General Fund	46,085,576	48,046,887	953,083	48,999,970	51,418,482	55,130,735
08/12/14 9:12 AM			Page 61 of 103	1	BDV001A-	Agency Worksheet - Re	evenues & Expenditures BDV001A

Judicial Dept Agency Number: 19800

Agency Worksheet - Revenues & Expenditures

2015-17 Biennium

Administration and Central Support

Version: V - 01 - Agency Request Budget Cross Reference Number: 19800-102-00-00-00000

BDV001A

2011-13 Actuals 2013-15 Leg 2013-15 2015-17 Base 2015-17 Current 2013-15 Leg Adopted Budget Emergency Approved Budget Service Level DESCRIPTION Boards Budget 9.395.627 15.048.848 14.713.847 3400 Other Funds Ltd 8,278,872 8,278,872 1,269,204 5,242 1.495.322 1,258,284 1,258,284 6400 Federal Funds Ltd 1,490,080 TOTAL AVAILABLE REVENUES \$56,730,407 \$958,325 \$67,725,614 \$71,102,866 \$58,774,164 \$57,815,839 **EXPENDITURES** PERSONAL SERVICES SALARIES & WAGES 3110 Class/Unclass Sal. and Per Diem 17,147,447 21,503,195 21,503,195 8000 General Fund 20.029.843 20.029.843 2.694.375 166,808 3.427.515 3.427.515 3400 Other Funds Ltd 3.313.240 3,480,048 550.861 4.273 206,136 206,136 6400 Federal Funds Ltd 211.873 207.600 All Funds 20.392.683 171,081 23,721,764 25,136,846 25.136.846 23,550,683 3160 Temporary Appointments 354.456 454,294 454.294 467.923 8000 General Fund 454,294 3400 Other Funds Ltd 30,721 29.088 29.088 29.961 29,088 1.087 1.099 6400 Federal Funds Ltd 1.067 1.067 385,177 484,449 498.983 484,449 All Funds 484.449 3170 Overtime Payments 10,069 8000 General Fund 3180 Shift Differential 7 3400 Other Funds Ltd 08/12/14 Page 62 of 103 BDV001A - Agency Worksheet - Revenues & Expenditures

2015-17 Chief Justice's Recommended Budget

9:12 AM

Judicial Dept Agency Number: 19800

Agency Worksheet - Revenues & Expenditures 2015-17 Biennium

Administration and Central Support

Version: V - 01 - Agency Request Budget Cross Reference Number: 19800-102-00-00-00000

DESCRIPTION	2011-13 Actuals	2013-15 Leg Adopted Budget	2013-15 Emergency Boards	2013-15 Leg Approved Budget	2015-17 Base Budget	2015-17 Current Service Level
3190 All Other Differential	<u>'</u>					
8000 General Fund	227,328	273,758	-	273,758	273,758	281,971
3400 Other Funds Ltd	37,513	94,201	-	94,201	94,201	97,027
6400 Federal Funds Ltd	4,273	-	-	-	-	-
All Funds	269,114	367,959	-	367,959	367,959	378,998
TOTAL SALARIES & WAGES						
8000 General Fund	17,739,300	20,757,895	-	20,757,895	22,231,247	22,253,089
3400 Other Funds Ltd	2,762,616	3,436,529	166,808	3,603,337	3,550,804	3,554,503
6400 Federal Funds Ltd	555,134	208,667	4,273	212,940	207,203	207,235
TOTAL SALARIES & WAGES	\$21,057,050	\$24,403,091	\$171,081	\$24,574,172	\$25,989,254	\$26,014,827
OTHER PAYROLL EXPENSES						
3210 Empl. Rel. Bd. Assessments						
8000 General Fund	4,929	5,319	-	5,319	5,971	5,971
3400 Other Funds Ltd	989	1,001	-	1,001	1,113	1,113
6400 Federal Funds Ltd	153	80	-	80	88	88
All Funds	6,071	6,400	-	6,400	7,172	7,172
3220 Public Employees' Retire Cont						
8000 General Fund	2,524,323	2,978,533	-	2,978,533	3,438,585	3,439,882
3400 Other Funds Ltd	383,634	499,867	24,037	523,904	556,082	556,528
6400 Federal Funds Ltd	82,037	30,455	616	31,071	32,549	32,549
2/14 2 AM		Page 63 of 103	i	BDV001A - A	lgency Worksheet - Re	venues & Expenditure BDV001

Judicial Dept Agency Number: 19800

Agency Worksheet - Revenues & Expenditures 2015-17 Biennium Version: V - 01 - Agency Request Budget Cross Reference Number: 19800-102-00-00-00000

Administration and Central Support

DESCRIPTION	2011-13 Actuals	2013-15 Leg Adopted Budget	2013-15 Emergency Boards	2013-15 Leg Approved Budget	2015-17 Base Budget	2015-17 Current Service Level
All Funds	2,989,994	3,508,855	24,653	3,533,508	4,027,216	4,028,95
3221 Pension Obligation Bond						
8000 General Fund	1,042,820	1,251,957	-	1,251,957	1,251,957	1,348,27
3400 Other Funds Ltd	161,281	209,459	-	209,459	209,459	218,13
6400 Federal Funds Ltd	33,302	12,824	-	12,824	12,824	12,75
All Funds	1,237,403	1,474,240	-	1,474,240	1,474,240	1,579,16
3230 Social Security Taxes						
8000 General Fund	1,284,125	1,574,716	-	1,574,716	1,683,363	1,685,03
3400 Other Funds Ltd	210,261	262,892	12,761	275,653	271,642	271,92
6400 Federal Funds Ltd	41,867	15,964	353	16,317	15,852	15,85
All Funds	1,536,253	1,853,572	13,114	1,866,686	1,970,857	1,972,81
3240 Unemployment Assessments						
8000 General Fund	814,571	711,266	-	711,266	711,266	732,60
3250 Worker's Comp. Assess. (WCD)						
8000 General Fund	5,942	7,844	-	7,844	9,364	9,36
3400 Other Funds Ltd	1,164	1,478	-	1,478	1,745	1,74
6400 Federal Funds Ltd	183	118	-	118	138	13
All Funds	7,289	9,440	-	9,440	11,247	11,24
3260 Mass Transit Tax						
8000 General Fund	108.691	124,573		124,573	124,573	133,38

08/12/14 9:12 AM Page 64 of 103

Judicial Dept Agency Number: 19800

Agency Worksheet - Revenues & Expenditures 2015-17 Biennium

Administration and Central Support

Version: V - 01 - Agency Request Budget Cross Reference Number: 19800-102-00-00-00000

DESCRIPTION	2011-13 Actuals	2013-15 Leg Adopted Budget	2013-15 Emergency Boards	2013-15 Leg Approved Budget	2015-17 Base Budget	2015-17 Current Service Level
3400 Other Funds Ltd	9,538	20.533	1,001	21,534	21,534	21,305
All Funds	118,229	145,106	1,001	146,107	146,107	154,693
3270 Flexible Benefits		,				
8000 General Fund	2,396,921	4,466,493	-	4,466,493	4,902,483	4,902,483
3400 Other Funds Ltd	706,085	832.707	-	832,707	911,397	911,397
6400 Federal Funds Ltd	119,974	65,856	-	65,856	69,360	69,360
All Funds	3,222,980	5,365,056	-	5,365,056	5,883,240	5,883,240
3280 Other OPE						
6400 Federal Funds Ltd	-	344,371	-	344,371	344,371	354,702
TOTAL OTHER PAYROLL EXPENSES						
8000 General Fund	8,182,322	11,120,701	-	11,120,701	12,127,562	12,257,000
3400 Other Funds Ltd	1,472,952	1,827,937	37,799	1,865,736	1,972,972	1,982,145
6400 Federal Funds Ltd	277,516	469,668	969	470,637	475,182	485,449
TOTAL OTHER PAYROLL EXPENSES	\$9,932,790	\$13,418,306	\$38,768	\$13,457,074	\$14,575,716	\$14,724,594
P.S. BUDGET ADJUSTMENTS						
3455 Vacancy Savings						
8000 General Fund	-	(17,011)	-	(17,011)	(17,011)	(17,011)
3465 Reconciliation Adjustment						
8000 General Fund	-	900,556	-	900,556	-	-
3400 Other Funds Ltd	-	130,040	-	130,040	-	-
08/12/14 9:12 AM		Page 65 of 103	1	BDV001A - A	Agency Worksheet - Re	venues & Expenditures BDV001A

Judicial Dept Agency Number: 19800

Agency Worksheet - Revenues & Expenditures 2015-17 Biennium

Version: V - 01 - Agency Request Budget Cross Reference Number: 19800-102-00-00-00000

Administration and Central Support

DESCRIPTION	2011-13 Actuals	2013-15 Leg Adopted Budget	2013-15 Emergency Boards	2013-15 Leg Approved Budget	2015-17 Base Budget	2015-17 Current Service Level
6400 Federal Funds Ltd	-	9,135	-	9,135	-	-
All Funds	-	1,039,731	-	1,039,731	-	-
3470 Undistributed (P.S.)						
8000 General Fund	-	(638,284)	638,284	-	-	-
3991 PERS Policy Adjustment						
8000 General Fund	-	(793,590)	-	(793,590)	-	-
3400 Other Funds Ltd	-	(122,165)	-	(122,165)	-	-
6400 Federal Funds Ltd	-	(7,474)	-	(7,474)	-	-
All Funds	-	(923,229)	-	(923,229)	-	-
TOTAL P.S. BUDGET ADJUSTMENTS						
8000 General Fund	-	(548,329)	638,284	89,955	(17,011)	(17,011)
3400 Other Funds Ltd	-	7,875	-	7,875	-	-
6400 Federal Funds Ltd	-	1,661	-	1,661	-	-
TOTAL P.S. BUDGET ADJUSTMENTS	-	(\$538,793)	\$638,284	\$99,491	(\$17,011)	(\$17,011)
TOTAL PERSONAL SERVICES						
8000 General Fund	25,921,622	31,330,267	638,284	31,968,551	34,341,798	34,493,078
3400 Other Funds Ltd	4,235,568	5,272,341	204,607	5,476,948	5,523,776	5,536,648
6400 Federal Funds Ltd	832,650	679,996	5,242	685,238	682,385	692,684
TOTAL PERSONAL SERVICES	\$30,989,840	\$37,282,604	\$848,133	\$38,130,737	\$40,547,959	\$40,722,410

**SERVICES & SUPPLIES** 

08/12/14 9:12 AM Page 66 of 103

Judicial Dept Agency Number: 19800

Agency Worksheet - Revenues & Expenditures 2015-17 Biennium

Administration and Central Support

Version: V - 01 - Agency Request Budget Cross Reference Number: 19800-102-00-00-00000

DESCRIPTION	2011-13 Actuals	2013-15 Leg Adopted Budget	2013-15 Emergency Boards	2013-15 Leg Approved Budget	2015-17 Base Budget	2015-17 Current Service Level
4100 Instate Travel						
8000 General Fund	302,189	56,724	-	56,724	56,724	58,426
3400 Other Funds Ltd	14,384	-	-	-	-	-
6400 Federal Funds Ltd	19,587	42,000	-	42,000	42,000	43,260
All Funds	336,160	98,724	-	98,724	98,724	101,686
4125 Out of State Travel						
8000 General Fund	320	22,788	-	22,788	22,788	23,472
3400 Other Funds Ltd	2,631	-	-	-	-	-
6400 Federal Funds Ltd	4,021	34	-	34	34	35
All Funds	6,972	22,822	-	22,822	22,822	23,507
4150 Employee Training						
8000 General Fund	672,256	70,231	-	70,231	70,231	72,338
3400 Other Funds Ltd	69,690	-	-	-	-	-
6400 Federal Funds Ltd	180,963	54,061	-	54,061	54,061	55,683
All Funds	922,909	124,292	-	124,292	124,292	128,021
4175 Office Expenses						
8000 General Fund	732,283	1,044,875	-	1,044,875	1,044,875	1,076,221
3400 Other Funds Ltd	29,499	-	-	-	-	-
6400 Federal Funds Ltd	16,941	18,607	-	18,607	18,607	19,165
All Funds	778,723	1,063,482	-	1,063,482	1,063,482	1,095,386

08/12/14 9:12 AM Page 67 of 103

Judicial Dept Agency Number: 19800

Agency Worksheet - Revenues & Expenditures 2015-17 Biennium Administration and Central Support Version: V - 01 - Agency Request Budget Cross Reference Number: 19800-102-00-00-00000

BDV001A

DESCRIPTION	2011-13 Actuals	2013-15 Leg Adopted Budget	2013-15 Emergency Boards	2013-15 Leg Approved Budget	2015-17 Base Budget	2015-17 Current Service Level
4200 Telecommunications						
8000 General Fund	2,053,954	1,385,718	-	1,385,718	1,385,718	1,427,290
3400 Other Funds Ltd	690,479	-	-	-	-	
6400 Federal Funds Ltd	3,691	4,089	-	4,089	4,089	4,212
All Funds	2,748,124	1,389,807	-	1,389,807	1,389,807	1,431,502
4225 State Gov. Service Charges						
8000 General Fund	6,065,859	5,036,505	-	5,036,505	4,338,882	7,538,078
4250 Data Processing						
8000 General Fund	816,041	1,127,584	-	1,127,584	1,127,584	1,161,412
3400 Other Funds Ltd	57,179	-	-	-	-	
6400 Federal Funds Ltd	-	616	-	616	616	634
All Funds	873,220	1,128,200	-	1,128,200	1,128,200	1,162,046
4275 Publicity and Publications						
8000 General Fund	2,633	-	-	-	-	
3400 Other Funds Ltd	172	-	-	-	-	
All Funds	2,805	-	-	-	-	
4300 Professional Services						
8000 General Fund	258,429	319,011	-	319,011	319,011	241,648
3400 Other Funds Ltd	27,149	428,936	-	428,936	428,936	443,091
6400 Federal Funds Ltd	25,624	216,129	-	216,129	216,129	223,26
2/14		Page 68 of 103		BDV001A - A	gency Worksheet - Re	venues & Expenditur

2015-17 Chief Justice's Recommended Budget

9:12 AM

Judicial Dept Agency Number: 19800

Agency Worksheet - Revenues & Expenditures 2015-17 Biennium

Administration and Central Support

Version: V - 01 - Agency Request Budget Cross Reference Number: 19800-102-00-00-00000

DESCRIPTION	2011-13 Actuals	2013-15 Leg Adopted Budget	2013-15 Emergency Boards	2013-15 Leg Approved Budget	2015-17 Base Budget	2015-17 Current Service Level
All Funds	311,202	964,076	-	964,076	984,076	908,000
4315 IT Professional Services						
8000 General Fund	543,156	238,852	-	238,852	238,852	246,734
3400 Other Funds Ltd	20,000	121,064	-	121,064	121,064	125,059
6400 Federal Funds Ltd	33,198	199,598	-	199,598	199,598	206,185
All Funds	596,354	559,514	-	559,514	559,514	577,978
4325 Attorney General						
8000 General Fund	83,744	190,891	-	190,891	190,891	227,542
3400 Other Funds Ltd	19	-	-	-	-	
All Funds	83,763	190,891	-	190,891	190,891	227,542
4375 Employee Recruitment and Develop						
8000 General Fund	270	14,863	-	14,863	25,426	26,189
6400 Federal Funds Ltd	-	429	-	429	429	442
All Funds	270	15,292	-	15,292	25,855	26,631
4400 Dues and Subscriptions						
8000 General Fund	3,991	741,150	-	741,150	741,150	763,385
6400 Federal Funds Ltd	968	1,958	-	1,958	1,958	2,017
All Funds	4,959	743,108	-	743,108	743,108	765,402
4425 Facilities Rental and Taxes						
8000 General Fund	3,158,705	3,493,485	-	3,493,485	3,493,485	3,633,224

08/12/14 9:12 AM Page 69 of 103

Judicial Dept Agency Number: 19800

Agency Worksheet - Revenues & Expenditures 2015-17 Biennium

Administration and Central Support

Version: V - 01 - Agency Request Budget Cross Reference Number: 19800-102-00-00-00000

DESCRIPTION	2011-13 Actuals	2013-15 Leg Adopted Budget	2013-15 Emergency Boards	2013-15 Leg Approved Budget	2015-17 Base Budget	2015-17 Current Service Level
3400 Other Funds Ltd	1,731	-	-	-	-	-
6400 Federal Funds Ltd	5,295	-	-	-	-	-
All Funds	3,165,731	3,493,485	-	3,493,485	3,493,485	3,633,224
4450 Fuels and Utilities						
8000 General Fund	47,705	236,811	-	236,811	236,811	243,915
6400 Federal Funds Ltd	-	50	-	50	50	52
All Funds	47,705	236,861	-	236,861	236,861	243,967
4475 Facilities Maintenance						
8000 General Fund	112,976	153,581	-	153,581	153,581	158,188
3400 Other Funds Ltd	4,176	-	-	-	-	-
6400 Federal Funds Ltd	-	143	-	143	143	147
All Funds	117,152	153,724	-	153,724	153,724	158,335
4575 Agency Program Related S and S						
8000 General Fund	2,697	314,370	-	314,370	314,370	323,801
6400 Federal Funds Ltd	-	315	-	315	315	324
All Funds	2,697	314,685	-	314,685	314,685	324,125
4650 Other Services and Supplies						
8000 General Fund	104,836	131,910	-	131,910	818,970	843,539
3400 Other Funds Ltd	113,509	335,001	-	335,001	335,001	345,051
6400 Federal Funds Ltd	42,731	602	-	602	602	620
2/14 AM		Page 70 of 103		BDV001A - A	igency Worksheet - Re	venues & Expenditure

Judicial Dept Agency Number: 19800

Agency Worksheet - Revenues & Expenditures 2015-17 Biennium

Administration and Central Support

Version: V - 01 - Agency Request Budget Cross Reference Number: 19800-102-00-00-00000

DESCRIPTION	2011-13 Actuals	2013-15 Leg Adopted Budget	2013-15 Emergency Boards	2013-15 Leg Approved Budget	2015-17 Base Budget	2015-17 Current Service Level
All Funds	261,076	467,513	-	467,513	1,154,573	1,189,210
4675 Undistributed (S.S.)						
8000 General Fund	-	(314,799)	314,799	-	-	-
4700 Expendable Prop 250 - 5000						
8000 General Fund	219,590	12,553	-	12,553	12,553	12,930
3400 Other Funds Ltd	18,165	-	-	-	-	-
6400 Federal Funds Ltd	6,710	5,823	-	5,823	5,823	5,998
All Funds	244,465	18,376	-	18,376	18,376	18,928
4715 IT Expendable Property						
8000 General Fund	2,942,317	217,670	-	217,670	217,670	224,200
3400 Other Funds Ltd	47,427	-	-	-	-	-
6400 Federal Funds Ltd	26,429	3,461	-	3,461	3,461	3,565
All Funds	3,016,173	221,131	-	221,131	221,131	227,765
TOTAL SERVICES & SUPPLIES						
8000 General Fund	18,123,951	14,494,773	314,799	14,809,572	14,809,572	18,302,532
3400 Other Funds Ltd	1,096,210	885,001	-	885,001	885,001	913,201
6400 Federal Funds Ltd	366,158	547,915	-	547,915	547,915	565,600
TOTAL SERVICES & SUPPLIES	\$19,586,319	\$15,927,689	\$314,799	\$16,242,488	\$16,242,488	\$19,781,333

CAPITAL OUTLAY

5100 Office Furniture and Fixtures

08/12/14 9:12 AM Page 71 of 103

Judicial Dept Agency Number: 19800

Agency Worksheet - Revenues & Expenditures 2015-17 Biennium

Administration and Central Support

Version: V - 01 - Agency Request Budget Cross Reference Number: 19800-102-00-00-00000

	DESCRIPTION	2011-13 Actuals	2013-15 Leg Adopted Budget	2013-15 Emergency Boards	2013-15 Leg Approved Budget	2015-17 Base Budget	2015-17 Current Service Level
	8000 General Fund	13,121	-	-	-	-	-
5150	Telecommunications Equipment						
	8000 General Fund	194,682	-	-	-	-	-
5550	Data Processing Software						
	8000 General Fund	1,042,168	-	-	-	-	-
5600	Data Processing Hardware						
	8000 General Fund	506,422	2,267,112	-	2,267,112	2,267,112	2,335,125
	3400 Other Funds Ltd	-	527,598	-	527,598	527,598	543,426
	All Funds	506,422	2,794,710	-	2,794,710	2,794,710	2,878,551
5950	Undistributed (C.O.)						
	8000 General Fund	-	(45,265)	-	(45,265)	-	-
TOTA	L CAPITAL OUTLAY						
	8000 General Fund	1,756,393	2,221,847	-	2,221,847	2,267,112	2,335,125
	3400 Other Funds Ltd	-	527,598	-	527,598	527,598	543,426
TOTA	L CAPITAL OUTLAY	\$1,756,393	\$2,749,445	-	\$2,749,445	\$2,794,710	\$2,878,551
SPECIAL	PAYMENTS						
6030	Dist to Non-Gov Units						
	3400 Other Funds Ltd	77,860	-	-	-	-	-
EXPENDITU	JRES						
	8000 General Fund	45,801,966	48,046,887	953,083	48,999,970	51,418,482	55,130,735
08/12/14 9:12 AM			Page 72 of 103		BDV001A - A	gency Worksheet - Re	venues & Expenditures BDV001A

Judicial Dept Agency Number: 19800

Agency Worksheet - Revenues & Expenditures 2015-17 Biennium

Cross Reference Number: 19800-102-00-00-00000

Version: V - 01 - Agency Request Budget

Administration and Central Support

DESCRIPTION	2011-13 Actuals	2013-15 Leg Adopted Budget	2013-15 Emergency Boards	2013-15 Leg Approved Budget	2015-17 Base Budget	2015-17 Current Service Level
3400 Other Funds Ltd	5,409,638	6,684,940	204,607	6,889,547	6,936,375	6,993,275
6400 Federal Funds Ltd	1,198,808	1,227,911	5,242	1,233,153	1,230,300	1,258,284
TOTAL EXPENDITURES	\$52,410,412	\$55,959,738	\$1,162,932	\$57,122,670	\$59,585,157	\$63,382,294
REVERSIONS						
9900 Reversions						
8000 General Fund	(263,610)	-	-	-	-	-
ENDING BALANCE						
8000 General Fund	-	-	-	-	-	-
3400 Other Funds Ltd	3,985,989	1,593,932	(204,607)	1,389,325	8,112,473	7,720,572
6400 Federal Funds Ltd	70,396	262,169	-	262,169	27,984	-
TOTAL ENDING BALANCE	\$4,056,385	\$1,856,101	(\$204,607)	\$1,651,494	\$8,140,457	\$7,720,572
AUTHORIZED POSITIONS						
8150 Class/Unclass Positions	160	160	-	160	163	163
AUTHORIZED FTE POSITIONS						
8250 Class/Unclass FTE Positions	157.03	157.47	-	157.47	160.87	160.87
8280 FTE Reconciliation	-	0.03	-	0.03	-	-
TOTAL AUTHORIZED FTE	157.03	157.50	-	157.50	160.87	160.87

08/12/14 9:12 AM Page 73 of 103

Judicial Dept Agency Number: 19800

Agency Worksheet - Revenues & Expenditures

2015-17 Biennium

Mandated Payments

Version:	V - 01 - Agency Request Budget
Cross Reference	Number: 19800-200-00-00-00000

DESCRIPTION	2011-13 Actuals	2013-15 Leg Adopted Budget	2013-15 Emergency Boards	2013-15 Leg Approved Budget	2015-17 Base Budget	2015-17 Current Service Level
BEGINNING BALANCE						
0025 Beginning Balance						
3200 Other Funds Non-Ltd	617,338	-	-	-	-	-
3400 Other Funds Ltd	-	29,723	-	29,723	580,000	580,000
All Funds	617,338	29,723	-	29,723	580,000	580,000
0030 Beginning Balance Adjustment						
3200 Other Funds Non-Ltd	(617,338)	-	-	-	-	-
3400 Other Funds Ltd	523,481	-	-	-	-	-
All Funds	(93,857)	-	-	-	-	-
TOTAL BEGINNING BALANCE						
3200 Other Funds Non-Ltd	-	-	-	-	-	-
3400 Other Funds Ltd	523,481	29,723	-	29,723	580,000	580,000
TOTAL BEGINNING BALANCE	\$523,481	\$29,723	-	\$29,723	\$580,000	\$580,000
REVENUE CATEGORIES						
GENERAL FUND APPROPRIATION						
0050 General Fund Appropriation						
8000 General Fund	13,786,902	14,086,002	815,461	14,901,463	15,229,974	15,588,373
LICENSES AND FEES						
0205 Business Lic and Fees						
3400 Other Funds Ltd	96,655	80,000	512	80,512	70,416	70,416
08/12/14 9:12 AM		Page 74 of 103	1	BDV001A - A	lgency Worksheet - Re	venues & Expenditure BDV001

Judicial Dept Agency Number: 19800

Agency Worksheet - Revenues & Expenditures

2015-17 Biennium

Mandated Payments

Version:	V - 01 - A	Agency Request	Budget
Cross Reference	Number:	19800-200-00-0	0-00000

BDV001A

2011-13 Actuals 2013-15 Leg 2013-15 Leg 2015-17 Base 2015-17 Current 2013-15 Adopted Budget Approved Emergency Budget Service Level DESCRIPTION Boards Budget DONATIONS AND CONTRIBUTIONS 0905 Donations 3400 Other Funds Ltd 490.085 496,248 496,248 500.610 500,610 REVENUES 13,786,902 815,461 14,901,463 15,229,974 15,588,373 8000 General Fund 14.086.002 586,720 512 566,664 566,664 3400 Other Funds Ltd 580,610 581,122 \$815,973 \$16,155,037 TOTAL REVENUES **\$**14.373,622 \$14,666,612 \$15,482,585 **\$**15,796,638 AVAILABLE REVENUES 13.786.902 815.461 14,901,463 15.229.974 15.588.373 8000 General Fund 14.086.002 1,110,201 512 610.845 1,146,684 1,146,664 3400 Other Funds Ltd 610.333 TOTAL AVAILABLE REVENUES \$14,897,103 \$815,973 \$15,512,308 \$16,376,638 \$16,735,037 \$14,696,335 EXPENDITURES PERSONAL SERVICES SALARIES & WAGES 3110 Class/Unclass Sal. and Per Diem 1,784,431 39,467 2,785,676 2,785,676 8000 General Fund 2.526,653 2,566,120 13.522 512 29,908 47,221 47,221 3400 Other Funds Ltd 29,396 1,797,953 39,979 2,832,897 2.832.897 All Funds 2.596.028 2.556.049 3160 Temporary Appointments 8000 General Fund 12.889 08/12/14 Page 75 of 103 BDV001A - Agency Worksheet - Revenues & Expenditures

9:12 AM

Judicial Dept Agency Number: 19800

Agency Worksheet - Revenues & Expenditures 2015-17 Biennium Version: V - 01 - Agency Request Budget Cross Reference Number: 19800-200-00-00-00000

**Mandated Payments** 

DESCRIPTION	2011-13 Actuals	2013-15 Leg Adopted Budget	2013-15 Emergency Boards	2013-15 Leg Approved Budget	2015-17 Base Budget	2015-17 Current Service Level
3170 Overtime Payments						
8000 General Fund	110	-	-	-	-	
3190 All Other Differential						
8000 General Fund	39,968	27,722	-	27,722	27,722	28,554
TOTAL SALARIES & WAGES						
8000 General Fund	1,837,398	2,554,375	39,467	2,593,842	2,813,398	2,814,230
3400 Other Funds Ltd	13,522	29,396	512	29,908	47,221	47,221
TOTAL SALARIES & WAGES	\$1,850,920	\$2,583,771	\$39,979	\$2,623,750	\$2,860,619	\$2,861,451
OTHER PAYROLL EXPENSES						
3210 Empl. Rel. Bd. Assessments						
8000 General Fund	872	890	-	890	979	979
3400 Other Funds Ltd	8	30	-	30	33	33
All Funds	880	920	-	920	1,012	1,012
3220 Public Employees' Retire Cont						
8000 General Fund	326,503	374,727	5,525	380,252	444,235	444,366
3400 Other Funds Ltd	1,906	4,312	-	4,312	7,456	7,456
All Funds	328,409	379,039	5,525	384,564	451,691	451,822
3221 Pension Obligation Bond						
8000 General Fund	137,986	157,653	-	157,653	157,653	174,171
3400 Other Funds Ltd	838	1,910	-	1,910	1,910	2,922
14 M		Page 76 of 103		BDV001A - A	gency Worksheet - Re	venues & Expenditur BDV00

Judicial Dept Agency Number: 19800

Agency Worksheet - Revenues & Expenditures 2015-17 Biennium Mandated Payments Version: V - 01 - Agency Request Budget Cross Reference Number: 19800-200-00-00-00000

138,824 166,737 1,220 167,957 1,026 9	159,563 195,409 2,249 197,658 1,313 44	4,967 - 4,967	159,563 200,376 2,249 202,625	159,563 215,228 3,612 218,840 1,536	3,612 218,904
1,220 167,957 1,026 9	2,249 197,658 1,313	4,967	2,249 202,625 1,313	3,612 218,840	3,612 218,904
1,220 167,957 1,026 9	2,249 197,658 1,313	4,967	2,249 202,625 1,313	3,612 218,840	215,292 3,612 218,904 1,536
167,957 1,028 9	197,658	4,987	202,625	218,840	218,904
1,028	1,313	-	1,313		
9				1,536	1,536
9				1,536	1,536
_	44				
1.025			44	51	51
1,030	1,357	-	1,357	1,587	1,587
12,939	15,313	-	15,313	15,313	16,880
81	176	-	176	176	283
13,020	15,489	-	15,489	15,489	17,163
599,092	731,232	-	731,232	781,466	781,466
6,461	-	-	-	25,774	25,774
605,553	731,232	-	731,232	807,240	807,240
1,245,155	1,476,537	10,492	1,487,029	1,616,410	1,634,690
48.555	8,721	-	8,721	39,012	40,131
		1,245,155 1,476,537	1,245,155 1,476,537 10,492	1,245,155 1,476,537 10,492 1,487,029	1,245,155 1,476,537 10,492 1,487,029 1,616,410

08/12/14 9:12 AM Page 77 of 103

Judicial Dept Agency Number: 19800

Agency Worksheet - Revenues & Expenditures 2015-17 Biennium Mandated Payments Version: V - 01 - Agency Request Budget Cross Reference Number: 19800-200-00-00-00000

DESCRIPTION	2011-13 Actuals	2013-15 Leg Adopted Budget	2013-15 Emergency Boards	2013-15 Leg Approved Budget	2015-17 Base Budget	2015-17 Current Service Level
TOTAL OTHER PAYROLL EXPENSES	\$1,255,678	\$1,485,258	\$10,492	\$1,495,750	\$1,655,422	\$1,674,821
P.S. BUDGET ADJUSTMENTS						
3465 Reconciliation Adjustment						
8000 General Fund	-	112,395	-	112,395	-	
3400 Other Funds Ltd	-	1,294	-	1,294	-	-
All Funds	-	113,689	-	113,689	-	-
3470 Undistributed (P.S.)						
8000 General Fund	-	(81,027)	81,027	-	-	-
3991 PERS Policy Adjustment						
8000 General Fund	-	(91,969)	-	(91,969)	-	-
3400 Other Funds Ltd	-	(1,059)	-	(1,059)	-	-
All Funds	-	(93,028)	-	(93,028)	-	-
TOTAL P.S. BUDGET ADJUSTMENTS						
8000 General Fund	-	(60,601)	81,027	20,426	-	-
3400 Other Funds Ltd	-	235	-	235	-	-
TOTAL P.S. BUDGET ADJUSTMENTS	-	(\$60,366)	\$81,027	\$20,661	-	-
TOTAL PERSONAL SERVICES						
8000 General Fund	3,082,553	3,970,311	130,986	4,101,297	4,429,808	4,448,920
3400 Other Funds Ltd	24,045	38,352	512	38,864	86,233	87,352
TOTAL PERSONAL SERVICES	\$3,106,598	\$4,008,663	\$131,498	<b>\$</b> 4,140,161	<b>\$</b> 4,516,0 <b>4</b> 1	\$4,536,272
/12/14 12 AM		Page 78 of 103		BDV001A - A	lgency Worksheet - Re	venues & Expenditure BDV001

Judicial Dept Agency Number: 19800

Agency Worksheet - Revenues & Expenditures 2015-17 Biennium Mandated Payments Version: V - 01 - Agency Request Budget Cross Reference Number: 19800-200-00-00-00000

DESCRIPTION	2011-13 Actuals	2013-15 Leg Adopted Budget	2013-15 Emergency Boards	2013-15 Leg Approved Budget	2015-17 Base Budget	2015-17 Current Service Level
SERVICES & SUPPLIES	'					
4100 Instate Travel						
8000 General Fund	103,456	25,656	-	25,656	25,656	26,426
3400 Other Funds Ltd	14,819	18,627	-	18,627	18,627	19,186
All Funds	118,275	44,283	-	44,283	44,283	45,612
4125 Out of State Travel						
8000 General Fund	1,107	-	-	-	-	
3400 Other Funds Ltd	334	443	-	443	443	456
All Funds	1,441	443	-	443	443	45
4150 Employee Training						
8000 General Fund	7,566	17,694	-	17,694	17,694	18,22
3400 Other Funds Ltd	20,110	33,027	-	33,027	33,027	34,018
All Funds	27,676	50,721	-	50,721	50,721	52,24
4175 Office Expenses						
8000 General Fund	1,546,576	7,079	-	7,079	7,079	7,29
3400 Other Funds Ltd	39,648	-	-		-	
All Funds	1,586,224	7,079	-	7,079	7,079	7,29
4200 Telecommunications						
8000 General Fund	69,833	63,700	-	63,700	63,700	65,61
3400 Other Funds Ltd	22,874	-	-	-	-	
12/14 2 AM		Page 79 of 103		BDV001A - A	gency Worksheet - Re	venues & Expenditu

Judicial Dept Agency Number: 19800

Agency Worksheet - Revenues & Expenditures 2015-17 Biennium Mandated Payments Version: V - 01 - Agency Request Budget Cross Reference Number: 19800-200-00-00-00000

BDV001A - Agency Worksheet - Revenues & Expenditures

BDV001A

DESCRIPTION	2011-13 Actuals	2013-15 Leg Adopted Budget	2013-15 Emergency Boards	2013-15 Leg Approved Budget	2015-17 Base Budget	2015-17 Current Service Level
All Funds	92,707	63,700	-	63,700	63,700	65,611
4250 Data Processing						
8000 General Fund	265,486	110,311	-	110,311	110,311	113,620
3400 Other Funds Ltd	2,972	17,903	-	17,903	17,903	18,440
All Funds	268,458	128,214	-	128,214	128,214	132,060
4275 Publicity and Publications						
8000 General Fund	94	-	-	-	-	-
4300 Professional Services						
8000 General Fund	2,720,083	5,091,055	2,917	5,093,972	5,093,972	5,262,073
3400 Other Funds Ltd	28,702	-	-	-	-	-
All Funds	2,748,785	5,091,055	2,917	5,093,972	5,093,972	5,262,073
4315 IT Professional Services						
3400 Other Funds Ltd	1,483	-	-	-	-	-
4400 Dues and Subscriptions						
8000 General Fund	377	15,925	-	15,925	15,925	16,403
3400 Other Funds Ltd	1,793	-	-	-	-	-
All Funds	2,170	15,925	-	15,925	15,925	16,403
4425 Facilities Rental and Taxes						
8000 General Fund	25,589	-	-	-	-	-
3400 Other Funds Ltd	9,952		-	-	-	

2015-17 Chief Justice's Recommended Budget

08/12/14

9:12 AM

Page 80 of 103

Judicial Dept Agency Number: 19800

Agency Worksheet - Revenues & Expenditures 2015-17 Biennium Version: V - 01 - Agency Request Budget Cross Reference Number: 19800-200-00-00-00000

**Mandated Payments** 

	DESCRIPTION	2011-13 Actuals	2013-15 Leg Adopted Budget	2013-15 Emergency Boards	2013-15 Leg Approved Budget	2015-17 Base Budget	2015-17 Current Service Level
	All Funds	35,541	-	-	-	-	-
4450	Fuels and Utilities						
	8000 General Fund	6,256	-	-	-	-	-
	3400 Other Funds Ltd	1,046	-	-	-	-	-
	All Funds	7,302	-	-	-	-	-
4475	Facilities Maintenance						
	8000 General Fund	3,909	-	-	-	-	-
	3400 Other Funds Ltd	10,248	-	-	-	-	-
	All Funds	14,157	-	-	-	-	-
4575	Agency Program Related S and S						
	8000 General Fund	5,837,425	4,894,402	465,645	5,360,047	5,360,047	5,520,848
	3400 Other Funds Ltd	102	486,400	-	486,400	486,400	500,992
	All Funds	5,837,527	5,380,802	465,645	5,846,447	5,846,447	6,021,840
4650	Other Services and Supplies						
	8000 General Fund	85,980	31,466	-	31,466	31,466	32,410
	3400 Other Funds Ltd	34,257	-	-	-	-	-
	All Funds	120,237	31,466	-	31,466	31,466	32,410
4675	Undistributed (S.S.)						
	8000 General Fund	-	(215,913)	215,913	-	-	-
4700	Expendable Prop 250 - 5000						
08/12/14 9:12 AM			Page 81 of 103	1	BDV001A - A	Agency Worksheet - Re	evenues & Expenditures BDV001A

Judicial Dept Agency Number: 19800

Agency Worksheet - Revenues & Expenditures 2015-17 Biennium Mandated Payments Version: V - 01 - Agency Request Budget Cross Reference Number: 19800-200-00-00-00000

BDV001A - Agency Worksheet - Revenues & Expenditures

BDV001A

DESCRIPTION	2011-13 Actuals	2013-15 Leg Adopted Budget	2013-15 Emergency Boards	2013-15 Leg Approved Budget	2015-17 Base Budget	2015-17 Current Service Level
8000 General Fund	23,987	37,158	-	37,158	37,158	38,273
3400 Other Funds Ltd	272,128	-	-	-	-	
All Funds	296,115	37,158	-	37,158	37,158	38,273
4715 IT Expendable Property						
8000 General Fund	3,707	37,158	-	37,158	37,158	38,273
3400 Other Funds Ltd	33,972	-	-	-	-	
All Funds	37,679	37,158	-	37,158	37,158	38,273
TOTAL SERVICES & SUPPLIES						
8000 General Fund	10,701,431	10,115,691	684,475	10,800,166	10,800,166	11,139,453
3400 Other Funds Ltd	494,440	556,400	-	556,400	556,400	573,092
TOTAL SERVICES & SUPPLIES	\$11,195,871	\$10,672,091	\$684,475	\$11,356,566	\$11,356,566	\$11,712,54
CAPITAL OUTLAY						
5150 Telecommunications Equipment						
3400 Other Funds Ltd	6,770	-	-	-	-	
EXPENDITURES						
8000 General Fund	13,783,984	14,086,002	815,461	14,901,463	15,229,974	15,588,373
3400 Other Funds Ltd	525,255	594,752	512	595,264	642,633	660,444
Oldo Galeri dilea Ele	\$14,309,239	\$14,680,754	\$815,973	\$15,496,727	\$15,872,607	\$16,248,817

08/12/14 9:12 AM Page 82 of 103

Judicial Dept Agency Number: 19800

Agency Worksheet - Revenues & Expenditures 2015-17 Biennium

Mandated Payments

Version: V - 01 - Agency Request Budget Cross Reference Number: 19800-200-00-00-00000

DESCRIPTION	2011-13 Actuals	2013-15 Leg Adopted Budget	2013-15 Emergency Boards	2013-15 Leg Approved Budget	2015-17 Base Budget	2015-17 Current Service Level
8000 General Fund	(2,918)	-	-	-	-	-
ENDING BALANCE						
8000 General Fund	-	-	-	-	-	-
3400 Other Funds Ltd	584,946	15,581	-	15,581	504,031	486,220
TOTAL ENDING BALANCE	\$584,946	\$15,581	-	\$15,581	\$504,031	\$486,220
AUTHORIZED POSITIONS						
8150 Class/Unclass Positions	23	23	-	23	23	23
AUTHORIZED FTE POSITIONS						
8250 Class/Unclass FTE Positions	22.31	22.31	-	22.31	22.61	22.61

08/12/14 9:12 AM Page 83 of 103

Judicial Dept Agency Number: 19800

Agency Worksheet - Revenues & Expenditures 2015-17 Biennium

3rd Party Debt Collection

Version: V - 01 - Agency Request Budget Cross Reference Number: 19800-210-00-00-00000

DESCRIPTION	2011-13 Actuals	2013-15 Leg Adopted Budget	2013-15 Emergency Boards	2013-15 Leg Approved Budget	2015-17 Base Budget	2015-17 Current Service Level
REVENUE CATEGORIES						
GENERAL FUND APPROPRIATION						
0050 General Fund Appropriation						
8000 General Fund	12,274,840	11,206,706	304,845	11,511,551	11,511,551	11,856,898
REVENUES						
8000 General Fund	12,274,840	11,206,706	304,845	11,511,551	11,511,551	11,856,898
AVAILABLE REVENUES						
8000 General Fund	12,274,840	11,206,706	304,845	11,511,551	11,511,551	11,856,898
EXPENDITURES						
SERVICES & SUPPLIES						
4650 Other Services and Supplies						
8000 General Fund	12,219,995	11,445,907	65,644	11,511,551	11,511,551	11,856,898
4675 Undistributed (\$.\$.)						
8000 General Fund	-	(239,201)	239,201	-	-	-
TOTAL SERVICES & SUPPLIES						
8000 General Fund	12,219,995	11,206,706	304,845	11,511,551	11,511,551	11,856,898
TOTAL SERVICES & SUPPLIES	\$12,219,995	\$11,206,706	\$304,845	\$11,511,551	\$11,511,551	\$11,856,898
EXPENDITURES						
8000 General Fund	12,219,995	11,206,706	304,845	11,511,551	11,511,551	11,856,898
REVERSIONS						
08/12/14 9:12 AM		Page 84 of 103	1	BDV001A - A	lgency Worksheet - Re	venues & Expenditures BDV001A

Judicial Dept Agency Number: 19800

Agency Worksheet - Revenues & Expenditures 2015-17 Biennium Version: V - 01 - Agency Request Budget Cross Reference Number: 19800-210-00-00-00000

3rd Party Debt Collection

DESCRIPTION	2011-13 Actuals	2013-15 Leg Adopted Budget	2013-15 Emergency Boards	2013-15 Leg Approved Budget	2015-17 Base Budget	2015-17 Current Service Level
9900 Reversions						•
8000 General Fund	(54,845)	-	-	-	-	-
ENDING BALANCE						
8000 General Fund	-	-	-	-	-	-
TOTAL ENDING BALANCE	-	-	-	-	-	-

08/12/14 9:12 AM Page 85 of 103

Judicial Dept Agency Number: 19800

Agency Worksheet - Revenues & Expenditures

2015-17 Biennium

**External Pass-Throughs** 

Version: V - 01 - Agency Request Budget Cross Reference Number: 19800-220-00-00-00000

DESCRIPTION	2011-13 Actuals	2013-15 Leg Adopted Budget	2013-15 Emergency Boards	2013-15 Leg Approved Budget	2015-17 Base Budget	2015-17 Current Service Level
REVENUE CATEGORIES						
GENERAL FUND APPROPRIATION						
0050 General Fund Appropriation						
8000 General Fund	14,557,000	14,407,322	123,507	14,530,829	14,751,350	15,142,390
TRANSFERS IN						
1010 Transfer In - Intrafund						
3400 Other Funds Ltd	-	11,900,000	-	11,900,000	11,900,000	11,900,000
REVENUES						
8000 General Fund	14,557,000	14,407,322	123,507	14,530,829	14,751,350	15,142,390
3400 Other Funds Ltd	-	11,900,000	-	11,900,000	11,900,000	11,900,000
TOTAL REVENUES	\$14,557,000	\$26,307,322	\$123,507	\$26,430,829	\$26,651,350	\$27,042,390
AVAILABLE REVENUES						
8000 General Fund	14,557,000	14,407,322	123,507	14,530,829	14,751,350	15,142,390
3400 Other Funds Ltd	-	11,900,000	-	11,900,000	11,900,000	11,900,000
TOTAL AVAILABLE REVENUES	\$14,557,000	\$26,307,322	\$123,507	\$26,430,829	\$26,651,350	\$27,042,390
EXPENDITURES						
SPECIAL PAYMENTS						
6020 Dist to Counties						
8000 General Fund	-	14,424,768	50,000	14,474,768	14,474,768	14,857,511
6025 Dist to Other Gov Unit						
08/12/14 9:12 AM		Page 86 of 103	i	BDV001A - A	gency Worksheet - Re	venues & Expenditures BDV001A

Judicial Dept Agency Number: 19800

Agency Worksheet - Revenues & Expenditures 2015-17 Biennium

015-17 Biennium Cross Reference Number: 19800-220-00-00-00000

External Pass-Throughs

DESCRIPTION	2011-13 Actuals	2013-15 Leg Adopted Budget	2013-15 Emergency Boards	2013-15 Leg Approved Budget	2015-17 Base Budget	2015-17 Current Service Level
8000 General Fund	14,282,000	-	-	-	-	-
6030 Dist to Non-Gov Units						
8000 General Fund	275,000	276,582	-	276,582	276,582	284,879
3400 Other Funds Ltd	-	11,900,000	-	11,900,000	11,900,000	11,900,000
All Funds	275,000	12,176,582	-	12,176,582	12,176,582	12,184,879
6090 Undistributed (S.P.)						
8000 General Fund	-	(294,028)	73,507	(220,521)	-	-
TOTAL SPECIAL PAYMENTS						
8000 General Fund	14,557,000	14,407,322	123,507	14,530,829	14,751,350	15,142,390
3400 Other Funds Ltd	-	11,900,000	-	11,900,000	11,900,000	11,900,000
TOTAL SPECIAL PAYMENTS	\$14,557,000	\$26,307,322	\$123,507	\$26,430,829	\$26,651,350	\$27,042,390
EXPENDITURES						
8000 General Fund	14,557,000	14,407,322	123,507	14,530,829	14,751,350	15,142,390
3400 Other Funds Ltd	-	11,900,000	-	11,900,000	11,900,000	11,900,000
TOTAL EXPENDITURES	\$14,557,000	\$26,307,322	\$123,507	\$26,430,829	\$26,651,350	\$27,042,390
ENDING BALANCE						
8000 General Fund	-	-	-	-	-	-
3400 Other Funds Ltd	-	-	-	-	-	-
TOTAL ENDING BALANCE	-	-	-	-	-	-

08/12/14 9:12 AM Page 87 of 103

BDV001A - Agency Worksheet - Revenues & Expenditures
BDV001A

Version: V - 01 - Agency Request Budget

Judicial Dept Agency Number: 19800

Agency Worksheet - Revenues & Expenditures 2015-17 Biennium

State Court Facilities Security Account

Version: V - 01 - Agency Request Budget Cross Reference Number: 19800-400-00-00-00000

DESCRIPTION	2011-13 Actuals	2013-15 Leg Adopted Budget	2013-15 Emergency Boards	2013-15 Leg Approved Budget	2015-17 Base Budget	2015-17 Current Service Level
BEGINNING BALANCE						
0025 Beginning Balance						
3400 Other Funds Ltd	810,265	-	-	-	-	-
0030 Beginning Balance Adjustment						
3400 Other Funds Ltd	(3,642,127)	298,653	-	298,653	-	-
8800 General Fund Revenue	6,552,125	-	-	-	-	-
All Funds	2,909,998	298,653	-	298,653	-	-
TOTAL BEGINNING BALANCE						
3400 Other Funds Ltd	(2,831,862)	298,653	-	298,653	-	-
8800 General Fund Revenue	6,552,125	-	-	-	-	-
TOTAL BEGINNING BALANCE	\$3,720,263	\$298,653	-	\$298,653	-	-
REVENUE CATEGORIES						
GENERAL FUND APPROPRIATION						
0050 General Fund Appropriation						
8000 General Fund	-	-	-	-	33,747	-
LICENSES AND FEES						
0227 State Court Fees						
3400 Other Funds Ltd	591,306	-	-	-	-	-
INTEREST EARNINGS						
0605 Interest Income						
08/12/14 9:12 AM		Page 88 of 103		BDV001A - A	igency Worksheet - Re	venues & Expenditures BDV001A

Judicial Dept Agency Number: 19800

Agency Worksheet - Revenues & Expenditures 2015-17 Biennium Version: V - 01 - Agency Request Budget Cross Reference Number: 19800-400-00-00-00000

State Court Facilities Security Account

DESCRIPTION	2011-13 Actuals	2013-15 Leg Adopted Budget	2013-15 Emergency Boards	2013-15 Leg Approved Budget	2015-17 Base Budget	2015-17 Current Service Level
3400 Other Funds Ltd	45,949	-	-	-	-	-
TRANSFERS IN						
1150 Tsfr From Revenue, Dept of						
3400 Other Funds Ltd	9,843,214	9,374,580	41,347	9,415,927	9,807,016	6,471,244
REVENUES						
8000 General Fund	-	-	-	-	33,747	-
3400 Other Funds Ltd	10,480,469	9,374,580	41,347	9,415,927	9,807,016	6,471,244
TOTAL REVENUES	\$10,480,469	\$9,374,580	\$41,347	\$9,415,927	\$9,840,763	\$6,471,244
TRANSFERS OUT						
2060 Transfer to General Fund						
8800 General Fund Revenue	(6,552,125)	-	-	-	-	-
AVAILABLE REVENUES						
8000 General Fund	-	-	-	-	33,747	-
3400 Other Funds Ltd	7,648,607	9,673,233	41,347	9,714,580	9,807,016	6,471,244
TOTAL AVAILABLE REVENUES	\$7,648,607	\$9,673,233	\$41,347	\$9,714,580	\$9,840,763	\$6,471,244
EXPENDITURES						
PERSONAL SERVICES						
SALARIES & WAGES						
3110 Class/Unclass Sal. and Per Diem						
3400 Other Funds Ltd	302,537	509,040	33,709	542,749	637,200	637,200
08/12/14 9:12 AM		Page 89 of 103	ı	BDV001A - A	lgency Worksheet - Re	venues & Expenditures BDV001A

Judicial Dept Agency Number: 19800

Agency Worksheet - Revenues & Expenditures 2015-17 Biennium

State Court Facilities Security Account

Version: V - 01 - Agency Request Budget Cross Reference Number: 19800-400-00-00-00000

	DESCRIPTION	2011-13 Actuals	2013-15 Leg Adopted Budget	2013-15 Emergency Boards	2013-15 Leg Approved Budget	2015-17 Base Budget	2015-17 Current Service Level
3160	Temporary Appointments	•					
	3400 Other Funds Ltd	2,791	-	-	-	-	-
3170	Overtime Payments						
	3400 Other Funds Ltd	89	-	-	-	-	-
3190	All Other Differential						
	3400 Other Funds Ltd	12,329	-	-	-	-	-
TOTA	L SALARIES & WAGES						
	3400 Other Funds Ltd	317,746	509,040	33,709	542,749	637,200	637,200
TOTA	L SALARIES & WAGES	\$317,746	\$509,040	\$33,709	\$542,749	\$637,200	\$637,200
ОТНЕ	R PAYROLL EXPENSES						
3210	Empl. Rel. Bd. Assessments						
	3400 Other Funds Ltd	159	160	-	160	176	176
3220	Public Employees' Retire Cont						
	3400 Other Funds Ltd	77,149	74,675	4,857	79,532	100,614	100,614
3221	Pension Obligation Bond						
	8000 General Fund	-	30,759	-	30,759	30,759	-
	3400 Other Funds Ltd	32,042	-	-	-	-	39,436
	All Funds	32,042	30,759	-	30,759	30,759	39,436
3230	Social Security Taxes						
	3400 Other Funds Ltd	38,959	38,942	2,579	41,521	48,745	48,745
08/12/14 9:12 AM			Page 90 of 103	1	BDV001A - A	Agency Worksheet - Re	venues & Expenditures BDV001A

Judicial Dept Agency Number: 19800

Version: V - 01 - Agency Request Budget

Agency Worksheet - Revenues & Expenditures

2015-17 Biennium Cross Reference Number: 19800-400-00-00000

State Court Facilities Security Account

DESCRIPTION	2011-13 Actuals	2013-15 Leg Adopted Budget	2013-15 Emergency Boards	2013-15 Leg Approved Budget	2015-17 Base Budget	2015-17 Current Service Level
3250 Worker's Comp. Assess. (WCD)	'	'				
3400 Other Funds Ltd	196	236	-	236	276	276
3260 Mass Transit Tax						
8000 General Fund	-	2,988	-	2,988	2,988	
3400 Other Funds Ltd	3,076	-	202	202	202	3,823
All Funds	3,076	2,988	202	3,190	3,190	3,823
3270 Flexible Benefits						
3400 Other Funds Ltd	122,582	135,120	-	135,120	142,560	142,560
TOTAL OTHER PAYROLL EXPENSES						
8000 General Fund	-	33,747	-	33,747	33,747	
3400 Other Funds Ltd	274,163	249,133	7,638	256,771	292,573	335,630
TOTAL OTHER PAYROLL EXPENSES	\$274,163	\$282,880	\$7,638	\$290,518	\$326,320	\$335,630
P.S. BUDGET ADJUSTMENTS						
3465 Reconciliation Adjustment						
8000 General Fund	-	(15,419)	-	(15,419)	-	
3400 Other Funds Ltd	-	37,817	-	37,817	-	
All Funds	-	22,398	-	22,398	-	
3991 PERS Policy Adjustment						
8000 General Fund	-	(18,328)	-	(18,328)	-	-
TOTAL P.S. BUDGET ADJUSTMENTS						
/14 AM		Page 91 of 103		BDV001A - A	lgency Worksheet - Re	venues & Expenditur

Agency Number: 19800 Judicial Dept

Agency Worksheet - Revenues & Expenditures 2015-17 Biennium

State Court Facilities Security Account

Version: V - 01 - Agency Request Budget Cross Reference Number: 19800-400-00-00-00000

DESCRIPTION	2011-13 Actuals	2013-15 Leg Adopted Budget	2013-15 Emergency Boards	2013-15 Leg Approved Budget	2015-17 Base Budget	2015-17 Current Service Level
8000 General Fund	-	(33,747)	-	(33,747)	-	-
3400 Other Funds Ltd	-	37,817	-	37,817	-	-
TOTAL P.S. BUDGET ADJUSTMENTS	-	\$4,070	-	\$4,070	-	-
TOTAL PERSONAL SERVICES						
8000 General Fund	-	-	-	-	33,747	-
3400 Other Funds Ltd	591,909	795,990	41,347	837,337	929,773	972,830
TOTAL PERSONAL SERVICES	\$591,909	\$795,990	\$41,347	\$837,337	\$963,520	\$972,830
SERVICES & SUPPLIES						
4100 Instate Travel						
3400 Other Funds Ltd	50,616	-	-	-	-	-
4125 Out of State Travel						
3400 Other Funds Ltd	1,387	-	-	-	-	-
4150 Employee Training						
3400 Other Funds Ltd	28,885	-	-	-	-	-
4175 Office Expenses						
3400 Other Funds Ltd	26,000	-	-	-	-	-
4200 Telecommunications						
3400 Other Funds Ltd	259,197	-	-	-	-	-
4275 Publicity and Publications						
3400 Other Funds Ltd	1,020	-	-	-	-	-
08/12/14	Page 92 of 103 BDV001A - Agency Worksheet - Revenues & Expendit					venues & Expenditures

9:12 AM

BDV001A

Judicial Dept Agency Number: 19800

Agency Worksheet - Revenues & Expenditures 2015-17 Biennium

State Court Facilities Security Account

Version: V - 01 - Agency Request Budget Cross Reference Number: 19800-400-00-00-00000

BDV001A

DESCRIPTION	2011-13 Actuals	2013-15 Leg Adopted Budget	2013-15 Emergency Boards	2013-15 Leg Approved Budget	2015-17 Base Budget	2015-17 Current Service Level
4300 Professional Services						
3400 Other Funds Ltd	1,829,995	-	-	-	-	-
4315 IT Professional Services						
3400 Other Funds Ltd	-	2,362,463	-	2,362,463	2,362,463	2,440,424
4400 Dues and Subscriptions						
3400 Other Funds Ltd	1,247	-	-	-	-	-
4425 Facilities Rental and Taxes						
3400 Other Funds Ltd	3,678	-	-	-	-	-
4450 Fuels and Utilities						
3400 Other Funds Ltd	875	-	-	-	-	-
4475 Facilities Maintenance						
3400 Other Funds Ltd	10,820	-	-	-	-	-
4700 Expendable Prop 250 - 5000						
3400 Other Funds Ltd	4,615	-	-	-	-	-
4715 IT Expendable Property						
3400 Other Funds Ltd	17,337	-	-	-	-	-
TOTAL SERVICES & SUPPLIES						
3400 Other Funds Ltd	2,235,652	2,362,463	-	2,362,463	2,382,463	2,440,424
TOTAL SERVICES & SUPPLIES	\$2,235,652	\$2,362,463	-	\$2,362,463	\$2,362,463	\$2,440,424
CAPITAL OLITLAY						

CAPITAL OUTLAY

08/12/14 BDV001A - Agency Worksheet - Revenues & Expenditures Page 93 of 103 9:12 AM

Judicial Dept Agency Number: 19800

Agency Worksheet - Revenues & Expenditures 2015-17 Biennium

State Court Facilities Security Account

DESCRIPTION	2011-13 Actuals	2013-15 Leg Adopted Budget	2013-15 Emergency Boards	2013-15 Leg Approved Budget	2015-17 Base Budget	2015-17 Current Service Level
5350 Industrial and Heavy Equipment	'					
3400 Other Funds Ltd	20,683	-	-	-	-	-
5550 Data Processing Software						
3400 Other Funds Ltd	-	8,804	-	8,804	8,804	9,068
5800 Professional Services						
3400 Other Funds Ltd	-	3,545,858	-	3,545,858	3,545,858	-
TOTAL CAPITAL OUTLAY						
3400 Other Funds Ltd	20,683	3,554,662	-	3,554,662	3,554,682	9,068
TOTAL CAPITAL OUTLAY	\$20,683	\$3,554,662	-	\$3,554,662	\$3,554,662	\$9,068
SPECIAL PAYMENTS						
6020 Dist to Counties						
3400 Other Funds Ltd	-	2,960,118	-	2,980,118	2,960,118	3,048,922
6025 Dist to Other Gov Unit						
3400 Other Funds Ltd	4,701,919	-	-	-	-	-
TOTAL SPECIAL PAYMENTS						
3400 Other Funds Ltd	4,701,919	2,960,118	-	2,980,118	2,960,118	3,048,922
TOTAL SPECIAL PAYMENTS	\$4,701,919	\$2,960,118	-	\$2,960,118	\$2,960,118	\$3,048,922
EXPENDITURES						
8000 General Fund	-	-	-	-	33,747	-
3400 Other Funds Ltd	7,550,163	9,673,233	41,347	9,714,580	9,807,016	6,471,244
08/12/14 9:12 AM						venues & Expenditures BDV001A

Judicial Dept Agency Number: 19800

Agency Worksheet - Revenues & Expenditures 2015-17 Biennium

Cross Reference Number: 19800-400-00-00-00000

Version: V - 01 - Agency Request Budget

State Court Facilities Security Account

DESCRIPTION	2011-13 Actuals	2013-15 Leg Adopted Budget	2013-15 Emergency Boards	2013-15 Leg Approved Budget	2015-17 Base Budget	2015-17 Current Service Level
TOTAL EXPENDITURES	\$7,550,163	\$9,673,233	<b>\$</b> 41,347	\$9,714,580	\$9,840,763	\$6,471,244
ENDING BALANCE						
8000 General Fund	-	-	-	-	-	-
3400 Other Funds Ltd	98,444	-	-	-	-	-
TOTAL ENDING BALANCE	\$98,444	-	-	-	-	-
AUTHORIZED POSITIONS						
8150 Class/Unclass Positions	4	4	-	4	4	4
AUTHORIZED FTE POSITIONS						
8250 Class/Unclass FTE Positions	4.00	4.00	-	4.00	4.00	4.00

08/12/14 9:12 AM Page 95 of 103

BDV001A - Agency Worksheet - Revenues & Expenditures BDV001A

Judicial Dept Agency Number: 19800

Agency Worksheet - Revenues & Expenditures 2015-17 Biennium Version: V - 01 - Agency Request Budget Cross Reference Number: 19800-500-00-00-00000

eCourt Program

DESCRIPTION	2011-13 Actuals	2013-15 Leg Adopted Budget	2013-15 Emergency Boards	2013-15 Leg Approved Budget	2015-17 Base Budget	2015-17 Current Service Level
BEGINNING BALANCE	•					
0025 Beginning Balance						
3400 Other Funds Ltd	5,138,767	173,467	-	173,467	5,876,215	5,876,215
0030 Beginning Balance Adjustment						
3400 Other Funds Ltd	9,051,754	(173,467)	-	(173,467)	-	-
TOTAL BEGINNING BALANCE						
3400 Other Funds Ltd	14,190,521	-	-	-	5,876,215	5,876,215
TOTAL BEGINNING BALANCE	\$14,190,521	-	-	-	\$5,876,215	\$5,876,215
REVENUE CATEGORIES						
GENERAL FUND APPROPRIATION						
0050 General Fund Appropriation						
8000 General Fund	1,908,357	1,752,893	405,841	2,158,734	2,158,734	2,228,661
BOND SALES						
0555 General Fund Obligation Bonds						
3400 Other Funds Ltd	19,733,408	24,324,682	456,254	24,780,936	24,780,936	-
INTEREST EARNINGS						
0605 Interest Income						
3400 Other Funds Ltd	161,651	-	-	-	-	-
REVENUES						
8000 General Fund	1,906,357	1,752,893	405,841	2,158,734	2,158,734	2,228,661
08/12/14 9:12 AM	Page 96 of 103 BDV001A - Agency Worksheet - Revenues & Expend BDV					

Judicial Dept Agency Number: 19800

Agency Worksheet - Revenues & Expenditures 2015-17 Biennium eCourt Program Version: V - 01 - Agency Request Budget Cross Reference Number: 19800-500-00-00-00000

DESCRIPTION	2011-13 Actuals	2013-15 Leg Adopted Budget	2013-15 Emergency Boards	2013-15 Leg Approved Budget	2015-17 Base Budget	2015-17 Current Service Level
3400 Other Funds Ltd	19,895,059	24,324,682	456,254	24,780,936	24,780,936	-
TOTAL REVENUES	\$21,801,416	\$26,077,575	\$862,095	\$26,939,670	\$26,939,670	\$2,228,661
AVAILABLE REVENUES						
8000 General Fund	1,906,357	1,752,893	405,841	2,158,734	2,158,734	2,228,661
3400 Other Funds Ltd	34,085,580	24,324,682	456,254	24,780,936	30,657,151	5,876,215
TOTAL AVAILABLE REVENUES	\$35,991,937	\$26,077,575	\$862,095	\$26,939,670	\$32,815,885	\$8,104,876
EXPENDITURES						
PERSONAL SERVICES						
SALARIES & WAGES						
3110 Class/Unclass Sal. and Per Diem						
3400 Other Funds Ltd	4,034,358	5,298,473	94,798	5,393,271	-	-
3160 Temporary Appointments						
3400 Other Funds Ltd	195,502	-	-	-	-	-
3170 Overtime Payments						
3400 Other Funds Ltd	5,063	-	-	-	-	-
3190 All Other Differential						
3400 Other Funds Ltd	81,973	-	-	-	-	-
TOTAL SALARIES & WAGES						
3400 Other Funds Ltd	4,316,896	5,298,473	94,798	5,393,271	-	-
TOTAL SALARIES & WAGES	\$4,316,896	\$5,298,473	\$94,798	\$5,393,271	-	-

08/12/14 9:12 AM Page 97 of 103

BDV001A - Agency Worksheet - Revenues & Expenditures BDV001A

Judicial Dept Agency Number: 19800

Agency Worksheet - Revenues & Expenditures 2015-17 Biennium eCourt Program Version: V - 01 - Agency Request Budget Cross Reference Number: 19800-500-00-00-00000

	DESCRIPTION	2011-13 Actuals	2013-15 Leg Adopted Budget	2013-15 Emergency Boards	2013-15 Leg Approved Budget	2015-17 Base Budget	2015-17 Current Service Level
ОТНЕ	ER PAYROLL EXPENSES					,	
3210	Empl. Rel. Bd. Assessments						
	3400 Other Funds Ltd	1,189	1,558	-	1,558	-	-
3220	Public Employees' Retire Cont						
	3400 Other Funds Ltd	582,635	777,285	13,284	790,569	-	-
3221	Pension Obligation Bond						
	3400 Other Funds Ltd	246,140	-	321,242	321,242	321,242	-
3230	Social Security Taxes						
	3400 Other Funds Ltd	324,747	405,334	7,252	412,586	-	-
3250	Worker's Comp. Assess. (WCD)						
	3400 Other Funds Ltd	1,545	2,297	-	2,297	-	-
3260	Mass Transit Tax						
	3400 Other Funds Ltd	24,115	-	-	-	-	-
3270	Flexible Benefits						
	3400 Other Funds Ltd	854,469	1,349,205	19,678	1,368,883	-	-
3280	Other OPE						
	3400 Other Funds Ltd	-	671,046	-	671,046	671,046	-
TOTA	L OTHER PAYROLL EXPENSES						
	3400 Other Funds Ltd	2,034,840	3,206,725	361,456	3,568,181	992,288	-
TOTA	L OTHER PAYROLL EXPENSES	\$2,034,840	\$3,206,725	\$361,456	\$3,568,181	\$992,288	-

08/12/14 9:12 AM Page 98 of 103

BDV001A - Agency Worksheet - Revenues & Expenditures
BDV001A

Judicial Dept Agency Number: 19800

Agency Worksheet - Revenues & Expenditures 2015-17 Biennium eCourt Program

DESCRIPTION	2011-13 Actuals	2013-15 Leg Adopted Budget	2013-15 Emergency Boards	2013-15 Leg Approved Budget	2015-17 Base Budget	2015-17 Current Service Level	
P.S. BUDGET ADJUSTMENTS	•						
3465 Reconciliation Adjustment							
3400 Other Funds Ltd	-	233,135	-	233,135	-	-	
3991 PERS Policy Adjustment							
3400 Other Funds Ltd	-	(190,767)	-	(190,767)	-	-	
TOTAL P.S. BUDGET ADJUSTMENTS							
3400 Other Funds Ltd	-	42,368	-	42,368	-	-	
TOTAL P.S. BUDGET ADJUSTMENTS	-	\$42,368	-	\$42,368	-	-	
TOTAL PERSONAL SERVICES							
3400 Other Funds Ltd	6,351,736	8,547,566	456,254	9,003,820	992,288	-	
TOTAL PERSONAL SERVICES	\$6,351,736	\$8,547,566	\$456,254	\$9,003,820	\$992,288	-	
SERVICES & SUPPLIES							
4100 Instate Travel							
8000 General Fund	43,232	-	-	-	-	-	
3400 Other Funds Ltd	172,764	549,656	-	549,656	549,656	-	
All Funds	215,996	549,656	-	549,656	549,656	-	
4125 Out of State Travel							
8000 General Fund	76	-	-	-	-	-	
3400 Other Funds Ltd	1,141	-	-	-	-	-	
All Funds	1,217	-	-	-	-	-	
08/12/14 9:12 AM							

Judicial Dept Agency Number: 19800

Agency Worksheet - Revenues & Expenditures 2015-17 Biennium eCourt Program

	DESCRIPTION	2011-13 Actuals	2013-15 Leg Adopted Budget	2013-15 Emergency Boards	2013-15 Leg Approved Budget	2015-17 Base Budget	2015-17 Current Service Level
4150	Employee Training	•					
	8000 General Fund	4,565	-	-	-	-	-
	3400 Other Funds Ltd	47,344	24,000	-	24,000	24,000	-
	All Funds	51,909	24,000	-	24,000	24,000	-
4175	Office Expenses						
	8000 General Fund	15,002	-	-	-	-	-
	3400 Other Funds Ltd	7,658	125,664	-	125,664	125,684	-
	All Funds	22,660	125,664	-	125,664	125,684	-
4200	Telecommunications						
	3400 Other Funds Ltd	20,557	16,800	-	16,800	16,800	-
4250	Data Processing						
	8000 General Fund	199,417	474,609	-	474,609	437,194	450,310
	3400 Other Funds Ltd	26,929	-	-	-	-	-
	All Funds	226,346	474,609	-	474,609	437,194	450,310
4275	Publicity and Publications						
	3400 Other Funds Ltd	716	-	-	-	-	-
4300	Professional Services						
	3400 Other Funds Ltd	73,165	60,000	-	60,000	60,000	-
4315	IT Professional Services						
	8000 General Fund	1,197,458	1,315,699	405,841	1,721,540	1,721,540	1,778,351
8/12/14 :12 AM							venues & Expenditures BDV001A

Judicial Dept Agency Number: 19800

Agency Worksheet - Revenues & Expenditures 2015-17 Biennium eCourt Program

	DESCRIPTION	2011-13 Actuals	2013-15 Leg Adopted Budget	2013-15 Emergency Boards	2013-15 Leg Approved Budget	2015-17 Base Budget	2015-17 Current Service Level
3	3400 Other Funds Ltd	10,444,481	9,231,143	-	9,231,143	9,231,143	
Α	All Funds	11,641,939	10,546,842	405,841	10,952,683	10,952,683	1,778,351
4325 A	Attorney General						
3	3400 Other Funds Ltd	8,723	-	-	-	-	
4425 F	Facilities Rental and Taxes						
3	3400 Other Funds Ltd	455,466	789,652	-	789,652	789,652	
4650 (	Other Services and Supplies						
8	3000 General Fund	6,382	-	-	-	-	
3	3400 Other Funds Ltd	620	-	-	-	-	
Α	All Funds	7,002	-	-	-	-	
4675 l	Undistributed (S.S.)						
8	3000 General Fund	-	(37,415)	-	(37,415)	-	
4700 E	Expendable Prop 250 - 5000						
3	3400 Other Funds Ltd	1,755	-	-	-	-	
4715 I	IT Expendable Property						
8	3000 General Fund	14,133	-	-	-	-	
3	3400 Other Funds Ltd	8,310,389	1,617,583	-	1,617,583	1,617,583	
A	All Funds	8,324,522	1,617,583	-	1,617,583	1,617,583	
TOTAL	SERVICES & SUPPLIES						
8	3000 General Fund	1,480,265	1,752,893	405,841	2,158,734	2,158,734	2,228,661
2/14 Page 101 of 103 BDV001A - Agency Worksheet - Revenues 8 AM					venues & Expenditur BDV00		

Judicial Dept Agency Number: 19800

Agency Worksheet - Revenues & Expenditures 2015-17 Biennium eCourt Program

DESCRIPTION	2011-13 Actuals	2013-15 Leg Adopted Budget	2013-15 Emergency Boards	2013-15 Leg Approved Budget	2015-17 Base Budget	2015-17 Current Service Level
3400 Other Funds Ltd	19,571,708	12,414,498	-	12,414,498	12,414,498	-
TOTAL SERVICES & SUPPLIES	\$21,051,973	\$14,167,391	\$405,841	\$14,573,232	\$14,573,232	\$2,228,661
CAPITAL OUTLAY						
5150 Telecommunications Equipment						
3400 Other Funds Ltd	22,794	-	-	-	-	-
5350 Industrial and Heavy Equipment						
3400 Other Funds Ltd	5,751	-	-	-	-	-
5550 Data Processing Software						
3400 Other Funds Ltd	-	3,136,881	-	3,136,881	3,136,881	-
5600 Data Processing Hardware						
8000 General Fund	20,250	-	-	-	-	-
3400 Other Funds Ltd	180,964	-	-	-	-	-
All Funds	201,214	-	-	-	-	-
TOTAL CAPITAL OUTLAY						
8000 General Fund	20,250	-	-	-	-	-
3400 Other Funds Ltd	209,509	3,136,881	-	3,136,881	3,136,881	-
TOTAL CAPITAL OUTLAY	\$229,759	\$3,136,881	-	\$3,136,881	\$3,136,881	-
EXPENDITURES						
8000 General Fund	1,500,515	1,752,893	405,841	2,158,734	2,158,734	2,228,661
3400 Other Funds Ltd	26,132,953	24,098,945	456,254	24,555,199	16,543,667	-
08/12/14 9:12 AM		Page 102 of 10	3	BDV001A - A	Agency Worksheet - Re	venues & Expenditures BDV001/

Judicial Dept Agency Number: 19800

Agency Worksheet - Revenues & Expenditures 2015-17 Biennium eCourt Program Version: V - 01 - Agency Request Budget Cross Reference Number: 19800-500-00-00-00000

DESCRIPTION	2011-13 Actuals	2013-15 Leg Adopted Budget	2013-15 Emergency Boards	2013-15 Leg Approved Budget	2015-17 Base Budget	2015-17 Current Service Level
TOTAL EXPENDITURES	\$27,633,468	\$25,851,838	\$862,095	\$26,713,933	\$18,702,401	\$2,228,661
REVERSIONS						
9900 Reversions						
8000 General Fund	(405,842)	-	-	-	-	-
ENDING BALANCE						
8000 General Fund	-	-	-	-	-	-
3400 Other Funds Ltd	7,952,627	225,737	-	225,737	14,113,484	5,876,215
TOTAL ENDING BALANCE	\$7,952,627	\$225,737	-	\$225,737	\$14,113,484	\$5,876,215
AUTHORIZED POSITIONS						
8150 Class/Unclass Positions	35	40	-	40	-	-
AUTHORIZED FTE POSITIONS						
8250 Class/Unclass FTE Positions	32.41	37.96	-	37.96	-	-

08/12/14 9:12 AM Page 103 of 103

BDV001A - Agency Worksheet - Revenues & Expenditures
BDV001A

#### BDV002A - Detail Revenues and Expenditures - Requested Budget (Agency/SCR)

Judicial Dept Agency Number: 19800

Detail Revenues & Expenditures - Requested Budget 2015-17 Biennium

Version: V - 01 - Agency Request Budget Cross Reference Number: 19800-000-00-00-00000

Judicial Dept

Description	2015-17 Base Budget	Essential Packages	2015-17 Current Service Level	Policy Packages	2015-17 Agency Request Budget
BEGINNING BALANCE	<u> </u>		'		
0025 Beginning Balance					
3400 Other Funds Ltd	13,837,204	-	13,837,204	-	13,837,204
REVENUE CATEGORIES					
GENERAL FUND APPROPRIATION					
0050 General Fund Appropriation					
8000 General Fund	402,875,001	3,105,689	405,980,690	17,738,706	423,719,396
8030 General Fund Debt Svc	24,156,428	_	24,156,428	6,760,505	30,916,933
All Funds	427,031,429	3,105,689	430,137,118	24,499,211	454,636,329
LICENSES AND FEES					
0205 Business Lic and Fees					
3400 Other Funds Ltd	70,416	-	70,416	-	70,416
0227 State Court Fees					
3400 Other Funds Ltd	20,192,678	-	20,192,678	-	20,192,678
8800 General Fund Revenue	123,942,908	-	123,942,908	-	123,942,908
All Funds	144,135,586	-	144,135,586	-	144,135,586
TOTAL LICENSES AND FEES					
3400 Other Funds Ltd	20,263,094	-	20,263,094	-	20,263,094
8800 General Fund Revenue	123,942,908	-	123,942,908	-	123,942,908
TOTAL LICENSES AND FEES	\$144,206,002	-	\$144,206,002	-	\$144,206,002
CHARGES FOR SERVICES					
0410 Charges for Services					
3400 Other Funds Ltd	3,581,000	-	3,561,000	-	3,561,000
8/12/14	Page 1 of 62		BDV002A - Detail Rev	enues & Expenditure	s - Requested Budge
:12 AM					BDV002/

Judicial Dept Agency Number: 19800

Detail Revenues & Expenditures - Requested Budget 2015-17 Biennium

Judicial Dept

Policy Packages	2015-17 Agency Request Budget
•	
-	117,710,157
19,779,025	19,779,025
47,595,000	47,595,000
67,374,025	67,374,025
-	715,000
-	496,248
2,975,000	3,609,522
2,975,000	4,105,770
340,000	1,598,284
venues & Expenditure	es - Requested Budge
ver	nues & Expenditure

Judicial Dept Agency Number: 19800

Detail Revenues & Expenditures - Requested Budget 2015-17 Biennium

Judicial Dept

Version: V - 01 - Agency Request Budget Cross Reference Number: 19800-000-00-00-00000

Description	2015-17 Base Budget	Essential Packages	2015-17 Current Service Level	Policy Packages	2015-17 Agency Request Budget
3400 Other Funds Ltd	15,985,520	-	15,985,520	-	15,985,520
1050 Transfer In Other					
3400 Other Funds Ltd	-	-	-	6,149,028	6,149,028
1100 Tsfr From Human Svcs, Dept of					
3400 Other Funds Ltd	1,870,062	-	1,870,062	-	1,870,062
1107 Tsfr From Administrative Svcs					
3400 Other Funds Ltd	2,368,040	-	2,368,040	-	2,368,040
1150 Tsfr From Revenue, Dept of					
3400 Other Funds Ltd	9,807,016	(3,335,772)	6,471,244	-	6,471,244
1404 Tsfr From Public Def Svcs Comm					
3400 Other Funds Ltd	3,168,756	-	3,168,756	-	3,168,756
TOTAL TRANSFERS IN					
3400 Other Funds Ltd	33,199,394	(3,335,772)	29,863,622	6,149,028	36,012,650
TOTAL REVENUES					
8000 General Fund	402,875,001	3,105,689	405,980,690	17,738,706	423,719,396
8030 General Fund Debt Svc	24,156,428	-	24,156,428	6,760,505	30,916,933
3020 Other Funds Cap Construction	-	-	-	19,779,025	19,779,025
3400 Other Funds Ltd	202,225,671	(28,982,028)	173,243,643	56,719,028	229,962,671
8800 General Fund Revenue	123,942,908	-	123,942,908	-	123,942,908
6400 Federal Funds Ltd	1,258,284	-	1,258,284	340,000	1,598,284
TOTAL REVENUES	\$754,458,292	(\$25,876,339)	\$728,581,953	\$101,337,264	\$829,919,217

TRANSFERS OUT

2010 Transfer Out - Intrafund

08/12/14 9:12 AM Page 3 of 62

Judicial Dept Agency Number: 19800

Detail Revenues & Expenditures - Requested Budget 2015-17 Biennium

**Judicial Dept** 

Description	2015-17 Base Budget	Essential Packages	2015-17 Current Service Level	Policy Packages	2015-17 Agency Request Budget
3400 Other Funds Ltd	(15,985,520)	-	(15,985,520)	-	(15,985,520)
2060 Transfer to General Fund					
8800 General Fund Revenue	(123,942,908)	-	(123,942,908)	-	(123,942,908)
2070 Transfer to Cities					
3400 Other Funds Ltd	(24,399,425)	-	(24,399,425)	-	(24,399,425)
2080 Transfer to Counties					
3400 Other Funds Ltd	(7,611,275)	-	(7,611,275)	-	(7,611,275
2150 Tsfr To Revenue, Dept of					
3400 Other Funds Ltd	(85,699,457)	-	(85,699,457)	-	(85,699,457
2404 Tsfr To Public Def Svcs Comm					
3400 Other Funds Ltd	(3,705,255)	-	(3,705,255)	-	(3,705,255
TOTAL TRANSFERS OUT					
3400 Other Funds Ltd	(137,400,932)	-	(137,400,932)	-	(137,400,932
8800 General Fund Revenue	(123,942,908)	-	(123,942,908)	-	(123,942,908
TOTAL TRANSFERS OUT	(\$261,343,840)	-	(\$261,343,840)	-	(\$261,343,840
AVAILABLE REVENUES					
8000 General Fund	402,875,001	3,105,689	405,980,690	17,738,706	423,719,396
8030 General Fund Debt Svc	24,156,428	-	24,156,428	6,760,505	30,916,933
3020 Other Funds Cap Construction	-	-	-	19,779,025	19,779,025
3400 Other Funds Ltd	78,661,943	(28,982,028)	49,679,915	56,719,028	106,398,943
6400 Federal Funds Ltd	1,258,284	-	1,258,284	340,000	1,598,284
TOTAL AVAILABLE REVENUES	\$506,951,656	(\$25,876,339)	\$481,075,317	\$101,337,264	\$582,412,581
EXPENDITURES					
8/12/14	Page 4 of 62		BDV002A - Detail Rev	enues & Expenditure	
12 AM					BDV002

Judicial Dept Agency Number: 19800

Detail Revenues & Expenditures - Requested Budget 2015-17 Biennium

Version: V - 01 - Agency Request Budget Cross Reference Number: 19800-000-00-00-00000

**Judicial Dept** 

Description	2015-17 Base Budget	Essential Packages	2015-17 Current Service Level	Policy Packages	2015-17 Agency Request Budget
PERSONAL SERVICES					•
SALARIES & WAGES					
3110 Class/Unclass Sal. and Per Diem					
8000 General Fund	207,479,556	-	207,479,556	6,333,164	213,812,720
3400 Other Funds Ltd	7,135,824	-	7,135,824	5,255,744	12,391,568
6400 Federal Funds Ltd	206,136	-	206,136	-	206,136
All Funds	214,821,516	-	214,821,516	11,588,908	226,410,424
3160 Temporary Appointments					
8000 General Fund	954,014	28,621	982,635	-	982,635
3400 Other Funds Ltd	247,406	7,422	254,828	175,000	429,828
6400 Federal Funds Ltd	1,067	32	1,099	-	1,099
All Funds	1,202,487	36,075	1,238,562	175,000	1,413,562
3190 All Other Differential					
8000 General Fund	1,247,148	37,416	1,284,564	-	1,284,564
3400 Other Funds Ltd	178,833	5,365	184,198	-	184,198
All Funds	1,425,981	42,781	1,468,762	-	1,468,762
TOTAL SALARIES & WAGES					
8000 General Fund	209,680,718	66,037	209,746,755	6,333,164	216,079,919
3400 Other Funds Ltd	7,562,063	12,787	7,574,850	5,430,744	13,005,594
6400 Federal Funds Ltd	207,203	32	207,235	-	207,235
TOTAL SALARIES & WAGES	\$217,449,984	\$78,856	\$217,528,840	\$11,763,908	\$229,292,748

OTHER PAYROLL EXPENSES

3210 Empl. Rel. Bd. Assessments

08/12/14 9:12 AM Page 5 of 62

Judicial Dept Agency Number: 19800

Detail Revenues & Expenditures - Requested Budget 2015-17 Biennium Judicial Dept Version: V - 01 - Agency Request Budget Cross Reference Number: 19800-000-00-00-00000

BDV002A

Description	2015-17 Base Budget	Essential Packages	2015-17 Current Service Level	Policy Packages	2015-17 Agenc Request Budget
8000 General Fund	65,745	-	65,745	3,033	68,778
3400 Other Funds Ltd	2,719	-	2,719	2,596	5,315
6400 Federal Funds Ltd	88	-	88	-	88
All Funds	68,552	-	68,552	5,629	74,181
3220 Public Employees' Retire Cont					
8000 General Fund	36,005,634	5,908	36,011,542	1,011,702	37,023,244
3400 Other Funds Ltd	1,154,989	847	1,155,836	829,884	1,985,720
6400 Federal Funds Ltd	32,549	-	32,549	-	32,549
All Funds	37,193,172	6,755	37,199,927	1,841,586	39,041,513
3221 Pension Obligation Bond					
8000 General Fund	9,388,642	518,481	9,907,123	-	9,907,123
3400 Other Funds Ltd	820,473	(367,440)	453,033	-	453,033
6400 Federal Funds Ltd	12,824	(66)	12,758	-	12,758
All Funds	10,221,939	150,975	10,372,914	-	10,372,914
3230 Social Security Taxes					
8000 General Fund	15,980,660	5,053	15,985,713	484,486	16,470,199
3400 Other Funds Ltd	578,510	978	579,488	415,450	994,938
6400 Federal Funds Ltd	15,852	2	15,854	-	15,854
All Funds	16,575,022	6,033	16,581,055	899,936	17,480,991
3240 Unemployment Assessments					
8000 General Fund	711,266	21,338	732,604	-	732,604
3250 Worker's Comp. Assess. (WCD)					
8000 General Fund	116,484	-	116,484	4,812	121,296
1	Page 6 of 62		BDV002A - Detail Reve	enues & Expenditure	s - Requested Budg

2015-17 Chief Justice's Recommended Budget

9:12 AM

Judicial Dept Agency Number: 19800

Detail Revenues & Expenditures - Requested Budget 2015-17 Biennium

Cross Reference Number: 19800-000-00-00-00000

Version: V - 01 - Agency Request Budget

**Judicial Dept** 

Description	2015-17 Base Budget	Essential Packages	2015-17 Current Service Level	Policy Packages	2015-17 Agency Request Budget
3400 Other Funds Ltd	4,264	-	4,264	4,071	8,335
6400 Federal Funds Ltd	138	-	138	-	138
All Funds	120,886	-	120,886	8,883	129,769
3260 Mass Transit Tax					
8000 General Fund	894,264	20,112	914,376	-	914,376
3400 Other Funds Ltd	38,678	3,464	42,142	-	42,142
All Funds	932,942	23,576	956,518	-	956,518
3270 Flexible Benefits					
8000 General Fund	59,984,255	-	59,984,255	2,503,425	62,487,680
3400 Other Funds Ltd	2,192,545	-	2,192,545	2,126,760	4,319,305
6400 Federal Funds Ltd	69,360	-	69,360	-	69,360
All Funds	62,246,160	-	62,246,160	4,630,185	66,876,345
3280 Other OPE					
8000 General Fund	2,730,717	(2,571,144)	159,573	5,859,049	6,018,622
3400 Other Funds Ltd	671,046	(671,046)	-	320,340	320,340
6400 Federal Funds Ltd	344,371	10,331	354,702	255,000	609,702
All Funds	3,746,134	(3,231,859)	514,275	6,434,389	6,948,664
TOTAL OTHER PAYROLL EXPENSES					
8000 General Fund	125,877,667	(2,000,252)	123,877,415	9,866,507	133,743,922
3400 Other Funds Ltd	5,463,224	(1,033,197)	4,430,027	3,699,101	8,129,128
6400 Federal Funds Ltd	475,182	10,267	485,449	255,000	740,449
TOTAL OTHER PAYROLL EXPENSES	\$131,816,073	(\$3,023,182)	\$128,792,891	\$13,820,608	\$142,613,499

P.S. BUDGET ADJUSTMENTS

08/12/14 9:12 AM Page 7 of 62

Judicial Dept Agency Number: 19800

Detail Revenues & Expenditures - Requested Budget 2015-17 Biennium

Judicial Dept

Description	2015-17 Base Budget	Essential Packages	2015-17 Current Service Level	Policy Packages	2015-17 Agency Request Budget
3455 Vacancy Savings					•
8000 General Fund	(17,011)	-	(17,011)	-	(17,011)
TOTAL PERSONAL SERVICES					
8000 General Fund	335,541,374	(1,934,215)	333,607,159	16,199,671	349,806,830
3400 Other Funds Ltd	13,025,287	(1,020,410)	12,004,877	9,129,845	21,134,722
6400 Federal Funds Ltd	682,385	10,299	692,684	255,000	947,684
TOTAL PERSONAL SERVICES	\$349,249,046	(\$2,944,326)	\$346,304,720	\$25,584,516	\$371,889,236
SERVICES & SUPPLIES					
4100 Instate Travel					
8000 General Fund	551,051	16,532	567,583	494,534	1,062,117
3400 Other Funds Ltd	597,506	(548,220)	49,286	505,632	554,918
6400 Federal Funds Ltd	42,000	1,260	43,260	25,000	68,260
All Funds	1,190,557	(530,428)	660,129	1,025,166	1,685,295
4125 Out of State Travel					
8000 General Fund	37,274	1,119	38,393	10,000	48,393
3400 Other Funds Ltd	746	22	768	-	768
6400 Federal Funds Ltd	34	1	35	-	35
All Funds	38,054	1,142	39,196	10,000	49,196
4150 Employee Training					
8000 General Fund	542,874	16,287	559,161	282,736	841,897
3400 Other Funds Ltd	133,647	(20,710)	112,937	2,800	115,737
6400 Federal Funds Ltd	54,061	1,622	55,683	-	55,683
All Funds	730,582	(2,801)	727,781	285,536	1,013,317
3/12/14 12 AM	Page 8 of 62		BDV002A - Detail Rev	venues & Expenditure	ss - Requested Budge

Judicial Dept Agency Number: 19800

Detail Revenues & Expenditures - Requested Budget 2015-17 Biennium

15-17 Biennium Cross Reference Number: 19800-000-00-00000

Judicial Dept

Description	2015-17 Base Budget	Essential Packages	2015-17 Current Service Level	Policy Packages	2015-17 Agency Request Budget
4175 Office Expenses					
8000 General Fund	5,741,594	172,247	5,913,841	203,764	6,117,605
3400 Other Funds Ltd	945,889	(101,058)	844,831	112,812	957,643
6400 Federal Funds Ltd	18,607	558	19,165	40,000	59,165
All Funds	6,706,090	71,747	6,777,837	356,576	7,134,413
4200 Telecommunications					
8000 General Fund	3,323,215	99,696	3,422,911	122,567	3,545,470
3400 Other Funds Ltd	50,258	(15,796)	34,462	22,000	56,462
6400 Federal Funds Ltd	4,089	123	4,212	-	4,212
All Funds	3,377,562	84,023	3,461,585	144,567	3,606,153
4225 State Gov. Service Charges					
8000 General Fund	4,338,882	3,199,196	7,538,078	-	7,538,07
4250 Data Processing					
8000 General Fund	1,834,420	55,032	1,889,452	-	1,889,45
3400 Other Funds Ltd	20,006	600	20,606	-	20,60
6400 Federal Funds Ltd	616	18	634	-	63-
All Funds	1,855,042	55,650	1,910,692	-	1,910,693
4275 Publicity and Publications					
3400 Other Funds Ltd	29,916	897	30,813	-	30,81
4300 Professional Services					
8000 General Fund	6,172,396	115,799	6,288,195	-	6,288,19
3400 Other Funds Ltd	664,477	(40,053)	624,424	84,768	709,193
6400 Federal Funds Ltd	216,129	7,132	223,261	20,000	243,26
1	Page 9 of 62		BDV002A - Detail Reve	anuos & Evnandhura	e - Reguested Rude

9:12 AM

BDV002A - Detail Revenues & Expenditures - Requested Budget BDV002A

Version: V - 01 - Agency Request Budget

Judicial Dept Agency Number: 19800

Detail Revenues & Expenditures - Requested Budget 2015-17 Biennium

Version: V - 01 - Agency Request Budget Cross Reference Number: 19800-000-00-00-00000

**Judicial Dept** 

Description	2015-17 Base Budget	Essential Packages	2015-17 Current Service Level	Policy Packages	2015-17 Agency Request Budget
All Funds	7,053,002	82,878	7,135,880	104,768	7,240,648
4315 IT Professional Services					
8000 General Fund	1,991,232	65,711	2,056,943	-	2,056,943
3400 Other Funds Ltd	11,714,670	(9,149,187)	2,565,483	8,664,738	11,230,221
6400 Federal Funds Ltd	199,598	6,587	206,185	-	206,185
All Funds	13,905,500	(9,076,889)	4,828,611	8,664,738	13,493,349
4325 Attorney General					
8000 General Fund	190,891	36,651	227,542	-	227,542
4375 Employee Recruitment and Develop					
8000 General Fund	147,588	4,429	152,017	-	152,017
3400 Other Funds Ltd	1,808	54	1,862	-	1,862
6400 Federal Funds Ltd	429	13	442	-	442
All Funds	149,825	4,496	154,321	-	154,321
4400 Dues and Subscriptions					
8000 General Fund	1,357,789	40,735	1,398,524	15,569	1,414,093
3400 Other Funds Ltd	8,057	242	8,299	-	8,299
6400 Federal Funds Ltd	1,958	59	2,017	-	2,017
All Funds	1,367,804	41,036	1,408,840	15,569	1,424,409
4425 Facilities Rental and Taxes					
8000 General Fund	3,496,685	139,739	3,636,424	35,177	3,671,601
3400 Other Funds Ltd	789,652	(789,652)	-	300,230	300,230
All Funds	4,286,337	(649,913)	3,636,424	335,407	3,971,831
4450 Fuels and Utilities					
	Page 10 of 62		BDV002A - Detail Reve	enues & Expenditure	s - Requested Budg

9:12 AM

Page 10 of 62

Judicial Dept Agency Number: 19800

Detail Revenues & Expenditures - Requested Budget 2015-17 Biennium Judicial Dept

Description	2015-17 Base Budget	Essential Packages	2015-17 Current Service Level	Policy Packages	2015-17 Agency Request Budget
8000 General Fund	251,056	7,531	258,587	-	258,587
3400 Other Funds Ltd	171	5	176	-	176
6400 Federal Funds Ltd	50	2	52	-	52
All Funds	251,277	7,538	258,815	-	258,818
4475 Facilities Maintenance					
8000 General Fund	190,400	5,711	196,111	-	196,11
3400 Other Funds Ltd	483	14	497	-	49
6400 Federal Funds Ltd	143	4	147	-	14
All Funds	191,026	5,729	196,755	-	196,75
4575 Agency Program Related S and S					
8000 General Fund	5,736,595	172,097	5,908,692	-	5,908,69
3400 Other Funds Ltd	487,466	14,624	502,090	-	502,09
6400 Federal Funds Ltd	315	9	324	-	32
All Funds	6,224,376	186,730	6,411,106	-	6,411,10
4625 Other COP Costs					
3400 Other Funds Ltd	530,319	(530,319)	-	1,295,000	1,295,00
4650 Other Services and Supplies					
8000 General Fund	12,525,617	375,769	12,901,386	91,049	12,992,43
3400 Other Funds Ltd	335,979	10,079	346,058	-	346,05
6400 Federal Funds Ltd	602	18	620	-	62
All Funds	12,862,198	385,866	13,248,064	91,049	13,339,11
4700 Expendable Prop 250 - 5000					
8000 General Fund	1,311,665	39,351	1,351,016	135,639	1,486,65
ı	Page 11 of 62		BDV002A - Detail Rev	enues & Expenditure	es - Requested Budg BDV00

Judicial Dept Agency Number: 19800

Detail Revenues & Expenditures - Requested Budget 2015-17 Biennium

Judicial Dept

Description	2015-17 Base Budget	Essential Packages	2015-17 Current Service Level	Policy Packages	2015-17 Agency Request Budget
3400 Other Funds Ltd	278,887	8,367	287,254	-	287,254
6400 Federal Funds Ltd	5,823	175	5,998	-	5,998
All Funds	1,596,375	47,893	1,644,268	135,639	1,779,907
4715 IT Expendable Property					
8000 General Fund	486,558	14,598	501,156	148,000	649,156
3400 Other Funds Ltd	2,061,646	(1,604,261)	457,385	1,475,111	1,932,496
6400 Federal Funds Ltd	3,461	104	3,565	-	3,565
All Funds	2,551,665	(1,589,559)	962,106	1,623,111	2,585,217
TOTAL SERVICES & SUPPLIES					
8000 General Fund	50,227,782	4,578,230	54,806,012	1,539,035	56,345,047
3400 Other Funds Ltd	18,651,583	(12,764,352)	5,887,231	12,463,091	18,350,322
6400 Federal Funds Ltd	547,915	17,685	565,600	85,000	650,600
TOTAL SERVICES & SUPPLIES	\$69,427,280	(\$8,168,437)	\$61,258,843	\$14,087,126	\$75,345,969
CAPITAL OUTLAY					
5100 Office Furniture and Fixtures					
8000 General Fund	87,383	2,621	90,004	-	90,004
3400 Other Funds Ltd	9,066	272	9,338	-	9,338
All Funds	96,449	2,893	99,342	-	99,342
5550 Data Processing Software					
3400 Other Funds Ltd	3,145,685	(3,136,617)	9,068	1,321,719	1,330,787
5600 Data Processing Hardware					
8000 General Fund	2,267,112	68,013	2,335,125	-	2,335,125
3400 Other Funds Ltd	527,598	15,828	543,426	-	543,426
12/14	Page 12 of 62		BDV002A - Detail Rev	venues & Expenditure	ss - Requested Budge
2 AM					BDV002

Judicial Dept Agency Number: 19800

Version: V - 01 - Agency Request Budget

Detail Revenues & Expenditures - Requested Budget 2015-17 Biennium

Cross Reference Number: 19800-000-00-00-00000 Judicial Dept

Description	2015-17 Base Budget	Essential Packages	2015-17 Current Service Level	Policy Packages	2015-17 Agency Request Budget
All Funds	2,794,710	83,841	2,878,551	-	2,878,551
5700 Building Structures					
3020 Other Funds Cap Construction	-	-	-	10,015,372	10,015,372
5750 Equipment - Part of Building					
3020 Other Funds Cap Construction	-	-	-	3,500,000	3,500,000
5800 Professional Services					
3020 Other Funds Cap Construction	-	-	-	2,485,215	2,485,215
3400 Other Funds Ltd	3,545,858	(3,545,858)	-	3,662,872	3,662,872
All Funds	3,545,858	(3,545,858)	-	6,148,087	6,148,087
5850 Contingencies					
3020 Other Funds Cap Construction	-	-	-	2,071,562	2,071,562
5900 Other Capital Outlay					
3020 Other Funds Cap Construction	-	-	-	1,706,876	1,706,876
TOTAL CAPITAL OUTLAY					
8000 General Fund	2,354,495	70,634	2,425,129	-	2,425,129
3020 Other Funds Cap Construction	-	-	-	19,779,025	19,779,025
3400 Other Funds Ltd	7,228,207	(6,666,375)	561,832	4,984,591	5,546,423
TOTAL CAPITAL OUTLAY	\$9,582,702	(\$6,595,741)	\$2,986,961	\$24,763,616	\$27,750,577
SPECIAL PAYMENTS					
6020 Dist to Counties					
8000 General Fund	14,474,768	382,743	14,857,511	-	14,857,511
3400 Other Funds Ltd	2,960,118	88,804	3,048,922	37,386,156	40,435,070
All Funds	17,434,886	471,547	17,906,433	37,386,156	55,292,580
Π4	Page 13 of 62		BDV002A - Detail Rev	enues & Expenditure	s - Requested Budg

Judicial Dept Agency Number: 19800

Detail Revenues & Expenditures - Requested Budget 2015-17 Biennium

Cross Reference Number: 19800-000-00-00-00000

Version: V - 01 - Agency Request Budget

Judicial Dept

Description	2015-17 Base Budget	Essential Packages	2015-17 Current Service Level	Policy Packages	2015-17 Agency Request Budget
6030 Dist to Non-Gov Units	'		'		•
8000 General Fund	276,582	8,297	284,879	-	284,879
3400 Other Funds Ltd	11,900,000	-	11,900,000	-	11,900,000
All Funds	12,176,582	8,297	12,184,879	-	12,184,879
TOTAL SPECIAL PAYMENTS					
8000 General Fund	14,751,350	391,040	15,142,390	-	15,142,390
3400 Other Funds Ltd	14,860,118	88,804	14,948,922	37,386,156	52,335,078
TOTAL SPECIAL PAYMENTS	\$29,611,468	\$479,844	\$30,091,312	\$37,386,156	\$67,477,468
DEBT SERVICE					
7100 Principal - Bonds					
8030 General Fund Debt Svc	20,005,000	-	20,005,000	3,375,000	23,380,000
7150 Interest - Bonds					
8030 General Fund Debt Svc	4,151,428	-	4,151,428	3,385,505	7,536,933
TOTAL DEBT SERVICE					
8030 General Fund Debt Svc	24,156,428	-	24,156,428	6,760,505	30,916,933
TOTAL EXPENDITURES					
8000 General Fund	402,875,001	3,105,689	405,980,690	17,738,706	423,719,396
8030 General Fund Debt Svc	24,156,428	-	24,156,428	6,760,505	30,916,933
3020 Other Funds Cap Construction		-	-	19,779,025	19,779,025
3400 Other Funds Ltd	53,765,195	(20,362,333)	33,402,862	63,963,683	97,366,545
6400 Federal Funds Ltd	1,230,300	27,984	1,258,284	340,000	1,598,284
TOTAL EXPENDITURES	\$482,026,924	(\$17,228,660)	\$464,798,264	\$108,581,919	\$573,380,183

Page 14 of 62 08/12/14 9:12 AM

Judicial Dept Agency Number: 19800

Detail Revenues & Expenditures - Requested Budget 2015-17 Biennium

Version: V - 01 - Agency Request Budget Cross Reference Number: 19800-000-00-00-00000

Judicial Dept

Description	2015-17 Base Budget	Essential Packages	2015-17 Current Service Level	Policy Packages	2015-17 Agency Request Budget
3400 Other Funds Ltd	24,896,748	(8,619,695)	16,277,053	(7,244,655)	9,032,398
6400 Federal Funds Ltd	27,984	(27,984)	-	-	-
TOTAL ENDING BALANCE	\$24,924,732	(\$8,647,679)	\$16,277,053	(\$7,244,655)	\$9,032,398
AUTHORIZED POSITIONS					
8150 Class/Unclass Positions	1,834	-	1,834	140	1,974
AUTHORIZED FTE					
8250 Class/Unclass FTE Positions	1,722.18	-	1,722.18	110.41	1,832.59

08/12/14 9:12 AM

Page 15 of 62

Judicial Dept Agency Number: 19800

Detail Revenues & Expenditures - Requested Budget 2015-17 Biennium

Judicial Compensation

Description	2015-17 Base Budget	Essential Packages	2015-17 Current Service Level	Policy Packages	2015-17 Agency Request Budget
REVENUE CATEGORIES					•
GENERAL FUND APPROPRIATION					
0050 General Fund Appropriation					
8000 General Fund	73,463,511	(2,577,602)	70,885,909	4,730,803	75,616,712
AVAILABLE REVENUES					
8000 General Fund	73,463,511	(2,577,602)	70,885,909	4,730,803	75,616,712
EXPENDITURES					
PERSONAL SERVICES					
SALARIES & WAGES					
3110 Class/Unclass Sal. and Per Diem					
8000 General Fund	48,686,680	-	48,686,680	186,702	48,873,382
OTHER PAYROLL EXPENSES					
3220 Public Employees' Retire Cont					
8000 General Fund	10,735,347	-	10,735,347	41,169	10,776,516
3230 Social Security Taxes					
8000 General Fund	3,697,518	-	3,697,518	14,283	3,711,801
3250 Worker's Comp. Assess. (WCD)					
8000 General Fund	13,386	-	13,386	51	13,437
3260 Mass Transit Tax					
8000 General Fund	188,788	(1,810)	186,978	-	186,978
3270 Flexible Benefits					
8000 General Fund	7,566,000	-	7,566,000	29,250	7,595,250
3280 Other OPE					
8/12/14 :12 AM	Page 16 of 62		BDV002A - Detail Rev	enues & Expenditure	s - Requested Budge

Judicial Dept Agency Number: 19800

Detail Revenues & Expenditures - Requested Budget 2015-17 Biennium

Judicial Compensation

Version: V - 01 - Agency Request Budget Cross Reference Number: 19800-010-00-00-00000

Description	2015-17 Base Budget	Essential Packages	2015-17 Current Service Level	Policy Packages	2015-17 Agency Request Budget
8000 General Fund	2,575,792	(2,575,792)	-	4,459,348	4,459,348
TOTAL OTHER PAYROLL EXPENSES					
8000 General Fund	24,776,831	(2,577,602)	22,199,229	4,544,101	26,743,330
TOTAL PERSONAL SERVICES					
8000 General Fund	73,463,511	(2,577,602)	70,885,909	4,730,803	75,616,712
AUTHORIZED POSITIONS					
8150 Class/Unclass Positions	194	-	194	3	197
AUTHORIZED FTE					
8250 Class/Unclass FTE Positions	194.00	-	194.00	0.75	194.75

08/12/14 9:12 AM Page 17 of 62

Judicial Dept Agency Number: 19800

Version: V - 01 - Agency Request Budget

Detail Revenues & Expenditures - Requested Budget

2015-17 Biennium Cross Reference Number: 19800-087-00-00-00000

Description	2015-17 Base Budget	Essential Packages	2015-17 Current Service Level	Policy Packages	2015-17 Agency Request Budget
REVENUE CATEGORIES					
GENERAL FUND APPROPRIATION					
0050 General Fund Appropriation					
8030 General Fund Debt Svc	24,156,428	-	24,156,428	6,760,505	30,916,933
BOND SALES					
0555 General Fund Obligation Bonds					
3400 Other Funds Ltd	530,319	(530,319)	-	1,295,000	1,295,000
TOTAL REVENUES					
8030 General Fund Debt Svc	24,156,428	-	24,156,428	6,760,505	30,916,933
3400 Other Funds Ltd	530,319	(530,319)	-	1,295,000	1,295,000
TOTAL REVENUES	\$24,686,747	(\$530,319)	\$24,156,428	\$8,055,505	\$32,211,933
AVAILABLE REVENUES					
8030 General Fund Debt Svc	24,156,428	-	24,156,428	6,760,505	30,916,933
3400 Other Funds Ltd	530,319	(530,319)	-	1,295,000	1,295,000
TOTAL AVAILABLE REVENUES	\$24,686,747	(\$530,319)	\$24,156,428	\$8,055,505	\$32,211,933
EXPENDITURES					
SERVICES & SUPPLIES					
4625 Other COP Costs					
3400 Other Funds Ltd	530,319	(530,319)	-	1,295,000	1,295,000
DEBT SERVICE					
7100 Principal - Bonds					
8030 General Fund Debt Svc	20,005,000	-	20,005,000	3,375,000	23,380,000
7150 Interest - Bonds					
712/14	Page 18 of 62		BDV002A - Detail Reve	nues & Expenditure	s - Requested Budg

Judicial Dept Agency Number: 19800

Detail Revenues & Expenditures - Requested Budget 2015-17 Biennium

Version: V - 01 - Agency Request Budget Cross Reference Number: 19800-087-00-00-00000

OJD Debt Service

Description	2015-17 Base Budget	Essential Packages	2015-17 Current Service Level	Policy Packages	2015-17 Agency Request Budget
8030 General Fund Debt Svc	4,151,428	-	4,151,428	3,385,505	7,536,933
TOTAL DEBT SERVICE					
8030 General Fund Debt Svc	24,156,428	-	24,156,428	6,760,505	30,916,933
TOTAL EXPENDITURES					
8030 General Fund Debt Svc	24,156,428	-	24,156,428	6,760,505	30,916,933
3400 Other Funds Ltd	530,319	(530,319)	-	1,295,000	1,295,000
TOTAL EXPENDITURES	\$24,686,747	(\$530,319)	\$24,156,428	\$8,055,505	\$32,211,933

08/12/14 9:12 AM Page 19 of 62

Judicial Dept Agency Number: 19800

Detail Revenues & Expenditures - Requested Budget 2015-17 Biennium

Capital Construction

Version: V - 01 - Agency Request Budget Cross Reference Number: 19800-089-00-00-00000

Description	2015-17 Base Budget	Essential Packages	2015-17 Current Service Level	Policy Packages	2015-17 Agency Request Budget
REVENUE CATEGORIES					•
BOND SALES					
0555 General Fund Obligation Bonds					
3020 Other Funds Cap Construction	-	-	-	19,779,025	19,779,025
AVAILABLE REVENUES					
3020 Other Funds Cap Construction	-	-	-	19,779,025	19,779,025
EXPENDITURES					
CAPITAL OUTLAY					
5700 Building Structures					
3020 Other Funds Cap Construction	-	-	-	10,015,372	10,015,372
5750 Equipment - Part of Building					
3020 Other Funds Cap Construction	-	-	-	3,500,000	3,500,000
5800 Professional Services					
3020 Other Funds Cap Construction	-	-	-	2,485,215	2,485,215
5850 Contingencies					
3020 Other Funds Cap Construction	-	-	-	2,071,562	2,071,562
5900 Other Capital Outlay					
3020 Other Funds Cap Construction	-	-	-	1,706,876	1,706,876
TOTAL CAPITAL OUTLAY					
3020 Other Funds Cap Construction	-	-	-	19,779,025	19,779,025

08/12/14 9:12 AM Page 20 of 62

Judicial Dept Agency Number: 19800

Detail Revenues & Expenditures - Requested Budget

2015-17 Biennium

Trial Courts

Description	2015-17 Base Budget	Essential Packages	2015-17 Current Service Level	Policy Packages	2015-17 Agency Request Budget
BEGINNING BALANCE					
0025 Beginning Balance					
3400 Other Funds Ltd	750,000	-	750,000	-	750,000
REVENUE CATEGORIES					
GENERAL FUND APPROPRIATION					
0050 General Fund Appropriation					
8000 General Fund	212,000,839	674,941	212,675,780	9,401,733	222,077,513
LICENSES AND FEES					
0227 State Court Fees					
3400 Other Funds Ltd	20,192,678	-	20,192,678	-	20,192,678
8800 General Fund Revenue	123,942,908	-	123,942,908	-	123,942,908
All Funds	144,135,586	-	144,135,586	-	144,135,586
FINES, RENTS AND ROYALTIES					
0505 Fines and Forfeitures					
3400 Other Funds Ltd	117,710,157	-	117,710,157	-	117,710,157
DONATIONS AND CONTRIBUTIONS					
0910 Grants (Non-Fed)					
3400 Other Funds Ltd	634,522	-	634,522	2,975,000	3,609,522
FEDERAL FUNDS REVENUE					
0995 Federal Funds					
6400 Federal Funds Ltd	-	-	-	340,000	340,000
TRANSFERS IN					
1404 Tsfr From Public Def Svcs Comm					
08/12/14 9:12 AM	Page 21 of 62		BDV002A - Detail Rev	enues & Expenditure	s - Requested Budget BDV002A

Judicial Dept Agency Number: 19800

Detail Revenues & Expenditures - Requested Budget 2015-17 Biennium

Trial Courts

Description	2015-17 Base Budget	Essential Packages	2015-17 Current Service Level	Policy Packages	2015-17 Agency Request Budget
3400 Other Funds Ltd	3,067,491	-	3,067,491	-	3,067,491
TOTAL REVENUES					
8000 General Fund	212,000,839	674,941	212,675,780	9,401,733	222,077,513
3400 Other Funds Ltd	141,604,848	-	141,604,848	2,975,000	144,579,848
8800 General Fund Revenue	123,942,908	-	123,942,908	-	123,942,908
6400 Federal Funds Ltd	-	-	-	340,000	340,000
TOTAL REVENUES	\$477,548,595	\$674,941	\$478,223,536	\$12,716,733	\$490,940,269
TRANSFERS OUT					
2010 Transfer Out - Intrafund					
3400 Other Funds Ltd	(15,985,520)	-	(15,985,520)	-	(15,985,520)
2060 Transfer to General Fund					
8800 General Fund Revenue	(123,942,908)	-	(123,942,908)	-	(123,942,908)
2070 Transfer to Cities					
3400 Other Funds Ltd	(24,399,425)	-	(24,399,425)	-	(24,399,425)
2080 Transfer to Counties					
3400 Other Funds Ltd	(7,611,275)	-	(7,611,275)	-	(7,611,275)
2150 Tsfr To Revenue, Dept of					
3400 Other Funds Ltd	(85,699,457)	-	(85,699,457)	-	(85,699,457)
2404 Tsfr To Public Def Svcs Comm					
3400 Other Funds Ltd	(3,705,255)	-	(3,705,255)	-	(3,705,255)
TOTAL TRANSFERS OUT					
3400 Other Funds Ltd	(137,400,932)	-	(137,400,932)	-	(137,400,932)
8800 General Fund Revenue	(123,942,908)	-	(123,942,908)	-	(123,942,908)
8/12/14 0:12 AM	Page 22 of 62		BDV002A - Detail Rev	enues & Expenditure	s - Requested Budge

Agency Number: 19800 Judicial Dept Detail Revenues & Expenditures - Requested Budget Version: V - 01 - Agency Request Budget 2015-17 Biennium Cross Reference Number: 19800-100-00-00-00000 Trial Courts 2015-17 Base 2015-17 Essential Policy 2015-17 Agency Description Budget Packages Current Service Packages Request Budget Level (\$261.343.840) TOTAL TRANSFERS OUT (\$261,343,840) (\$261,343,840) AVAILABLE REVENUES 212,000,839 674.941 212,675,780 9.401.733 8000 General Fund 222,077,513 3400 Other Funds Ltd 4,953,916 4,953,916 2,975,000 7,928,916 6400 Federal Funds Ltd 340.000 340.000 \$216,954,755 \$674,941 \$217,629,696 \$12,716,733 TOTAL AVAILABLE REVENUES \$230,346,429 EXPENDITURES PERSONAL SERVICES SALARIES & WAGES 3110 Class/Unclass Sal. and Per Diem 8000 General Fund 121.687.280 121,687,280 4.357.442 126,044,722 3400 Other Funds Ltd 2.264.000 2.264,000 1.724.016 3.988.016 123.951.280 All Funds 123,951,280 6.081.458 130,032,738 3160 Temporary Appointments 8000 General Fund 12.566 377 12.943 12.943 218.318 6,549 3400 Other Funds Ltd 224,867 175,000 399,867 230.884 6.926 237.810 175,000 All Funds 412.810 3190 All Other Differential 8000 General Fund 809.020 24.271 833.291 833,291 3400 Other Funds Ltd 84.632 2.539 87,171 87,171 893.652 26,810 920,462 All Funds 920.462 TOTAL SALARIES & WAGES 8000 General Fund 122.508.866 24,648 122,533,514 4,357,442 126.890.956 08/12/14 BDV002A - Detail Revenues & Expenditures - Requested Budget Page 23 of 62

9:12 AM

BDV002A

Judicial Dept Agency Number: 19800

Detail Revenues & Expenditures - Requested Budget 2015-17 Biennium

Version: V - 01 - Agency Request Budget Cross Reference Number: 19800-100-00-00-00000

BDV002A

Trial Courts

Description	2015-17 Base Budget	Essential Packages	2015-17 Current Service Level	Policy Packages	2015-17 Agency Request Budget
3400 Other Funds Ltd	2,566,950	9,088	2,576,038	1,899,016	4,475,054
TOTAL SALARIES & WAGES	\$125,075,816	\$33,736	\$125,109,552	\$6,256,458	\$131,366,010
OTHER PAYROLL EXPENSES					
3210 Empl. Rel. Bd. Assessments					
8000 General Fund	54,527	-	54,527	2,197	56,724
3400 Other Funds Ltd	1,133	-	1,133	616	1,749
All Funds	55,660	-	55,660	2,813	58,473
3220 Public Employees' Retire Cont					
8000 General Fund	19,342,138	3,832	19,345,970	688,045	20,034,015
3400 Other Funds Ltd	370,851	401	371,252	272,222	643,474
All Funds	19,712,989	4,233	19,717,222	960,267	20,677,489
3221 Pension Obligation Bond					
8000 General Fund	7,241,023	341,723	7,582,746	-	7,582,746
3400 Other Funds Ltd	247,991	(102,477)	145,514	-	145,514
All Funds	7,489,014	239,246	7,728,260	-	7,728,260
3230 Social Security Taxes					
8000 General Fund	9,358,281	1,886	9,360,167	333,348	9,693,515
3400 Other Funds Ltd	196,379	695	197,074	145,280	342,354
All Funds	9,554,660	2,581	9,557,241	478,628	10,035,869
3250 Worker's Comp. Assess. (WCD)					
8000 General Fund	85,505	-	85,505	3,450	88,955
3400 Other Funds Ltd	1,778	-	1,778	966	2,744
All Funds	87,283	-	87,283	4,416	91,699
4	Page 24 of 62		BDV002A - Detail Rev	enues & Expenditure	s - Requested Budge

9:12 AM

Judicial Dept Agency Number: 19800

Detail Revenues & Expenditures - Requested Budget 2015-17 Biennium

Trial Courts

Version: V - 01 - Agency Request Budget Cross Reference Number: 19800-100-00-00-00000

2015-17 Base Essential 2015-17 2015-17 Agency Policy Description Budget Packages Current Service Packages Request Level Budget 3260 Mass Transit Tax 12.922 8000 General Fund 483,566 496,488 496,488 3400 Other Funds Ltd 12,888 (716)12,172 12.172 All Funds 496,454 12,206 508,660 508,660 3270 Flexible Benefits 43,320,426 43,320,426 1,780,695 8000 General Fund 45,101,121 3400 Other Funds Ltd 897,054 897,054 485.520 1,382,574 All Funds 44,217,480 44,217,480 2,266,215 46,483,695 3280 Other OPE 3,000 1,399,701 8000 General Fund 100,000 103,000 1,502,701 255,000 6400 Federal Funds Ltd. 255,000 All Funds 100.000 3.000 103.000 1.654.701 1,757,701 TOTAL OTHER PAYROLL EXPENSES 8000 General Fund 79,985,466 363,363 80.348.829 4.207.436 84,556,265 3400 Other Funds Ltd 1,728,074 (102,097)1,625,977 904,604 2,530,581 255,000 6400 Federal Funds Ltd 255,000 TOTAL OTHER PAYROLL EXPENSES \$81,713,540 \$261,266 \$81,974,806 \$5,367,040 \$87,341,846 TOTAL PERSONAL SERVICES 8000 General Fund 202,494,332 388.011 202.882.343 8,564,878 211,447,221 3400 Other Funds Ltd 4,295,024 (93,009)4,202,015 2,803,620 7,005,635 6400 Federal Funds Ltd. 255.000 255,000 TOTAL PERSONAL SERVICES \$206,789,356 \$295,002 \$207,084,358 \$11,623,498 \$218,707,856

SERVICES & SUPPLIES

08/12/14 9:12 AM Page 25 of 62

Judicial Dept Agency Number: 19800

Detail Revenues & Expenditures - Requested Budget 2015-17 Biennium

Trial Courts

Version: V - 01 - Agency Request Budget Cross Reference Number: 19800-100-00-00-00000

Cross Reference Number: 19800-100-00-00-00000

- 4,797 1 0,408 3,868 1 3,392 11 9,910 1	13,044 - 13,044 312 10,916 15,602 14,397 -	447,841 - 447,841 10,720 374,784 3,968,994 494,307	413,355 25,000 438,355 - 22,000 88,000 88,612	861,196 25,000 886,196 10,720 396,784 4,056,994 580,919 40,000
- 4,797 1 0,408 3,868 1 3,392 11 9,910 1	- 13,044 312 10,916 15,602 14,397	447,841 10,720 374,784 3,968,994 494,307	25,000 438,355 - 22,000 88,000 86,612	25,000 886,196 10,720 396,784 4,056,994 580,919
4,797 1 0,408 3,868 1 3,392 11 9,910 1	312 10,916 15,602 14,397	447,841 10,720 374,784 3,968,994 494,307	438,355 - 22,000 88,000 88,612	886,196 10,720 396,784 4,056,994 580,919
0,408 3,868 1 3,392 11 9,910 1	312 10,916 15,602 14,397	10,720 374,784 3,968,994 494,307	22,000 88,000 86,612	10,720 396,784 4,056,994 580,919
3,868 1 3,392 11 9,910 1	10,916 15,602 14,397	374,784 3,968,994 494,307	22,000 88,000 86,612	396,784 4,056,994 580,919
3,868 1 3,392 11 9,910 1	10,916 15,602 14,397	374,784 3,968,994 494,307	22,000 88,000 86,612	396,784 4,056,994 580,919
3,392 11 9,910 1	15,602 14,397	3,968,994 494,307	88,000 86,612	4,056,994 580,919
3,392 11 9,910 1	15,602 14,397	3,968,994 494,307	88,000 86,612	4,056,994 580,919
9,910 1	14,397	494,307	86,612	580,919
9,910 1	14,397	494,307	86,612	580,919
-			-	•
	-			40.000
1302 12		-	40,000	40,000
7,002 12	29,999	4,463,301	214,612	4,677,913
4,616 5	52,038	1,786,654	55,000	1,841,654
8,849	4,765	163,614	-	163,614
90	3	93	-	93
3,939	4,768	163,707	-	163,707
),318 2	20,141	630,459	-	630,459
-	-	-	84,768	84,768
			20 000	20,000
	158,939	158,939 4,768 810,318 20,141	158,939 4,768 163,707 810,318 20,141 630,459	158,939 4,768 163,707 - 810,318 20,141 630,459 - 84,768

08/12/14 9:12 AM Page 26 of 62

Judicial Dept Agency Number: 19800

Detail Revenues & Expenditures - Requested Budget 2015-17 Biennium

Trial Courts

Version: V - 01 - Agency Request Budget Cross Reference Number: 19800-100-00-00-00000

BDV002A

Description	2015-17 Base Budget	Essential Packages	2015-17 Current Service Level	Policy Packages	2015-17 Agency Request Budget
All Funds	610,318	20,141	630,459	104,768	735,227
4375 Employee Recruitment and Develop					
8000 General Fund	109,485	3,285	112,770	-	112,770
4400 Dues and Subscriptions					
8000 General Fund	499,133	14,974	514,107	12,000	526,107
4425 Facilities Rental and Taxes					
8000 General Fund	3,200	-	3,200	-	3,200
4450 Fuels and Utilities					
8000 General Fund	12,874	386	13,260	-	13,260
4475 Facilities Maintenance					
8000 General Fund	36,505	1,095	37,600	-	37,600
4575 Agency Program Related S and S					
8000 General Fund	62,106	1,863	63,969	-	63,969
4650 Other Services and Supplies					
8000 General Fund	153,494	4,605	158,099	6,000	164,099
4700 Expendable Prop 250 - 5000					
8000 General Fund	1,163,527	34,906	1,198,433	130,500	1,328,933
4715 IT Expendable Property					
8000 General Fund	212,552	6,377	218,929	110,000	328,929
TOTAL SERVICES & SUPPLIES					
8000 General Fund	9,419,124	284,309	9,703,433	836,855	10,540,288
3400 Other Funds Ltd	480,000	14,400	494,400	171,380	665,780
6400 Federal Funds Ltd	-	-	-	85,000	85,000
14	Page 27 of 62		BDV002A - Detail Rev	enues & Expenditure	s - Requested Budget

2015-17 Chief Justice's Recommended Budget

9:12 AM

Judicial Dept Agency Number: 19800

Detail Revenues & Expenditures - Requested Budget 2015-17 Biennium

Trial Courts

Version: V - 01 - Agency Request Budget Cross Reference Number: 19800-100-00-00-00000

Description	2015-17 Base Budget	Essential Packages	2015-17 Current Service Level	Policy Packages	2015-17 Agency Request Budget
TOTAL SERVICES & SUPPLIES	\$9,899,124	\$298,709	\$10,197,833	\$1,093,235	\$11,291,068
CAPITAL OUTLAY					
5100 Office Furniture and Fixtures					
8000 General Fund	87,383	2,621	90,004	-	90,004
3400 Other Funds Ltd	9,066	272	9,338	-	9,338
All Funds	96,449	2,893	99,342	-	99,342
TOTAL EXPENDITURES					
8000 General Fund	212,000,839	674,941	212,675,780	9,401,733	222,077,513
3400 Other Funds Ltd	4,784,090	(78,337)	4,705,753	2,975,000	7,680,753
6400 Federal Funds Ltd	-	-	-	340,000	340,000
TOTAL EXPENDITURES	\$216,784,929	\$596,604	\$217,381,533	\$12,716,733	\$230,098,266
ENDING BALANCE					
3400 Other Funds Ltd	169,826	78,337	248,163	-	248,163
AUTHORIZED POSITIONS					
8150 Class/Unclass Positions	1,347	-	1,347	73	1,420
AUTHORIZED FTE					
8250 Class/Unclass FTE Positions	1,238.90	-	1,238.90	64.16	1,303.06

08/12/14 9:12 AM Page 28 of 62

Judicial Dept Agency Number: 19800

Detail Revenues & Expenditures - Requested Budget

2015-17 Biennium

Appellate/Tax Courts

Version: V - 01 - Agency Request Budget Cross Reference Number: 19800-101-00-00-00000

Description	2015-17 Base Budget	Essential Packages	2015-17 Current Service Level	Policy Packages	2015-17 Agency Request Budget
BEGINNING BALANCE					•
0025 Beginning Balance					
3400 Other Funds Ltd	1,534,989	-	1,534,989	-	1,534,989
REVENUE CATEGORIES					
GENERAL FUND APPROPRIATION					
0050 General Fund Appropriation					
8000 General Fund	22,306,813	165,131	22,471,944	-	22,471,944
SALES INCOME					
0705 Sales Income					
3400 Other Funds Ltd	715,000	-	715,000	-	715,000
TRANSFERS IN					
1107 Tsfr From Administrative Svcs					
3400 Other Funds Ltd	2,368,040	-	2,368,040	-	2,368,040
TOTAL REVENUES					
8000 General Fund	22,306,813	165,131	22,471,944	-	22,471,944
3400 Other Funds Ltd	3,083,040	-	3,083,040	-	3,083,040
TOTAL REVENUES	\$25,389,853	\$165,131	\$25,554,984	-	\$25,554,984
AVAILABLE REVENUES					
8000 General Fund	22,306,813	165,131	22,471,944	-	22,471,944
3400 Other Funds Ltd	4,618,029	-	4,618,029	-	4,618,029
TOTAL AVAILABLE REVENUES	\$26,924,842	\$165,131	\$27,089,973	-	\$27,089,973
EXPENDITURES					
PERSONAL SERVICES					
08/12/14	Page 29 of 62		BDV002A - Detail Rev	enues & Expenditure	es - Requested Budge
9:12 AM					BDV002/

Judicial Dept Agency Number: 19800

Detail Revenues & Expenditures - Requested Budget 2015-17 Biennium

Appellate/Tax Courts

Version: V - 01 - Agency Request Budget Cross Reference Number: 19800-101-00-00-00000

Description	2015-17 Base Budget	Essential Packages	2015-17 Current Service Level	Policy Packages	2015-17 Agency Request Budget
SALARIES & WAGES					
3110 Class/Unclass Sal. and Per Diem					
8000 General Fund	12,816,725	-	12,816,725	-	12,816,725
3400 Other Funds Ltd	759,888	-	759,888	-	759,888
All Funds	13,576,613	-	13,576,613	-	13,576,613
3160 Temporary Appointments					
8000 General Fund	487,154	14,615	501,769	-	501,769
3190 All Other Differential					
8000 General Fund	136,648	4,100	140,748	-	140,748
TOTAL SALARIES & WAGES					
8000 General Fund	13,440,527	18,715	13,459,242	-	13,459,242
3400 Other Funds Ltd	759,888	-	759,888	-	759,888
TOTAL SALARIES & WAGES	\$14,200,415	\$18,715	\$14,219,130	-	\$14,219,130
OTHER PAYROLL EXPENSES					
3210 Empl. Rel. Bd. Assessments					
8000 General Fund	4,268	-	4,268	-	4,268
3400 Other Funds Ltd	264	-	264	-	264
All Funds	4,532	-	4,532	-	4,532
3220 Public Employees' Retire Cont					
8000 General Fund	2,045,329	648	2,045,977	-	2,045,977
3400 Other Funds Ltd	119,986	-	119,986	-	119,986
All Funds	2,165,315	648	2,165,963	-	2,165,963
3221 Pension Obligation Bond					
8/12/14 12 AM	Page 30 of 62		BDV002A - Detail Rev	enues & Expenditure	s - Requested Budget BDV002A

Judicial Dept Agency Number: 19800

Detail Revenues & Expenditures - Requested Budget 2015-17 Biennium

Appellate/Tax Courts

Version: V - 01 - Agency Request Budget Cross Reference Number: 19800-101-00-00-00000

BDV002A

Description	2015-17 Base Budget	Essential Packages	2015-17 Current Service Level	Policy Packages	2015-17 Agency Request Budget
8000 General Fund	707,250	94,682	801,932	-	801,932
3400 Other Funds Ltd	39,871	7,158	47,029	-	47,029
All Funds	747,121	101,840	848,961	-	848,961
3230 Social Security Taxes					
8000 General Fund	1,026,270	1,432	1,027,702	-	1,027,702
3400 Other Funds Ltd	58,132	-	58,132	-	58,132
All Funds	1,084,402	1,432	1,085,834	-	1,085,834
3250 Worker's Comp. Assess. (WCD)					
8000 General Fund	6,693	-	6,693	-	6,693
3400 Other Funds Ltd	414	-	414	-	414
All Funds	7,107	-	7,107	-	7,107
3260 Mass Transit Tax					
8000 General Fund	79,038	1,606	80,642	-	80,642
3400 Other Funds Ltd	3,878	681	4,559	-	4,559
All Funds	82,914	2,287	85,201	-	85,201
3270 Flexible Benefits					
8000 General Fund	3,413,880	-	3,413,880	-	3,413,880
3400 Other Funds Ltd	215,760	-	215,760	-	215,760
All Funds	3,629,640	-	3,629,640	-	3,629,640
3280 Other OPE					
8000 General Fund	54,925	1,648	56,573	-	56,573
TOTAL OTHER PAYROLL EXPENSES					
8000 General Fund	7,337,651	100,016	7,437,667	-	7,437,667
4	Page 31 of 62		BDV002A - Detail Rev	enues & Expenditure	ss - Requested Budge

9:12 AM

Judicial Dept Agency Number: 19800

Detail Revenues & Expenditures - Requested Budget 2015-17 Biennium

Appellate/Tax Courts

Version: V - 01 - Agency Request Budget Cross Reference Number: 19800-101-00-00-00000

Description	2015-17 Base Budget	Essential Packages	2015-17 Current Service Level	Policy Packages	2015-17 Agency Request Budget
3400 Other Funds Ltd	438,305	7,839	446,144	-	446,144
TOTAL OTHER PAYROLL EXPENSES	\$7,775,956	\$107,855	\$7,883,811	-	\$7,883,811
TOTAL PERSONAL SERVICES					
8000 General Fund	20,778,178	118,731	20,896,909	-	20,896,909
3400 Other Funds Ltd	1,198,193	7,839	1,206,032	-	1,206,032
TOTAL PERSONAL SERVICES	\$21,976,371	\$126,570	\$22,102,941	-	\$22,102,941
SERVICES & SUPPLIES					
4100 Instate Travel					
8000 General Fund	33,874	1,016	34,890	-	34,890
3400 Other Funds Ltd	29,223	877	30,100	-	30,100
All Funds	63,097	1,893	64,990	-	64,990
4125 Out of State Travel					
8000 General Fund	4,078	123	4,201	-	4,201
3400 Other Funds Ltd	303	9	312	-	312
All Funds	4,381	132	4,513	-	4,513
4150 Employee Training					
8000 General Fund	91,081	2,733	93,814	-	93,814
3400 Other Funds Ltd	76,620	2,299	78,919	-	78,919
All Funds	167,701	5,032	172,733	-	172,733
4175 Office Expenses					
8000 General Fund	836,248	25,087	861,335	-	861,335
3400 Other Funds Ltd	340,315	10,209	350,524	-	350,524
All Funds	1,176,563	35,296	1,211,859	-	1,211,859

08/12/14 9:12 AM Page 32 of 62

Judicial Dept Agency Number: 19800

Detail Revenues & Expenditures - Requested Budget 2015-17 Biennium

Appellate/Tax Courts

Version: V - 01 - Agency Request Budget Cross Reference Number: 19800-101-00-00-00000

Description	2015-17 Base Budget	Essential Packages	2015-17 Current Service Level	Policy Packages	2015-17 Agency Request Budget
4200 Telecommunications					•
8000 General Fund	139,181	4,175	143,356	-	143,356
3400 Other Funds Ltd	33,458	1,004	34,462	-	34,462
All Funds	172,639	5,179	177,818	-	177,818
4250 Data Processing					
8000 General Fund	482	14	496	-	496
3400 Other Funds Ltd	2,013	60	2,073	-	2,073
All Funds	2,495	74	2,569	-	2,569
4275 Publicity and Publications					
3400 Other Funds Ltd	29,916	897	30,813	-	30,813
4300 Professional Services					
8000 General Fund	149,095	4,920	154,015	-	154,015
3400 Other Funds Ltd	175,541	5,792	181,333	-	181,333
All Funds	324,636	10,712	335,348	-	335,348
4315 IT Professional Services					
8000 General Fund	30,840	1,018	31,858	-	31,858
4375 Employee Recruitment and Develop					
8000 General Fund	12,677	381	13,058	-	13,058
3400 Other Funds Ltd	1,808	54	1,862	-	1,862
All Funds	14,485	435	14,920	-	14,920
4400 Dues and Subscriptions					
8000 General Fund	101,581	3,048	104,629	-	104,629
3400 Other Funds Ltd	8,057	242	8,299	-	8,299
	Dans 22 of 22		DDUMOSA Datal Bar		

08/12/14 9:12 AM

Page 33 of 62

Judicial Dept Agency Number: 19800

Detail Revenues & Expenditures - Requested Budget 2015-17 Biennium

Version: V - 01 - Agency Request Budget Cross Reference Number: 19800-101-00-00-00000

Appellate/Tax Courts

Description	2015-17 Base Budget	Essential Packages	2015-17 Current Service Level	Policy Packages	2015-17 Agency Request Budget
All Funds	109,638	3,290	112,928	-	112,928
4450 Fuels and Utilities					
8000 General Fund	1,371	41	1,412	-	1,412
3400 Other Funds Ltd	171	5	176	-	176
All Funds	1,542	46	1,588	-	1,588
4475 Facilities Maintenance					
8000 General Fund	314	9	323	-	323
3400 Other Funds Ltd	483	14	497	-	497
All Funds	797	23	820	-	820
4575 Agency Program Related S and S					
8000 General Fund	72	2	74	-	74
3400 Other Funds Ltd	1,066	32	1,098	-	1,098
All Funds	1,138	34	1,172	-	1,172
4650 Other Services and Supplies					
8000 General Fund	10,136	304	10,440	-	10,440
3400 Other Funds Ltd	978	29	1,007	-	1,007
All Funds	11,114	333	11,447	-	11,447
4700 Expendable Prop 250 - 5000					
8000 General Fund	98,427	2,953	101,380	-	101,380
3400 Other Funds Ltd	278,887	8,367	287,254	-	287,254
All Funds	377,314	11,320	388,634	-	388,634
4715 IT Expendable Property					
8000 General Fund	19,178	576	19,754	-	19,754

08/12/14 9:12 AM Page 34 of 62

BDV002A - Detail Revenues & Expenditures - Requested Budget BDV002A

2015-17 Chief Justice's Recommended Budget

Judicial Dept Agency Number: 19800

Detail Revenues & Expenditures - Requested Budget 2015-17 Biennium Version: V - 01 - Agency Request Budget Cross Reference Number: 19800-101-00-00-00000

Appellate/Tax Courts

Description	2015-17 Base Budget	Essential Packages	2015-17 Current Service Level	Policy Packages	2015-17 Agency Request Budget
3400 Other Funds Ltd	444,063	13,322	457,385	-	457,385
All Funds	463,241	13,898	477,139	-	477,139
TOTAL SERVICES & SUPPLIES					
8000 General Fund	1,528,635	46,400	1,575,035	-	1,575,035
3400 Other Funds Ltd	1,422,902	43,212	1,466,114	-	1,466,114
TOTAL SERVICES & SUPPLIES	\$2,951,537	\$89,612	\$3,041,149	-	\$3,041,149
TOTAL EXPENDITURES					
8000 General Fund	22,306,813	165,131	22,471,944	-	22,471,944
3400 Other Funds Ltd	2,621,095	51,051	2,672,146	-	2,672,146
TOTAL EXPENDITURES	\$24,927,908	\$216,182	\$25,144,090	-	\$25,144,090
ENDING BALANCE					
3400 Other Funds Ltd	1,996,934	(51,051)	1,945,883	-	1,945,883
AUTHORIZED POSITIONS					
8150 Class/Unclass Positions	103	-	103	-	103
AUTHORIZED FTE					
8250 Class/Unclass FTE Positions	101.80	-	101.80	-	101.80

08/12/14 9:12 AM Page 35 of 62

Judicial Dept Agency Number: 19800

Detail Revenues & Expenditures - Requested Budget 2015-17 Biennium

Administration and Central Support

Version: V - 01 - Agency Request Budget Cross Reference Number: 19800-102-00-00-00000

Description	2015-17 Base Budget	Essential Packages	2015-17 Current Service Level	Policy Packages	2015-17 Agency Request Budget
BEGINNING BALANCE					
0025 Beginning Balance					
3400 Other Funds Ltd	5,096,000	-	5,096,000	-	5,096,000
REVENUE CATEGORIES					
GENERAL FUND APPROPRIATION					
0050 General Fund Appropriation					
8000 General Fund	51,418,482	3,712,253	55,130,735	3,606,170	58,736,905
CHARGES FOR SERVICES					
0410 Charges for Services					
3400 Other Funds Ltd	3,561,000	-	3,561,000	-	3,561,000
BOND SALES					
0555 General Fund Obligation Bonds					
3400 Other Funds Ltd	335,001	(335,001)	-	34,900,000	34,900,000
FEDERAL FUNDS REVENUE					
0995 Federal Funds					
6400 Federal Funds Ltd	1,258,284	-	1,258,284	-	1,258,284
TRANSFERS IN					
1010 Transfer In - Intrafund					
3400 Other Funds Ltd	4,085,520	-	4,085,520	-	4,085,520
1100 Tsfr From Human Svcs, Dept of					
3400 Other Funds Ltd	1,870,062	-	1,870,062	-	1,870,062
1404 Tsfr From Public Def Svcs Comm					
3400 Other Funds Ltd	101,265	-	101,265	-	101,265
8/12/14	Page 36 of 62		BDV002A - Detail Rev	venues & Expenditure	s - Requested Budget
1:12 AM					BDV0

Judicial Dept Agency Number: 19800

Detail Revenues & Expenditures - Requested Budget

2015-17 Biennium

Administration and Central Support

Version: V - 01 - Agency Request Budget Cross Reference Number: 19800-102-00-00-00000

Description	2015-17 Base Budget	Essential Packages	2015-17 Current Service Level	Policy Packages	2015-17 Agency Request Budget
TOTAL TRANSFERS IN	'				•
3400 Other Funds Ltd	6,056,847	-	6,056,847	-	6,056,847
TOTAL REVENUES					
8000 General Fund	51,418,482	3,712,253	55,130,735	3,606,170	58,736,905
3400 Other Funds Ltd	9,952,848	(335,001)	9,617,847	34,900,000	44,517,847
6400 Federal Funds Ltd	1,258,284	-	1,258,284	-	1,258,284
TOTAL REVENUES	\$62,629,614	\$3,377,252	\$66,006,866	\$38,506,170	\$104,513,036
AVAILABLE REVENUES					
8000 General Fund	51,418,482	3,712,253	55,130,735	3,606,170	58,736,905
3400 Other Funds Ltd	15,048,848	(335,001)	14,713,847	34,900,000	49,613,847
6400 Federal Funds Ltd	1,258,284	-	1,258,284	-	1,258,284
TOTAL AVAILABLE REVENUES	\$67,725,614	\$3,377,252	\$71,102,866	\$38,506,170	\$109,609,036
EXPENDITURES					
PERSONAL SERVICES					
SALARIES & WAGES					
3110 Class/Unclass Sal. and Per Diem					
8000 General Fund	21,503,195	-	21,503,195	1,789,020	23,292,215
3400 Other Funds Ltd	3,427,515	-	3,427,515	872,040	4,299,555
6400 Federal Funds Ltd	206,136	-	206,136	-	206,136
All Funds	25,136,846	-	25,136,846	2,661,060	27,797,906
3160 Temporary Appointments					
8000 General Fund	454,294	13,629	467,923	-	467,923
3400 Other Funds Ltd	29,088	873	29,961	-	29,961
08/12/14	Page 37 of 62		BDV002A - Detail Rev	enues & Expenditure	s - Requested Budge
9:12 AM					BDV002A

Judicial Dept Agency Number: 19800

Detail Revenues & Expenditures - Requested Budget 2015-17 Biennium

Version: V - 01 - Agency Request Budget Cross Reference Number: 19800-102-00-00-00000

**Administration and Central Support** 

Description	2015-17 Base Budget	Essential Packages	2015-17 Current Service Level	Policy Packages	2015-17 Agend Request Budget
6400 Federal Funds Ltd	1,067	32	1,099	-	1,09
All Funds	484,449	14,534	498,983	-	498,98
3190 All Other Differential					
8000 General Fund	273,758	8,213	281,971	-	281,97
3400 Other Funds Ltd	94,201	2,826	97,027	-	97,02
All Funds	367,959	11,039	378,998	-	378,99
TOTAL SALARIES & WAGES					
8000 General Fund	22,231,247	21,842	22,253,089	1,789,020	24,042,10
3400 Other Funds Ltd	3,550,804	3,699	3,554,503	872,040	4,426,54
6400 Federal Funds Ltd	207,203	32	207,235	-	207,23
TOTAL SALARIES & WAGES	\$25,989,254	\$25,573	\$26,014,827	\$2,661,060	\$28,675,88
OTHER PAYROLL EXPENSES					
3210 Empl. Rel. Bd. Assessments					
8000 General Fund	5,971	-	5,971	836	6,80
3400 Other Funds Ltd	1,113	-	1,113	308	1,42
6400 Federal Funds Ltd	88	-	88	-	
All Funds	7,172	-	7,172	1,144	8,31
3220 Public Employees' Retire Cont					
8000 General Fund	3,438,585	1,297	3,439,882	282,488	3,722,37
3400 Other Funds Ltd	556,082	446	556,528	137,696	694,22
6400 Federal Funds Ltd	32,549	-	32,549	-	32,54
All Funds	4,027,216	1,743	4,028,959	420,184	4,449,14
3221 Pension Obligation Bond					
	Page 38 of 62		BDV002A - Detail Rev	enues & Expenditure	es - Requested Bud

Judicial Dept Agency Number: 19800

Detail Revenues & Expenditures - Requested Budget 2015-17 Biennium

Administration and Central Support

Version: V - 01 - Agency Request Budget Cross Reference Number: 19800-102-00-00-00000

Description	2015-17 Base Budget	Essential Packages	2015-17 Current Service Level	Policy Packages	2015-17 Agency Request Budget
8000 General Fund	1,251,957	96,317	1,348,274	-	1,348,274
3400 Other Funds Ltd	209,459	8,673	218,132	-	218,132
6400 Federal Funds Ltd	12,824	(66)	12,758	-	12,758
All Funds	1,474,240	104,924	1,579,164	-	1,579,164
3230 Social Security Taxes					
8000 General Fund	1,683,363	1,671	1,685,034	136,855	1,821,889
3400 Other Funds Ltd	271,642	283	271,925	66,713	338,638
6400 Federal Funds Ltd	15,852	2	15,854	-	15,854
All Funds	1,970,857	1,956	1,972,813	203,568	2,176,381
3240 Unemployment Assessments					
8000 General Fund	711,266	21,338	732,604	-	732,604
3250 Worker's Comp. Assess. (WCD)					
8000 General Fund	9,364	-	9,364	1,311	10,675
3400 Other Funds Ltd	1,745	-	1,745	483	2,228
6400 Federal Funds Ltd	138	-	138	-	138
All Funds	11,247	-	11,247	1,794	13,041
3260 Mass Transit Tax					
8000 General Fund	124,573	8,815	133,388	-	133,388
3400 Other Funds Ltd	21,534	(229)	21,305	-	21,305
All Funds	146,107	8,586	154,693	-	154,693
3270 Flexible Benefits					
8000 General Fund	4,902,483	-	4,902,483	693,480	5,595,963
3400 Other Funds Ltd	911,397	-	911,397	256,200	1,167,597
08/12/14	Page 39 of 62		BDV002A - Detail Rev	venues & Expenditure	s - Requested Budget

9:12 AM

Judicial Dept Agency Number: 19800

Detail Revenues & Expenditures - Requested Budget 2015-17 Biennium

Administration and Central Support

Version: V - 01 - Agency Request Budget Cross Reference Number: 19800-102-00-00-00000

Description	2015-17 Base Budget	Essential Packages	2015-17 Current Service Level	Policy Packages	2015-17 Agency Request Budget
6400 Federal Funds Ltd	69,360	-	69,360	-	69,360
All Funds	5,883,240	-	5,883,240	949,680	6,832,920
3280 Other OPE					
6400 Federal Funds Ltd	344,371	10,331	354,702	-	354,702
TOTAL OTHER PAYROLL EXPENSES					
8000 General Fund	12,127,562	129,438	12,257,000	1,114,970	13,371,970
3400 Other Funds Ltd	1,972,972	9,173	1,982,145	461,400	2,443,545
6400 Federal Funds Ltd	475,182	10,267	485,449	-	485,449
TOTAL OTHER PAYROLL EXPENSES	\$14,575,716	\$148,878	\$14,724,594	\$1,576,370	\$16,300,964
P.S. BUDGET ADJUSTMENTS					
3455 Vacancy Savings					
8000 General Fund	(17,011)	-	(17,011)	-	(17,011)
TOTAL PERSONAL SERVICES					
8000 General Fund	34,341,798	151,280	34,493,078	2,903,990	37,397,068
3400 Other Funds Ltd	5,523,776	12,872	5,536,648	1,333,440	6,870,088
6400 Federal Funds Ltd	682,385	10,299	692,684	-	692,684
TOTAL PERSONAL SERVICES	\$40,547,959	\$174,451	\$40,722,410	\$4,237,430	\$44,959,840
SERVICES & SUPPLIES					
4100 Instate Travel					
8000 General Fund	56,724	1,702	58,426	81,179	139,605
6400 Federal Funds Ltd	42,000	1,260	43,260	-	43,260
All Funds	98,724	2,962	101,686	81,179	182,865
4125 Out of State Travel					
8/12/14	Page 40 of 62		BDV002A - Detail Rev	enues & Expenditure	ss - Requested Budget
:12 AM					BDV0024

Judicial Dept Agency Number: 19800

Detail Revenues & Expenditures - Requested Budget 2015-17 Biennium

Administration and Central Support

Version: V - 01 - Agency Request Budget Cross Reference Number: 19800-102-00-00-00000

Description	2015-17 Base Budget	Essential Packages	2015-17 Current Service Level	Policy Packages	2015-17 Agency Request Budget
8000 General Fund	22,788	684	23,472	10,000	33,472
6400 Federal Funds Ltd	34	1	35	-	35
All Funds	22,822	685	23,507	10,000	33,507
4150 Employee Training					
8000 General Fund	70,231	2,107	72,338	260,736	333,074
3400 Other Funds Ltd	-	-	-	2,800	2,800
6400 Federal Funds Ltd	54,061	1,622	55,683	-	55,683
All Funds	124,292	3,729	128,021	263,536	391,557
4175 Office Expenses					
8000 General Fund	1,044,875	31,346	1,076,221	115,764	1,191,985
3400 Other Funds Ltd	-	-	-	11,200	11,200
6400 Federal Funds Ltd	18,607	558	19,165	-	19,165
All Funds	1,063,482	31,904	1,095,386	126,964	1,222,350
4200 Telecommunications					
8000 General Fund	1,385,718	41,572	1,427,290	67,567	1,494,857
3400 Other Funds Ltd	-	-	-	7,000	7,000
6400 Federal Funds Ltd	4,089	123	4,212	-	4,212
All Funds	1,389,807	41,695	1,431,502	74,567	1,506,069
4225 State Gov. Service Charges					
8000 General Fund	4,338,882	3,199,196	7,538,078	-	7,538,078
4250 Data Processing					
8000 General Fund	1,127,584	33,828	1,161,412	-	1,161,412
6400 Federal Funds Ltd	616	18	634	-	634

08/12/14 9:12 AM Page 41 of 62

Judicial Dept Agency Number: 19800

Detail Revenues & Expenditures - Requested Budget 2015-17 Biennium

Administration and Central Support

Version: V - 01 - Agency Request Budget Cross Reference Number: 19800-102-00-00-00000

Description	2015-17 Base Budget	Essential Packages	2015-17 Current Service Level	Policy Packages	2015-17 Agency Request Budget
All Funds	1,128,200	33,846	1,162,046	-	1,162,046
4300 Professional Services					
8000 General Fund	319,011	(77,363)	241,648	-	241,648
3400 Other Funds Ltd	428,936	14,155	443,091	-	443,091
6400 Federal Funds Ltd	216,129	7,132	223,261	-	223,261
All Funds	964,076	(56,076)	908,000	-	908,000
4315 IT Professional Services					
8000 General Fund	238,852	7,882	246,734	-	246,734
3400 Other Funds Ltd	121,064	3,995	125,059	-	125,059
6400 Federal Funds Ltd	199,598	6,587	206,185	-	206,185
All Funds	559,514	18,464	577,978	-	577,978
4325 Attorney General					
8000 General Fund	190,891	36,651	227,542	-	227,542
4375 Employee Recruitment and Develop					
8000 General Fund	25,426	763	26,189	-	26,189
6400 Federal Funds Ltd	429	13	442	-	442
All Funds	25,855	776	26,631	-	26,631
4400 Dues and Subscriptions					
8000 General Fund	741,150	22,235	763,385	3,569	766,954
6400 Federal Funds Ltd	1,958	59	2,017	-	2,017
All Funds	743,108	22,294	765,402	3,569	768,971
4425 Facilities Rental and Taxes					
8000 General Fund	3,493,485	139,739	3,633,224	35,177	3,668,401
n4	Page 42 of 62		BDV002A - Detail Rev	venues & Expenditure	s - Requested Budget

9:12 AM

Judicial Dept Agency Number: 19800

Detail Revenues & Expenditures - Requested Budget 2015-17 Biennium

Administration and Central Support

Version: V - 01 - Agency Request Budget Cross Reference Number: 19800-102-00-00-00000

Description	2015-17 Base Budget	Essential Packages	2015-17 Current Service Level	Policy Packages	2015-17 Agency Request Budget
4450 Fuels and Utilities	'				•
8000 General Fund	236,811	7,104	243,915	-	243,915
6400 Federal Funds Ltd	50	2	52	-	52
All Funds	236,861	7,106	243,967	-	243,967
4475 Facilities Maintenance					
8000 General Fund	153,581	4,607	158,188	-	158,188
6400 Federal Funds Ltd	143	4	147	-	147
All Funds	153,724	4,611	158,335	-	158,335
4575 Agency Program Related S and S					
8000 General Fund	314,370	9,431	323,801	-	323,801
6400 Federal Funds Ltd	315	9	324	-	324
All Funds	314,685	9,440	324,125	-	324,125
4650 Other Services and Supplies					
8000 General Fund	818,970	24,569	843,539	85,049	928,588
3400 Other Funds Ltd	335,001	10,050	345,051	-	345,051
6400 Federal Funds Ltd	602	18	620	-	620
All Funds	1,154,573	34,637	1,189,210	85,049	1,274,259
4700 Expendable Prop 250 - 5000					
8000 General Fund	12,553	377	12,930	5,139	18,069
6400 Federal Funds Ltd	5,823	175	5,998	-	5,998
All Funds	18,376	552	18,928	5,139	24,067
4715 IT Expendable Property					
8000 General Fund	217,670	6,530	224,200	38,000	262,200
4	Page 43 of 62		BDV002A - Detail Rev	enues & Expenditure	
4					BDV002A

Judicial Dept Agency Number: 19800

Detail Revenues & Expenditures - Requested Budget 2015-17 Biennium

Administration and Central Support

Version: V - 01 - Agency Request Budget Cross Reference Number: 19800-102-00-00-00000

Description	2015-17 Base Budget	Essential Packages	2015-17 Current Service Level	Policy Packages	2015-17 Agency Request Budget
3400 Other Funds Ltd	-	-	-	14,000	14,000
6400 Federal Funds Ltd	3,461	104	3,565	-	3,565
All Funds	221,131	6,634	227,765	52,000	279,765
TOTAL SERVICES & SUPPLIES					
8000 General Fund	14,809,572	3,492,960	18,302,532	702,180	19,004,712
3400 Other Funds Ltd	885,001	28,200	913,201	35,000	948,201
6400 Federal Funds Ltd	547,915	17,685	565,600	-	565,600
TOTAL SERVICES & SUPPLIES	\$16,242,488	\$3,538,845	\$19,781,333	\$737,180	\$20,518,513
CAPITAL OUTLAY					
5600 Data Processing Hardware					
8000 General Fund	2,267,112	68,013	2,335,125	-	2,335,125
3400 Other Funds Ltd	527,598	15,828	543,426	-	543,426
All Funds	2,794,710	83,841	2,878,551	-	2,878,551
SPECIAL PAYMENTS					
6020 Dist to Counties					
3400 Other Funds Ltd	-	-	-	34,900,000	34,900,000
TOTAL EXPENDITURES					
8000 General Fund	51,418,482	3,712,253	55,130,735	3,606,170	58,736,905
3400 Other Funds Ltd	6,936,375	56,900	6,993,275	36,268,440	43,261,715
6400 Federal Funds Ltd	1,230,300	27,984	1,258,284	-	1,258,284
TOTAL EXPENDITURES	\$59,585,157	\$3,797,137	\$63,382,294	\$39,874,610	\$103,256,904
ENDING BALANCE					
3400 Other Funds Ltd	8,112,473	(391,901)	7,720,572	(1,368,440)	6,352,132
08/12/14	Page 44 of 62		BDV002A - Detail Rev	enues & Expenditure	s - Requested Budget
9:12 AM					BDV002A

Judicial Dept Agency Number: 19800

Detail Revenues & Expenditures - Requested Budget 2015-17 Biennium Version: V - 01 - Agency Request Budget Cross Reference Number: 19800-102-00-00-00000

Administration and Central Support

Description	2015-17 Base Budget	Essential Packages	2015-17 Current Service Level	Policy Packages	2015-17 Agency Request Budget
6400 Federal Funds Ltd	27,984	(27,984)	-	-	-
TOTAL ENDING BALANCE	\$8,140,457	(\$419,885)	\$7,720,572	(\$1,368,440)	\$6,352,132
AUTHORIZED POSITIONS					
8150 Class/Unclass Positions	163	-	163	26	189
AUTHORIZED FTE					
8250 Class/Unclass FTE Positions	160.87	-	160.87	23.26	184.13

08/12/14 9:12 AM Page 45 of 62

Judicial Dept Agency Number: 19800

Detail Revenues & Expenditures - Requested Budget

2015-17 Biennium Mandated Payments Version: V - 01 - Agency Request Budget Cross Reference Number: 19800-200-00-00-00000

2015-17 Base Essential 2015-17 Policy 2015-17 Agency Current Service Packages Request Description Budget Packages Budget Level BEGINNING BALANCE 0025 Beginning Balance 3400 Other Funds Ltd 580.000 580.000 580,000 REVENUE CATEGORIES GENERAL FUND APPROPRIATION 0050 General Fund Appropriation 15,229,974 358,399 15.588.373 8000 General Fund 15.588.373 LICENSES AND FEES 0205 Business Lic and Fees 3400 Other Funds Ltd 70.416 70.416 70,416 DONATIONS AND CONTRIBUTIONS 0905 Donations 3400 Other Funds Ltd 496,248 496,248 496,248 TOTAL REVENUES 8000 General Fund 15,229,974 358.399 15,588,373 15.588.373 566,664 566,664 3400 Other Funds Ltd 566,664 TOTAL REVENUES \$15,796,638 \$358,399 \$16,155,037 \$16,155,037 AVAILABLE REVENUES 8000 General Fund 15,229,974 358.399 15.588.373 15,588,373 1,146,664 1,146,664 3400 Other Funds Ltd 1,146,664 TOTAL AVAILABLE REVENUES \$16,376,638 \$358,399 \$16,735,037 \$16,735,037 **EXPENDITURES** PERSONAL SERVICES

08/12/14 9:12 AM Page 46 of 62

Judicial Dept Agency Number: 19800

Detail Revenues & Expenditures - Requested Budget 2015-17 Biennium

Version: V - 01 - Agency Request Budget Cross Reference Number: 19800-200-00-00-00000

Mandated Payments

Description	2015-17 Base Budget	Essential Packages	2015-17 Current Service Level	Policy Packages	2015-17 Agency Request Budget
SALARIES & WAGES					'
3110 Class/Unclass Sal. and Per Diem					
8000 General Fund	2,785,676	-	2,785,676	-	2,785,676
3400 Other Funds Ltd	47,221	-	47,221	-	47,221
All Funds	2,832,897	-	2,832,897	-	2,832,897
3190 All Other Differential					
8000 General Fund	27,722	832	28,554	-	28,554
TOTAL SALARIES & WAGES					
8000 General Fund	2,813,398	832	2,814,230	-	2,814,230
3400 Other Funds Ltd	47,221	-	47,221	-	47,221
TOTAL SALARIES & WAGES	\$2,860,619	\$832	\$2,861,451	-	\$2,861,451
OTHER PAYROLL EXPENSES					
3210 Empl. Rel. Bd. Assessments					
8000 General Fund	979	-	979	-	979
3400 Other Funds Ltd	33	-	33	-	33
All Funds	1,012	-	1,012	-	1,012
3220 Public Employees' Retire Cont					
8000 General Fund	444,235	131	444,366	-	444,366
3400 Other Funds Ltd	7,456	-	7,456	-	7,456
All Funds	451,691	131	451,822	-	451,822
3221 Pension Obligation Bond					
8000 General Fund	157,653	16,518	174,171	-	174,171
3400 Other Funds Ltd	1,910	1,012	2,922	-	2,922
	Page 47 of 62		BDV002A - Detail Rev	enues & Expenditure	ss - Requested Budge
М					BDV0024

Judicial Dept Agency Number: 19800

Detail Revenues & Expenditures - Requested Budget 2015-17 Biennium

Mandated Payments

Version: V - 01 - Agency Request Budget Cross Reference Number: 19800-200-00-00-00000

Budget	Packages	Current Service Level	Packages	2015-17 Agenc Request Budget
159,563	17,530	177,093	-	177,093
215,228	64	215,292	-	215,293
3,612	-	3,612	-	3,61
218,840	64	218,904	-	218,90
1,536	-	1,536	-	1,53
51	-	51	-	- 5
1,587	-	1,587	-	1,58
15,313	1,567	16,880	-	16,88
176	107	283	-	- 28
15,489	1,674	17,163	-	17,16
781,466	-	781,466	-	781,46
25,774	-	25,774	-	25,77
807,240	-	807,240	-	807,24
1,616,410	18,280	1,634,690	-	1,634,69
39,012	1,119	40,131	-	40,13
\$1,655,422	\$19,399	\$1,674,821	-	\$1,674,82
4,429,808	19,112	4,448,920	-	4,448,92
Page 48 of 62		BDV002A - Detail Rev	enues & Expenditure	es - Requested Bud
· •	215,228 3,612 218,840 1,536 51 1,587 15,313 176 15,489 781,466 25,774 807,240 1,616,410 39,012 \$1,655,422 4,429,808	215,228 64 3,612 - 218,840 64  1,536 - 51 - 1,587 -  15,313 1,567 176 107 15,489 1,674  781,466 - 25,774 - 807,240 -  1,616,410 18,280 39,012 1,119  \$1,655,422 \$19,399  4,429,808 19,112	215,228       64       215,292         3,612       -       3,612         218,840       64       218,904         1,536       -       1,536         51       -       51         1,587       -       1,587         15,313       1,567       16,880         176       107       283         15,489       1,674       17,163         781,466       -       781,466         25,774       -       25,774         807,240       -       807,240         1,616,410       18,280       1,634,690         39,012       1,119       40,131         \$1,655,422       \$19,399       \$1,674,821         4,429,808       19,112       4,448,920	215,228 64 215,292 - 3,612 - 3,612 - 218,840 64 218,904 -  1,536 - 1,536 - 51 - 51 - 1,587 - 1,587 -  15,313 1,567 16,880 - 176 107 283 - 15,489 1,674 17,163 -  781,486 - 781,486 - 25,774 - 25,774 - 807,240 - 807,240 -  1,616,410 18,280 1,634,690 - 39,012 1,119 40,131 - \$1,655,422 \$19,399 \$1,674,821 -

2015-17 Chief Justice's Recommended Budget

Judicial Dept Agency Number: 19800

Detail Revenues & Expenditures - Requested Budget 2015-17 Biennium Version: V - 01 - Agency Request Budget Cross Reference Number: 19800-200-00-00-00000

Mandated Payments

Description	2015-17 Base Budget	Essential Packages	2015-17 Current Service Level	Policy Packages	2015-17 Agency Request Budget
3400 Other Funds Ltd	86,233	1,119	87,352	-	87,352
TOTAL PERSONAL SERVICES	\$4,516,041	\$20,231	\$4,536,272	-	\$4,536,272
SERVICES & SUPPLIES					
4100 Instate Travel					
8000 General Fund	25,656	770	26,426	-	26,426
3400 Other Funds Ltd	18,627	559	19,186	-	19,186
All Funds	44,283	1,329	45,612	-	45,612
4125 Out of State Travel					
3400 Other Funds Ltd	443	13	456	-	456
4150 Employee Training					
8000 General Fund	17,694	531	18,225	-	18,225
3400 Other Funds Ltd	33,027	991	34,018	-	34,018
All Funds	50,721	1,522	52,243	-	52,243
4175 Office Expenses					
8000 General Fund	7,079	212	7,291	-	7,291
4200 Telecommunications					
8000 General Fund	63,700	1,911	65,611	-	65,611
4250 Data Processing					
8000 General Fund	110,311	3,309	113,620	-	113,620
3400 Other Funds Ltd	17,903	537	18,440	-	18,440
All Funds	128,214	3,846	132,060	-	132,060
4300 Professional Services					
8000 General Fund	5,093,972	168,101	5,262,073	-	5,262,073

08/12/14 9:12 AM Page 49 of 62

Judicial Dept Agency Number: 19800

Detail Revenues & Expenditures - Requested Budget 2015-17 Biennium

Mandated Payments

Version: V - 01 - Agency Request Budget Cross Reference Number: 19800-200-00-00-00000

Description	2015-17 Base Budget	Essential Packages	2015-17 Current Service Level	Policy Packages	2015-17 Agency Request Budget
4400 Dues and Subscriptions					•
8000 General Fund	15,925	478	16,403	-	16,403
4575 Agency Program Related S and S					
8000 General Fund	5,360,047	160,801	5,520,848	-	5,520,848
3400 Other Funds Ltd	486,400	14,592	500,992	-	500,992
All Funds	5,846,447	175,393	6,021,840	-	6,021,840
4650 Other Services and Supplies					
8000 General Fund	31,466	944	32,410	-	32,410
4700 Expendable Prop 250 - 5000					
8000 General Fund	37,158	1,115	38,273	-	38,273
4715 IT Expendable Property					
8000 General Fund	37,158	1,115	38,273	-	38,273
TOTAL SERVICES & SUPPLIES					
8000 General Fund	10,800,166	339,287	11,139,453	-	11,139,453
3400 Other Funds Ltd	556,400	16,692	573,092	-	573,092
TOTAL SERVICES & SUPPLIES	\$11,356,566	\$355,979	\$11,712,545	-	\$11,712,545
TOTAL EXPENDITURES					
8000 General Fund	15,229,974	358,399	15,588,373	-	15,588,373
3400 Other Funds Ltd	642,633	17,811	660,444	-	660,444
TOTAL EXPENDITURES	\$15,872,607	\$376,210	\$16,248,817	-	\$16,248,817
ENDING BALANCE		·			·
3400 Other Funds Ltd	504,031	(17,811)	486,220	-	486,220
AUTHORIZED POSITIONS					
8/12/14	Page 50 of 62		BDV002A - Detail Reve	enues & Expenditur	es - Requested Budg

Judicial Dept Agency Number: 19800

Detail Revenues & Expenditures - Requested Budget 2015-17 Biennium

Cross Reference Number: 19800-200-00-00-00000

Version: V - 01 - Agency Request Budget

Mandated Payments

Description	2015-17 Base Budget	Essential Packages	2015-17 Current Service Level	Policy Packages	2015-17 Agency Request Budget
8150 Class/Unclass Positions	23	-	23	-	23
AUTHORIZED FTE					
8250 Class/Unclass FTE Positions	22.61	-	22.61	-	22.61

08/12/14 9:12 AM

Judicial Dept Agency Number: 19800

Detail Revenues & Expenditures - Requested Budget 2015-17 Biennium

3rd Party Debt Collection

Version: V - 01 - Agency Request Budget Cross Reference Number: 19800-210-00-00-00000

Description	2015-17 Base Budget	Essential Packages	2015-17 Current Service Level	Policy Packages	2015-17 Agency Request Budget
REVENUE CATEGORIES					
GENERAL FUND APPROPRIATION					
0050 General Fund Appropriation					
8000 General Fund	11,511,551	345,347	11,856,898	-	11,856,898
AVAILABLE REVENUES					
8000 General Fund	11,511,551	345,347	11,856,898	-	11,856,898
EXPENDITURES					
SERVICES & SUPPLIES					
4650 Other Services and Supplies					
8000 General Fund	11,511,551	345,347	11,856,898	-	11,856,898

08/12/14 9:12 AM Page 52 of 62

Judicial Dept Agency Number: 19800

Detail Revenues & Expenditures - Requested Budget 2015-17 Biennium

External Pass-Throughs

Version: V - 01 - Agency Request Budget Cross Reference Number: 19800-220-00-00-00000

Description	2015-17 Base Budget	Essential Packages	2015-17 Current Service Level	Policy Packages	2015-17 Agency Request Budget
REVENUE CATEGORIES	,				•
GENERAL FUND APPROPRIATION					
0050 General Fund Appropriation					
8000 General Fund	14,751,350	391,040	15,142,390		- 15,142,390
TRANSFERS IN					
1010 Transfer In - Intrafund					
3400 Other Funds Ltd	11,900,000	-	11,900,000		- 11,900,000
TOTAL REVENUES					
8000 General Fund	14,751,350	391,040	15,142,390		- 15,142,390
3400 Other Funds Ltd	11,900,000	-	11,900,000		- 11,900,000
TOTAL REVENUES	\$26,651,350	\$391,040	\$27,042,390		- \$27,042,390
AVAILABLE REVENUES					
8000 General Fund	14,751,350	391,040	15,142,390		- 15,142,390
3400 Other Funds Ltd	11,900,000	-	11,900,000		- 11,900,000
TOTAL AVAILABLE REVENUES	\$26,651,350	\$391,040	\$27,042,390		- \$27,042,390
EXPENDITURES					
SPECIAL PAYMENTS					
6020 Dist to Counties					
8000 General Fund	14,474,768	382,743	14,857,511		- 14,857,511
6030 Dist to Non-Gov Units					
8000 General Fund	276,582	8,297	284,879		- 284,879
3400 Other Funds Ltd	11,900,000	-	11,900,000		- 11,900,000
All Funds	12,176,582	8,297	12,184,879		- 12,184,879
8/12/14	Page 53 of 62		BDV002A - Detail Rev	enues & Expenditu	res - Requested Budge
:12 AM					BDV0024

Judicial Dept Agency Number: 19800

Detail Revenues & Expenditures - Requested Budget 2015-17 Biennium Version: V - 01 - Agency Request Budget Cross Reference Number: 19800-220-00-00-00000

External Pass-Throughs

Description	2015-17 Base Budget	Essential Packages	2015-17 Current Service Level	Policy Packages	2015-17 Agency Request Budget
TOTAL SPECIAL PAYMENTS					
8000 General Fund	14,751,350	391,040	15,142,390	-	15,142,390
3400 Other Funds Ltd	11,900,000	-	11,900,000	-	11,900,000
TOTAL SPECIAL PAYMENTS	\$26,651,350	\$391,040	\$27,042,390	-	\$27,042,390

08/12/14 9:12 AM Page 54 of 62

BDV002A - Detail Revenues & Expenditures - Requested Budget

BDV002A

Judicial Dept Agency Number: 19800

Detail Revenues & Expenditures - Requested Budget

2015-17 Biennium

State Court Facilities Security Account

Version: V - 01 - Agency Request Budget Cross Reference Number: 19800-400-00-00-00000

Description	2015-17 Base Budget	Essential Packages	2015-17 Current Service Level	Policy Packages	2015-17 Agency Request Budget
REVENUE CATEGORIES					
GENERAL FUND APPROPRIATION					
0050 General Fund Appropriation					
8000 General Fund	33,747	(33,747)	-	-	-
TRANSFERS IN					
1050 Transfer In Other					
3400 Other Funds Ltd	-	-	-	6,149,028	6,149,028
1150 Tsfr From Revenue, Dept of					
3400 Other Funds Ltd	9,807,016	(3,335,772)	6,471,244	-	6,471,244
TOTAL TRANSFERS IN					
3400 Other Funds Ltd	9,807,016	(3,335,772)	6,471,244	6,149,028	12,620,272
TOTAL REVENUES					
8000 General Fund	33,747	(33,747)	-	-	-
3400 Other Funds Ltd	9,807,016	(3,335,772)	6,471,244	6,149,028	12,620,272
TOTAL REVENUES	\$9,840,763	(\$3,369,519)	\$6,471,244	\$6,149,028	\$12,620,272
AVAILABLE REVENUES					
8000 General Fund	33,747	(33,747)	-	-	-
3400 Other Funds Ltd	9,807,016	(3,335,772)	6,471,244	6,149,028	12,620,272
TOTAL AVAILABLE REVENUES	\$9,840,763	(\$3,369,519)	\$6,471,244	\$6,149,028	\$12,620,272

**EXPENDITURES** 

PERSONAL SERVICES

SALARIES & WAGES

3110 Class/Unclass Sal. and Per Diem

08/12/14 9:12 AM Page 55 of 62

BDV002A - Detail Revenues & Expenditures - Requested Budget

BDV002A

Judicial Dept Agency Number: 19800

Detail Revenues & Expenditures - Requested Budget 2015-17 Biennium

State Court Facilities Security Account

Version: V - 01 - Agency Request Budget Cross Reference Number: 19800-400-00-00-00000

BDV002A

Description	2015-17 Base Budget	Essential Packages	2015-17 Current Service Level	Policy Packages	2015-17 Agency Request Budget
3400 Other Funds Ltd	637,200	-	637,200	-	637,200
OTHER PAYROLL EXPENSES					
3210 Empl. Rel. Bd. Assessments					
3400 Other Funds Ltd	176	-	176	-	176
3220 Public Employees' Retire Cont					
3400 Other Funds Ltd	100,614	-	100,614	-	100,614
3221 Pension Obligation Bond					
8000 General Fund	30,759	(30,759)	-	-	-
3400 Other Funds Ltd	-	39,436	39,436	-	39,436
All Funds	30,759	8,677	39,436	-	39,436
3230 Social Security Taxes					
3400 Other Funds Ltd	48,745	-	48,745	-	48,745
3250 Worker's Comp. Assess. (WCD)					
3400 Other Funds Ltd	276	-	276	-	276
3260 Mass Transit Tax					
8000 General Fund	2,988	(2,988)	-	-	-
3400 Other Funds Ltd	202	3,621	3,823	-	3,823
All Funds	3,190	633	3,823	-	3,823
3270 Flexible Benefits					
3400 Other Funds Ltd	142,560	-	142,560	-	142,560
TOTAL OTHER PAYROLL EXPENSES					
8000 General Fund	33,747	(33,747)	-	-	-
3400 Other Funds Ltd	292,573	43,057	335,630	-	335,630
08/12/14	Page 56 of 62		BDV002A - Detail Rev	venues & Expenditure	s - Requested Budget

9:12 AM

Judicial Dept Agency Number: 19800

Detail Revenues & Expenditures - Requested Budget 2015-17 Biennium

State Court Facilities Security Account

Version: V - 01 - Agency Request Budget Cross Reference Number: 19800-400-00-00-00000

Description	2015-17 Base Budget	Essential Packages	2015-17 Current Service Level	Policy Packages	2015-17 Agency Request Budget
TOTAL OTHER PAYROLL EXPENSES	\$326,320	\$9,310	\$335,630	-	\$335,630
TOTAL PERSONAL SERVICES					
8000 General Fund	33,747	(33,747)	-	-	-
3400 Other Funds Ltd	929,773	43,057	972,830	-	972,830
TOTAL PERSONAL SERVICES	\$963,520	\$9,310	\$972,830	-	\$972,830
SERVICES & SUPPLIES					
4315 IT Professional Services					
3400 Other Funds Ltd	2,362,463	77,961	2,440,424	-	2,440,424
CAPITAL OUTLAY					
5550 Data Processing Software					
3400 Other Funds Ltd	8,804	264	9,068	-	9,068
5800 Professional Services					
3400 Other Funds Ltd	3,545,858	(3,545,858)	-	3,662,872	3,662,872
TOTAL CAPITAL OUTLAY					
3400 Other Funds Ltd	3,554,662	(3,545,594)	9,068	3,662,872	3,671,940
SPECIAL PAYMENTS					
6020 Dist to Counties					
3400 Other Funds Ltd	2,960,118	88,804	3,048,922	2,486,156	5,535,078
TOTAL EXPENDITURES					
8000 General Fund	33,747	(33,747)	-	-	-
3400 Other Funds Ltd	9,807,016	(3,335,772)	6,471,244	6,149,028	12,620,272
TOTAL EXPENDITURES	\$9,840,763	(\$3,369,519)	\$6,471,244	\$6,149,028	\$12,620,272
AUTHORIZED POSITIONS				<u> </u>	

08/12/14

08/12/14 Page 57 of 62 9:12 AM

Judicial Dept Agency Number: 19800

Detail Revenues & Expenditures - Requested Budget 2015-17 Biennium Version: V - 01 - Agency Request Budget Cross Reference Number: 19800-400-00-00-00000

State Court Facilities Security Account

Description	2015-17 Base Budget	Essential Packages	2015-17 Current Service Level	Policy Packages	2015-17 Agency Request Budget
8150 Class/Unclass Positions	4	-	4	-	4
AUTHORIZED FTE					
8250 Class/Unclass FTE Positions	4.00	-	4.00	-	4.00

08/12/14 9:12 AM Page 58 of 62

Judicial Dept Agency Number: 19800

Version: V - 01 - Agency Request Budget

Cross Reference Number: 19800-500-00-00-00000

Detail Revenues & Expenditures - Requested Budget

2015-17 Biennium

Description	2015-17 Base Budget	Essential Packages	2015-17 Current Service Level	Policy Packages	2015-17 Agency Request Budget
BEGINNING BALANCE			l		
0025 Beginning Balanœ					
3400 Other Funds Ltd	5,876,215	-	5,876,215	-	5,876,215
REVENUE CATEGORIES					
GENERAL FUND APPROPRIATION					
0050 General Fund Appropriation					
8000 General Fund	2,158,734	69,927	2,228,661	-	2,228,661
BOND SALES					
0555 General Fund Obligation Bonds					
3400 Other Funds Ltd	24,780,936	(24,780,936)	-	11,400,000	11,400,000
TOTAL REVENUES					
8000 General Fund	2,158,734	69,927	2,228,661	-	2,228,661
3400 Other Funds Ltd	24,780,936	(24,780,936)	-	11,400,000	11,400,000
TOTAL REVENUES	\$26,939,670	(\$24,711,009)	\$2,228,661	\$11,400,000	\$13,628,661
AVAILABLE REVENUES					
8000 General Fund	2,158,734	69,927	2,228,661	-	2,228,661
3400 Other Funds Ltd	30,657,151	(24,780,936)	5,876,215	11,400,000	17,276,215
TOTAL AVAILABLE REVENUES	\$32,815,885	(\$24,711,009)	\$8,104,876	\$11,400,000	\$19,504,876
EXPENDITURES					
PERSONAL SERVICES					
SALARIES & WAGES					
3110 Class/Unclass Sal. and Per Diem					
3400 Other Funds Ltd	-	-	-	2,659,688	2,659,688
8/12/14	Page 59 of 62		BDV002A - Detail Rev	enues & Expenditure	ss - Requested Budg
:12 AM					BDV002

Judicial Dept Agency Number: 19800

Detail Revenues & Expenditures - Requested Budget 2015-17 Biennium

eCourt Program

Version: V - 01 - Agency Request Budget Cross Reference Number: 19800-500-00-00-00000

Description	2015-17 Base Budget	Essential Packages	2015-17 Current Service Level	Policy Packages	2015-17 Agency Request Budget
OTHER PAYROLL EXPENSES	•				
3210 Empl. Rel. Bd. Assessments					
3400 Other Funds Ltd	-	-	-	1,672	1,672
3220 Public Employees' Retire Cont					
3400 Other Funds Ltd	-	-	-	419,966	419,966
3221 Pension Obligation Bond					
3400 Other Funds Ltd	321,242	(321,242)	-	-	-
3230 Social Security Taxes					
3400 Other Funds Ltd	-	-	-	203,457	203,457
3250 Worker's Comp. Assess. (WCD)					
3400 Other Funds Ltd	-	-	-	2,622	2,622
3270 Flexible Benefits					
3400 Other Funds Ltd	-	-	-	1,385,040	1,385,040
3280 Other OPE					
3400 Other Funds Ltd	671,046	(671,046)	-	320,340	320,340
TOTAL OTHER PAYROLL EXPENSES					
3400 Other Funds Ltd	992,288	(992,288)	-	2,333,097	2,333,097
TOTAL PERSONAL SERVICES					
3400 Other Funds Ltd	992,288	(992,288)	-	4,992,785	4,992,785
SERVICES & SUPPLIES					
4100 Instate Travel					
3400 Other Funds Ltd	549,656	(549,656)	-	505,632	505,632
4150 Employee Training					
V12/14	Page 60 of 62		BDV002A - Detail Rev	venues & Expenditure	s - Requested Budget
12 AM					BDV002A

Judicial Dept Agency Number: 19800

Detail Revenues & Expenditures - Requested Budget 2015-17 Biennium

Version: V - 01 - Agency Request Budget Cross Reference Number: 19800-500-00-00-00000

eCourt Program

Description	2015-17 Base Budget	Essential Packages	2015-17 Current Service Level	Policy Packages	2015-17 Agency Request Budget
3400 Other Funds Ltd	24,000	(24,000)	-	-	-
4175 Office Expenses					
3400 Other Funds Ltd	125,664	(125,664)	-	15,000	15,000
4200 Telecommunications					
3400 Other Funds Ltd	16,800	(16,800)	-	15,000	15,000
4250 Data Processing					
8000 General Fund	437,194	13,116	450,310	-	450,310
4300 Professional Services					
3400 Other Funds Ltd	60,000	(60,000)	-	-	-
4315 IT Professional Services					
8000 General Fund	1,721,540	56,811	1,778,351	-	1,778,351
3400 Other Funds Ltd	9,231,143	(9,231,143)	-	8,664,738	8,664,738
All Funds	10,952,683	(9,174,332)	1,778,351	8,664,738	10,443,089
4425 Facilities Rental and Taxes					
3400 Other Funds Ltd	789,652	(789,652)	-	300,230	300,230
4715 IT Expendable Property					
3400 Other Funds Ltd	1,617,583	(1,617,583)	-	1,461,111	1,461,111
TOTAL SERVICES & SUPPLIES					
8000 General Fund	2,158,734	69,927	2,228,661	-	2,228,661
3400 Other Funds Ltd	12,414,498	(12,414,498)	-	10,961,711	10,961,711
TOTAL SERVICES & SUPPLIES	\$14,573,232	(\$12,344,571)	\$2,228,661	\$10,961,711	\$13,190,372

CAPITAL OUTLAY

5550 Data Processing Software

08/12/14 9:12 AM Page 61 of 62

BDV002A - Detail Revenues & Expenditures - Requested Budget BDV002A

Judicial Dept Agency Number: 19800

Detail Revenues & Expenditures - Requested Budget

2015-17 Biennium Cross Reference Number: 19800-500-00-000000

eCourt Program

Description	2015-17 Base Budget	Essential Packages	2015-17 Current Service Level	Policy Packages	2015-17 Agency Request Budget
3400 Other Funds Ltd	3,136,881	(3,136,881)	-	1,321,719	1,321,719
TOTAL EXPENDITURES					
8000 General Fund	2,158,734	69,927	2,228,661	-	2,228,661
3400 Other Funds Ltd	16,543,667	(16,543,667)	-	17,276,215	17,276,215
TOTAL EXPENDITURES	\$18,702,401	(\$16,473,740)	\$2,228,661	\$17,276,215	\$19,504,876
ENDING BALANCE					
3400 Other Funds Ltd	14,113,484	(8,237,269)	5,876,215	(5,876,215)	-
AUTHORIZED POSITIONS					
8150 Class/Unclass Positions	-	-	-	38	38
AUTHORIZED FTE					
8250 Class/Unclass FTE Positions	-	-	-	22.24	22.24

08/12/14 9:12 AM Page 62 of 62

BDV002A - Detail Revenues & Expenditures - Requested Budget BDV002A

Version: V - 01 - Agency Request Budget

#### BDV004B - Detail Revenues and Expenditures - Essential Packages (Agency/SCR)

Judicial Dept Agency Number 19800

BDV004B 2015-17 Biennium Judicial Dept Version: V - 01 - Agency Request Budget Cross Reference Number: 19800-000-00-00-00000

Donate to a	Total Essential Packages	Pkg: 010 Non-PICS PsnI Svc / Vacancy Factor	Pkg: 022 Phase-out Pgm & One-time Costs	Pkg: 031 Standard Inflation	Pkg: 032 Above Standard Inflation	
Description	rackages	Vacancy Factor	One-time Costs		mation	
		Priority: 00	Priority: 00	Priority: 00	Priority: 00	
REVENUE CATEGORIES		Priority. 00	Priority. 00	Priority. 00	Priority. 00	
GENERAL FUND APPROPRIATION						
0050 General Fund Appropriation						
8000 General Fund	3,105,689	641,577	(2.740.702)	5.150,753	24,151	
BOND SALES	3,105,669	641,577	(2,710,792)	5,150,755	24,151	
0555 General Fund Obligation Bonds						
3400 Other Funds Ltd	(25,646,256)	-	(25,646,256)	-	-	
TRANSFERS IN						
1150 Tsfr From Revenue, Dept of						
3400 Other Funds Ltd	(3,335,772)	43,057	(3,545,858)	159,942	7,087	
REVENUE CATEGORIES						
8000 General Fund	3,105,689	641,577	(2,710,792)	5,150,753	24,151	
3400 Other Funds Ltd	(28,982,028)	43,057	(29,192,114)	159,942	7,087	
TOTAL REVENUE CATEGORIES	(\$25,876,339)	\$684,634	(\$31,902,906)	\$5,310,695	\$31,238	
AVAILABLE REVENUES						
8000 General Fund	3,105,689	641,577	(2,710,792)	5,150,753	24,151	
3400 Other Funds Ltd	(28,982,028)	43,057	(29,192,114)	159,942	7,087	
TOTAL AVAILABLE REVENUES	(\$25,876,339)	\$684,634	(\$31,902,906)	\$5,310,695	\$31,238	

**EXPENDITURES** 

PERSONAL SERVICES

**SALARIES & WAGES** 

3160 Temporary Appointments

08/12/14 9:12 AM Page 1 of 43

Judicial Dept Agency Number 19800

BDV004B 2015-17 Biennium **Judicial Dept** 

Version: V - 01 - Agency Request Budget Cross Reference Number: 19800-000-00-00-00000

Description	Total Essential Packages	Pkg: 010 Non-PICS PsnI Svc / Vacancy Factor	Pkg: 022 Phase-out Pgm & One-time Costs	Pkg: 031 Standard Inflation	Pkg: 032 Above Standard Inflation	
		Priority: 00	Priority: 00	Priority: 00	Priority: 00	
8000 General Fund	28,621	28,621	-	-	-	
3400 Other Funds Ltd	7,422	7,422	-	-	-	
6400 Federal Funds Ltd	32	32	-	-	-	
All Funds	36,075	36,075	-	-	_	
3190 All Other Differential						
8000 General Fund	37,416	37,416	-	-	-	
3400 Other Funds Ltd	5,365	5,365	-	-	_	
All Funds	42,781	42,781	-	-	-	
SALARIES & WAGES						
8000 General Fund	66,037	66,037	-	-	-	
3400 Other Funds Ltd	12,787	12,787	-	-	-	
6400 Federal Funds Ltd	32	32	-	-	-	
TOTAL SALARIES & WAGES	\$78,856	\$78,856	-	-	-	
OTHER PAYROLL EXPENSES						
3220 Public Employees Retire Cont						
8000 General Fund	5,908	5,908	-	-	-	
3400 Other Funds Ltd	847	847	-	-	-	
All Funds	6,755	6,755	-	-	-	
3221 Pension Obligation Bond						
8000 General Fund	518,481	518,481	-	-	-	
3400 Other Funds Ltd	(367,440)	(367,440)	-	-	-	
6400 Federal Funds Ltd	(66)	(66)	-	-	-	
All Funds	150,975	150,975	-	-	-	
08/12/14		Page 2 of 43		Detail R	Revenues & Expenditure	es - Essential Packages

9:12 AM

Judicial Dept

Agency Number 19800

BDV004B

BDV004B 2015-17 Biennium Judicial Dept Version: V - 01 - Agency Request Budget Cross Reference Number: 19800-000-00-00-00000

Description	Total Essential Packages	Pkg: 010 Non-PICS PsnI Svc / Vacancy Factor	Pkg: 022 Phase-out Pgm & One-time Costs	Pkg: 031 Standard Inflation	Pkg: 032 Above Standard Inflation	
		Priority: 00	Priority: 00	Priority: 00	Priority: 00	
3230 Social Security Taxes						
8000 General Fund	5,053	5,053	-	-	-	
3400 Other Funds Ltd	978	978	-	-	-	
6400 Federal Funds Ltd	2	2	-	-	-	
All Funds	6,033	6,033	-	-	-	
3240 Unemployment Assessments						
8000 General Fund	21,338	21,338	-	-	-	
3260 Mass Transit Tax						
8000 General Fund	20,112	20,112	-	-	-	
3400 Other Funds Ltd	3,464	3,464	-	-	-	
All Funds	23,576	23,576	-	-	-	
3280 Other OPE						
8000 General Fund	(2,571,144)	4,648	(2,575,792)	-	-	
3400 Other Funds Ltd	(671,046)	-	(671,046)	-	-	
6400 Federal Funds Ltd	10,331	10,331	-	-	-	
All Funds	(3,231,859)	14,979	(3,246,838)	-	-	
OTHER PAYROLL EXPENSES						
8000 General Fund	(2,000,252)	575,540	(2,575,792)	-	-	
3400 Other Funds Ltd	(1,033,197)	(362,151)	(671,046)	-	-	
6400 Federal Funds Ltd	10,267	10,267	-	-	-	
TOTAL OTHER PAYROLL EXPENSES	(\$3,023,182)	\$223,656	(\$3,246,838)	-	-	
PERSONAL SERVICES						
8000 General Fund	(1,934,215)	641,577	(2,575,792)	-	-	
08/12/14		Page 3 of 43		Detail R	levenues & Expenditur	es - Essential Packages

9:12 AM

Judicial Dept Agency Number 19800

BDV004B 2015-17 Biennium Judicial Dept Version: V - 01 - Agency Request Budget Cross Reference Number: 19800-000-00-00-00000

	Total Essential	Pkg: 010 Non-PICS Psnl Svc /	Pkg: 022 Phase-out Pgm &	Pkg: 031 Standard Inflation	Pkg: 032 Above Standard	
Description	Packages	Vacancy Factor	One-time Costs		Inflation	
		Priority: 00	Priority: 00	Priority: 00	Priority: 00	
3400 Other Funds Ltd	(1,020,410)	(349,364)	(671,046)	-	-	
6400 Federal Funds Ltd	10,299	10,299	-	-	-	
TOTAL PERSONAL SERVICES	(\$2,944,326)	\$302,512	(\$3,246,838)	-	-	
SERVICES & SUPPLIES						
4100 Instate Travel						
8000 General Fund	16,532	-	-	16,532	-	
3400 Other Funds Ltd	(548,220)	-	(549,656)	1,436	-	
6400 Federal Funds Ltd	1,260	-	-	1,260	-	
All Funds	(530,428)	-	(549,656)	19,228	-	
4125 Out of State Travel						
8000 General Fund	1,119	-	-	1,119	-	
3400 Other Funds Ltd	22	-	-	22	-	
6400 Federal Funds Ltd	1	-	-	1	-	
All Funds	1,142	-	-	1,142	-	
4150 Employee Training						
8000 General Fund	16,287	-	-	16,287	-	
3400 Other Funds Ltd	(20,710)	-	(24,000)	3,290	-	
6400 Federal Funds Ltd	1,622	-	-	1,622	-	
All Funds	(2,801)	-	(24,000)	21,199	-	
4175 Office Expenses						
8000 General Fund	172,247	-	-	172,247	-	
3400 Other Funds Ltd	(101,058)	-	(125,664)	24,606	-	
6400 Federal Funds Ltd	558	-	-	558	-	

08/12/14 9:12 AM Page 4 of 43

Judicial Dept Agency Number 19800

BDV004B 2015-17 Biennium Judicial Dept Version: V - 01 - Agency Request Budget Cross Reference Number: 19800-000-00-00-00000

Description	Total Essential Packages	Pkg: 010 Non-PICS PsnI Svc / Vacancy Factor	Pkg: 022 Phase-out Pgm & One-time Costs	Pkg: 031 Standard Inflation	Pkg: 032 Above Standard Inflation	
2000.						
		Priority: 00	Priority: 00	Priority: 00	Priority: 00	
All Funds	71,747	-	(125,664)	197,411	-	
4200 Telecommunications						
8000 General Fund	99,696	-	-	99,696	-	
3400 Other Funds Ltd	(15,796)	-	(16,800)	1,004	-	
6400 Federal Funds Ltd	123	-	-	123	-	
All Funds	84,023	-	(16,800)	100,823	-	
4225 State Gov. Service Charges						
8000 General Fund	3,199,196	-	-	3,199,196	-	
4250 Data Processing						
8000 General Fund	55,032	-	-	55,032	-	
3400 Other Funds Ltd	600	-	-	600	-	
6400 Federal Funds Ltd	18	-	-	18	-	
All Funds	55,650	-	-	55,650	-	
4275 Publicity and Publications						
3400 Other Funds Ltd	897	-	-	897	-	
4300 Professional Services						
8000 General Fund	115,799	-	(85,000)	182,622	18,177	
3400 Other Funds Ltd	(40,053)	-	(60,000)	18,134	1,813	
6400 Federal Funds Ltd	7,132	-	-	6,484	648	
All Funds	82,878	-	(145,000)	207,240	20,638	
4315 IT Professional Services						
8000 General Fund	65,711	-	-	59,737	5,974	
3400 Other Funds Ltd	(9,149,187)	-	(9,231,143)	74,506	7,450	

08/12/14 9:12 AM Page 5 of 43

Judicial Dept Agency Number 19800

BDV004B 2015-17 Biennium Judicial Dept Version: V - 01 - Agency Request Budget Cross Reference Number: 19800-000-00-00-00000

	Total Essential	Pkg: 010 Non-PICS Psnl Svc /	Pkg: 022 Phase-out Pgm &	Pkg: 031 Standard Inflation	Pkg: 032 Above Standard	
Description	Packages	Vacancy Factor	One-time Costs		Inflation	
		Priority: 00	Priority: 00	Priority: 00	Priority: 00	
6400 Federal Funds Ltd	6,587	-	-	5,988	599	
All Funds	(9,076,889)	-	(9,231,143)	140,231	14,023	
4325 Attorney General						
8000 General Fund	36,651	-	-	36,651	-	
4375 Employee Recruitment and Develop						
8000 General Fund	4,429	-	-	4,429	-	
3400 Other Funds Ltd	54	-	-	54	-	
6400 Federal Funds Ltd	13	-	-	13	-	
All Funds	4,496	-	-	4,496	-	
4400 Dues and Subscriptions						
8000 General Fund	40,735	-	-	40,735	-	
3400 Other Funds Ltd	242	-	-	242	-	
6400 Federal Funds Ltd	59	-	-	59	-	
All Funds	41,036	-	-	41,036	-	
4425 Facilities Rental and Taxes						
8000 General Fund	139,739	-	-	139,739	-	
3400 Other Funds Ltd	(789,652)	-	(789,652)	-	-	
All Funds	(649,913)	-	(789,652)	139,739	-	
4450 Fuels and Utilities						
8000 General Fund	7,531	-	-	7,531	-	
3400 Other Funds Ltd	5	-	-	5	-	
6400 Federal Funds Ltd	2	-	-	2	-	
All Funds	7,538	-	-	7,538	-	

08/12/14 9:12 AM Page 6 of 43

Judicial Dept Agency Number 19800

BDV004B 2015-17 Biennium Judicial Dept Version: V - 01 - Agency Request Budget Cross Reference Number: 19800-000-00-00-00000

Description	Total Essential Packages	Pkg: 010 Non-PICS PsnI Svc / Vacancy Factor	Pkg: 022 Phase-out Pgm & One-time Costs	Pkg: 031 Standard Inflation	Pkg: 032 Above Standard Inflation	
		Priority: 00	Priority: 00	Priority: 00	Priority: 00	
4475 Facilities Maintenance						
8000 General Fund	5,711	-	-	5,711	-	
3400 Other Funds Ltd	14	-	-	14	-	
6400 Federal Funds Ltd	4	-	-	4	-	
All Funds	5,729	-	-	5,729	-	
4575 Agency Program Related S and S						
8000 General Fund	172,097	-	-	172,097	-	
3400 Other Funds Ltd	14,624	-	-	14,624	-	
6400 Federal Funds Ltd	9	-	-	9	-	
All Funds	186,730	-	-	186,730	-	
4625 Other COP Costs						
3400 Other Funds Ltd	(530,319)	-	(530,319)	-	-	
4650 Other Services and Supplies						
8000 General Fund	375,769	-	-	375,769	_	
3400 Other Funds Ltd	10,079	-	-	10,079	_	
6400 Federal Funds Ltd	18	-	-	18	_	
All Funds	385,866	-	-	385,866	-	
4700 Expendable Prop 250 - 5000						
8000 General Fund	39,351	-	-	39,351	-	
3400 Other Funds Ltd	8,367	-	-	8,367	-	
6400 Federal Funds Ltd	175	-	-	175	-	
All Funds	47,893	-	-	47,893	_	
4715 IT Expendable Property						

08/12/14 9:12 AM Page 7 of 43

Judicial Dept Agency Number 19800

BDV004B 2015-17 Biennium Judicial Dept

Version: V - 01 - Agency Request Budget Cross Reference Number: 19800-000-00-00-00000

	Total Essential	Pkg: 010 Non-PICS Psnl Svc /	Pkg: 022 Phase-out Pgm &	Pkg: 031 Standard Inflation	Pkg: 032 Above Standard	
Description	Packages	Vacancy Factor	One-time Costs		Inflation	
		Priority: 00	Priority: 00	Priority: 00	Priority: 00	
8000 General Fund	14,598	-	-	14,598	-	
3400 Other Funds Ltd	(1,604,261)	-	(1,617,583)	13,322	-	
6400 Federal Funds Ltd	104	-	-	104	-	
All Funds	(1,589,559)	-	(1,617,583)	28,024	-	
SERVICES & SUPPLIES						
8000 General Fund	4,578,230	-	(85,000)	4,639,079	24,151	
3400 Other Funds Ltd	(12,764,352)	-	(12,944,817)	171,202	9,263	
6400 Federal Funds Ltd	17,685	-	-	16,438	1,247	
TOTAL SERVICES & SUPPLIES	(\$8,168,437)	-	(\$13,029,817)	\$4,826,719	\$34,661	
CAPITAL OUTLAY						
5100 Office Furniture and Fixtures						
8000 General Fund	2,621	-	-	2,621	-	
3400 Other Funds Ltd	272	-	-	272	-	
All Funds	2,893	-	-	2,893	-	
5550 Data Processing Software						
3400 Other Funds Ltd	(3,136,617)	-	(3,136,881)	264	-	
5600 Data Processing Hardware						
8000 General Fund	68,013	-	-	68,013	-	
3400 Other Funds Ltd	15,828	-	-	15,828	-	
All Funds	83,841	-	-	83,841	-	
5800 Professional Services						
3400 Other Funds Ltd	(3,545,858)	-	(3,545,858)	-	-	
CAPITAL OUTLAY						

08/12/14 9:12 AM Page 8 of 43

Judicial Dept Agency Number 19800

BDV004B 2015-17 Biennium Judicial Dept Version: V - 01 - Agency Request Budget Cross Reference Number: 19800-000-00-00-00000

Description	Total Essential Packages	Pkg: 010 Non-PICS PsnI Svc / Vacancy Factor	Pkg: 022 Phase-out Pgm & One-time Costs	Pkg: 031 Standard Inflation	Pkg: 032 Above Standard Inflation	
		Priority: 00	Priority: 00	Priority: 00	Priority: 00	
8000 General Fund	70,634	-	-	70,634	-	
3400 Other Funds Ltd	(6,666,375)	-	(6,682,739)	16,364	-	
TOTAL CAPITAL OUTLAY	(\$6,595,741)	-	(\$6,682,739)	\$86,998	-	
SPECIAL PAYMENTS						
6020 Dist to Counties						
8000 General Fund	382,743	-	(50,000)	432,743	-	
3400 Other Funds Ltd	88,804	-	-	88,804	-	
All Funds	471,547	-	(50,000)	521,547	-	
6030 Dist to Non-Gov Units						
8000 General Fund	8,297	-	-	8,297	-	
SPECIAL PAYMENTS						
8000 General Fund	391,040	-	(50,000)	441,040	-	
3400 Other Funds Ltd	88,804	-	-	88,804	-	
TOTAL SPECIAL PAYMENTS	\$479,844	-	(\$50,000)	\$529,844	-	
EXPENDITURES						
8000 General Fund	3,105,689	641,577	(2,710,792)	5,150,753	24,151	
3400 Other Funds Ltd	(20,362,333)	(349,364)	(20,298,602)	276,370	9,263	
6400 Federal Funds Ltd	27,984	10,299	-	16,438	1,247	
TOTAL EXPENDITURES	(\$17,228,660)	\$302,512	(\$23,009,394)	\$5,443,561	\$34,661	
ENDING BALANCE						
8000 General Fund	-	-	-	-	-	
3400 Other Funds Ltd	(8,619,695)	392,421	(8,893,512)	(116,428)	(2,176)	
08/12/14 9:12 AM		Page 9 of 43		Detail Re	evenues & Expenditure	s - Essential Packages BDV004B

Judicial Dept Agency Number 19800

BDV004B 2015-17 Biennium Judicial Dept Version: V - 01 - Agency Request Budget Cross Reference Number: 19800-000-00-00-00000

Description	Total Essential Packages	Pkg: 010 Non-PICS PsnI Svc / Vacancy Factor  Priority: 00	Pkg: 022 Phase-out Pgm & One-time Costs  Priority: 00	Pkg: 031 Standard Inflation Priority: 00	Pkg: 032 Above Standard Inflation  Priority: 00	
6400 Federal Funds Ltd	(27,984)	(10,299)	-	(16,438)	(1,247)	
TOTAL ENDING BALANCE	(\$8,647,679)	\$382,122	(\$8,893,512)	(\$132,866)	(\$3,423)	

08/12/14 9:12 AM Page 10 of 43

Judicial Dept Agency Number 19800

BDV004B 2015-17 Biennium Judicial Compensation Version: V - 01 - Agency Request Budget Cross Reference Number: 19800-010-00-00-00000

Description	Total Essential Packages	Pkg: 010 Non-PICS PsnI Svc / Vacancy Factor	Pkg: 022 Phase-out Pgm & One-time Costs		
		Priority: 00	Priority: 00		
REVENUE CATEGORIES	<u>'</u>			•	
GENERAL FUND APPROPRIATION					
0050 General Fund Appropriation					
8000 General Fund	(2,577,602)	(1,810)	(2,575,792)		
AVAILABLE REVENUES					
8000 General Fund	(2,577,602)	(1,810)	(2,575,792)		
TOTAL AVAILABLE REVENUES	(\$2,577,602)	(\$1,810)	(\$2,575,792)		
EXPENDITURES					
PERSONAL SERVICES					
OTHER PAYROLL EXPENSES					
3260 Mass Transit Tax					
8000 General Fund	(1,810)	(1,810)	-		
3280 Other OPE					
8000 General Fund	(2,575,792)	-	(2,575,792)		
OTHER PAYROLL EXPENSES					
8000 General Fund	(2,577,602)	(1,810)	(2,575,792)		
TOTAL OTHER PAYROLL EXPENSES	(\$2,577,602)	(\$1,810)	(\$2,575,792)		
ENDING BALANCE					
8000 General Fund	-	-	-		
TOTAL ENDING BALANCE	-	-	-		

08/12/14 9:12 AM Page 11 of 43

Judicial Dept			Agency Number 19800
BDV004B 2015-17 Biennium OJD Debt Service			Version: V - 01 - Agency Request Budget Cross Reference Number: 19800-087-00-00000
Description	Total Essential Packages	Pkg: 022 Phase-out Pgm & One-time Costs	
		Priority: 00	
REVENUE CATEGORIES			
BOND SALES			
0555 General Fund Obligation Bonds			
3400 Other Funds Ltd	(530,319)	(530,319)	
AVAILABLE REVENUES			
3400 Other Funds Ltd	(530,319)	(530,319)	
TOTAL AVAILABLE REVENUES	(\$530,319)	(\$530,319)	
EXPENDITURES			
SERVICES & SUPPLIES			
4625 Other COP Costs			
3400 Other Funds Ltd	(530,319)	(530,319)	
ENDING BALANCE			
3400 Other Funds Ltd	-	-	
TOTAL ENDING BALANCE	-	-	

08/12/14 9:12 AM Page 12 of 43

Judicial Dept Agency Number 19800

BDV004B 2015-17 Biennium Trial Courts Version: V - 01 - Agency Request Budget Cross Reference Number: 19800-100-00-00-00000

Description	Total Essential Packages	Pkg: 010 Non-PICS PsnI Svc / Vacancy Factor	Pkg: 031 Standard Inflation	Pkg: 032 Above Standard Inflation	
		Priority: 00	Priority: 00	Priority: 00	
REVENUE CATEGORIES					
GENERAL FUND APPROPRIATION					
0050 General Fund Appropriation					
8000 General Fund	674,941	388,011	285,099	1,831	
AVAILABLE REVENUES					
8000 General Fund	674,941	388,011	285,099	1,831	
TOTAL AVAILABLE REVENUES	\$674,941	\$388,011	\$285,099	\$1,831	
EXPENDITURES					
PERSONAL SERVICES					
SALARIES & WAGES					
3160 Temporary Appointments					
8000 General Fund	377	377	-	-	
3400 Other Funds Ltd	6,549	6,549	-	-	
All Funds	6,926	6,926	-	-	
3190 All Other Differential					
8000 General Fund	24,271	24,271	-	-	
3400 Other Funds Ltd	2,539	2,539	-	-	
All Funds	26,810	26,810	-	-	
SALARIES & WAGES					
8000 General Fund	24,648	24,648	-	-	
3400 Other Funds Ltd	9,088	9,088	-	-	
TOTAL SALARIES & WAGES	\$33,736	\$33,736	-	-	

08/12/14 9:12 AM Page 13 of 43

Judicial Dept Agency Number 19800

BDV004B 2015-17 Biennium Trial Courts Version: V - 01 - Agency Request Budget Cross Reference Number: 19800-100-00-00-00000

Description	Total Essential Packages	Pkg: 010 Non-PICS PsnI Svc / Vacancy Factor	Pkg: 031 Standard Inflation	Pkg: 032 Above Standard Inflation	
		Priority: 00	Priority: 00	Priority: 00	
OTHER PAYROLL EXPENSES					
3220 Public Employees Retire Cont					
8000 General Fund	3,832	3,832	-	-	
3400 Other Funds Ltd	401	401	-	-	
All Funds	4,233	4,233	-	-	
3221 Pension Obligation Bond					
8000 General Fund	341,723	341,723	-	-	
3400 Other Funds Ltd	(102,477)	(102,477)	-	-	
All Funds	239,246	239,246	-	-	
3230 Social Security Taxes					
8000 General Fund	1,886	1,886	-	-	
3400 Other Funds Ltd	695	695	-	-	
All Funds	2,581	2,581	-	-	
3260 Mass Transit Tax					
8000 General Fund	12,922	12,922	-	-	
3400 Other Funds Ltd	(716)	(716)	-	-	
All Funds	12,206	12,206	-	-	
3280 Other OPE					
8000 General Fund	3,000	3,000	-	-	
OTHER PAYROLL EXPENSES					
8000 General Fund	363,363	363,363	-	-	
3400 Other Funds Ltd	(102,097)	(102,097)	-	-	
TOTAL OTHER PAYROLL EXPENSES	\$261,266	\$261,266	-	-	

08/12/14 9:12 AM Page 14 of 43

Judicial Dept Agency Number 19800

BDV004B 2015-17 Biennium Trial Courts

Version: V - 01 - Agency Request Budget Cross Reference Number: 19800-100-00-00-00000

Description	Total Essential Packages	Pkg: 010 Non-PICS PsnI Svc / Vacancy Factor	Pkg: 031 Standard Inflation	Pkg: 032 Above Standard Inflation	
		Priority: 00	Priority: 00	Priority: 00	
PERSONAL SERVICES					
8000 General Fund	388,011	388,011	-	-	
3400 Other Funds Ltd	(93,009)	(93,009)	-	-	
TOTAL PERSONAL SERVICES	\$295,002	\$295,002	-	-	
SERVICES & SUPPLIES					
4100 Instate Travel					
8000 General Fund	13,044	-	13,044	-	
4125 Out of State Travel					
8000 General Fund	312	-	312	-	
4150 Employee Training					
8000 General Fund	10,916	-	10,916	-	
4175 Office Expenses					
8000 General Fund	115,602	-	115,602	-	
3400 Other Funds Ltd	14,397	-	14,397	-	
All Funds	129,999	-	129,999	-	
4200 Telecommunications					
8000 General Fund	52,038	-	52,038	-	
4250 Data Processing					
8000 General Fund	4,765	-	4,765	-	
3400 Other Funds Ltd	3	-	3	-	
All Funds	4,768	-	4,768	-	
4300 Professional Services					
8000 General Fund	20,141	-	18,310	1,831	
08/12/14		Page 15 of 43		Detail R	evenues & Expenditures - Essential Packages

9:12 AM

Judicial Dept Agency Number 19800

BDV004B 2015-17 Biennium Trial Courts Version: V - 01 - Agency Request Budget Cross Reference Number: 19800-100-00-00-00000

BDV004B

Description	Total Essential Packages	Pkg: 010 Non-PICS PsnI Svc / Vacancy Factor	Pkg: 031 Standard Inflation	Pkg: 032 Above Standard Inflation	
		Priority: 00	Priority: 00	Priority: 00	
4375 Employee Recruitment and Develop					
8000 General Fund	3,285	-	3,285	-	
4400 Dues and Subscriptions					
8000 General Fund	14,974	-	14,974	-	
4450 Fuels and Utilities					
8000 General Fund	386	-	386	-	
4475 Facilities Maintenance					
8000 General Fund	1,095	-	1,095	-	
4575 Agency Program Related S and S					
8000 General Fund	1,863	-	1,863	-	
4650 Other Services and Supplies					
8000 General Fund	4,605	-	4,605	-	
4700 Expendable Prop 250 - 5000					
8000 General Fund	34,906	-	34,906	-	
4715 IT Expendable Property					
8000 General Fund	6,377	-	6,377	-	
SERVICES & SUPPLIES					
8000 General Fund	284,309	-	282,478	1,831	
3400 Other Funds Ltd	14,400	-	14,400	-	
TOTAL SERVICES & SUPPLIES	\$298,709	-	\$296,878	\$1,831	
CAPITAL OUTLAY					
5100 Office Furniture and Fixtures					
8000 General Fund	2,621		2,621		
08/12/14		Page 16 of 43		Detail R	evenues & Expenditures - Essential Packages

9:12 AM

Judicial Dept Agency Number 19800

BDV004B 2015-17 Biennium Trial Courts Version: V - 01 - Agency Request Budget Cross Reference Number: 19800-100-00-00-00000

Description	Total Essential Packages	Pkg: 010 Non-PICS PsnI Svc / Vacancy Factor	Pkg: 031 Standard Inflation	Pkg: 032 Above Standard Inflation	
		Priority: 00	Priority: 00	Priority: 00	
3400 Other Funds Ltd	272	-	272	-	
All Funds	2,893	-	2,893	-	
EXPENDITURES					
8000 General Fund	674,941	388,011	285,099	1,831	
3400 Other Funds Ltd	(78,337)	(93,009)	14,672	-	
TOTAL EXPENDITURES	\$596,604	\$295,002	\$299,771	\$1,831	
ENDING BALANCE					
8000 General Fund	-	-	-	-	
3400 Other Funds Ltd	78,337	93,009	(14,672)	-	
TOTAL ENDING BALANCE	\$78,337	\$93,009	(\$14,672)	-	

08/12/14 9:12 AM Page 17 of 43

Judicial Dept Agency Number 19800

BDV004B 2015-17 Biennium Appellate/Tax Courts Version: V - 01 - Agency Request Budget Cross Reference Number: 19800-101-00-00-00000

Description	Total Essential Packages	Pkg: 010 Non-PICS PsnI Svc / Vacancy Factor	Pkg: 031 Standard Inflation	Pkg: 032 Above Standard Inflation	
		Priority: 00	Priority: 00	Priority: 00	
REVENUE CATEGORIES					
GENERAL FUND APPROPRIATION					
0050 General Fund Appropriation					
8000 General Fund	165,131	118,731	45,860	540	
AVAILABLE REVENUES					
8000 General Fund	165,131	118,731	45,860	540	
TOTAL AVAILABLE REVENUES	\$165,131	\$118,731	\$45,860	\$540	
EXPENDITURES					
PERSONAL SERVICES					
SALARIES & WAGES					
3160 Temporary Appointments					
8000 General Fund	14,615	14,615	-	-	
3190 All Other Differential					
8000 General Fund	4,100	4,100	-	-	
SALARIES & WAGES					
8000 General Fund	18,715	18,715	-	-	
TOTAL SALARIES & WAGES	\$18,715	\$18,715	-	-	
OTHER PAYROLL EXPENSES					
3220 Public Employees Retire Cont					
8000 General Fund	648	648	-	-	
3221 Pension Obligation Bond					
8000 General Fund	94,682	94,682	-	-	
08/12/14 9:12 AM		Page 18 of 43		Detail R	evenues & Expenditures - Essential Packages BDV004B

Judicial Dept Agency Number 19800

BDV004B 2015-17 Biennium Appellate/Tax Courts Version: V - 01 - Agency Request Budget Cross Reference Number: 19800-101-00-00-00000

Description	Total Essential Packages	Pkg: 010 Non-PICS PsnI Svc / Vacancy Factor	Pkg: 031 Standard Inflation	Pkg: 032 Above Standard Inflation		
		Priority: 00	Priority: 00	Priority: 00		
3400 Other Funds Ltd	7,158	7,158	-	-		
All Funds	101,840	101,840	-	-		
3230 Social Security Taxes						
8000 General Fund	1,432	1,432	-	-		
3260 Mass Transit Tax						
8000 General Fund	1,606	1,606	-	-		
3400 Other Funds Ltd	681	681	-	-		
All Funds	2,287	2,287	-	-		
3280 Other OPE						
8000 General Fund	1,648	1,648	-	-		
OTHER PAYROLL EXPENSES						
8000 General Fund	100,016	100,016	-	-		
3400 Other Funds Ltd	7,839	7,839	-	-		
TOTAL OTHER PAYROLL EXPENSES	\$107,855	\$107,855	-	-		
PERSONAL SERVICES						
8000 General Fund	118,731	118,731	-	-		
3400 Other Funds Ltd	7,839	7,839	-	-		
TOTAL PERSONAL SERVICES	\$126,570	\$126,570	-	-		
SERVICES & SUPPLIES						
4100 Instate Travel						
8000 General Fund	1,016	-	1,016	-		
3400 Other Funds Ltd	877	-	877	-		
08/12/14 9:12 AM		Page 19 of 43		Detail R	evenues & Expenditure	es - Essential Packages BDV004B

Judicial Dept Agency Number 19800

BDV004B 2015-17 Biennium Appellate/Tax Courts Version: V - 01 - Agency Request Budget Cross Reference Number: 19800-101-00-00-00000

	Total Essential	Pkg: 010 Non-PICS PsnI Svc /	Pkg: 031 Standard Inflation	Pkg: 032 Above Standard	
Description	Packages	Vacancy Factor		Inflation	
		Priority: 00	Priority: 00	Priority: 00	
All Funds	1,893	-	1,893	-	
4125 Out of State Travel					
8000 General Fund	123	-	123	-	
3400 Other Funds Ltd	9	-	9	-	
All Funds	132	-	132	-	
4150 Employee Training					
8000 General Fund	2,733	-	2,733	-	
3400 Other Funds Ltd	2,299	-	2,299	-	
All Funds	5,032	-	5,032	-	
4175 Office Expenses					
8000 General Fund	25,087	-	25,087	-	
3400 Other Funds Ltd	10,209	-	10,209	-	
All Funds	35,296	-	35,296	-	
4200 Telecommunications					
8000 General Fund	4,175	-	4,175	-	
3400 Other Funds Ltd	1,004	-	1,004	-	
All Funds	5,179	-	5,179	-	
4250 Data Processing					
8000 General Fund	14	-	14	-	
3400 Other Funds Ltd	60	-	60	-	
All Funds	74	-	74	-	
4275 Publicity and Publications					
3400 Other Funds Ltd	897	-	897	-	

08/12/14

9:12 AM

Page 20 of 43

Judicial Dept Agency Number 19800

BDV004B 2015-17 Biennium Appellate/Tax Courts Version: V - 01 - Agency Request Budget Cross Reference Number: 19800-101-00-00-00000

Description	Total Essential Packages	Pkg: 010 Non-PICS PsnI Svc / Vacancy Factor	Pkg: 031 Standard Inflation	Pkg: 032 Above Standard Inflation	
		Priority: 00	Priority: 00	Priority: 00	
4300 Professional Services					
8000 General Fund	4,920	-	4,473	447	
3400 Other Funds Ltd	5,792	-	5,266	526	
All Funds	10,712	-	9,739	973	
4315 IT Professional Services					
8000 General Fund	1,018	-	925	93	
4375 Employee Recruitment and Develop					
8000 General Fund	381	-	381	-	
3400 Other Funds Ltd	54	-	54	-	
All Funds	435	-	435	-	
4400 Dues and Subscriptions					
8000 General Fund	3,048	-	3,048	-	
3400 Other Funds Ltd	242	-	242	-	
All Funds	3,290	-	3,290	-	
4450 Fuels and Utilities					
8000 General Fund	41	-	41	-	
3400 Other Funds Ltd	5	-	5	-	
All Funds	46	-	46	-	
4475 Facilities Maintenance					
8000 General Fund	9	-	9	-	
3400 Other Funds Ltd	14	-	14	-	
All Funds	23	-	23	-	
4575 Agency Program Related S and S					

08/12/14 9:12 AM Page 21 of 43

Judicial Dept Agency Number 19800

BDV004B 2015-17 Biennium Appellate/Tax Courts Version: V - 01 - Agency Request Budget Cross Reference Number: 19800-101-00-00-00000

Description	Total Essential Packages	Pkg: 010 Non-PICS PsnI Svc / Vacancy Factor	Pkg: 031 Standard Inflation	Pkg: 032 Above Standard Inflation		
		Priority: 00	Priority: 00	Priority: 00		
8000 General Fund	2	-	2	-		
3400 Other Funds Ltd	32	-	32	-		
All Funds	34	-	34	-		
4650 Other Services and Supplies						
8000 General Fund	304	-	304	-		
3400 Other Funds Ltd	29	-	29	-		
All Funds	333	-	333	_		
4700 Expendable Prop 250 - 5000						
8000 General Fund	2,953	-	2,953	-		
3400 Other Funds Ltd	8,367	-	8,367	-		
All Funds	11,320	-	11,320	-		
4715 IT Expendable Property						
8000 General Fund	576	-	576	-		
3400 Other Funds Ltd	13,322	_	13,322	_		
All Funds	13,898	_	13,898	_		
SERVICES & SUPPLIES						
8000 General Fund	46,400	-	45,860	540		
3400 Other Funds Ltd	43,212	-	42,686	526		
TOTAL SERVICES & SUPPLIES	\$89,612	-	\$88,546	\$1,066		
EXPENDITURES						
8000 General Fund	165,131	118,731	45,860	540		
3400 Other Funds Ltd	51,051	7,839	42,686	526		
08/12/14 9:12 AM		Page 22 of 43		Detail R	evenues & Expenditure	es - Essential Package BDV004

Judicial Dept Agency Number 19800

BDV004B 2015-17 Biennium Appellate/Tax Courts Version: V - 01 - Agency Request Budget Cross Reference Number: 19800-101-00-00-00000

Description	Total Essential Packages	Pkg: 010 Non-PICS PsnI Svc / Vacancy Factor Priority: 00	Pkg: 031 Standard Inflation Priority: 00	Pkg: 032 Above Standard Inflation Priority: 00	
TOTAL EXPENDITURES	\$216,182	\$126,570	\$88,546	\$1,066	
ENDING BALANCE					
8000 General Fund	-	-	-	-	
3400 Other Funds Ltd	(51,051)	(7,839)	(42,686)	(526)	
TOTAL ENDING BALANCE	(\$51,051)	(\$7,839)	(\$42,686)	(\$526)	

08/12/14 9:12 AM Page 23 of 43

Judicial Dept Agency Number 19800

BDV004B 2015-17 Biennium

Administration and Central Support

Version: V - 01 - Agency Request Budget Cross Reference Number: 19800-102-00-00-00000

Description	Total Essential Packages	Pkg: 010 Non-PICS PsnI Svc / Vacancy Factor	Pkg: 022 Phase-out Pgm & One-time Costs	Pkg: 031 Standard Inflation	Pkg: 032 Above Standard Inflation	
		Priority: 00	Priority: 00	Priority: 00	Priority: 00	
REVENUE CATEGORIES						
GENERAL FUND APPROPRIATION						
0050 General Fund Appropriation						
8000 General Fund	3,712,253	151,280	(85,000)	3,644,640	1,333	
BOND SALES						
0555 General Fund Obligation Bonds						
3400 Other Funds Ltd	(335,001)	-	(335,001)	-	-	
REVENUE CATEGORIES						
8000 General Fund	3,712,253	151,280	(85,000)	3,644,640	1,333	
3400 Other Funds Ltd	(335,001)	-	(335,001)	-	-	
TOTAL REVENUE CATEGORIES	\$3,377,252	\$151,280	(\$420,001)	\$3,644,640	\$1,333	
AVAILABLE REVENUES						
8000 General Fund	3,712,253	151,280	(85,000)	3,644,640	1,333	
3400 Other Funds Ltd	(335,001)	-	(335,001)	-	-	
TOTAL AVAILABLE REVENUES	\$3,377,252	\$151,280	(\$420,001)	\$3,644,640	\$1,333	
EXPENDITURES						
PERSONAL SERVICES						
SALARIES & WAGES						
3160 Temporary Appointments						
8000 General Fund	13,629	13,629	-	-	-	
3400 Other Funds Ltd	873	873	-	-	-	
6400 Federal Funds Ltd	32	32	-	-	-	
08/12/14 9:12 AM		Page 24 of 43		Detail R	evenues & Expenditure	s - Essential Packages BDV004E

Judicial Dept Agency Number 19800

BDV004B 2015-17 Biennium Version: V - 01 - Agency Request Budget Cross Reference Number: 19800-102-00-00-00000

Administration and Central Support

D	Total Essential Packages	Pkg: 010 Non-PICS PsnI Svc / Vacancy Factor	Pkg: 022 Phase-out Pgm & One-time Costs	Pkg: 031 Standard Inflation	Pkg: 032 Above Standard Inflation	
Description	Packages	vacancy Factor	One-time Costs		innation	
		Priority: 00	Priority: 00	Priority: 00	Priority: 00	
All Funds	14,534	14,534	-	-	-	
3190 All Other Differential						
8000 General Fund	8,213	8,213	-	-	-	
3400 Other Funds Ltd	2,826	2,826	-	-	-	
All Funds	11,039	11,039	-	-	-	
SALARIES & WAGES						
8000 General Fund	21,842	21,842	-	-	-	
3400 Other Funds Ltd	3,699	3,699	-	-	-	
6400 Federal Funds Ltd	32	32	-	-	-	
TOTAL SALARIES & WAGES	\$25,573	\$25,573	-	-	-	
OTHER PAYROLL EXPENSES						
3220 Public Employees Retire Cont						
8000 General Fund	1,297	1,297	-	-	-	
3400 Other Funds Ltd	446	446	-	-	-	
All Funds	1,743	1,743	-	-	-	
3221 Pension Obligation Bond						
8000 General Fund	96,317	96,317	-	-	-	
3400 Other Funds Ltd	8,673	8,673	-	-	_	
6400 Federal Funds Ltd	(66)	(66)	-	-	-	
All Funds	104,924	104,924	-	-	_	
3230 Social Security Taxes						
8000 General Fund	1,671	1,671	-	-	_	
3400 Other Funds Ltd	283	283		_	_	

08/12/14 9:12 AM Page 25 of 43

Judicial Dept Agency Number 19800

BDV004B 2015-17 Biennium Administration and Central Support Version: V - 01 - Agency Request Budget Cross Reference Number: 19800-102-00-00-00000

Description	Total Essential Packages	Pkg: 010 Non-PICS PsnI Svc / Vacancy Factor	Pkg: 022 Phase-out Pgm & One-time Costs	Pkg: 031 Standard Inflation	Pkg: 032 Above Standard Inflation	
		Priority: 00	Priority: 00	Priority: 00	Priority: 00	
0400 5-4		-	Priority. 00	Priority. 00	Priority. 00	
6400 Federal Funds Ltd	2		-	-	-	
All Funds	1,956	1,956	-	-	-	
3240 Unemployment Assessments						
8000 General Fund	21,338	21,338	-	-	-	
3260 Mass Transit Tax						
8000 General Fund	8,815	8,815	-	-	-	
3400 Other Funds Ltd	(229)	(229)	-	-	-	
All Funds	8,586	8,586	-	-	-	
3280 Other OPE						
6400 Federal Funds Ltd	10,331	10,331	-	-	-	
OTHER PAYROLL EXPENSES						
8000 General Fund	129,438	129,438	-	-	-	
3400 Other Funds Ltd	9,173	9,173	-	-	-	
6400 Federal Funds Ltd	10,267	10,267	-	-	-	
TOTAL OTHER PAYROLL EXPENSES	\$148,878	\$148,878	-	-	-	
PERSONAL SERVICES						
8000 General Fund	151,280	151,280	-	-	-	
3400 Other Funds Ltd	12,872	12,872	-	-	-	
6400 Federal Funds Ltd	10,299	10,299	-	-	-	
TOTAL PERSONAL SERVICES	\$174,451	\$174,451	-	-	-	

SERVICES & SUPPLIES

4100 Instate Travel

08/12/14 9:12 AM Page 26 of 43

Judicial Dept Agency Number 19800

BDV004B 2015-17 Biennium Administration and Central Support Version: V - 01 - Agency Request Budget Cross Reference Number: 19800-102-00-00-00000

Description	Total Essential Packages	Pkg: 010 Non-PICS PsnI Svc / Vacancy Factor	Pkg: 022 Phase-out Pgm & One-time Costs	Pkg: 031 Standard Inflation	Pkg: 032 Above Standard Inflation	
		Priority: 00	Priority: 00	Priority: 00	Priority: 00	
8000 General Fund	1,702	-	-	1,702	-	
6400 Federal Funds Ltd	1,260	-	-	1,260	-	
All Funds	2,962	-	-	2,962	-	
4125 Out of State Travel						
8000 General Fund	684	-	-	684	-	
6400 Federal Funds Ltd	1	-	-	1	-	
All Funds	685	-	-	685	-	
4150 Employee Training						
8000 General Fund	2,107	-	-	2,107	-	
6400 Federal Funds Ltd	1,622	-	-	1,622	-	
All Funds	3,729	-	-	3,729	-	
4175 Office Expenses						
8000 General Fund	31,346	-	-	31,346	-	
6400 Federal Funds Ltd	558	-	-	558	-	
All Funds	31,904	-	-	31,904	-	
4200 Telecommunications						
8000 General Fund	41,572	-	-	41,572	-	
6400 Federal Funds Ltd	123	-	-	123	-	
All Funds	41,695	-	-	41,695	-	
4225 State Gov. Service Charges						
8000 General Fund	3,199,196	-	-	3,199,196	-	
4250 Data Processing						
8000 General Fund	33,828	-	-	33,828	-	

08/12/14 9:12 AM Page 27 of 43

Judicial Dept Agency Number 19800

BDV004B 2015-17 Biennium Administration and Central Support Version: V - 01 - Agency Request Budget Cross Reference Number: 19800-102-00-00-00000

Description	Total Essential Packages	Pkg: 010 Non-PICS PsnI Svc / Vacancy Factor	Pkg: 022 Phase-out Pgm & One-time Costs	Pkg: 031 Standard Inflation	Pkg: 032 Above Standard Inflation	
		Priority: 00	Priority: 00	Priority: 00	Priority: 00	
6400 Federal Funds Ltd	18	-	-	18	-	
All Funds	33,846	-	-	33,846	-	
4300 Professional Services						
8000 General Fund	(77,363)	-	(85,000)	7,020	617	
3400 Other Funds Ltd	14,155	-	-	12,868	1,287	
6400 Federal Funds Ltd	7,132	-	-	6,484	648	
All Funds	(56,076)	-	(85,000)	26,372	2,552	
4315 IT Professional Services						
8000 General Fund	7,882	-	-	7,166	716	
3400 Other Funds Ltd	3,995	-	-	3,632	363	
6400 Federal Funds Ltd	6,587	-	-	5,988	599	
All Funds	18,464	-	-	16,786	1,678	
4325 Attorney General						
8000 General Fund	36,651	-	-	36,651	-	
4375 Employee Recruitment and Develop						
8000 General Fund	763	-	-	763	-	
6400 Federal Funds Ltd	13	-	-	13	-	
All Funds	776	-	-	776	-	
4400 Dues and Subscriptions						
8000 General Fund	22,235	-	-	22,235	-	
6400 Federal Funds Ltd	59	-	-	59	-	
All Funds	22,294	-	-	22,294	-	
4425 Facilities Rental and Taxes						

08/12/14 9:12 AM Page 28 of 43

Judicial Dept Agency Number 19800

BDV004B 2015-17 Biennium Administration and Central Support Version: V - 01 - Agency Request Budget Cross Reference Number: 19800-102-00-00-00000

Description	Total Essential Packages	Pkg: 010 Non-PICS PsnI Svc / Vacancy Factor	Pkg: 022 Phase-out Pgm & One-time Costs	Pkg: 031 Standard Inflation	Pkg: 032 Above Standard Inflation	
		Priority: 00	Priority: 00	Priority: 00	Priority: 00	
8000 General Fund	139,739	-	-	139,739	-	
4450 Fuels and Utilities						
8000 General Fund	7,104	-	-	7,104	-	
6400 Federal Funds Ltd	2	-	-	2	-	
All Funds	7,106	-	-	7,106	-	
4475 Facilities Maintenance						
8000 General Fund	4,607	-	-	4,607	-	
6400 Federal Funds Ltd	4	-	-	4	-	
All Funds	4,611	-	-	4,611	-	
4575 Agency Program Related S and S						
8000 General Fund	9,431	-	-	9,431	-	
6400 Federal Funds Ltd	9	-	-	9	-	
All Funds	9,440	-	-	9,440	-	
4650 Other Services and Supplies						
8000 General Fund	24,569	-	-	24,569	-	
3400 Other Funds Ltd	10,050	-	-	10,050	-	
6400 Federal Funds Ltd	18	-	-	18	-	
All Funds	34,637	-	-	34,637	-	
4700 Expendable Prop 250 - 5000						
8000 General Fund	377	-	-	377	-	
6400 Federal Funds Ltd	175	-	-	175	-	
All Funds	552	-	-	552	-	
4715 IT Expendable Property						
/14		Page 29 of 43		Detail Re	evenues & Expenditure	s - Essential Packa

08/12/14 9:12 AM Page 29 of 43

Judicial Dept Agency Number 19800

BDV004B 2015-17 Biennium

Administration and Central Support

Version: V - 01 - Agency Request Budget Cross Reference Number: 19800-102-00-00-00000

Description	Total Essential Packages	Pkg: 010 Non-PICS PsnI Svc / Vacancy Factor	Pkg: 022 Phase-out Pgm & One-time Costs	Pkg: 031 Standard Inflation	Pkg: 032 Above Standard Inflation	
		Priority: 00	Priority: 00	Priority: 00	Priority: 00	
8000 General Fund	6,530	-	-	6,530	-	
6400 Federal Funds Ltd	104	-	-	104	-	
All Funds	6,634	-	-	6,634	-	
SERVICES & SUPPLIES						
8000 General Fund	3,492,960	-	(85,000)	3,576,627	1,333	
3400 Other Funds Ltd	28,200	-	-	26,550	1,650	
6400 Federal Funds Ltd	17,685	-	-	16,438	1,247	
TOTAL SERVICES & SUPPLIES	\$3,538,845	-	(\$85,000)	\$3,619,615	\$4,230	
CAPITAL OUTLAY						
5600 Data Processing Hardware						
8000 General Fund	68,013	-	-	68,013	-	
3400 Other Funds Ltd	15,828	-	-	15,828	-	
All Funds	83,841	-	-	83,841	-	
EXPENDITURES						
8000 General Fund	3,712,253	151,280	(85,000)	3,644,640	1,333	
3400 Other Funds Ltd	56,900	12,872	-	42,378	1,650	
6400 Federal Funds Ltd	27,984	10,299	-	16,438	1,247	
TOTAL EXPENDITURES	\$3,797,137	\$174,451	(\$85,000)	\$3,703,456	\$4,230	
ENDING BALANCE						
8000 General Fund	-	-	-	-	-	
3400 Other Funds Ltd	(391,901)	(12,872)	(335,001)	(42,378)	(1,650)	
6400 Federal Funds Ltd	(27,984)	(10,299)	-	(16,438)	(1,247)	
08/12/14 9:12 AM		Page 30 of 43		Detail Re	evenues & Expenditure	es - Essential Packages BDV004E

Judicial Dept Agency Number 19800

BDV004B 2015-17 Biennium Version: V - 01 - Agency Request Budget Cross Reference Number: 19800-102-00-00-00000

Administration and Central Support

Description	Total Essential Packages	Pkg: 010 Non-PICS PsnI Svc / Vacancy Factor Priority: 00	Pkg: 022 Phase-out Pgm & One-time Costs  Priority: 00	Pkg: 031 Standard Inflation Priority: 00	Pkg: 032 Above Standard Inflation Priority: 00	
TOTAL ENDING BALANCE	(\$419,885)	(\$23,171)	(\$335,001)	(\$58,816)	(\$2,897)	

08/12/14 9:12 AM

Judicial Dept Agency Number 19800 Version: V - 01 - Agency Request Budget BDV004B Cross Reference Number: 19800-200-00-00-00000 2015-17 Biennium Mandated Payments Pkg: 010 Pkg: 031 Pkg: 032 Total Essential Non-PICS PsnI Svc / Standard Inflation Above Standard Description Packages Vacancy Factor Inflation Priority: 00 Priority: 00 Priority: 00 REVENUE CATEGORIES GENERAL FUND APPROPRIATION 0050 General Fund Appropriation 8000 General Fund 358,399 19,112 324,005 15,282 AVAILABLE REVENUES 324.005 8000 General Fund 358,399 19,112 15.282 TOTAL AVAILABLE REVENUES \$19,112 \$324,005 \$358,399 \$15,282 EXPENDITURES PERSONAL SERVICES **SALARIES & WAGES** 3190 All Other Differential 8000 General Fund 832 832 OTHER PAYROLL EXPENSES 3220 Public Employees Retire Cont 8000 General Fund 131 131 3221 Pension Obligation Bond 8000 General Fund 16,518 16,518 3400 Other Funds Ltd. 1,012 1,012 All Funds 17.530 17.530 3230 Social Security Taxes 8000 General Fund 64 64 3260 Mass Transit Tax 8000 General Fund 1,567 1,567 08/12/14 Page 32 of 43 Detail Revenues & Expenditures - Essential Packages

9:12 AM

BDV004B

Judicial Dept Agency Number 19800

BDV004B 2015-17 Biennium Mandated Payments Version: V - 01 - Agency Request Budget Cross Reference Number: 19800-200-00-00-00000

Description	Total Essential Packages	Pkg: 010 Non-PICS PsnI Svc / Vacancy Factor	Pkg: 031 Standard Inflation	Pkg: 032 Above Standard Inflation		
		Priority: 00	Priority: 00	Priority: 00		
3400 Other Funds Ltd	107	107	-	-		
All Funds	1,674	1,674	-	-		
OTHER PAYROLL EXPENSES						
8000 General Fund	18,280	18,280	-	-		
3400 Other Funds Ltd	1,119	1,119	-	-		
TOTAL OTHER PAYROLL EXPENSES	\$19,399	\$19,399	-	-		
PERSONAL SERVICES						
8000 General Fund	19,112	19,112	-	-		
3400 Other Funds Ltd	1,119	1,119	-	-		
TOTAL PERSONAL SERVICES	\$20,231	\$20,231	-	-		
SERVICES & SUPPLIES						
4100 Instate Travel						
8000 General Fund	770	-	770	-		
3400 Other Funds Ltd	559	-	559	-		
All Funds	1,329	-	1,329	-		
4125 Out of State Travel						
3400 Other Funds Ltd	13	-	13	-		
4150 Employee Training						
8000 General Fund	531	-	531	-		
3400 Other Funds Ltd	991	-	991	-		
All Funds	1,522	-	1,522	-		
4175 Office Expenses						
08/12/14 9:12 AM		Page 33 of 43		Detail R	Revenues & Expenditure	s - Essential Packages BDV004B

Judicial Dept Agency Number 19800

BDV004B 2015-17 Biennium Mandated Payments Version: V - 01 - Agency Request Budget Cross Reference Number: 19800-200-00-00-00000

BDV004B

Description	Total Essential Packages	Pkg: 010 Non-PICS PsnI Svc / Vacancy Factor	Pkg: 031 Standard Inflation	Pkg: 032 Above Standard Inflation	
		D: 1/ 00	B : 1/4 AA	D: 11 00	
		Priority: 00	Priority: 00	Priority: 00	
8000 General Fund	212	-	212	-	
4200 Telecommunications					
8000 General Fund	1,911	-	1,911	-	
4250 Data Processing					
8000 General Fund	3,309	-	3,309	-	
3400 Other Funds Ltd	537	-	537	-	
All Funds	3,846	-	3,846	-	
4300 Professional Services					
8000 General Fund	168,101	-	152,819	15,282	
4400 Dues and Subscriptions					
8000 General Fund	478	-	478	-	
4575 Agency Program Related S and S					
8000 General Fund	160,801	-	160,801	-	
3400 Other Funds Ltd	14,592	-	14,592	-	
All Funds	175,393	-	175,393	-	
4650 Other Services and Supplies					
8000 General Fund	944	-	944	-	
4700 Expendable Prop 250 - 5000					
8000 General Fund	1,115	-	1,115	-	
4715 IT Expendable Property					
8000 General Fund	1,115	-	1,115	-	
SERVICES & SUPPLIES					
8000 General Fund	339,287	-	324,005	15,282	
08/12/14		Page 34 of 43		Detail R	evenues & Expenditures - Essential Packages

2015-17 Chief Justice's Recommended Budget

9:12 AM

page 769

Judicial Dept Agency Number 19800

BDV004B 2015-17 Biennium Mandated Payments Version: V - 01 - Agency Request Budget Cross Reference Number: 19800-200-00-00-00000

Description	Total Essential Packages	Pkg: 010 Non-PICS PsnI Svc / Vacancy Factor	Pkg: 031 Standard Inflation	Pkg: 032 Above Standard Inflation	
		Priority: 00	Priority: 00	Priority: 00	
3400 Other Funds Ltd	16,692	-	16,692	-	
TOTAL SERVICES & SUPPLIES	\$355,979	-	\$340,697	\$15,282	
EXPENDITURES					
8000 General Fund	358,399	19,112	324,005	15,282	
3400 Other Funds Ltd	17,811	1,119	16,692	-	
TOTAL EXPENDITURES	\$376,210	\$20,231	\$340,697	\$15,282	
ENDING BALANCE					
8000 General Fund	-	-	-	-	
3400 Other Funds Ltd	(17,811)	(1,119)	(16,692)	-	
TOTAL ENDING BALANCE	(\$17,811)	(\$1,119)	(\$16,692)	-	

08/12/14 9:12 AM Page 35 of 43

Judicial Dept Agency Number 19800

BDV004B 2015-17 Biennium 3rd Party Debt Collection Version: V - 01 - Agency Request Budget Cross Reference Number: 19800-210-00-00-00000

Description	Total Essential Packages	Pkg: 031 Standard Inflation		
		Priority: 00		
REVENUE CATEGORIES				
GENERAL FUND APPROPRIATION				
0050 General Fund Appropriation				
8000 General Fund	345,347	345,347		
AVAILABLE REVENUES				
8000 General Fund	345,347	345,347		
TOTAL AVAILABLE REVENUES	\$345,347	\$345,347		
EXPENDITURES				
SERVICES & SUPPLIES				
4650 Other Services and Supplies				
8000 General Fund	345,347	345,347		
ENDING BALANCE				
8000 General Fund	-	-		
TOTAL ENDING BALANCE	-	-		

08/12/14 9:12 AM Page 36 of 43

Judicial Dept Agency Number 19800

BDV004B 2015-17 Biennium Version: V - 01 - Agency Request Budget Cross Reference Number: 19800-220-00-00-00000

**External Pass-Throughs** 

5	Total Essential	Pkg: 022 Phase-out Pgm & One-time Costs	Pkg: 031 Standard Inflation		
Description	Packages	One-time Costs			
		Priority: 00	Priority: 00		
REVENUE CATEGORIES					
GENERAL FUND APPROPRIATION					
0050 General Fund Appropriation					
8000 General Fund	391,040	(50,000)	441,040		
AVAILABLE REVENUES					
8000 General Fund	391,040	(50,000)	441,040		
TOTAL AVAILABLE REVENUES	\$391,040	(\$50,000)	\$441,040		
EXPENDITURES					
SPECIAL PAYMENTS					
6020 Dist to Counties					
8000 General Fund	382,743	(50,000)	432,743		
6030 Dist to Non-Gov Units					
8000 General Fund	8,297	-	8,297		
SPECIAL PAYMENTS					
8000 General Fund	391,040	(50,000)	441,040		
TOTAL SPECIAL PAYMENTS	\$391,040	(\$50,000)	\$441,040		
ENDING BALANCE					
8000 General Fund	-	-	-		
TOTAL ENDING BALANCE	-	-	-		

08/12/14 9:12 AM Page 37 of 43

Judicial Dept Agency Number 19800

BDV004B 2015-17 Biennium

State Court Facilities Security Account

Version: V - 01 - Agency Request Budget Cross Reference Number: 19800-400-00-00-00000

Description	Total Essential Packages	Pkg: 010 Non-PICS PsnI Svc / Vacancy Factor	Pkg: 022 Phase-out Pgm & One-time Costs	Pkg: 031 Standard Inflation	Pkg: 032 Above Standard Inflation	
		Priority: 00	Priority: 00	Priority: 00	Priority: 00	
REVENUE CATEGORIES	•					
GENERAL FUND APPROPRIATION						
0050 General Fund Appropriation						
8000 General Fund	(33,747)	(33,747)	-	-	-	
TRANSFERS IN						
1150 Tsfr From Revenue, Dept of						
3400 Other Funds Ltd	(3,335,772)	43,057	(3,545,858)	159,942	7,087	
REVENUE CATEGORIES						
8000 General Fund	(33,747)	(33,747)	-	-	-	
3400 Other Funds Ltd	(3,335,772)	43,057	(3,545,858)	159,942	7,087	
TOTAL REVENUE CATEGORIES	(\$3,369,519)	\$9,310	(\$3,545,858)	\$159,942	\$7,087	
AVAILABLE REVENUES						
8000 General Fund	(33,747)	(33,747)	-	-	-	
3400 Other Funds Ltd	(3,335,772)	43,057	(3,545,858)	159,942	7,087	
TOTAL AVAILABLE REVENUES	(\$3,369,519)	\$9,310	(\$3,545,858)	\$159,942	\$7,087	
EXPENDITURES						
PERSONAL SERVICES						
OTHER PAYROLL EXPENSES						
3221 Pension Obligation Bond						
8000 General Fund	(30,759)	(30,759)	-	-	-	
3400 Other Funds Ltd	39,436	39,436	-	-	-	
All Funds	8,677	8,677	-	-	-	
08/12/14 9:12 AM		Page 38 of 43		Detail Ro	evenues & Expenditure	es - Essential Packages BDV004B

Judicial Dept Agency Number 19800

BDV004B 2015-17 Biennium Version: V - 01 - Agency Request Budget Cross Reference Number: 19800-400-00-00-00000

State Court Facilities Security Account

Description	Total Essential Packages	Pkg: 010 Non-PICS PsnI Svc / Vacancy Factor	Pkg: 022 Phase-out Pgm & One-time Costs	Pkg: 031 Standard Inflation	Pkg: 032 Above Standard Inflation	
		Priority: 00	Priority: 00	Priority: 00	Priority: 00	
3260 Mass Transit Tax						
8000 General Fund	(2,988)	(2,988)	-	-	-	
3400 Other Funds Ltd	3,621	3,621	-	-	-	
All Funds	633	633	-	-	-	
OTHER PAYROLL EXPENSES						
8000 General Fund	(33,747)	(33,747)	-	-	-	
3400 Other Funds Ltd	43,057	43,057	-	-	-	
TOTAL OTHER PAYROLL EXPENSES	\$9,310	\$9,310	-	-	-	
SERVICES & SUPPLIES						
4315 IT Professional Services						
3400 Other Funds Ltd	77,961	-	-	70,874	7,087	
CAPITAL OUTLAY						
5550 Data Processing Software						
3400 Other Funds Ltd	264	-	-	264	-	
5800 Professional Services						
3400 Other Funds Ltd	(3,545,858)	-	(3,545,858)	-	-	
CAPITAL OUTLAY						
3400 Other Funds Ltd	(3,545,594)	-	(3,545,858)	264	-	
TOTAL CAPITAL OUTLAY	(\$3,545,594)	-	(\$3,545,858)	\$264	-	
SPECIAL PAYMENTS						
6020 Dist to Counties						
3400 Other Funds Ltd	88,804	-	-	88,804	-	
08/12/14 9:12 AM		Page 39 of 43		Detail R	evenues & Expenditure	s - Essential Packages BDV004B

Judicial Dept Agency Number 19800

BDV004B 2015-17 Biennium State Court Facilities Security Account Version: V - 01 - Agency Request Budget Cross Reference Number: 19800-400-00-00-00000

Description	Total Essential Packages	Pkg: 010 Non-PICS PsnI Svc / Vacancy Factor	Pkg: 022 Phase-out Pgm & One-time Costs	Pkg: 031 Standard Inflation	Pkg: 032 Above Standard Inflation	
		Priority: 00	Priority: 00	Priority: 00	Priority: 00	
EXPENDITURES				_		
8000 General Fund	(33,747)	(33,747)	-	-	-	
3400 Other Funds Ltd	(3,335,772)	43,057	(3,545,858)	159,942	7,087	
TOTAL EXPENDITURES	(\$3,369,519)	\$9,310	(\$3,545,858)	\$159,942	\$7,087	
ENDING BALANCE						
8000 General Fund	-	-	-	-	-	
3400 Other Funds Ltd	-	-	-	-	-	
TOTAL ENDING BALANCE	-	-	-	-	-	

08/12/14 9:12 AM Page 40 of 43

Judicial Dept Agency Number 19800

BDV004B 2015-17 Biennium eCourt Program Version: V - 01 - Agency Request Budget Cross Reference Number: 19800-500-00-00-00000

Description	Total Essential Packages	Pkg: 010 Non-PICS PsnI Svc / Vacancy Factor	Pkg: 022 Phase-out Pgm & One-time Costs	Pkg: 031 Standard Inflation	Pkg: 032 Above Standard Inflation	
		Priority: 00	Priority: 00	Priority: 00	Priority: 00	
REVENUE CATEGORIES						
GENERAL FUND APPROPRIATION						
0050 General Fund Appropriation						
8000 General Fund	69,927	-	-	64,762	5,165	
BOND SALES						
0555 General Fund Obligation Bonds						
3400 Other Funds Ltd	(24,780,936)	-	(24,780,936)	-	-	
REVENUE CATEGORIES						
8000 General Fund	69,927	-	-	64,762	5,165	
3400 Other Funds Ltd	(24,780,936)	-	(24,780,936)	-	-	
TOTAL REVENUE CATEGORIES	(\$24,711,009)	-	(\$24,780,936)	\$64,762	\$5,165	
AVAILABLE REVENUES						
8000 General Fund	69,927	-	-	64,762	5,165	
3400 Other Funds Ltd	(24,780,936)	-	(24,780,936)	-	-	
TOTAL AVAILABLE REVENUES	(\$24,711,009)	-	(\$24,780,936)	\$64,762	\$5,165	
EXPENDITURES						
PERSONAL SERVICES						
OTHER PAYROLL EXPENSES						
3221 Pension Obligation Bond						
3400 Other Funds Ltd	(321,242)	(321,242)	-	-	-	
3280 Other OPE						
3400 Other Funds Ltd	(671,046)	-	(671,046)	-	-	
08/12/14 9:12 AM		Page 41 of 43		Detail R	evenues & Expenditure	s - Essential Packages BDV004E

Judicial Dept Agency Number 19800

BDV004B 2015-17 Biennium eCourt Program Version: V - 01 - Agency Request Budget Cross Reference Number: 19800-500-00-00-00000

BDV004B

Description	Total Essential Packages	Pkg: 010 Non-PICS PsnI Svc / Vacancy Factor	Pkg: 022 Phase-out Pgm & One-time Costs	Pkg: 031 Standard Inflation	Pkg: 032 Above Standard Inflation	
		Priority: 00	Priority: 00	Priority: 00	Priority: 00	
OTHER PAYROLL EXPENSES						
3400 Other Funds Ltd	(992,288)	(321,242)	(671,046)	-	-	
TOTAL OTHER PAYROLL EXPENSES	(\$992,288)	(\$321,242)	(\$671,046)	-	-	
SERVICES & SUPPLIES						
4100 Instate Travel						
3400 Other Funds Ltd	(549,656)	-	(549,656)	-	-	
4150 Employee Training						
3400 Other Funds Ltd	(24,000)	-	(24,000)	-	-	
4175 Office Expenses						
3400 Other Funds Ltd	(125,664)	-	(125,664)	-	-	
4200 Telecommunications						
3400 Other Funds Ltd	(16,800)	-	(16,800)	-	-	
4250 Data Processing						
8000 General Fund	13,116	-	-	13,116	-	
4300 Professional Services						
3400 Other Funds Ltd	(60,000)	-	(60,000)	-	-	
4315 IT Professional Services						
8000 General Fund	56,811	-	-	51,646	5,165	
3400 Other Funds Ltd	(9,231,143)	-	(9,231,143)	-	-	
All Funds	(9,174,332)	-	(9,231,143)	51,646	5,165	
4425 Facilities Rental and Taxes						
3400 Other Funds Ltd	(789,652)	-	(789,652)	-	-	
4715 IT Expendable Property						
08/12/14		Page 42 of 43		Detail R	evenues & Expenditure	s - Essential Package

2015-17 Chief Justice's Recommended Budget

9:12 AM

Judicial Dept Agency Number 19800

BDV004B 2015-17 Biennium eCourt Program Version: V - 01 - Agency Request Budget Cross Reference Number: 19800-500-00-00-00000

Description	Total Essential Packages	Pkg: 010 Non-PICS PsnI Svc / Vacancy Factor	Pkg: 022 Phase-out Pgm & One-time Costs	Pkg: 031 Standard Inflation	Pkg: 032 Above Standard Inflation	
		Priority: 00	Priority: 00	Priority: 00	Priority: 00	
3400 Other Funds Ltd	(1,617,583)	-	(1,617,583)	-	-	
SERVICES & SUPPLIES						
8000 General Fund	69,927	-	-	64,762	5,165	
3400 Other Funds Ltd	(12,414,498)	-	(12,414,498)	-	-	
TOTAL SERVICES & SUPPLIES	(\$12,344,571)	-	(\$12,414,498)	\$64,762	\$5,165	
CAPITAL OUTLAY						
5550 Data Processing Software						
3400 Other Funds Ltd	(3,136,881)	-	(3,136,881)	-	-	
EXPENDITURES						
8000 General Fund	69,927	-	-	64,762	5,165	
3400 Other Funds Ltd	(16,543,667)	(321,242)	(16,222,425)	-	-	
TOTAL EXPENDITURES	(\$16,473,740)	(\$321,242)	(\$16,222,425)	\$64,762	\$5,165	
ENDING BALANCE						
8000 General Fund	-	-	-	-	-	
3400 Other Funds Ltd	(8,237,269)	321,242	(8,558,511)	-	-	
TOTAL ENDING BALANCE	(\$8,237,269)	\$321,242	(\$8,558,511)	-	-	

08/12/14 9:12 AM Page 43 of 43

#### BDV004B - Detail Revenues and Expenditures - Policy Packages (Agency/SCR)

Judicial Dept Agency Number 19800

BDV004B 2015-17 Biennium Judicial Dept Version: V - 01 - Agency Request Budget Cross Reference Number: 19800-000-00-00-00000

	Total Policy	Pkg: 301 Oregon eCourt Debt	Pkg: 302 Oregon eCourt	Pkg: 303 OCCIF Debt Service	Pkg: 304 OCCCIF Program	Pkg: 305 Increase Judicial
Description	Packages	Service	Program			Compensation
		Dringitus 00	Daireiten 00	Deineit v. 00	Daireite 00	Deitaritus 00
REVENUE CATEGORIES		Priority: 00	Priority: 00	Priority: 00	Priority: 00	Priority: 00
GENERAL FUND APPROPRIATION						
0050 General Fund Appropriation						
8000 General Fund	17,738,706		_	_	_	4,459,348
8030 General Fund Debt Svc	6,760,505	2,915,576		3,844,929		4,455,546
All Funds	24,499,211	2,915,576	-		-	4,459,348
BOND SALES	24,433,211	2,913,370	-	3,044,323	-	4,433,340
0555 General Fund Obligation Bonds						
3020 Other Funds Cap Construction	19,779,025	_	_	_	_	_
3400 Other Funds Ltd	47,595,000	230,000	11,400,000	1,065,000	34,900,000	
All Funds	67,374,025	230,000	11,400,000		34,900,000	
DONATIONS AND CONTRIBUTIONS	07,074,025	250,000	11,400,000	1,000,000	34,300,000	
0910 Grants (Non-Fed)						
3400 Other Funds Ltd	2,975,000	_	_	_	_	
FEDERAL FUNDS REVENUE	2,070,000					
0995 Federal Funds						
6400 Federal Funds Ltd	340,000	_	_	_	_	_
TRANSFERS IN	515,555					
1050 Transfer In Other						
3400 Other Funds Ltd	6,149,028	_	_	_	_	_
REVENUE CATEGORIES	2,1.3,020					
8000 General Fund	17,738,706	_	_	_	_	4,459,348
8030 General Fund Debt Svc	6,760,505	2,915,576	_	3,844,929	_	-, .23,010

08/12/14 9:12 AM Page 1 of 43

Judicial Dept Agency Number 19800

BDV004B 2015-17 Biennium Judicial Dept Version: V - 01 - Agency Request Budget Cross Reference Number: 19800-000-00-00-00000

Description	Total Policy Packages	Pkg: 301 Oregon eCourt Debt Service	Pkg: 302 Oregon eCourt Program	Pkg: 303 OCCIF Debt Service	Pkg: 304 OCCCIF Program	Pkg: 305 Increase Judicial Compensation
		Priority: 00	Priority: 00	Priority: 00	Priority: 00	Priority: 00
3020 Other Funds Cap Construction	19,779,025	-	-	-	-	-
3400 Other Funds Ltd	56,719,028	230,000	11,400,000	1,065,000	34,900,000	-
6400 Federal Funds Ltd	340,000	-	-	-	-	-
TOTAL REVENUE CATEGORIES	\$101,337,264	\$3,145,576	\$11,400,000	\$4,909,929	\$34,900,000	\$4,459,348
AVAILABLE REVENUES						
8000 General Fund	17,738,706	-	-	-	-	4,459,348
8030 General Fund Debt Svc	6,760,505	2,915,576	-	3,844,929	-	-
3020 Other Funds Cap Construction	19,779,025	-	-	-	-	-
3400 Other Funds Ltd	56,719,028	230,000	11,400,000	1,065,000	34,900,000	-
6400 Federal Funds Ltd	340,000	-	-	-	-	-
TOTAL AVAILABLE REVENUES	\$101,337,264	\$3,145,576	\$11,400,000	\$4,909,929	\$34,900,000	\$4,459,348
EXPENDITURES						
PERSONAL SERVICES						
SALARIES & WAGES						
3110 Class/Unclass Sal. and Per Diem						
8000 General Fund	6,333,164	-	-	-	-	-
3400 Other Funds Ltd	5,255,744	-	2,659,688	-	-	-
All Funds	11,588,908	-	2,659,688	-	-	-
3160 Temporary Appointments						
3400 Other Funds Ltd	175,000	-	-	-	-	-
SALARIES & WAGES						
8000 General Fund	6,333,164	-	-	-	-	-
08/12/14 9:12 AM		Page 2 of 43		Detai	l Revenues & Expendit	ures - Policy Packages BDV004B

Judicial Dept Agency Number 19800

BDV004B 2015-17 Biennium Judicial Dept Version: V - 01 - Agency Request Budget Cross Reference Number: 19800-000-00-00-00000

B 14	Total Policy	Pkg: 301 Oregon eCourt Debt Service	Pkg: 302 Oregon eCourt Program	Pkg: 303 OCCIF Debt Service	Pkg: 304 OCCCIF Program	Pkg: 305 Increase Judicial Compensation
Description	Packages	Service	Program			Compensation
		Priority: 00	Priority: 00	Priority: 00	Priority: 00	Priority: 00
3400 Other Funds Ltd	5,430,744	-	2,659,688	-		-
TOTAL SALARIES & WAGES	\$11,763,908	-	\$2,659,688	-		-
OTHER PAYROLL EXPENSES						
3210 Empl. Rel. Bd. Assessments						
8000 General Fund	3,033	-	-	-	-	-
3400 Other Funds Ltd	2,596	-	1,672	-	-	-
All Funds	5,629	-	1,672	-	-	-
3220 Public Employees Retire Cont						
8000 General Fund	1,011,702	-	-	-	-	-
3400 Other Funds Ltd	829,884	-	419,966	-	-	-
All Funds	1,841,586	-	419,966	-	-	-
3230 Social Security Taxes						
8000 General Fund	484,486	-	-	-	-	-
3400 Other Funds Ltd	415,450	-	203,457	-	-	-
All Funds	899,936	-	203,457	-	-	-
3250 Workers Comp. Assess. (WCD)						
8000 General Fund	4,812	-	-	-	-	-
3400 Other Funds Ltd	4,071	-	2,622	-	-	-
All Funds	8,883	-	2,622	-	-	-
3270 Flexible Benefits						
8000 General Fund	2,503,425	-	-	-	-	-
3400 Other Funds Ltd	2,126,760	-	1,385,040	-	-	-
All Funds	4,630,185	-	1,385,040	-	-	-

08/12/14 9:12 AM Page 3 of 43

Judicial Dept Agency Number 19800

BDV004B 2015-17 Biennium Judicial Dept Version: V - 01 - Agency Request Budget Cross Reference Number: 19800-000-00-00-00000

Description	Total Policy Packages	Pkg: 301 Oregon eCourt Debt Service	Pkg: 302 Oregon eCourt Program	Pkg: 303 OCCIF Debt Service	Pkg: 304 OCCCIF Program	Pkg: 305 Increase Judicial Compensation
		Priority: 00	Priority: 00	Priority: 00	Priority: 00	Priority: 00
3280 Other OPE	•					
8000 General Fund	5,859,049	-	-	-	-	4,459,348
3400 Other Funds Ltd	320,340	-	320,340	-	-	-
6400 Federal Funds Ltd	255,000	-	_	-	_	-
All Funds	6,434,389	-	320,340	-	_	4,459,348
OTHER PAYROLL EXPENSES						
8000 General Fund	9,866,507	-	-	-	-	4,459,348
3400 Other Funds Ltd	3,699,101	-	2,333,097	-	_	-
6400 Federal Funds Ltd	255,000	-	_	-	_	-
TOTAL OTHER PAYROLL EXPENSES	\$13,820,608	-	\$2,333,097	-	-	\$4,459,348
PERSONAL SERVICES						
8000 General Fund	16,199,671	-	-	-	_	4,459,348
3400 Other Funds Ltd	9,129,845	-	4,992,785	-	_	-
6400 Federal Funds Ltd	255,000	-	-	-	-	
TOTAL PERSONAL SERVICES	\$25,584,516	-	\$4,992,785	-	-	\$4,459,348
SERVICES & SUPPLIES						
4100 Instate Travel						
8000 General Fund	494,534	-	_	-	_	
3400 Other Funds Ltd	505,632	-	505,632	_	_	-
6400 Federal Funds Ltd	25,000	-	_	-	_	-
All Funds	1,025,166	-	505,632	_	_	-
4125 Out of State Travel						
08/12/14 9:12 AM		Page 4 of 43		Deta	il Revenues & Expendi	tures - Policy Packages

Judicial Dept Agency Number 19800

BDV004B 2015-17 Biennium Judicial Dept Version: V - 01 - Agency Request Budget Cross Reference Number: 19800-000-00-00-00000

	Total Policy	Pkg: 301 Oregon eCourt Debt	Pkg: 302 Oregon eCourt	Pkg: 303 OCCIF Debt Service	Pkg: 304 OCCCIF Program	Pkg: 305 Increase Judicial
Description	Packages	Service	Program			Compensation
		Priority: 00	Priority: 00	Priority: 00	Priority: 00	Priority: 00
8000 General Fund	10,000	-	-	-	-	
4150 Employee Training						
8000 General Fund	282,736	-	-	-	-	
3400 Other Funds Ltd	2,800	-	-	-	-	
All Funds	285,536	-	-	-	-	
4175 Office Expenses						
8000 General Fund	203,764	-	-	-	-	
3400 Other Funds Ltd	112,812	-	15,000	-	-	
6400 Federal Funds Ltd	40,000	-	-	-	-	
All Funds	356,576	-	15,000	-	-	
4200 Telecommunications						
8000 General Fund	122,567	-	-	-	-	
3400 Other Funds Ltd	22,000	-	15,000	-	-	
All Funds	144,567	-	15,000	-	-	
4300 Professional Services						
3400 Other Funds Ltd	84,768	-	-	-	-	
6400 Federal Funds Ltd	20,000	-	-	-	-	
All Funds	104,768	-	-	-	-	
4315 IT Professional Services						
3400 Other Funds Ltd	8,664,738	-	8,664,738	-	-	
4400 Dues and Subscriptions						
8000 General Fund	15,569	-	-	-	-	
4425 Facilities Rental and Taxes						

08/12/14 9:12 AM Page 5 of 43

Judicial Dept Agency Number 19800

BDV004B 2015-17 Biennium Judicial Dept Version: V - 01 - Agency Request Budget Cross Reference Number: 19800-000-00-00-00000

Description	Total Policy Packages	Pkg: 301 Oregon eCourt Debt Service	Pkg: 302 Oregon eCourt Program	Pkg: 303 OCCIF Debt Service	Pkg: 304 OCCCIF Program	Pkg: 305 Increase Judicial Compensation
		Priority: 00	Priority: 00	Priority: 00	Priority: 00	Priority: 00
8000 General Fund	35,177	-	-	-	-	-
3400 Other Funds Ltd	300,230	-	300,230	-	-	-
All Funds	335,407	-	300,230	-	-	-
4625 Other COP Costs						
3400 Other Funds Ltd	1,295,000	230,000	-	1,065,000	-	_
4650 Other Services and Supplies						
8000 General Fund	91,049	-	-	-	-	-
4700 Expendable Prop 250 - 5000						
8000 General Fund	135,639	-	-	-	-	_
4715 IT Expendable Property						
8000 General Fund	148,000	-	-	-	-	_
3400 Other Funds Ltd	1,475,111	-	1,461,111	-	-	-
All Funds	1,623,111	-	1,461,111	-	-	-
SERVICES & SUPPLIES						
8000 General Fund	1,539,035	-	-	-	-	-
3400 Other Funds Ltd	12,463,091	230,000	10,961,711	1,065,000	-	_
6400 Federal Funds Ltd	85,000	-	-	-	-	-
TOTAL SERVICES & SUPPLIES	\$14,087,126	\$230,000	\$10,961,711	\$1,065,000	-	-
CAPITAL OUTLAY						
5550 Data Processing Software						
3400 Other Funds Ltd	1,321,719	-	1,321,719	-	-	_
5700 Building Structures						
3020 Other Funds Cap Construction	10,015,372	-	-	-	-	_
00/42/44		Dans C of 42		D-4-3	1 D 2 F	turne Policy Packages

08/12/14 9:12 AM Page 6 of 43

Judicial Dept Agency Number 19800

BDV004B 2015-17 Biennium Judicial Dept Version: V - 01 - Agency Request Budget Cross Reference Number: 19800-000-00-00-00000

Description	Total Policy Packages	Pkg: 301 Oregon eCourt Debt Service	Pkg: 302 Oregon eCourt Program	Pkg: 303 OCCIF Debt Service	Pkg: 304 OCCCIF Program	Pkg: 305 Increase Judicial Compensation
		Priority: 00	Priority: 00	Priority: 00	Priority: 00	Priority: 00
5750 Equipment - Part of Building						
3020 Other Funds Cap Construction	3,500,000	-	-	-	-	-
5800 Professional Services						
3020 Other Funds Cap Construction	2,485,215	-	-	-	-	-
3400 Other Funds Ltd	3,662,872	-	-	-	-	-
All Funds	6,148,087	-	-	-	-	-
5850 Contingencies						
3020 Other Funds Cap Construction	2,071,562	-	-	-	-	-
5900 Other Capital Outlay						
3020 Other Funds Cap Construction	1,706,876	-	-	-	-	-
CAPITAL OUTLAY						
3020 Other Funds Cap Construction	19,779,025	-	-	-	-	-
3400 Other Funds Ltd	4,984,591	-	1,321,719	-	-	-
TOTAL CAPITAL OUTLAY	\$24,763,616	-	\$1,321,719	-	-	-
SPECIAL PAYMENTS						
6020 Dist to Counties						
3400 Other Funds Ltd	37,386,156	-	-	-	34,900,000	-
DEBT SERVICE						
7100 Principal - Bonds						
8030 General Fund Debt Svc	3,375,000	2,120,000	-	1,255,000	-	-
7150 Interest - Bonds						
8030 General Fund Debt Svc	3,385,505	795,576	-	2,589,929	-	-
DEBT SERVICE						
08/12/14 9:12 AM		Page 7 of 43		Deta	il Revenues & Expendi	tures - Policy Packages BDV004B

Judicial Dept Agency Number 19800

BDV004B 2015-17 Biennium Judicial Dept Version: V - 01 - Agency Request Budget Cross Reference Number: 19800-000-00-00-00000

Description	Total Policy Packages	Pkg: 301 Oregon eCourt Debt Service	Pkg: 302 Oregon eCourt Program	Pkg: 303 OCCIF Debt Service	Pkg: 304 OCCCIF Program	Pkg: 305 Increase Judicial Compensation
		Priority: 00	Priority: 00	Priority: 00	Priority: 00	Priority: 00
8030 General Fund Debt Svc	6,760,505	2,915,576	-	3,844,929	-	_
TOTAL DEBT SERVICE	\$6,760,505	\$2,915,576	-	\$3,844,929	-	
EXPENDITURES						
8000 General Fund	17,738,706	-	-	-	-	4,459,348
8030 General Fund Debt Svc	6,760,505	2,915,576	-	3,844,929	-	-
3020 Other Funds Cap Construction	19,779,025	-	-	-	-	-
3400 Other Funds Ltd	63,963,683	230,000	17,276,215	1,065,000	34,900,000	-
6400 Federal Funds Ltd	340,000	-	-	-	-	
TOTAL EXPENDITURES	\$108,581,919	\$3,145,576	\$17,276,215	\$4,909,929	\$34,900,000	\$4,459,348
ENDING BALANCE						
8000 General Fund	-	-	-	-	-	-
8030 General Fund Debt Svc	-	-	-	-	-	-
3020 Other Funds Cap Construction	-	-	-	-	-	-
3400 Other Funds Ltd	(7,244,655)	-	(5,876,215)	-	-	-
6400 Federal Funds Ltd	-	-	-	-	-	
TOTAL ENDING BALANCE	(\$7,244,655)	-	(\$5,876,215)	-	-	
AUTHORIZED POSITIONS						
8150 Class/Unclass Positions	140	-	38	-	-	-
AUTHORIZED FTE						
8250 Class/Unclass FTE Positions	110.41	-	22.24	-	-	-

08/12/14 9:12 AM Page 8 of 43

Judicial Dept Agency Number 19800

BDV004B 2015-17 Biennium Judicial Dept Version: V - 01 - Agency Request Budget Cross Reference Number: 19800-000-00-00-00000

Description	Pkg: 306 New Judgeships and Support Staff	Pkg: 307 Support Effective Programs (Central Family Law)	Pkg: 308 Restore Effective Programs (Treatment Courts)	Pkg: 309 Restore Effective Programs (Pro Se Facilitation)	Pkg: 310 Restore Timely Public Services Staff	Pkg: 311 eCourt Technical Ops, Training and Bis Processes
	Priority: 00	Priority: 00	Priority: 00	Priority: 00	Priority: 00	Priority: 00
REVENUE CATEGORIES						
GENERAL FUND APPROPRIATION						
0050 General Fund Appropriation						
8000 General Fund	782,718	533,512	2,759,010	1,146,216	2,256,480	3,072,658
AVAILABLE REVENUES						
8000 General Fund	782,718	533,512	2,759,010	1,146,216	2,256,480	3,072,658
TOTAL AVAILABLE REVENUES	\$782,718	\$533,512	\$2,759,010	\$1,146,216	\$2,256,480	\$3,072,658
EXPENDITURES						
PERSONAL SERVICES						
SALARIES & WAGES						
3110 Class/Unclass Sal. and Per Diem						
8000 General Fund	362,850	296,592	1,776,755	633,737	1,230,240	1,492,428
3400 Other Funds Ltd	-	-	-	-	-	872,040
All Funds	362,850	296,592	1,776,755	633,737	1,230,240	2,364,468
OTHER PAYROLL EXPENSES						
3210 Empl. Rel. Bd. Assessments						
8000 General Fund	117	132	616	400	800	704
3400 Other Funds Ltd	-	-	-	-	-	308
All Funds	117	132	616	400	800	1,012
3220 Public Employees Retire Cont						
8000 General Fund	68,979	46,832	280,551	100,069	194,260	235,656
3400 Other Funds Ltd	-	-	-	-	-	137,696
All Funds	68,979	46,832	280,551	100,069	194,260	373,352
08/12/14		Page 9 of 43		Deta	il Revenues & Expendit	ures - Policy Packages

9:12 AM

Judicial Dept Agency Number 19800

BDV004B 2015-17 Biennium Judicial Dept Version: V - 01 - Agency Request Budget Cross Reference Number: 19800-000-00-00-00000

Description	Pkg: 306 New Judgeships and Support Staff	Pkg: 307 Support Effective Programs (Central Family Law)	Pkg: 308 Restore Effective Programs (Treatment Courts)	Pkg: 309 Restore Effective Programs (Pro Se Facilitation)	Pkg: 310 Restore Timely Public Services Staff	Pkg: 311 eCourt Technical Ops, Training and Bis Processes
	Priority: 00	Priority: 00	Priority: 00	Priority: 00	Priority: 00	Priority: 00
3230 Social Security Taxes						
8000 General Fund	27,756	22,689	135,922	48,480	94,120	114,166
3400 Other Funds Ltd	-	-	-	-	-	66,713
All Funds	27,756	22,689	135,922	48,480	94,120	180,879
3250 Workers Comp. Assess. (WCD)						
8000 General Fund	231	207	966	630	1,260	1,104
3400 Other Funds Ltd	-	-	-	-	-	483
All Funds	231	207	966	630	1,260	1,587
3270 Flexible Benefits						
8000 General Fund	120,285	107,880	520,200	317,900	635,800	585,600
3400 Other Funds Ltd	-	-	-	-	-	256,200
All Funds	120,285	107,880	520,200	317,900	635,800	841,800
OTHER PAYROLL EXPENSES						
8000 General Fund	217,368	177,740	938,255	467,479	926,240	937,230
3400 Other Funds Ltd	-	-	-	-	-	461,400
TOTAL OTHER PAYROLL EXPENSES	\$217,368	\$177,740	\$938,255	\$467,479	\$926,240	\$1,398,630
PERSONAL SERVICES						
8000 General Fund	580,218	474,332	2,715,010	1,101,216	2,156,480	2,429,658
3400 Other Funds Ltd		-		-		1,333,440
TOTAL PERSONAL SERVICES	\$580,218	\$474,332	\$2,715,010	\$1,101,216	\$2,156,480	\$3,763,098

SERVICES & SUPPLIES

4100 Instate Travel

08/12/14 9:12 AM Page 10 of 43

Judicial Dept Agency Number 19800

BDV004B 2015-17 Biennium Judicial Dept Version: V - 01 - Agency Request Budget Cross Reference Number: 19800-000-00-00-00000

Description	Pkg: 306 New Judgeships and Support Staff	Pkg: 307 Support Effective Programs (Central Family Law)	Pkg: 308 Restore Effective Programs (Treatment Courts)	Pkg: 309 Restore Effective Programs (Pro Se Facilitation)	Pkg: 310 Restore Timely Public Services Staff	Pkg: 311 eCourt Technical Ops, Training and Bis Processes
	Priority: 00	Priority: 00	Priority: 00	Priority: 00	Priority: 00	Priority: 00
8000 General Fund	18,000	5,000	4,000	-	-	76,179
4125 Out of State Travel						
8000 General Fund	-	10,000	-	-	-	-
4150 Employee Training						
8000 General Fund	4,800	27,200	3,200	3,600	8,000	233,536
3400 Other Funds Ltd	-	-	-	-	-	2,800
All Funds	4,800	27,200	3,200	3,600	8,000	236,336
4175 Office Expenses						
8000 General Fund	19,200	7,200	12,800	14,400	32,000	108,564
3400 Other Funds Ltd	-	-	-	-	-	11,200
All Funds	19,200	7,200	12,800	14,400	32,000	119,764
4200 Telecommunications						
8000 General Fund	12,000	3,000	8,000	9,000	20,000	64,567
3400 Other Funds Ltd	-	-	-	-	-	7,000
All Funds	12,000	3,000	8,000	9,000	20,000	71,567
4400 Dues and Subscriptions						
8000 General Fund	12,000	780	-	-	-	2,789
4425 Facilities Rental and Taxes						
8000 General Fund	-	-	-	-	-	35,177
4650 Other Services and Supplies						
8000 General Fund	6,000	-	-	-	-	85,049
4700 Expendable Prop 250 - 5000						
8000 General Fund	106,500	-	-	-	-	5,139

08/12/14 9:12 AM Page 11 of 43

Judicial Dept Agency Number 19800

BDV004B 2015-17 Biennium Judicial Dept Version: V - 01 - Agency Request Budget Cross Reference Number: 19800-000-00-00-00000

Description	Pkg: 306 New Judgeships and Support Staff	Pkg: 307 Support Effective Programs (Central Family Law)	Pkg: 308 Restore Effective Programs (Treatment Courts)	Pkg: 309 Restore Effective Programs (Pro Se Facilitation)	Pkg: 310 Restore Timely Public Services Staff	Pkg: 311 eCourt Technical Ops, Training and Bis Processes
	Priority: 00	Priority: 00	Priority: 00	Priority: 00	Priority: 00	Priority: 00
4715 IT Expendable Property						_
8000 General Fund	24,000	6,000	16,000	18,000	40,000	32,000
3400 Other Funds Ltd	-	-	-	-	-	14,000
All Funds	24,000	6,000	16,000	18,000	40,000	46,000
SERVICES & SUPPLIES						
8000 General Fund	202,500	59,180	44,000	45,000	100,000	643,000
3400 Other Funds Ltd	-	-	-	-	-	35,000
TOTAL SERVICES & SUPPLIES	\$202,500	\$59,180	\$44,000	\$45,000	\$100,000	\$678,000
EXPENDITURES						
8000 General Fund	782,718	533,512	2,759,010	1,146,216	2,256,480	3,072,658
3400 Other Funds Ltd	-	-	-	-	-	1,368,440
TOTAL EXPENDITURES	\$782,718	\$533,512	\$2,759,010	\$1,146,216	\$2,256,480	\$4,441,098
ENDING BALANCE						
8000 General Fund	-	-	-	-	-	-
3400 Other Funds Ltd	-	-	-	-	-	(1,368,440)
TOTAL ENDING BALANCE	-	-	-	-	-	(\$1,368,440)
AUTHORIZED POSITIONS						
8150 Class/Unclass Positions	12	3	14	10	20	23
AUTHORIZED FTE						
8250 Class/Unclass FTE Positions	3.36	3.00	15.75	8.85	18.40	20.26

08/12/14 9:12 AM Page 12 of 43

Judicial Dept Agency Number 19800

BDV004B 2015-17 Biennium Judicial Dept Version: V - 01 - Agency Request Budget Cross Reference Number: 19800-000-00-00-00000

Detail Revenues & Expenditures - Policy Packages

BDV004B

Description	Pkg: 312 Continue Effective Grant Programs (Treatment Courts)	Pkg: 313 Restore Local Court Security Account Funding Levels	Pkg: 314 Address Local Court Facilities Infrastructure	Pkg: 315 Supreme Court Building Preservation & Seismic Retrofit	Pkg: 316 Judicial Resources Pro-Tem & Hearings Referees	
	Priority: 00	Priority: 00	Priority: 00	Priority: 00	Priority: 00	
REVENUE CATEGORIES						
GENERAL FUND APPROPRIATION						
0050 General Fund Appropriation						
8000 General Fund	-	-	-	-	2,728,764	
BOND SALES						
0555 General Fund Obligation Bonds						
3020 Other Funds Cap Construction	-	-	-	19,779,025	-	
DONATIONS AND CONTRIBUTIONS						
0910 Grants (Non-Fed)						
3400 Other Funds Ltd	2,975,000	-	-	-	-	
FEDERAL FUNDS REVENUE						
0995 Federal Funds						
6400 Federal Funds Ltd	340,000	-	-	-	-	
TRANSFERS IN						
1050 Transfer In Other						
3400 Other Funds Ltd	-	2,486,156	3,662,872	-	-	
REVENUE CATEGORIES						
8000 General Fund	-	-	-	-	2,728,764	
3020 Other Funds Cap Construction	-	-	-	19,779,025	-	
3400 Other Funds Ltd	2,975,000	2,486,156	3,662,872	-	-	
6400 Federal Funds Ltd	340,000	-	-	-		
TOTAL REVENUE CATEGORIES	\$3,315,000	\$2,486,156	\$3,662,872	\$19,779,025	\$2,728,764	
AVAILABLE REVENUES						

08/12/14

9:12 AM

Page 13 of 43

Judicial Dept Agency Number 19800

BDV004B 2015-17 Biennium Judicial Dept Version: V - 01 - Agency Request Budget Cross Reference Number: 19800-000-00-00-00000

Description	Pkg: 312 Continue Effective Grant Programs (Treatment Courts)	Pkg: 313 Restore Local Court Security Account Funding Levels	Pkg: 314 Address Local Court Facilities Infrastructure	Pkg: 315 Supreme Court Building Preservation & Seismic Retrofit	Pkg: 316 Judicial Resources Pro-Tem & Hearings Referees	
	Priority: 00	Priority: 00	Priority: 00	Priority: 00	Priority: 00	
8000 General Fund	-	-	-	-	2,728,764	
3020 Other Funds Cap Construction	-	-	-	19,779,025	-	
3400 Other Funds Ltd	2,975,000	2,486,156	3,662,872	-	-	
6400 Federal Funds Ltd	340,000	-	-	-	-	
TOTAL AVAILABLE REVENUES	\$3,315,000	\$2,486,156	\$3,662,872	\$19,779,025	\$2,728,764	
EXPENDITURES						
PERSONAL SERVICES						
SALARIES & WAGES						
3110 Class/Unclass Sal. and Per Diem						
8000 General Fund	-	-	-	-	540,562	
3400 Other Funds Ltd	1,724,016	-	-	-	-	
All Funds	1,724,016	-	-	-	540,562	
3160 Temporary Appointments						
3400 Other Funds Ltd	175,000	-	-	-	-	
SALARIES & WAGES						
8000 General Fund	-	-	-	-	540,562	
3400 Other Funds Ltd	1,899,016	-	-	-	-	
TOTAL SALARIES & WAGES	\$1,899,016	-	-	-	\$540,562	
OTHER PAYROLL EXPENSES						
3210 Empl. Rel. Bd. Assessments						
8000 General Fund	-	-	-	-	264	
3400 Other Funds Ltd	616	-	-	-	-	
08/12/14 9:12 AM		Page 14 of 43		Deta	il Revenues & Expendit	tures - Policy Packages BDV004B

Judicial Dept Agency Number 19800

BDV004B 2015-17 Biennium Judicial Dept Version: V - 01 - Agency Request Budget Cross Reference Number: 19800-000-00-00-00000

Description	Pkg: 312 Continue Effective Grant Programs (Treatment Courts)	Pkg: 313 Restore Local Court Security Account Funding Levels	Pkg: 314 Address Local Court Facilities Infrastructure	Pkg: 315 Supreme Court Building Preservation & Seismic Retrofit	Pkg: 316 Judicial Resources Pro-Tem & Hearings Referees	
	Priority: 00	Priority: 00	Priority: 00	Priority: 00	Priority: 00	
All Funds	616	-	-	-	264	
3220 Public Employees Retire Cont						
8000 General Fund	-	-	-	-	85,355	
3400 Other Funds Ltd	272,222	-	-	-	-	
All Funds	272,222	-	-	-	85,355	
3230 Social Security Taxes						
8000 General Fund	-	-	-	-	41,353	
3400 Other Funds Ltd	145,280	-	-	-	-	
All Funds	145,280	-	-	-	41,353	
3250 Workers Comp. Assess. (WCD)						
8000 General Fund	-	-	-	-	414	
3400 Other Funds Ltd	966	-	-	-	-	
All Funds	966	-	-	-	414	
3270 Flexible Benefits						
8000 General Fund	-	-	-	-	215,760	
3400 Other Funds Ltd	485,520	-	-	-	-	
All Funds	485,520	-	-	-	215,760	
3280 Other OPE						
8000 General Fund	-	-	-	-	1,399,701	
6400 Federal Funds Ltd	255,000	-	-	-	-	
All Funds	255,000	-	-	-	1,399,701	
OTHER PAYROLL EXPENSES						
8000 General Fund	-	-	-	-	1,742,847	

08/12/14 9:12 AM Page 15 of 43

Judicial Dept Agency Number 19800

BDV004B 2015-17 Biennium Judicial Dept Version: V - 01 - Agency Request Budget Cross Reference Number: 19800-000-00-00-00000

Description	Pkg: 312 Continue Effective Grant Programs (Treatment Courts)	Pkg: 313 Restore Local Court Security Account Funding Levels	Pkg: 314 Address Local Court Facilities Infrastructure	Pkg: 315 Supreme Court Building Preservation & Seismic Retrofit	Pkg: 316 Judicial Resources Pro-Tem & Hearings Referees	
	Priority: 00	Priority: 00	Priority: 00	Priority: 00	Priority: 00	
3400 Other Funds Ltd	904,604	-	-	-	-	
6400 Federal Funds Ltd	255,000	-	-	-	-	
TOTAL OTHER PAYROLL EXPENSES	\$1,159,604	-	-	-	\$1,742,847	
PERSONAL SERVICES						
8000 General Fund	-	-	-	-	2,283,409	
3400 Other Funds Ltd	2,803,620	-	-	-	-	
6400 Federal Funds Ltd	255,000	-	-	-	-	
TOTAL PERSONAL SERVICES	\$3,058,620	-	-	-	\$2,283,409	
SERVICES & SUPPLIES						
4100 Instate Travel						
8000 General Fund	-	-	-	-	391,355	
6400 Federal Funds Ltd	25,000	-	-	-	-	
All Funds	25,000	-	-	-	391,355	
4150 Employee Training						
8000 General Fund	-	-	-	-	2,400	
4175 Office Expenses						
8000 General Fund	-	-	-	-	9,600	
3400 Other Funds Ltd	86,612	-	-	-	-	
6400 Federal Funds Ltd	40,000	-	-	-	-	
All Funds	126,612	-	-	-	9,600	
4200 Telecommunications						
8000 General Fund	-	-	-	-	6,000	

08/12/14

9:12 AM

Page 16 of 43

Judicial Dept Agency Number 19800

BDV004B 2015-17 Biennium Judicial Dept Version: V - 01 - Agency Request Budget Cross Reference Number: 19800-000-00-00-00000

BDV004B

Description	Pkg: 312 Continue Effective Grant Programs (Treatment Courts)	Pkg: 313 Restore Local Court Security Account Funding Levels	Pkg: 314 Address Local Court Facilities Infrastructure	Pkg: 315 Supreme Court Building Preservation & Seismic Retrofit	Pkg: 316 Judicial Resources Pro-Tem & Hearings Referees	
	Priority: 00	Priority: 00	Priority: 00	Priority: 00	Priority: 00	
4300 Professional Services						
3400 Other Funds Ltd	84,768	-	-	-	-	
6400 Federal Funds Ltd	20,000	-	-	-	-	
All Funds	104,768	-	-	-	-	
4700 Expendable Prop 250 - 5000						
8000 General Fund	-	-	-	-	24,000	
4715 IT Expendable Property						
8000 General Fund	-	-	-	-	12,000	
SERVICES & SUPPLIES						
8000 General Fund	-	-	-	-	445,355	
3400 Other Funds Ltd	171,380	-	-	-	-	
6400 Federal Funds Ltd	85,000	-	-	-	-	
TOTAL SERVICES & SUPPLIES	\$256,380	-	-	-	\$445,355	
CAPITAL OUTLAY						
5700 Building Structures						
3020 Other Funds Cap Construction	-	-	-	10,015,372	-	
5750 Equipment - Part of Building						
3020 Other Funds Cap Construction	-	-	-	3,500,000	-	
5800 Professional Services						
3020 Other Funds Cap Construction	-	-	-	2,485,215	-	
3400 Other Funds Ltd	-	-	3,662,872	-	-	
All Funds	-	-	3,662,872	2,485,215	-	
5850 Contingencies						
08/12/14		Page 17 of 43		Deta	il Revenues & Expendit	ures - Policy Packages

9:12 AM

Judicial Dept Agency Number 19800

BDV004B 2015-17 Biennium Judicial Dept Version: V - 01 - Agency Request Budget Cross Reference Number: 19800-000-00-00-00000

Description	Pkg: 312 Continue Effective Grant Programs (Treatment Courts)	Pkg: 313 Restore Local Court Security Account Funding Levels	Pkg: 314 Address Local Court Facilities Infrastructure	Pkg: 315 Supreme Court Building Preservation & Seismic Retrofit	Pkg: 316 Judicial Resources Pro-Tem & Hearings Referees	
	Priority: 00	Priority: 00	Priority: 00	Priority: 00	Priority: 00	
3020 Other Funds Cap Construction	-	-	-	2,071,562	-	
5900 Other Capital Outlay						
3020 Other Funds Cap Construction	-	-	-	1,706,876	-	
CAPITAL OUTLAY						
3020 Other Funds Cap Construction	-	-	-	19,779,025	-	
3400 Other Funds Ltd	-	-	3,662,872	-	-	
TOTAL CAPITAL OUTLAY	-	-	\$3,662,872	\$19,779,025	-	
SPECIAL PAYMENTS						
6020 Dist to Counties						
3400 Other Funds Ltd	-	2,486,156	-	-	-	
EXPENDITURES						
8000 General Fund	-	-	-	-	2,728,764	
3020 Other Funds Cap Construction	-	-	-	19,779,025	-	
3400 Other Funds Ltd	2,975,000	2,486,156	3,662,872	-	-	
6400 Federal Funds Ltd	340,000	-	-	-	-	
TOTAL EXPENDITURES	\$3,315,000	\$2,486,156	\$3,662,872	\$19,779,025	\$2,728,764	
ENDING BALANCE						
8000 General Fund	-	-	-	-	-	
3020 Other Funds Cap Construction	-	-	-	-	-	
3400 Other Funds Ltd	-	-	-	-	-	
6400 Federal Funds Ltd						
TOTAL ENDING BALANCE	-	-	-	-	-	

08/12/14 9:12 AM Page 18 of 43

Agency Number 19800 Judicial Dept

BDV004B 2015-17 Biennium **Judicial Dept** 

Version: V - 01 - Agency Request Budget Cross Reference Number: 19800-000-00-00-00000

Description	Pkg: 312 Continue Effective Grant Programs (Treatment Courts)	Pkg: 313 Restore Local Court Security Account Funding Levels	Pkg: 314 Address Local Court Facilities Infrastructure	Building Preservation & Seismic Retrofit	Pkg: 316 Judicial Resources Pro-Tem & Hearings Referees	
	Priority: 00	Priority: 00	Priority: 00	Priority: 00	Priority: 00	
AUTHORIZED POSITIONS						
8150 Class/Unclass Positions	14	-	-	-	6	
AUTHORIZED FTE						
8250 Class/Unclass FTE Positions	14.00	-	-	-	4.55	

08/12/14 9:12 AM

Page 19 of 43 Detail Revenues & Expenditures - Policy Packages BDV004B

Judicial Dept Agency Number 19800

BDV004B 2015-17 Biennium Judicial Compensation Version: V - 01 - Agency Request Budget Cross Reference Number: 19800-010-00-00-00000

Description	Total Policy Packages	Pkg: 305 Increase Judicial Compensation	Pkg: 306 New Judgeships and Support Staff			
		Priority: 00	Priority: 00			
REVENUE CATEGORIES						
GENERAL FUND APPROPRIATION						
0050 General Fund Appropriation						
8000 General Fund	4,730,803	4,459,348	271,455			
AVAILABLE REVENUES						
8000 General Fund	4,730,803	4,459,348	271,455			
TOTAL AVAILABLE REVENUES	\$4,730,803	\$4,459,348	\$271,455			
EXPENDITURES						
PERSONAL SERVICES						
SALARIES & WAGES						
3110 Class/Unclass Sal. and Per Diem						
8000 General Fund	186,702	-	186,702			
OTHER PAYROLL EXPENSES						
3220 Public Employees Retire Cont						
8000 General Fund	41,169	-	41,169			
3230 Social Security Taxes						
8000 General Fund	14,283	-	14,283			
3250 Workers Comp. Assess. (WCD)						
8000 General Fund	51	-	51			
3270 Flexible Benefits						
8000 General Fund	29,250	-	29,250			
3280 Other OPE						
8000 General Fund	4,459,348	4,459,348	-			
08/12/14 9:12 AM		Page 20 of 43		Deta	ail Revenues & Expendi	tures - Policy Package BDV004

Judicial Dept Agency Number 19800

BDV004B 2015-17 Biennium Judicial Compensation Version: V - 01 - Agency Request Budget Cross Reference Number: 19800-010-00-00-00000

Description	Total Policy Packages	Pkg: 305 Increase Judicial Compensation	Pkg: 306 New Judgeships and Support Staff		
		Priority: 00	Priority: 00		
OTHER PAYROLL EXPENSES					
8000 General Fund	4,544,101	4,459,348	84,753		
TOTAL OTHER PAYROLL EXPENSES	\$4,544,101	\$4,459,348	\$84,753		
PERSONAL SERVICES					
8000 General Fund	4,730,803	4,459,348	271,455		
TOTAL PERSONAL SERVICES	\$4,730,803	\$4,459,348	\$271,455		
ENDING BALANCE					
8000 General Fund	-	-	-		
TOTAL ENDING BALANCE	-	-	-		
AUTHORIZED POSITIONS					
8150 Class/Unclass Positions	3	-	3		
AUTHORIZED FTE					
8250 Class/Unclass FTE Positions	0.75	-	0.75		

08/12/14 9:12 AM Page 21 of 43

Judicial Dept Agency Number 19800

BDV004B 2015-17 Biennium OJD Debt Service Version: V - 01 - Agency Request Budget Cross Reference Number: 19800-087-00-00-00000

Description	Total Policy Packages	Pkg: 301 Oregon eCourt Debt Service	Pkg: 303 OCCIF Debt Service			
		Priority: 00	Priority: 00			
REVENUE CATEGORIES	•				•	
GENERAL FUND APPROPRIATION						
0050 General Fund Appropriation						
8030 General Fund Debt Svc	6,760,505	2,915,576	3,844,929			
BOND SALES						
0555 General Fund Obligation Bonds						
3400 Other Funds Ltd	1,295,000	230,000	1,065,000			
REVENUE CATEGORIES						
8030 General Fund Debt Svc	6,760,505	2,915,576	3,844,929			
3400 Other Funds Ltd	1,295,000	230,000	1,065,000			
TOTAL REVENUE CATEGORIES	\$8,055,505	\$3,145,576	\$4,909,929			
AVAILABLE REVENUES						
8030 General Fund Debt Svc	6,760,505	2,915,576	3,844,929			
3400 Other Funds Ltd	1,295,000	230,000	1,065,000			
TOTAL AVAILABLE REVENUES	\$8,055,505	\$3,145,576	\$4,909,929			
EXPENDITURES						
SERVICES & SUPPLIES						
4625 Other COP Costs						
3400 Other Funds Ltd	1,295,000	230,000	1,065,000			
DEBT SERVICE						
7100 Principal - Bonds						
8030 General Fund Debt Svc	3,375,000	2,120,000	1,255,000			
08/12/14 9:12 AM		Page 22 of 43		Deta	ail Revenues & Expend	itures - Policy Packago BDV004

Judicial Dept Agency Number 19800

BDV004B 2015-17 Biennium OJD Debt Service Version: V - 01 - Agency Request Budget Cross Reference Number: 19800-087-00-00-00000

Description	Total Policy Packages	Pkg: 301 Oregon eCourt Debt Service	Pkg: 303 OCCIF Debt Service		
		Priority: 00	Priority: 00		
7150 Interest - Bonds					
8030 General Fund Debt Svc	3,385,505	795,576	2,589,929		
DEBT SERVICE					
8030 General Fund Debt Svc	6,760,505	2,915,576	3,844,929		
TOTAL DEBT SERVICE	\$6,760,505	\$2,915,576	\$3,844,929		
EXPENDITURES					
8030 General Fund Debt Svc	6,760,505	2,915,576	3,844,929		
3400 Other Funds Ltd	1,295,000	230,000	1,065,000		
TOTAL EXPENDITURES	\$8,055,505	\$3,145,576	\$4,909,929		
ENDING BALANCE					
8030 General Fund Debt Svc	-	-	-		
3400 Other Funds Ltd	-		-		
TOTAL ENDING BALANCE	-	-	-		

08/12/14 9:12 AM Page 23 of 43

Judicial Dept BDV004B 2015-17 Biennium			Agency Number 19800  Version: V - 01 - Agency Request Budget  Cross Reference Number: 19800-089-00-00-00000
Capital Construction			
Description	Total Policy Packages	Pkg: 315 Supreme Court Building Preservation & Seismic Retrofit	
		Priority: 00	
REVENUE CATEGORIES			·
BOND SALES			
0555 General Fund Obligation Bonds			
3020 Other Funds Cap Construction	19,779,025	19,779,025	
AVAILABLE REVENUES			
3020 Other Funds Cap Construction	19,779,025	19,779,025	
TOTAL AVAILABLE REVENUES	\$19,779,025	\$19,779,025	
EXPENDITURES			
CAPITAL OUTLAY			
5700 Building Structures			
3020 Other Funds Cap Construction	10,015,372	10,015,372	
5750 Equipment - Part of Building			
3020 Other Funds Cap Construction	3,500,000	3,500,000	
5800 Professional Services			
3020 Other Funds Cap Construction	2,485,215	2,485,215	
5850 Contingencies			
3020 Other Funds Cap Construction	2,071,562	2,071,562	
5900 Other Capital Outlay			
3020 Other Funds Cap Construction	1,706,876	1,706,876	
CAPITAL OUTLAY			
3020 Other Funds Cap Construction	19,779,025	19,779,025	
TOTAL CAPITAL OUTLAY	\$19,779,025	\$19,779,025	
08/12/14		Page 24 of 43	Detail Revenues & Expenditures - Policy Package

Judicial Dept			Agency Number 19800
BDV004B 2015-17 Biennium Capital Construction			Version: V - 01 - Agency Request Budget Cross Reference Number: 19800-089-00-00-00000
Description	Total Policy Packages	Pkg: 315 Supreme Court Building Preservation & Seismic Retrofit	
ENDING BALANCE		Priority: 00	
3020 Other Funds Cap Construction		-	
TOTAL ENDING BALANCE			

08/12/14 9:12 AM Page 25 of 43

Judicial Dept Agency Number 19800

BDV004B 2015-17 Biennium Trial Courte Version: V - 01 - Agency Request Budget Cross Reference Number: 19800-100-00-00-00000

Trial Courts Pkg: 306 Pkg: 308 Pkg: 309 Pkg: 310 Pkg: 312 Restore Effective Restore Effective Restore Timely Continue Effective Total Policy New Judgeships and Support Staff Programs (Pro Se Public Services Staff Description Packages Programs (Treatment Grant Programs Courts) Facilitation) (Treatment Courts) Priority: 00 Priority: 00 Priority: 00 Priority: 00 Priority: 00 REVENUE CATEGORIES GENERAL FUND APPROPRIATION 0050 General Fund Appropriation 8000 General Fund 9,401,733 511,263 2,759,010 1,146,216 2,256,480 DONATIONS AND CONTRIBUTIONS 0910 Grants (Non-Fed) 3400 Other Funds Ltd 2,975,000 2,975,000 FEDERAL FUNDS REVENUE 0995 Federal Funds 6400 Federal Funds Ltd 340,000 340,000 REVENUE CATEGORIES 8000 General Fund 9,401,733 511,263 2,759,010 1,146,216 2,256,480 3400 Other Funds Ltd 2,975,000 2,975,000 340,000 6400 Federal Funds Ltd 340,000 TOTAL REVENUE CATEGORIES \$12,716,733 \$511,263 \$2,759,010 \$1,146,216 \$2,256,480 \$3,315,000 AVAILABLE REVENUES

EXPENDITURES

PERSONAL SERVICES

TOTAL AVAILABLE REVENUES

08/12/14 9:12 AM Page 26 of 43

511,263

\$511,263

2,759,010

\$2,759,010

1,146,216

\$1,146,216

9,401,733

2,975,000

\$12,716,733

340,000

Detail Revenues & Expenditures - Policy Packages BDV004B

2,256,480

\$2,256,480

2.975,000

\$3,315,000

340,000

8000 General Fund

3400 Other Funds Ltd

6400 Federal Funds Ltd

Judicial Dept Agency Number 19800

BDV004B 2015-17 Biennium Trial Courts Version: V - 01 - Agency Request Budget Cross Reference Number: 19800-100-00-00-00000

Description	Total Policy Packages	Pkg: 306 New Judgeships and Support Staff	Pkg: 308 Restore Effective Programs (Treatment Courts)	Pkg: 309 Restore Effective Programs (Pro Se Facilitation)	Pkg: 310 Restore Timely Public Services Staff	Pkg: 312 Continue Effective Grant Programs (Treatment Courts)
		Priority: 00	Priority: 00	Priority: 00	Priority: 00	Priority: 00
SALARIES & WAGES						
3110 Class/Unclass Sal. and Per Diem						
8000 General Fund	4,357,442	176,148	1,776,755	633,737	1,230,240	-
3400 Other Funds Ltd	1,724,016	-	-	-	-	1,724,016
All Funds	6,081,458	176,148	1,776,755	633,737	1,230,240	1,724,016
3160 Temporary Appointments						
3400 Other Funds Ltd	175,000	-	-	-	-	175,000
SALARIES & WAGES						
8000 General Fund	4,357,442	176,148	1,776,755	633,737	1,230,240	-
3400 Other Funds Ltd	1,899,016	-	-	-	-	1,899,016
TOTAL SALARIES & WAGES	\$6,256,458	\$176,148	\$1,776,755	\$633,737	\$1,230,240	\$1,899,016
OTHER PAYROLL EXPENSES						
3210 Empl. Rel. Bd. Assessments						
8000 General Fund	2,197	117	616	400	800	
3400 Other Funds Ltd	616	-	-	-	-	616
All Funds	2,813	117	616	400	800	616
3220 Public Employees Retire Cont						
8000 General Fund	688,045	27,810	280,551	100,069	194,260	-
3400 Other Funds Ltd	272,222	-	-	-	-	272,222
All Funds	960,267	27,810	280,551	100,069	194,260	272,222
3230 Social Security Taxes						
8000 General Fund	333,348	13,473	135,922	48,480	94,120	-
3400 Other Funds Ltd	145,280	-	-	-	-	145,280

08/12/14 9:12 AM Page 27 of 43

Judicial Dept Agency Number 19800

BDV004B 2015-17 Biennium Trial Courts Version: V - 01 - Agency Request Budget Cross Reference Number: 19800-100-00-00-00000

Description	Total Policy Packages	Pkg: 306 New Judgeships and Support Staff	Pkg: 308 Restore Effective Programs (Treatment Courts)	Pkg: 309 Restore Effective Programs (Pro Se Facilitation)	Pkg: 310 Restore Timely Public Services Staff	Pkg: 312 Continue Effective Grant Programs (Treatment Courts)
		Priority: 00	Priority: 00	Priority: 00	Priority: 00	Priority: 00
All Funds	478,628	13,473	135,922	48,480	94,120	145,280
3250 Workers Comp. Assess. (WCD)						
8000 General Fund	3,450	180	966	630	1,260	-
3400 Other Funds Ltd	966	-	-	-	-	966
All Funds	4,416	180	966	630	1,260	966
3270 Flexible Benefits						
8000 General Fund	1,780,695	91,035	520,200	317,900	635,800	-
3400 Other Funds Ltd	485,520	-	-	-	-	485,520
All Funds	2,266,215	91,035	520,200	317,900	635,800	485,520
3280 Other OPE						
8000 General Fund	1,399,701	_	-	_	-	-
6400 Federal Funds Ltd	255,000	_	-	_	-	255,000
All Funds	1,654,701	_	_	_	-	255,000
OTHER PAYROLL EXPENSES						
8000 General Fund	4,207,436	132,615	938,255	467,479	926,240	-
3400 Other Funds Ltd	904,604	_	_	_	-	904,604
6400 Federal Funds Ltd	255,000	-	-	-	-	255,000
TOTAL OTHER PAYROLL EXPENSES	\$5,367,040	\$132,615	\$938,255	\$467,479	\$926,240	\$1,159,604
PERSONAL SERVICES						
8000 General Fund	8,564,878	308,763	2,715,010	1,101,216	2,156,480	-
3400 Other Funds Ltd	2,803,620	-	-	-	-	2,803,620
6400 Federal Funds Ltd	255,000	-	-	-	-	255,000
08/12/14 9:12 AM		Page 28 of 43		Deta	il Revenues & Expendit	tures - Policy Packages BDV004B

Judicial Dept Agency Number 19800

BDV004B 2015-17 Biennium Trial Courts Version: V - 01 - Agency Request Budget Cross Reference Number: 19800-100-00-00-00000

Description	Total Policy Packages	Pkg: 306 New Judgeships and Support Staff	Pkg: 308 Restore Effective Programs (Treatment Courts)	Pkg: 309 Restore Effective Programs (Pro Se Facilitation)	Pkg: 310 Restore Timely Public Services Staff	Pkg: 312 Continue Effective Grant Programs (Treatment Courts)
		Priority: 00	Priority: 00	Priority: 00	Priority: 00	Priority: 00
TOTAL PERSONAL SERVICES	\$11,623,498	\$308,763	\$2,715,010	\$1,101,216	\$2,156,480	\$3,058,620
SERVICES & SUPPLIES						
4100 Instate Travel						
8000 General Fund	413,355	18,000	4,000	-	-	-
6400 Federal Funds Ltd	25,000	-	-	-	-	25,000
All Funds	438,355	18,000	4,000	-	-	25,000
4150 Employee Training						
8000 General Fund	22,000	4,800	3,200	3,600	8,000	-
4175 Office Expenses						
8000 General Fund	88,000	19,200	12,800	14,400	32,000	-
3400 Other Funds Ltd	86,612	-	-	-	-	86,612
6400 Federal Funds Ltd	40,000	-	-	-	-	40,000
All Funds	214,612	19,200	12,800	14,400	32,000	126,612
4200 Telecommunications						
8000 General Fund	55,000	12,000	8,000	9,000	20,000	-
4300 Professional Services						
3400 Other Funds Ltd	84,768	-	-	-	-	84,768
6400 Federal Funds Ltd	20,000	-	-	-	-	20,000
All Funds	104,768	-	-	-	-	104,768
4400 Dues and Subscriptions						
8000 General Fund	12,000	12,000	-	-	-	-
4650 Other Services and Supplies						
8000 General Fund	6,000	6,000				

08/12/14 9:12 AM Page 29 of 43

Detail Revenues & Expenditures - Policy Packages BDV004B

Judicial Dept Agency Number 19800

BDV004B 2015-17 Biennium Trial Courts Version: V - 01 - Agency Request Budget Cross Reference Number: 19800-100-00-00-00000

Description	Total Policy Packages	Pkg: 306 New Judgeships and Support Staff	Pkg: 308 Restore Effective Programs (Treatment Courts)	Pkg: 309 Restore Effective Programs (Pro Se Facilitation)	Pkg: 310 Restore Timely Public Services Staff	Pkg: 312 Continue Effective Grant Programs (Treatment Courts)
		Priority: 00	Priority: 00	Priority: 00	Priority: 00	Priority: 00
4700 Expendable Prop 250 - 5000						
8000 General Fund	130,500	106,500	-	-	-	-
4715 IT Expendable Property						
8000 General Fund	110,000	24,000	16,000	18,000	40,000	-
SERVICES & SUPPLIES						
8000 General Fund	836,855	202,500	44,000	45,000	100,000	-
3400 Other Funds Ltd	171,380	-	-	-	-	171,380
6400 Federal Funds Ltd	85,000	-	-	-	-	85,000
TOTAL SERVICES & SUPPLIES	\$1,093,235	\$202,500	\$44,000	\$45,000	\$100,000	\$256,380
EXPENDITURES						
8000 General Fund	9,401,733	511,263	2,759,010	1,146,216	2,256,480	-
3400 Other Funds Ltd	2,975,000	-	-	-	-	2,975,000
6400 Federal Funds Ltd	340,000	-	-	-	-	340,000
TOTAL EXPENDITURES	\$12,716,733	\$511,263	\$2,759,010	\$1,146,216	\$2,256,480	\$3,315,000
ENDING BALANCE						
8000 General Fund	-	-	-	-	-	-
3400 Other Funds Ltd	-	-	-	-	-	-
6400 Federal Funds Ltd	-	-	-	-	-	-
TOTAL ENDING BALANCE	-	-	-	-	-	-
AUTHORIZED POSITIONS						
8150 Class/Unclass Positions	73	9	14	10	20	14
AUTHORIZED FTE						
08/12/14		Page 30 of 43	·	Deta	il Revenues & Expendit	
9:12 AM						BDV004B

Judicial Dept Agency Number 19800

BDV004B 2015-17 Biennium Trial Courts Version: V - 01 - Agency Request Budget Cross Reference Number: 19800-100-00-00-00000

Description	Total Policy Packages	Pkg: 306 New Judgeships and Support Staff Priority: 00	Pkg: 308 Restore Effective Programs (Treatment Courts) Priority: 00	Pkg: 309 Restore Effective Programs (Pro Se Facilitation) Priority: 00	Pkg: 310 Restore Timely Public Services Staff Priority: 00	Pkg: 312 Continue Effective Grant Programs (Treatment Courts) Priority: 00
8250 Class/Unclass FTE Positions	64.16	2.61	15.75	8.85	18.40	14.00

08/12/14 Page 31 of 43 Detail Revenues & Expenditures - Policy Packages 9:12 AM BDV004B

BDV004B 2015-17 Biennium Trial Courts			Agency Number  Version: V - 01 - Agency Request  Cross Reference Number: 19800-100-00-0		
Description	Pkg: 316 Judicial Resources Pro-Tem & Hearings Referees				
	Priority: 00				
REVENUE CATEGORIES					
GENERAL FUND APPROPRIATION					
0050 General Fund Appropriation					
8000 General Fund	2,728,764				
VAILABLE REVENUES					
8000 General Fund	2,728,764				
OTAL AVAILABLE REVENUES	\$2,728,764				
XPENDITURES					
PERSONAL SERVICES					
SALARIES & WAGES					
3110 Class/Unclass Sal. and Per Diem					
8000 General Fund	540,562				
OTHER PAYROLL EXPENSES					
3210 Empl. Rel. Bd. Assessments					
8000 General Fund	264				
3220 Public Employees Retire Cont					
8000 General Fund	85,355				
3230 Social Security Taxes					
8000 General Fund	41,353				
3250 Workers Comp. Assess. (WCD)					
8000 General Fund	414				
3270 Flexible Benefits					
8000 General Fund	215,760				

DV004B 115-17 Biennium ial Courts	Agency Number 1980  Version: V - 01 - Agency Request Budge Cross Reference Number: 19800-100-00-00-0000					
Description	Pkg: 316 Judicial Resources Pro-Tem & Hearings Referees					
	Priority: 00					
3280 Other OPE						
8000 General Fund	1,399,701					
OTHER PAYROLL EXPENSES						
8000 General Fund	1,742,847					
TOTAL OTHER PAYROLL EXPENSES	\$1,742,847					
PERSONAL SERVICES						
8000 General Fund	2,283,409					
TOTAL PERSONAL SERVICES	\$2,283,409					
SERVICES & SUPPLIES						
4100 Instate Travel						
8000 General Fund	391,355					
4150 Employee Training						
8000 General Fund	2,400					
4175 Office Expenses						
8000 General Fund	9,600					
4200 Telecommunications						
8000 General Fund	6,000					
4700 Expendable Prop 250 - 5000						
8000 General Fund	24,000					
4715 IT Expendable Property						
8000 General Fund	12,000					
SERVICES & SUPPLIES						
/12/14		Page 33 of 43		De	tail Revenues & Evnen	ditures - Policy Package

Judicial Dept		Agency Number 1				
BDV004B 2015-17 Biennium Trial Courts		Version: V - 01 - Agency Request Budget Cross Reference Number: 19800-100-00-00000				
Description	Pkg: 316 Judicial Resources Pro-Tem & Hearings Referees  Priority: 00					
8000 General Fund	445,355					
TOTAL SERVICES & SUPPLIES	\$445,355					
EXPENDITURES						
8000 General Fund	2,728,764					
TOTAL EXPENDITURES	\$2,728,764					
ENDING BALANCE						
8000 General Fund	-					
TOTAL ENDING BALANCE	-					
AUTHORIZED POSITIONS						
8150 Class/Unclass Positions	6					
AUTHORIZED FTE						
8250 Class/Unclass FTE Positions	4.55					

08/12/14 9:12 AM Page 34 of 43

Detail Revenues & Expenditures - Policy Packages BDV004B

Judicial Dept Agency Number 19800

BDV004B 2015-17 Biennium

Administration and Central Support

Version: V - 01 - Agency Request Budget Cross Reference Number: 19800-102-00-00-00000

Description	Total Policy Packages	Pkg: 304 OCCCIF Program	Pkg: 307 Support Effective Programs (Central Family Law)	Pkg: 311 eCourt Technical Ops, Training and Bis Processes	
		Priority: 00	Priority: 00	Priority: 00	
REVENUE CATEGORIES					
GENERAL FUND APPROPRIATION					
0050 General Fund Appropriation					
8000 General Fund	3,606,170	-	533,512	3,072,658	
BOND SALES					
0555 General Fund Obligation Bonds					
3400 Other Funds Ltd	34,900,000	34,900,000	-	-	
REVENUE CATEGORIES					
8000 General Fund	3,606,170	-	533,512	3,072,658	
3400 Other Funds Ltd	34,900,000	34,900,000	-	-	
TOTAL REVENUE CATEGORIES	\$38,506,170	\$34,900,000	\$533,512	\$3,072,658	
AVAILABLE REVENUES					
8000 General Fund	3,606,170	-	533,512	3,072,658	
3400 Other Funds Ltd	34,900,000	34,900,000	-	-	
TOTAL AVAILABLE REVENUES	\$38,506,170	\$34,900,000	\$533,512	\$3,072,658	
EXPENDITURES					
PERSONAL SERVICES					
SALARIES & WAGES					
3110 Class/Unclass Sal. and Per Diem					
8000 General Fund	1,789,020	-	296,592	1,492,428	
3400 Other Funds Ltd	872,040	-	-	872,040	
All Funds	2,661,060	-	296,592	2,364,468	
08/12/14 9:12 AM		Page 35 of 43		Detai	il Revenues & Expenditures - Policy Packages

Judicial Dept Agency Number 19800

BDV004B 2015-17 Biennium Administration and Central Support Version: V - 01 - Agency Request Budget Cross Reference Number: 19800-102-00-00-00000

Description	Total Policy Packages	Pkg: 304 OCCCIF Program	Pkg: 307 Support Effective Programs (Central Family Law)	Pkg: 311 eCourt Technical Ops, Training and Bis Processes	
		Priority: 00	Priority: 00	Priority: 00	
OTHER PAYROLL EXPENSES					
3210 Empl. Rel. Bd. Assessments					
8000 General Fund	836	-	132	704	
3400 Other Funds Ltd	308	-	-	308	
All Funds	1,144	-	132	1,012	
3220 Public Employees Retire Cont					
8000 General Fund	282,488	-	46,832	235,656	
3400 Other Funds Ltd	137,696	-	-	137,696	
All Funds	420,184	-	46,832	373,352	
3230 Social Security Taxes					
8000 General Fund	136,855	-	22,689	114,166	
3400 Other Funds Ltd	66,713	-	-	66,713	
All Funds	203,568	-	22,689	180,879	
3250 Workers Comp. Assess. (WCD)					
8000 General Fund	1,311	-	207	1,104	
3400 Other Funds Ltd	483	-	-	483	
All Funds	1,794	-	207	1,587	
3270 Flexible Benefits					
8000 General Fund	693,480	-	107,880	585,600	
3400 Other Funds Ltd	256,200	-	-	256,200	
All Funds	949,680	-	107,880	841,800	
OTHER PAYROLL EXPENSES					
8000 General Fund	1,114,970	-	177,740	937,230	

08/12/14 9:12 AM Page 36 of 43

Detail Revenues & Expenditures - Policy Packages BDV004B

Judicial Dept Agency Number 19800

BDV004B 2015-17 Biennium

Administration and Central Support

Version: V - 01 - Agency Request Budget Cross Reference Number: 19800-102-00-00-00000

Detail Revenues & Expenditures - Policy Packages

BDV004B

Description	Total Policy Packages	Pkg: 304 OCCCIF Program	Pkg: 307 Support Effective Programs (Central Family Law)	Pkg: 311 eCourt Technical Ops, Training and Bis Processes	
		Priority: 00	Priority: 00	Priority: 00	
3400 Other Funds Ltd	461,400	-	-	461,400	
TOTAL OTHER PAYROLL EXPENSES	\$1,576,370	-	\$177,740	\$1,398,630	
PERSONAL SERVICES					
8000 General Fund	2,903,990	-	474,332	2,429,658	
3400 Other Funds Ltd	1,333,440	-	-	1,333,440	
TOTAL PERSONAL SERVICES	\$4,237,430	-	\$474,332	\$3,763,098	
SERVICES & SUPPLIES					
4100 Instate Travel					
8000 General Fund	81,179	-	5,000	76,179	
4125 Out of State Travel					
8000 General Fund	10,000	-	10,000	-	
4150 Employee Training					
8000 General Fund	260,736	-	27,200	233,536	
3400 Other Funds Ltd	2,800	-	-	2,800	
All Funds	263,536	-	27,200	236,336	
4175 Office Expenses					
8000 General Fund	115,764	-	7,200	108,564	
3400 Other Funds Ltd	11,200	-	-	11,200	
All Funds	126,964	-	7,200	119,764	
4200 Telecommunications					
8000 General Fund	67,567	-	3,000	64,567	
3400 Other Funds Ltd	7,000	-	-	7,000	

08/12/14

9:12 AM

Page 37 of 43

Judicial Dept Agency Number 19800

BDV004B 2015-17 Biennium Administration and Central Support Version: V - 01 - Agency Request Budget Cross Reference Number: 19800-102-00-00-00000

Description	Total Policy Packages	Pkg: 304 OCCCIF Program	Pkg: 307 Support Effective Programs (Central Family Law)	Pkg: 311 eCourt Technical Ops, Training and Bis Processes	
		Priority: 00	Priority: 00	Priority: 00	
All Funds	74,567	-	3,000	71,567	
4400 Dues and Subscriptions					
8000 General Fund	3,569	-	780	2,789	
4425 Facilities Rental and Taxes					
8000 General Fund	35,177	-	-	35,177	
4650 Other Services and Supplies					
8000 General Fund	85,049	-	-	85,049	
4700 Expendable Prop 250 - 5000					
8000 General Fund	5,139	-	-	5,139	
4715 IT Expendable Property					
8000 General Fund	38,000	-	6,000	32,000	
3400 Other Funds Ltd	14,000	-	-	14,000	
All Funds	52,000	-	6,000	46,000	
SERVICES & SUPPLIES					
8000 General Fund	702,180	-	59,180	643,000	
3400 Other Funds Ltd	35,000	-	-	35,000	
TOTAL SERVICES & SUPPLIES	\$737,180	-	\$59,180	\$678,000	
SPECIAL PAYMENTS					
6020 Dist to Counties					
3400 Other Funds Ltd	34,900,000	34,900,000	-	-	
EXPENDITURES					
8000 General Fund	3,606,170	-	533,512	3,072,658	
3400 Other Funds Ltd	36,268,440	34,900,000		1,368,440	
08/12/14 9:12 AM		Page 38 of 43		Deta	il Revenues & Expenditures - Policy Packages BDV004B

Judicial Dept Agency Number 19800

BDV004B 2015-17 Biennium

Administration and Central Support

Version: V - 01 - Agency Request Budget Cross Reference Number: 19800-102-00-00-00000

Description	Total Policy Packages	Pkg: 304 OCCCIF Program	Pkg: 307 Support Effective Programs (Central Family Law)	Pkg: 311 eCourt Technical Ops, Training and Bis Processes	
		Priority: 00	Priority: 00	Priority: 00	
TOTAL EXPENDITURES	\$39,874,610	\$34,900,000	\$533,512	\$4,441,098	
ENDING BALANCE					
8000 General Fund	-	-	-	-	
3400 Other Funds Ltd	(1,368,440)	-	-	(1,368,440)	
TOTAL ENDING BALANCE	(\$1,368,440)	-	-	(\$1,368,440)	
AUTHORIZED POSITIONS					
8150 Class/Unclass Positions	26	-	3	23	
AUTHORIZED FTE					
8250 Class/Unclass FTE Positions	23.26	-	3.00	20.26	

08/12/14 9:12 AM Page 39 of 43

Detail Revenues & Expenditures - Policy Packages BDV004B

Judicial Dept Agency Number 19800

BDV004B 2015-17 Biennium Version: V - 01 - Agency Request Budget Cross Reference Number: 19800-400-00-00-00000

State Court Facilities Security Account

Description	Total Policy Packages	Pkg: 313 Restore Local Court Security Account Funding Levels	Pkg: 314 Address Local Court Facilities Infrastructure		
		Priority: 00	Priority: 00		
REVENUE CATEGORIES					
TRANSFERS IN					
1050 Transfer In Other					
3400 Other Funds Ltd	6,149,028	2,486,156	3,662,872		
AVAILABLE REVENUES					
3400 Other Funds Ltd	6,149,028	2,486,156	3,662,872		
TOTAL AVAILABLE REVENUES	\$6,149,028	\$2,486,156	\$3,662,872		
EXPENDITURES					
CAPITAL OUTLAY					
5800 Professional Services					
3400 Other Funds Ltd	3,662,872	-	3,662,872		
SPECIAL PAYMENTS					
6020 Dist to Counties					
3400 Other Funds Ltd	2,486,156	2,486,156	-		
EXPENDITURE\$					
3400 Other Funds Ltd	6,149,028	2,486,156	3,662,872		
TOTAL EXPENDITURES	\$6,149,028	\$2,486,156	\$3,662,872		
ENDING BALANCE					
3400 Other Funds Ltd	-	-	-		
TOTAL ENDING BALANCE	-	-	-		

08/12/14 9:12 AM Page 40 of 43

Detail Revenues & Expenditures - Policy Packages BDV004B

Judicial Dept			Agency Number 1980
BDV004B 2015-17 Biennium			Version: V - 01 - Agency Request Budge Cross Reference Number: 19800-500-00-00-0000
eCourt Program			
Description	Total Policy Packages	Pkg: 302 Oregon eCourt Program	
		Priority: 00	
REVENUE CATEGORIES			
BOND SALES			
0555 General Fund Obligation Bonds			
3400 Other Funds Ltd	11,400,000	11,400,000	
AVAILABLE REVENUES			
3400 Other Funds Ltd	11,400,000	11,400,000	
TOTAL AVAILABLE REVENUES	\$11,400,000	\$11,400,000	
EXPENDITURES			
PERSONAL SERVICES			
SALARIES & WAGES			
3110 Class/Unclass Sal. and Per Diem			
3400 Other Funds Ltd	2,659,688	2,659,688	
OTHER PAYROLL EXPENSES			
3210 Empl. Rel. Bd. Assessments			
3400 Other Funds Ltd	1,672	1,672	
3220 Public Employees Retire Cont			
3400 Other Funds Ltd	419,966	419,966	
3230 Social Security Taxes			
3400 Other Funds Ltd	203,457	203,457	
3250 Workers Comp. Assess. (WCD)			
3400 Other Funds Ltd	2,622	2,622	
3270 Flexible Benefits			
3400 Other Funds Ltd	1,385,040	1,385,040	
08/12/14 9:12 AM		Page 41 of 43	Detail Revenues & Expenditures - Policy Package BDV0048

ludicial Dept		Agency Number 1980	
BDV004B 015-17 Biennium Court Program			Version: V - 01 - Agency Request Budge Cross Reference Number: 19800-500-00-00-0000
Description	Total Policy Packages	Pkg: 302 Oregon eCourt Program	
		Priority: 00	
3280 Other OPE			
3400 Other Funds Ltd	320,340	320,340	
OTHER PAYROLL EXPENSES			
3400 Other Funds Ltd	2,333,097	2,333,097	
TOTAL OTHER PAYROLL EXPENSES	\$2,333,097	\$2,333,097	
PERSONAL SERVICES			
3400 Other Funds Ltd	4,992,785	4,992,785	
TOTAL PERSONAL SERVICES	\$4,992,785	\$4,992,785	
SERVICES & SUPPLIES			
4100 Instate Travel			
3400 Other Funds Ltd	505,632	505,632	
4175 Office Expenses			
3400 Other Funds Ltd	15,000	15,000	
4200 Telecommunications			
3400 Other Funds Ltd	15,000	15,000	
4315 IT Professional Services			
3400 Other Funds Ltd	8,664,738	8,664,738	
4425 Facilities Rental and Taxes			
3400 Other Funds Ltd	300,230	300,230	
4715 IT Expendable Property			
3400 Other Funds Ltd	1,461,111	1,461,111	
SERVICES & SUPPLIES			
8/12/14		Page 42 of 43	Detail Revenues & Expenditures - Policy Package
:12 AM		-	BDV004

Judicial Dept			Agency Number 19800
BDV004B 2015-17 Biennium eCourt Program			Version: V - 01 - Agency Request Budget Cross Reference Number: 19800-500-00-00-00000
Description	Total Policy Packages	Pkg: 302 Oregon eCourt Program	
3400 Other Funds Ltd	10.064.744	Priority: 00	
	10,961,711	10,961,711	
TOTAL SERVICES & SUPPLIES	\$10,961,711	\$10,961,711	
CAPITAL OUTLAY			
5550 Data Processing Software			
3400 Other Funds Ltd	1,321,719	1,321,719	
EXPENDITURES			
3400 Other Funds Ltd	17,276,215	17,276,215	
TOTAL EXPENDITURES	\$17,276,215	\$17,276,215	
ENDING BALANCE			
3400 Other Funds Ltd	(5,876,215)	(5,876,215)	
TOTAL ENDING BALANCE	(\$5,876,215)	(\$5,876,215)	

08/12/14 9:12 AM

**AUTHORIZED POSITIONS** 

AUTHORIZED FTE

8150 Class/Unclass Positions

8250 Class/Unclass FTE Positions

Page 43 of 43

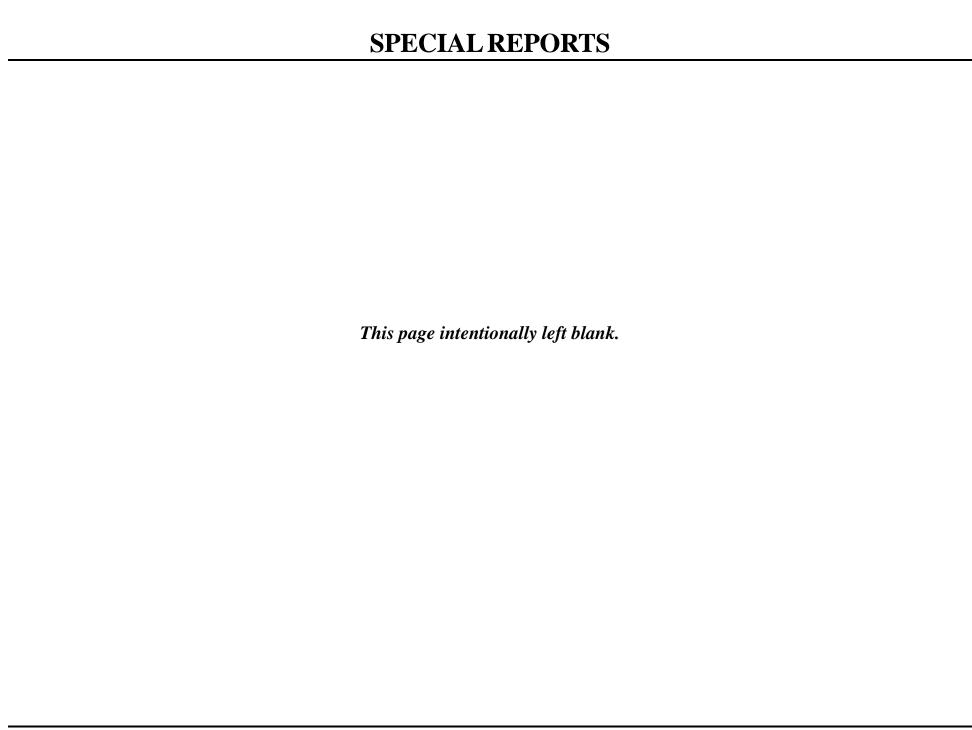
38

22.24

38

22.24

Detail Revenues & Expenditures - Policy Packages BDV004B



# Summary Level PICS Reports PPDPLBUDCL - Summary List by Package by Summary XREF (Agency 197)

08/13/14 REPORT NO.: PPDPLBUDCL		DEPT	. OF ADMIN.	SVCS PPD	B PICS SYSTEM				PAGE
REPORT: SUMMARY LIST BY PKG BY SUMMARY XREF							DIGG GVO	2015-17	PROD FIL
AGENCY:19700 JUDICIAL DEPT-JUDGES IN PERS SUMMARY XREF:010-00-00 000 Judicial Compensati							PICS SIST	'EM: BUDGET PR	EPARATION
SUMMARI AREF.010-00-00 000 Budicial Compensaci									
	POS			AVERAGE	GF	OF	FF	LF	AF
PKG CLASS COMP DESCRIPTION	CNT	FTE	MOS	RATE	SAL	SAL	SAL	SAL	SAL
000 JE Y9724 AB JUDGE CIRCUIT COURT	173	173.00	4152.00	10,372.33	43,065,928				43,065,928
000 JE Y9725 AB JUDGE TAX COURT	1	1.00	24.00	10,680.33	256,328				256,328
000 JE Y9726 AB JUDGE COURT OF APPEALS	12	12.00	288.00	11,068.33	3,187,680				3,187,680
000 JE Y9727 AB JUDGE SUPREME COURT	6	6.00	144.00	11,307.33	1,628,256				1,628,256
000 JE Y9728 AB CHIEF COURT OF APPEALS	1	1.00	24.00	11,307.33	271,376				271,376
000 JE Y9729 AB CHIEF SUPREME COURT	1	1.00	24.00	11,546.33	277,112				277,112
000	194	194.00	4656.00	10,456.75	48,686,680				48,686,680

00/12/14 PEROPE NO . I	anna nuna		DEDE	OF ADMIN	euce ppp	DIGG CVCTTM				PAGE
08/13/14 REPORT NO.: F REPORT: SUMMARY LIST E			DEPI	. OF ADMIN.	SVCS PPD	S PICS SISIEM			2015-17	PROD FILE
AGENCY:19700 JUDICIAL	DEPT-JUDGES IN PERS							PICS SYST	EM: BUDGET PR	
SUMMARY XREF:010-00-00	306 Judicial Compensat	10								
		POS			AVERAGE	GF	OF	FF	LF	AF
PKG CLASS COMP	DESCRIPTION	CNT	FTE	MOS	RATE	SAL	SAL	SAL	SAL	SAL
306 JE Y9724 AB JUDGE	CIRCUIT COURT	3	.75	18.00	10,372.33	186,702				186,702
306		3	.75	18.00	10,372.33	186,702				186,702
		197	194.75	4674.00	10,455.47	48,873,382				48,873,382
		197	194.75	4674.00	10,455.47	48,873,382				48,873,382

[This page intentionally left blank.]

#### PPDPLBUDCL - Summary List by Package by Summary XREF (Agency 198)

08/13/14 REPORT NO.: PPDPLBUDCL		DEPT	. OF ADMIN.	SVCS PPDB	PICS SYSTEM				PAGE
REPORT: SUMMARY LIST BY PKG BY SUMMARY KREF AGENCY:19800 JUDICIAL DEPARTMENT SUMMARY KREF:100-00-00 000 Trial Courts							PICS SYSTEM:	2015-17 BUDGET PREPARATION	PROD FILE
	CNT	FTE	MOS	AVERAGE RATE	GF SAL	OF SAL	FF SAL	LF AF	
000 JE Y1970 AB JUDGE PRO-TEM	82	.00	.00	10,372.33					
			.00	10,372.33					
000 JM J9562 AA OJD IT SUPERVISOR	3	3.00	72.00	7,335.33	528,144			52	8,144
000 JM J9564 AA OJD ITS 2	26	26.00	624.00	5,457.11	3,374,760			3,37	4,760
000 JM J9565 AA OJD ITS 3	10	10.00	240.00	5,753.50	1,380,840			1,38	0,840
000 JM J9566 AA OJD ITS 4	3	3.00	72.00	7,951.00	572,472			57	2,472
000 JM J9567 AA OJD SUPERVISOR 1	2	2.00	48.00	4,234.00	203,232			20	3,232
000 JM J9568 AA OJD SUPERVISOR 2	31	31.00	744.00	5,514.25	4,102,608			4,10	2,608
000 JM J9569 AA OJD SUPERVISOR 3	33	33.00	792.00	5,990.69	4,744,632			4,74	4,632
000 JM J9571 AA OJD MANAGER 1	3	3.00	72.00	6,428.33	462,840			46	2,840
000 JM J9572 AA OJD MANAGER 2	9	9.00	216.00	7,453.11	1,609,872			1,60	9,872
000 JM J9632 AA MANAGEMENT ASSISTANT 2	5	5.00	120.00	4,588.80	550,656			55	0,656
000 JM J9638 AA TRIAL COURT ADMINISTRATOR 1	1	1.00	24.00	7,065.00	169,560			16	9,560
000 JM J9639 AA TRIAL COURT ADMINISTRATOR 2	9	9.00	216.00	7,901.44	1,706,712			1,70	6,712
000 JM J9640 AA TRIAL COURT ADMINISTRATOR 3	9	9.00	216.00	9,177.20	1,986,072			1,98	6,072
000 JM J9641 AA TRIAL COURT ADMINISTRATOR 4	6	6.00	144.00	11,092.33	1,597,296			1,59	7,296
000 JM J9642 AA TRIAL COURT ADMINISTRATOR 5	1	1.00	24.00	12,683.00	304,392			30	4,392
000 JM J9643 AA OJD ANALYST 1	1	1.00	24.00	3,935.00	94,440			9	4,440
000 JM J9644 AA OJD ANALYST 2	7	7.00	168.00	5,069.85	851,736			85	1,736
000 JM J9645 AA OJD ANALYST 3	3	3.00	72.00	6,101.00	439,272			43	9,272
000 JM J9646 AA OJD ANALYST 4	4	4.00	96.00	6,034.50	398,438	180,874		57	9,312
000 JM J9674 AA MANAGEMENT ASSISTANT 1	1	1.00	24.00	3,081.00	73,944			7	3,944
000 JM J9718 AA HEARINGS REFEREE	16	16.00	384.00	8,663.93	3,326,952			3,32	6,952
000 JM J9740 AA JUDICIAL SERVICES SPECIALIST 3	18	18.00	432.00	3,838.72	1,658,328			1,65	8,328
000 JM J9741 AA JUDICIAL SERVICES SPECIALIST 4	5	5.00	120.00	4,471.60	536,592			53	6,592
000 JM J9744 AA OJD PROGRAM COORDINATOR 3	1	1.00	24.00	4,781.00	114,744			11	4,744

08/13/14 REPORT NO.: PPDPLBUDCL		DEP	T. OF ADMIN.	SVCS PPDS	DICS SYSTEM				PAGE
REPORT: SUMMARY LIST BY PKG BY SUMMARY KREF AGENCY:19800 JUDICIAL DEPARTMENT SUMMARY KREF:100-00-00 000 Trial Courts							PICS SYSTEM:	2015-17 BUDGET PREPARA	PROD :
PKG CLASS COMP DESCRIPTION	CNT	FTE	MOS	AVERAGE RATE	GF SAL	OF SAL	FF	LF SAL	AF SAL
000 JM J9745 AA OJD PROGRAM COORDINATOR 4	,	1.00	24.00	6.407.00	153,768				153.768
out on by 45 Mt out Product Condition of	-	1.00	24.00	6,407.00	153,766				155,766
000 JMP J9645 AA OJD ANALYST 3	1	.50	12.00	7,417.00	89,004				89,004
000 JMP J9646 AA OJD ANALYST 4	1	.59	14.27	5,534.00		78,970			78,970
000 JMP J9718 AA HEARINGS REFEREE	7	3.81	91.39	8,113.00	736,921				736,921
000 JUA J9617 AA TECHNICAL SUPPORT SPEC 3	1	.80	19.20	3,935.00	75,552				75,552
000 JUA J9622 AA OJD RELEASE ASST OFFICER	10	10.00	240.00	4,362.30	821,304	225,648			1,046,952
000 JUA J9632 AA MANAGEMENT ASSISTANT 2	5	5.00	120.00	4,559.80	547,176				547,176
000 JUA J9643 AA OJD ANALYST 1	3	2.85	68.40	4,891.00	333,176				333,176
000 JUA J9644 AA OJD ANALYST 2	3	3.00	72.00	5,300.33	381,624				381,624
000 JUA J9649 AA OJD COLLECTIONS AGENT	3	3.00	72.00	3,579.33	246,971	10,741			257,712
000 JUA J9674 AA MANAGEMENT ASSISTANT 1	3	3.00	72.00	4,203.00	302,616				302,616
000 JUA J9700 AA JUDICIAL CLERK	40	39.78	954.66	3,345.82	3,195,539				3,195,539
000 JUA J9721 AA LAW CLERK	1	1.00	24.00	4,554.00	109,296				109,296
000 JUA J9738 AA JUDICIAL SERVICES SPECIALIST 1	17	16.97	407.20	3,043.00	1,239,307				1,239,307
000 JUA J9739 AA JUDICIAL SERVICES SPECIALIST 2	314	312.45	7498.81	3,390.52	24,309,629	1,115,062		:	25,424,691
000 JUA J9740 AA JUDICIAL SERVICES SPECIALIST 3	514	512.65	12303.54	3,805.30	46,250,561	577,253			46,827,814
000 JUA J9741 AA JUDICIAL SERVICES SPECIALIST 4	40	39.80	955.20	4,400.62	4,190,174	15,538			4,205,712
000 JUA J9742 AA OJD PROGRAM COORDINATOR 1	19	19.00	456.00	4,204.68	1,917,336				1,917,336
000 JUA J9743 AA OJD PROGRAM COORDINATOR 2	12	12.00	288.00	4,606.33	1,326,624				1,326,624
000 JUA J9744 AA OJD PROGRAM COORDINATOR 3	15	14.80	355.20	5,636.60	1,998,422				1,998,422
000 JUA J9745 AA OJD PROGRAM COORDINATOR 4	2	2.00	48.00	5,277.00	253,296				253,296
000 JUN J9622 AA OJD RELEASE ASST OFFICER	2	1.50	36.00	3,766.50	131,220				131,220
000 JUN J9643 AA OJD ANALYST 1	1	1.00	24.00	3,569.00	85,656				85,656
000 JUN J9676 AA STENO COURT REPORTER	1	.50	12.00	4,554.00	54,648				54,648
000 JUN J9718 AA HEARINGS REFEREE	1	.50	12.00	9,468.00	113,616				113,616

08/13/14 REPORT NO.: P	PDPLBUDCL		DEP	r. OF ADMIN.	SVCS PPD	B DICS SYSTEM					PAGE
REPORT: SUMMARY LIST B									2015-17		PROD
AGENCY: 19800 JUDICIAL								PICS SYS	TEM: BUDGET PE	REPARATION	
SUMMARY XREF:100-00-00	000 Trial Courts										
		POS			AVERAGE	GF	OF	FF	LF	AF	
PKG CLASS COMP	DESCRIPTION	CNT	FTE	MOS	RATE	SAL	SAL	SAL	SAL	SAL	
000 JUN J9738 AA JUDIC	IAL SERVICES SPECIALIST 1	2	1.50	36.00	2,872.00	105,900				105	,900
000 JUN J9739 AA JUDIC	TAL SERVICES SPECIALIST 2	18	10.53	252.49	3,285.72	820,279	7,394			827	,673
000 JUN J9740 AA JUDIC	TAL SERVICES SPECIALIST 3	13	8.29	198.76	3,642.76	663,639	52,520			716	,159
000 JUN J9741 AA JUDIC	IAL SERVICES SPECIALIST 4	5	3.04	72.80	4,154.80	299,654				299	,654
000 JUN J9744 AA OJD P	ROGRAM COORDINATOR 3	1	.50	12.00	4,554.00	54,648				54	,648
000 JUN J9745 AA OJD P	ROGRAM COORDINATOR 4	2	.54	13.05	6,585.00	91,190				91	,190
000		1347	1238.90	29732.97	4,558.87	121,687,280	2,264,000			123,951	,280

08/13/14 REPORT NO.: PP			DEPT.	OF ADMIN.	SVCS PPDB	PICS SYSTEM				PACE
REPORT: SUMMARY LIST BY									2015-17	PROD B
AGENCY:19800 JUDICIAL D								PICS SYSTE	M: BUDGET PRE	EPARATION
SUMMARY XREF: 100-00-00	306 Trial Courts									
		POS			AVERAGE	GF	OF	PP	LF	AF
PKG CLASS COMP	DESCRIPTION	CNT	FTE	MOS	RATE	SAL	SAL	SAL	EAL	SAL
306 JUA J9740 AA JUDICI	AL SERVICES SPECIALIST	3 9	2.61	63.00	2,796.00	176,148				176,148
					-,					,
306		9	2.61	63.00	2,796.00	176,148				176,148

08/13/14 REPORT NO.:	DDDDI BIDGI		DEDE	OR BUMUN	SVCS PPDB	DIGS SYSTEM				PAGE
	BY DKG BY SUMMARY KREF		DEVI	OF ADMIN.	SVCS PPDS	PICS SISIAM		PICS SYSTEM:	2015-17	PROD
SUMMARY XREF:100-00-0								PICS SISIRM:	BODGET PRO	IPARATION
		POS			AVERAGE	GF	OF	FF	LF	AF
PKG CLASS COMP	DESCRIPTION	CNT	FTE	MOS	RATE	SAL	SAL	SAL	SAL	SAL
308 JUA J9739 AA JUDI	CIAL SERVICES SPECIALIST 2	2 1	1.00	24.00	2,538.00	60,912				60,912
308 JUA J9740 AA JUDI	CIAL SERVICES SPECIALIST :	3 1	1.00	24.00	3,402.00	81,648				81,648
308 JUA J9742 AA OJD	PROGRAM COORDINATOR 1	1	1.00	24.00	3,081.00	73,944				73,944
308 JUA J9743 AA OJD	PROGRAM COORDINATOR 2	1	1.00	24.00	3,569.00	85,656				85,656
308 JUA J9744 AA OJD	PROGRAM COORDINATOR 3	7	6.80	163.20	4,831.00	791,779				791,779
308 JUA J9745 AA OJD	PROGRAM COORDINATOR 4	3	3.00	72.00	6,247.66	449,832				449,832
308 JUN J9739 AA JUDI	CIAL SERVICES SPECIALIST :	2	.49	11.82	3,234.00	38,226				38,226
308 JUN J9744 AA OJD	PROGRAM COORDINATOR 3		.50	12.00	4,554.00	54,648				54,648
308 JUN J9745 AA OJD	PROGRAM COORDINATOR 4		.96	22.95	6,105.00	140,110				140,110
308		14	15.75	377.97	4,646.80	1,776,755				1,776,755

08/13/14 REPORT NO.: PP			DEPT.	OF ADMIN.	SVCS PPDB	PICS SYSTEM			2015 17	PAGE
REPORT: SUMMARY LIST BY AGENCY:19800 JUDICIAL D								DICS SYSTE	2015-17 M: BUDGET PRE	PROD PARATION
SUMMARY XREF:100-00-00								7100 01010	at. Dobdail File	Tractition .
		POS			AVERAGE	GF	OF	FF	LF	AF
PKG CLASS COMP	DESCRIPTION	CNT	FTE	MOS	RATE	SAL	SAL	SAL	SAL	SAL
309 JUA J9739 AA JUDICI	AL SERVICES SPECIALIST 2	1	.92	22.00	2,538.00	55,836				55,836
309 JUA J9740 AA JUDICI	AL SERVICES SPECIALIST 3	1	.68	16.26	3,114.33	22,543				22,543
309 JUA J9742 AA OJD PR	OGRAM COORDINATOR 1	8	7.25	173.60	3,187.75	555,358				555,358
309		10	8.85	211.86	3,115.25	633,737				633,737

08/13/14 REPORT NO.: PP REPORT: SUMMARY LIST BY			DEPT.	OF ADMIN.	SVCS PPDB	PICS SYSTEM			2015-17	PAGE PROD
AGENCY: 19800 JUDICIAL D								PICS SYST	EM: BUDGET PRE	
SUMMARY XREF:100-00-00	309 Trial Courts									
		POS			AVERAGE	GF	OF	FF	LF	AF
PKG CLASS COMP	DESCRIPTION	CNT	FTE	MOS	RATE	SAL	EAL	SAL	SAL	SAL
309 JUA J9739 AA JUDICI	AL SERVICES SPECIALIST 2	1	.92	22.00	2,538.00	55,836				55,836
309 JUA J9740 AA JUDICI	AL SERVICES SPECIALIST 3	1	.68	16.26	3,114.33	22,543				22,543
		_								
309 JUA J9742 AA OJD PR	OGRAM COORDINATOR 1	8	7.25	173.60	3,187.75	555,358				555,358
309		10	8.85	211.86	3,115.25	633,737				633,737

08/13/14 REPORT NO.: PPD	PLBUDCL		DEPT.	OF ADMIN.	SVCS PPDB	DICS SYSTEM					PAGE
REPORT: SUMMARY LIST BY AGENCY:19800 JUDICIAL DE	PKG BY SUMMARY XREF PARTMENT							PICS SYSTEM:	2015-17 BUDGET PREPAR	RATION	PROD
SUMMARY XREF:100-00-00 3	10 Trial Courts										
		POS			AVERAGE	GF	OF	PF	LF	AF	
PKG CLASS COMP	DESCRIPTION	CNT	FTE	MOS	RATE	SAL	SAL	SAL	SAL	SAL	
310 JUA J9740 AA JUDICIA	L SERVICES SPECIALIST	3 20	18.40	440.00	2,796.00	1,230,240				1,230,	,240
310		20	18.40	440.00	2,796.00	1,230,240				1,230	,240

08/13/14 REPORT NO.: I REPORT: SUMMARY LIST E			DEPT	OF ADMIN.	SVCS PPDB	PICS SYSTE	М		2015 17		PAGE PROD
AGENCY: 19800 JUDICIAL								DICS SYSTEM	2015-17 I: BUDGET PR	RPARATION	PROD .
SUMMARY XREF: 100-00-00											
		POS			AVERAGE	GF	OF	FF	LF	AF	
PKG CLASS COMP	DESCRIPTION	CNT	FTE	MOS	RATE	SAL	SAL	SAL	SAL	SAL	
		_									
312 JUA J9744 AA OJD I	ROGRAM COORDINATOR 3	5	5.00	120.00	4,879.00		585,480			585	,480
312 JUA J9745 AA OJD I	POCRAM COORDINATOR 4	9	9.00	216.00	5,271.00		1,138,536			1,138	536
212 000 07142 100 000 1			2.00	220.00	3,212.00		1,130,330			1,130	, 220
312		14	14.00	336.00	5,131.00		1,724,016			1,724	,016

08/13/14 REPORT NO.: PPDPLBUDCL		DEPT	. OF ADMIN.	SVCS PPD	B PICS SYSTEM				PAGE
REPORT: SUMMARY LIST BY PKG BY SUMMARY KREF AGENCY: 19800 JUDICIAL DEPARTMENT							DIGG GVG	2015-17 TEM: BUDGET PR	PROD
SUMMARY XREF:100-00-00 316 Trial Courts							FILD DID	TEM: BODGET FRO	DANGELLON
Purpose and the second of the									
	POS			AVERAGE	GF	OF	FF	LF	AF
PKG CLASS COMP DESCRIPTION	CNT	FTE	MOS	RATE	SAL	SAL	SAL	SAL	SAL
316 JM J9718 AA HEARINGS REFEREE	4	2.94	70.40	6,105.00	429,792				429,792
316 JUA J9700 AA JUDICIAL CLERK	1	.92	22.00	2,938.00	64,636				64,636
316 JUA J9740 AA JUDICIAL SERVICES SPECIALIST :	3 1	.69	16.50	2,796.00	46,134				46,134
316	6	4.55	108.90	5,025.66	540,562				540,562
	1420	1303.06	31270.70	4,519.80	126,044,722	3,988,016			130,032,738
						•			

08/13/14 REPORT NO.: PPDPLBUDCL		DEPT	. OF ADMIN.	SVCS PPDB	PICS SYSTEM			2015 17	PAGE
REPORT: SUMMARY LIST BY DKG BY SUMMARY KREF AGENCY:19800 JUDICIAL DEPARTMENT							PICS SYSTEM:	2015-17 BUDGET PREPARATI	PROD ON
SUMMARY XREF:101-00-00 000 Appellate/Tax Courts									
	POS			AVERAGE	GF	OF	FF		AF
PKG CLASS COMP DESCRIPTION	CNT	FTE	MOS	RATE	SAL	SAL	SAL	SAL S	AL
000 JM J9559 AA OJD LIBRARIAN	1	1.00	24.00	5,534.00		132,816			132,816
000 JM J9560 AA OJD ELECTRONIC SERV LIBRARIAN	1	1.00	24.00	5,020.00		120,480			120,480
000 JM J9564 AA OJD ITS 2	1	1.00	24.00	4,554.00	109,296				109,296
000 JM J9568 AA OJD SUPERVISOR 2	1	1.00	24.00	5,813.00	139,512				139,512
000 JM J9570 AA OJD APPELLATE COMMISSIONER	1	1.00	24.00	11,507.00	276,168				276,168
000 JM J9571 AA OJD MANAGER 1	1	1.00	24.00	8,588.00	206,112				206,112
000 JM J9611 AA COURT OPERATIONS SUPERVISOR 1	1	1.00	24.00	3,402.00	81,648				81,648
000 JM J9636 AA PARALEGAL	1	1.00	24.00	4,337.00	104,088				104,088
000 JM J9646 AA OJD ANALYST 4	1	1.00	24.00	8,588.00	206,112				206,112
000 JM J9703 AA DIRECTOR, OJD ACSD	1	1.00	24.00	10,438.00	250,512				250,512
000 JM J9722 AA APPELLATE STAFF ATTORNEY	13	12.90	309.60	9,378.69	2,902,296			2,	902,296
000 JM J9731 AA OJD LAW LIBRARIAN	1	1.00	24.00	8,588.00		206,112			206,112
000 JM J9736 AA PRESIDING TAX MAGISTRATE	1	1.00	24.00	10,438.00	250,512				250,512
000 JM J9737 AA TAX MAGISTRATE	2	1.80	43.20	8,266.50	351,346				351,346
000 JMP J9560 AA OJD ELECTRONIC SERV LIBRARIAN	1	1.00	24.00	4,781.00		114,744			114,744
000 JMP J9722 AA APPELLATE STAFF ATTORNEY	1	.50	12.00	9,940.00	119,280				119,280
000 JMP J9723 AA OJD APP SETTLEMENT PROG MGR	1	.60	14.40	10,438.00	150,307				150,307
000 JUA J9636 AA PARALEGAL	10	10.00	240.00	4,324.80	1,037,952			1,	037,952
000 JUA J9644 AA OJD ANALYET 2	2	2.00	48.00	5,402.50	259,320				259,320
000 JUA J9651 AA CUSTODIAN	1	1.00	24.00	3,081.00	73,944				73,944
000 JUA J9674 AA MANAGEMENT ASSISTANT 1	1	1.00	24.00	4,337.00	104,088				104,088
000 JUA J9700 AA JUDICIAL CLERK	1	1.00	24.00	3,402.00		81,648			81,648
000 JUA J9721 AA LAW CLERK	32	32.00	768.00	4,770.25	3,663,552			3,	663,552
000 JUA J9738 AA JUDICIAL SERVICES SPECIALIST 1	2	2.00	48.00	3,660.00	175,680				175,680
000 JUA J9739 AA JUDICIAL SERVICES SPECIALIST 2	4	4.00	96.00	3,843.50	368,976				368,976

08/13/14 REPORT NO.: PPDDLBUDCL DEPT. OF ADMIN. SVCS PPDB PICS SYSTEM	PAGE
REPORT: SUMMARY LIST BY PKG BY SUMMARY KREF  2015-17 AGENCY:19800 JUDICIAL DEPARTMENT  PICS SYSTEM: BUDGET PREPARATION	PROD I
SUMMARY XREF:101-00-00 000 Appellate/Tax Courts	204
and the state of t	
POS AVERAGE GF OF FF LF I	AF
PKG CLASS COMP DESCRIPTION CNT FTE MOS RATE SAL SAL SAL SAL SAL SA	AL.
000 JUA J9740 AA JUDICIAL SERVICES SPECIALIST 3 13 13.00 312.00 3,952.38 1,233,144	233,144
000 JUA J9741 AA JUDICIAL SERVICES SPECIALIST 4 3 3.00 72.00 4,633.00 333,576	333,576
000 JUN J9721 AA LAW CLERK 2 2.00 48.00 5,372.00 257,856	257,856
000 JUN J9722 AA APPELLATE STAFF ATTORNEY 1 1.00 24.00 6.727.00 161.448	
000 JUN J9722 AA APPELLATE STAFF ATTORNEY 1 1.00 24.00 6,727.00 161,448	161,448
000 JUN J9740 AA JUDICIAL SERVICES SPECIALIST 3 1 1.00 24.00 4,337.00 104,088	104,088
000 103 101.80 2443.20 5,608.98 12,816,725 759,888 13.5	576,613
103 101.80 2443.20 5,608.98 12,816,725 759,888 13,5	576,613

08/13/14 REPORT NO.: PPDPLBUDCL REPORT: SUMMARY LIST BY PKG BY SUMMARY XREF		DEPT	. OF ADMIN.	SVCS PPDB	PICS SYSTEM			2015-17	PAGE
AGENCY:19800 JUDICIAL DEPARTMENT SUMMARY XREF:102-00-00 000 Administration and C							PICS SYST	EM: BUDGET PREPA	
	CNT	FTE	MOS	AVERAGE RATE	GF SAL	OF SAL	SAL	LF EAL	AF EAL
000 JM J9557 AA OJD HUMAN RESOURCE MANAGER	4	4.00	96.00	8,502.75	816,264				816,264
000 JM J9558 AA OJD BENEFITS MANAGER	1	1.00	24.00	6,727.00	161,448				161,448
000 JM J9561 AA OJD ETSD DEPUTY DIRECTOR	1	1.00	24.00	10,959.00	263,016				263,016
000 JM J9564 AA OJD ITS 2	2	2.00	48.00	5,480.50	109,296	153,768			263,064
000 JM J9565 AA OJD ITS 3	22	22.00	528.00	6,258.59	2,315,193	989,343			3,304,536
000 JM J9566 AA OJD ITS 4	19	19.00	456.00	8,317.78	3,042,726	750,186			3,792,912
000 JM J9568 AA OJD SUPERVISOR 2	2	2.00	48.00	5,372.00	257,856				257,856
000 JM J9571 AA OJD MANAGER 1	3	3.00	72.00	8,452.66	608,592				608,592
000 JM J9572 AA OJD MANAGER 2	5	5.00	120.00	7,700.00	924,000				924,000
000 JM J9573 AA OJD MANAGER 3	1	1.00	24.00	9,940.00	238,560				238,560
000 JM J9632 AA MANAGEMENT ASSISTANT 2	1	1.00	24.00	3,751.00	90,024				90,024
000 JM J9643 AA OJD ANALYST 1	1	1.00	24.00	3,935.00	94,440				94,440
000 JM J9644 AA OJD ANALYST 2	3	3.00	72.00	5,636.66	405,840				405,840
000 JM J9645 AA OJD ANALYST 3	8	8.00	192.00	6,284.12	1,080,048	126,504			1,206,552
000 JM J9646 AA OJD ANALYST 4	8	8.00	192.00	8,023.50	1,540,512				1,540,512
000 JM J9648 AA OJD CRB COORDINATOR 2	13	12.62	302.91	6,318.38	1,399,634	528,806			1,928,440
000 JM J9666 AA PAYROLL/BENEFITS TECHNICIAN II	1	1.00	24.00	4,781.00	114,744				114,744
000 JM J9667 AA PAYROLL/BENEFITS TECHNICIAN I	1	1.00	24.00	3,402.00	81,648				81,648
000 JM J9674 AA MANAGEMENT ASSISTANT 1	3	3.00	72.00	3,969.33	253,358	32,434			285,792
000 JM J9686 AA DIRECTOR, OJD ETSD	1	1.00	24.00	12,683.00	304,392				304,392
000 JM J9696 AA STATE COURT ADMINISTRATOR	1	1.00	24.00	13,982.00	335,568				335,568
000 JM J9698 AA INFORMATION TECHNOLOGY MANAGER	2	2.00	48.00	9,028.00	392,442	40,902			433,344
000 JM J9702 AA DIRECTOR, OJD HRSD	1	1.00	24.00	11,507.00	276,168				276,168
000 JM J9712 AA ADMIN ANALYST 3	1	1.00	24.00	5,271.00	126,504				126,504
000 JM J9716 AA DIRECTOR, OJD BFSD	1	1.00	24.00	9,940.00	238,560				238,560

08/13/14 REPORT NO.: PPDPLBUDCL		DEPT	. OF ADMIN.	SVCS PPDS	B PICS SYSTEM				PAGE
REPORT: SUMMARY LIST BY PKG BY SUMMARY KREF AGENCY:19800 JUDICIAL DEPARTMENT							PICS SYSTEM:	2015-17 BUDGET PREPARATION	PROD N
SUMMARY XREF:102-00-00 000 Administration and C									
	POS			AVERAGE	GF	OF	FF	LF A	
PKG CLASS COMP DESCRIPTION	CNT	FTE	MOS	RATE	SAL	SAL	SAL	SAL SA	L
000 JM J9717 AA DIRECTOR, OJD OBTO	1	1.00	24.00	11,507.00	276,168			2	76,168
000 JM J9719 AA ASSISTANT LEGAL COUNSEL	6	5.80	139.20	8,341.83	1,153,512			1,1	53,512
000 JM J9720 AA DIRECTOR, OJD LEGAL COUNSEL DI	2	2.00	48.00	10,972.50	526,680			5	26,680
000 JM J9722 AA APPELLATE STAFF ATTORNEY	1	1.00	24.00	9,940.00	238,560			2	38,560
000 JM J9740 AA JUDICIAL SERVICES SPECIALIST 3	2	2.00	48.00	4,234.00	203,232			2	03,232
000 JMP J9645 AA OJD ANALYST 3	1	1.00	24.00	5,534.00	132,816			1	32,816
000 JMP J9674 AA MANAGEMENT ASSISTANT 1	1	.50	12.00	3,081.00	36,972			:	36,972
000 JUA J9551 AA OJD PROCUREMENT OFFICER 1	2	2.00	48.00	5,813.00	279,024			2	79,024
000 JUA J9552 AA OJD PROCUREMENT OFFICER 2	1	1.00	24.00	4,337.00	104,088			1	04,088
000 JUA J9632 AA MANAGEMENT ASSISTANT 2	2	2.00	48.00	4,294.50	120,480		85,656	2	06,136
000 JUA J9643 AA OJD ANALYST 1	2	2.00	48.00	4,678.50	224,568			2	24,568
000 JUA J9645 AA OJD ANALYST 3	5	5.00	120.00	6,092.00	537,300	73,260	120,480	7	31,040
000 JUA J9648 AA OJD CRB COORDINATOR 2	2	2.00	48.00	5,329.50		255,816		2	55,816
000 JUA J9656 AA BUDGET & FINANCE SPECIALIST 1	1	1.00	24.00	3,935.00	94,440				94,440
000 JUA J9663 AA OJD ACCOUNTANT 1	11	10.77	258.54	4,207.54	1,091,305			1,0	91,305
000 JUA J9739 AA JUDICIAL SERVICES SPECIALIST 2	4	3.92	94.11	3,372.25	318,939			3	18,939
000 JUA J9740 AA JUDICIAL SERVICES SPECIALIST 3	11	10.40	249.60	3,792.90	585,485	361,752		9	47,237
000 JUA J9741 AA JUDICIAL SERVICES SPECIALIST 4	1	1.00	24.00	4,781.00		114,744		1	14,744
000 JUN J9663 AA OJD ACCOUNTANT 1	1	.86	20.64	5,271.00	108,793			1	08,793
000	163	160.87	3861.00	6,482.74	21,503,195	3,427,515	206,136	25,1	36,846

08/13/14 REPORT NO.: P	PDPLBUDCL		DEPT	OF ADMIN.	SVCS PPDB	PICS SYSTEM				PAG
REPORT: SUMMARY LIST B AGENCY:19800 JUDICIAL	Y PKG BY SUMMARY XRE DEPARTMENT							PICS SYSTEM:	2015-17 BUDGET PREP	PRO
SUMMARY XREF: 102-00-00	307 Administration :	and C								
nva artas asun	D. D. C.	POS		140.0	AVERAGE	GF	OF	FF	LF	AF
PKG CLASS COMP	DESCRIPTION	CNT	FIE	MOS	RATE	SAL	SAL	SAL	SAL	SAL
307 JM J9645 AA OJD A	NALYST 3	2	2.00	48.00	4,781.00	229,488				229,488
307 JUA J9674 AA MANAG	EMENT ASSISTANT 1	1	1.00	24.00	2,796.00	67,104				67,104
307		3	3.00	72.00	4,119.33	296,592				296,592

08/13/14 REPORT NO.: PPDPLBUDCL REPORT: SUMMARY LIST BY PKG BY SUMMARY XR	EF	DEPT	. OF ADMIN.	SVCS PPD	B DICS SYSTEM			2015-17	PAGE PROD F
AGENCY:19800 JUDICIAL DEPARTMENT SUMMARY XREF:102-00-00 311 Administration	and C						PICS SYSTEM:	BUDGET PREPARAT	ION
DUNNEL MINI LANG-AN-AN 322 MINISTER									
PKG CLASS COMP DESCRIPTION	POS	FTE	MOS	AVERAGE	GF SAL	OF SAL	FF	LF	SAL
311 JM J9564 AA OJD ITS 2	1	1.00	24.00	4,337.00		104,088			104,088
311 JM J9565 AA OJD ITS 3	5	5.00	120.00	5,237.00		628,440			628,440
311 JM J9566 AA OJD ITS 4	1	1.00	24.00	5,813.00		139,512			139,512
311 JM J9573 AA OJD MANAGER 3	1	.75	18.00	6,407.00	115,326				115,326
311 JM J9643 AA OJD ANALYST 1	1	.75	18.00	3,402.00	61,236				61,236
311 JM J9645 AA OJD ANALYST 3	7	5.42	130.00	4,781.00	621,530				621,530
311 JM J9663 AA OJD ACCOUNTANT 1	5	4.84	116.00	4,023.40	463,684				463,684
311 JM J9719 AA ASSISTANT LEGAL COUNSEL	2	1.50	36.00	6,407.00	230,652				230,652
311	23	20.26	486.00	4,893.13	1,492,428	872,040		2	2,364,468
	189	184.13	4419.00	6,251.78	23,292,215	4,299,555	206,136	27	7,797,906

08/13/14 REPORT NO.: PPDPLBUDCL		DEPT	. OF ADMIN.	SVCS PPDB	DICS SYSTEM				PAGE
REPORT: SUMMARY LIST BY PKG BY SUMMARY KREF AGENCY:19800 JUDICIAL DEPARTMENT SUMMARY KREF:200-00-00 000 Mandated Payments							PICS SYSTEM:	2015-17 BUDGET PREPA	PROD : RATION
•									
	POS	FTE	MOS	AVERAGE RATE	GF SAL	OF SAL	FF	LF	AF SAL
000 JM J9568 AA OJD SUPERVISOR 2	1	1.00	24.00	5,813.00	139,512				139,512
000 JM J9573 AA OJD MANAGER 3	1	1.00	24.00	7,791.00	186,984				186,984
000 JM J9645 AA OJD ANALYST 3	2	2.00	48.00	6,761.00	324,528				324,528
000 JM J9744 AA OJD PROGRAM COORDINATOR 3	1	1.00	24.00	6,407.00	153,768				153,768
000 JUA J9609 AA INTERPRETER 2	5	5.00	120.00	6,247.40	749,688				749,688
000 JUA J9632 AA MANAGEMENT ASSISTANT 2	1	1.00	24.00	3,751.00	90,024				90,024
000 JUA J9643 AA OJD ANALYST 1	1	1.00	24.00	4,554.00	109,296				109,296
000 JUA J9740 AA JUDICIAL SERVICES SPECIALIST 3	9	9.00	216.00	4,055.77	876,048				876,048
000 JUA J9744 AA OJD PROGRAM COORDINATOR 3	1	1.00	24.00	5,813.00	139,512				139,512
000 JUN J9740 AA JUDICIAL SERVICES SPECIALIST 3	1	.61	14.65	4,337.00	16,316	47,221			63,537
000	23	22.61	542.65	5,205.52	2,785,676	47,221			2,832,897
	23	22.61	542.65	5,205.52	2,785,676	47,221			2,832,897
		22.02	342.03	2,203.32	2,702,070	47,222			2,022,037

08/13/14 REPORT NO.: PPDP	LBUDCL		DEPT	OF ADMIN.	SVCS PPDB	DICS SYSTEM				PAGE
REPORT: SUMMARY LIST BY PR AGENCY:19800 JUDICIAL DEP	KG BY SUMMARY XREF ARTMENT							PICS SYSTEM	2015-17 BUDGET PREPAR	PROD
SUMMARY XREF:400-00-00 000	State Court Facilit	C1								
		POS			AVERAGE	GF	OF	FF	LF	AF
PKG CLASS COMP	DESCRIPTION	CNT	FTE	MOS	RATE	SAL	SAL	SAL	SAL	SAL
000 JM J9572 AA OJD MANA	SER 2	1	1.00	24.00	9,468.00		227,232			227,232
000 JM J9645 AA OJD ANALI	YST 3	1	1.00	24.00	7,417.00		178,008			178,008
000 JUA J9632 AA MANAGEMEN	NT ASSISTANT 2	1	1.00	24.00	4,131.00		99,144			99,144
000 JUA J9645 AA OJD ANALY	YET 3	1	1.00	24.00	5,534.00		132,816			132,816
000		4	4.00	96.00	6,637.50		637,200			637,200
		4	4.00	96.00	6,637.50		637,200			637,200

08/13/14 REPORT NO.: PPD	PLBUDCL		DEPT	. OF ADMIN.	SVCS PPD	B PICS SYSTEM				PAGE
REPORT: SUMMARY LIST BY AGENCY:19800 JUDICIAL DE SUMMARY XREF:500-00-00 3	PARTMENT							PICS SYSTEM:	2015-17 BUDGET PREPARAT	PROD ION
SUMPRIT AREF: SUU-UU-UU S	oz acourc Program									
PKG CLASS COMP		POS	FTE	MOS	AVERAGE	GF SAL	OF SAL	FF	LF SAL	AF SAL
						2002		LIFE .	DAG	
302 JM J9556 AA OJD ORB	GON ECOURT PROGRAM DIR	1	. 63	15.00	7,065.00		105,975			105,975
302 JM J9565 AA OJD ITS	3	11	6.44	154.00	5,020.00		773,080			773,080
302 JM J9566 AA OJD ITS	4	7	4.41	105.00	5,813.00		610,365			610,365
302 JM J9644 AA OJD ANA	LYST 2	2	1.08	26.00	3,935.00		102,310			102,310
302 JM J9645 AA OJD ANA	LYST 3	9	5.04	121.00	4,781.00		578,501			578,501
302 JM J9646 AA OJD ANA	LYST 4	3	1.71	41.00	5,534.00		226,894			226,894
302 JM J9674 AA MANAGEM	MENT ASSISTANT 1	1	.63	15.00	2,796.00		41,940			41,940
302 JM J9698 AA INFORMA	TION TECHNOLOGY MANAGER	1	.63	15.00	6,727.00		100,905			100,905
302 JUA J9643 AA OJD ANA	LYST 1	1	.54	13.00	3,402.00		44,226			44,226
302 JUA J9674 AA MANAGEM	MENT ASSISTANT 1	2	1.13	27.00	2,796.00		75,492			75,492
302		38	22.24	532.00	4,973.52		2,659,688		2	,659,688
		38	22.24	532.00	4,973.52		2,659,688		2	,659,688
	1	1777	1637.84	39303.55	4,788.97	164,939,338	12,391,568	206,136	177	,537,042

08/13/14 REPORT NO.			DED	r. OF ADMIN.	SVCS PPD	B PICS SYSTEM					PAGE
	T BY PKG BY SUMMARY XREF								2015-17		PROD
AGENCY:19800 JUDICIA								PICS SYSTEM:	HUDGET PRE	PARATION	
SUMMARY AREF:500-00-	-00 302 eCourt Program										
		POS			AVERAGE	GF	OF	FF	LF	AF	
PKG CLASS COMP	DESCRIPTION		FTE	MOS		SAL		SAL		SAL	
		1974	1832.59	43977.55	5,351.62	213,812,720	12,391,568	206,136		226,410	,424

#### PPDPLAGYCL - Summary List by Package by Summary XREF (Agency 197)

	- J J		, ,		( 6	,				
08/13/14 REPORT NO.: P REPORT: SUMMARY LIST B AGENCY:19700 JUDICIAL	Y DEG BY AGENCY		DEPT	. OF ADMIN.	SVCS PPDS	B DICS SYSTEM		PICS SYSTEM:	2015-17 BUDGET PREPAR	PAGE PROD RATION
PKG CLASS COMP	DESCRIPTION	POS	PTE	MOS	AVERAGE RATE	GF SAL	OF SAL	FF SAL	LF SAL	AF SAL
306 JE Y9724 AB JUDGE	CIRCUIT COURT	176	173.75	4170.00	10,372.33	43,252,630				43,252,630
000 JE Y9725 AB JUDGE	TAX COURT	1	1.00	24.00	10,680.33	256,328				256,328
000 JE Y9726 AB JUDGE	COURT OF APPEALS	12	12.00	288.00	11,068.33	3,187,680				3,187,680
000 JE Y9727 AB JUDGE	SUPREME COURT	6	6.00	144.00	11,307.33	1,628,256				1,628,256
000 JE Y9728 AB CHIEF	COURT OF APPEALS	1	1.00	24.00	11,307.33	271,376				271,376
000 JE Y9729 AB CHIEF	SUPREME COURT	1	1.00	24.00	11,546.33	277,112				277,112
		197	194.75	4674.00	10,455.47	48,873,382				48,873,382

[This page intentionally left blank.]

#### PPDPLAGYCL - Summary List by Package by Summary XREF (Agency 198)

AN /33 /34 PRINARE NO. PRINCE AWAY	_	DEFE	00 104		DIOC CHOMM				22.00
08/13/14 REPORT NO.: PPDPLAGYCL REPORT: SUMMARY LIST BY PKG BY AGENCY AGENCY:19800 JUDICIAL DEPARTMENT		DEVI	. OF ALMIN.	SVCS PPDB	PICS SYSTEM		PICS SYSTEM:	2015-17 BUDGET PREPARATIO	PAGE PROD ON
PKG CLASS COMP DESCRIPTION	POS	FTE	MOS	AVERAGE RATE	GF SAL	OF SAL	FF SAL		AF AL
000 JE Y1970 AB JUDGE PRO-TEM	82	.00	.00	10,372.33					
302 JM J9556 AA OJD ORBGON ECOURT PROGRAM DIR	1	.63	15.00	7,065.00		105,975		3	105,975
000 JM J9557 AA OJD HUMAN RESOURCE MANAGER	4	4.00	96.00	8,502.75	816,264			E	316,264
000 JM J9558 AA OJD BENEFITS MANAGER	1	1.00	24.00	6,727.00	161,448			1	161,448
000 JM J9559 AA OJD LIBRARIAN	1	1.00	24.00	5,534.00		132,816			132,816
000 JM J9560 AA OJD ELECTRONIC SERV LIBRARIAN	1	1.00	24.00	5,020.00		120,480		2	120,480
000 JM J9561 AA OJD ETSD DEPUTY DIRECTOR	1	1.00	24.00	10,959.00	263,016			3	263,016
000 JM J9562 AA OJD IT SUPERVISOR	3	3.00	72.00	7,335.33	528,144			5	28,144
311 JM J9564 AA OJD ITS 2	30	30.00	720.00	5,393.35	3,593,352	257,856		3,1	351,208
311 JM J9565 AA OJD ITS 3	48	43.44	1042.00	5,763.10	3,696,033	2,390,863		6,0	186,896
311 JM J9566 AA OJD ITS 4	30	27.41	657.00	7,613.16	3,615,198	1,500,063		5,1	115,261
000 JM J9567 AA OJD SUPERVISOR 1	2	2.00	48.00	4,234.00	203,232			3	203,232
000 JM J9568 AA OJD SUPERVISOR 2	35	35.00	840.00	5,523.20	4,639,488			4,6	39,488
000 JM J9569 AA OJD SUPERVISOR 3	33	33.00	792.00	5,990.69	4,744,632			4,7	744,632
000 JM J9570 AA OJD APPELLATE COMMISSIONER	1	1.00	24.00	11,507.00	276,168			2	276,168
000 JM J9571 AA OJD MANAGER 1	7	7.00	168.00	7,604.42	1,277,544			1,7	277,544
000 JM J9572 AA OJD MANAGER 2	15	15.00	360.00	7,669.73	2,533,872	227,232		2,7	761,104
311 JM J9573 AA OJD MANAGER 3	3	2.75	66.00	8,046.00	540,870			5	40,870
000 JM J9611 AA COURT OPERATIONS SUPERVISOR 1	1	1.00	24.00	3,402.00	81,648				81,648
000 JM J9632 AA MANAGEMENT ASSISTANT 2	6	6.00	144.00	4,449.16	640,680				40,680
000 JM J9636 AA PARALEGAL	1	1.00	24.00	4,337.00	104,088			3	104,088
000 JM J9638 AA TRIAL COURT ADMINISTRATOR 1	1	1.00	24.00	7,065.00	169,560			1	169,560
000 JM J9639 AA TRIAL COURT ADMINISTRATOR 2	9	9.00	216.00	7,901.44	1,706,712			1,7	706,712
000 JM J9640 AA TRIAL COURT ADMINISTRATOR 3	9	9.00	216.00	9,177.20	1,986,072			1,5	086,072
000 JM J9641 AA TRIAL COURT ADMINISTRATOR 4	6	6.00	144.00	11,092.33	1,597,296			1,5	97,296

08/13/14 REPORT NO.: PPDPLAGYCL		DEPT	. OF ADMIN.	SVCS PPDB	DICS SYSTEM				PAGE
REPORT: SUMMARY LIST BY DKG BY AGENCY AGENCY:19800 JUDICIAL DEPARTMENT							PICS SYSTEM:	2015-17 BUDGET PREPARATION	PROD :
PKG CLASS COMP DESCRIPTION	POS	FTE	MOS	AVERAGE RATE	GF SAL	OF SAL	FF SAL		AF AL
000 JM J9642 AA TRIAL COURT ADMINISTRATOR 5	1	1.00	24.00	12,683.00	304,392			:	304,392
311 JM J9643 AA OJD ANALYST 1	3	2.75	66.00	3,757.33	250,116			:	250,116
302 JM J9644 AA OJD ANALYET 2	12	11.08	266.00	5,022.41	1,257,576	102,310		1,:	359,886
307 JM J9645 AA OJD ANALYET 3	32	26.46	635.00	5,486.65	2,694,866	883,013		3,	577,879
302 JM J9646 AA OJD ANALYST 4	16	14.71	353.00	7,094.75	2,145,062	407,768		2,	552,830
000 JM J9648 AA OJD CRB COORDINATOR 2	13	12.62	302.91	6,318.38	1,399,634	528,806		1,	928,440
311 JM J9663 AA OJD ACCOUNTANT 1	5	4.84	116.00	4,023.40	463,684				463,684
000 JM J9666 AA PAYROLL/BENEFITS TECHNICIAN I	1 1	1.00	24.00	4,781.00	114,744			:	114,744
000 JM J9667 AA PAYROLL/BENEFITS TECHNICIAN I	1	1.00	24.00	3,402.00	81,648				81,648
302 JM J9674 AA MANAGEMENT ASSISTANT 1	5	4.63	111.00	3,557.00	327,302	74,374			401,676
000 JM J9686 AA DIRECTOR, OJD ETSD	1	1.00	24.00	12,683.00	304,392			:	304,392
000 JM J9696 AA STATE COURT ADMINISTRATOR	1	1.00	24.00	13,982.00	335,568			:	335,568
302 JM J9698 AA INFORMATION TECHNOLOGY MANAGE	IR 3	2.63	63.00	8,261.00	392,442	141,807		!	534,249
000 JM J9702 AA DIRECTOR, OJD HRSD	1	1.00	24.00	11,507.00	276,168				276,168
000 JM J9703 AA DIRECTOR, OJD ACED	1	1.00	24.00	10,438.00	250,512				250,512
000 JM J9712 AA ADMIN ANALYST 3	1	1.00	24.00	5,271.00	126,504			:	126,504
000 JM J9716 AA DIRECTOR, OJD BFSD	1	1.00	24.00	9,940.00	238,560			:	238,560
000 JM J9717 AA DIRECTOR, OJD OBTO	1	1.00	24.00	11,507.00	276,168			:	276,168
316 JM J9718 AA HEARINGS REFEREE	20	18.94	454.40	8,152.15	3,756,744			3,	756,744
311 JM J9719 AA ASSISTANT LEGAL COUNSEL	8	7.30	175.20	7,858.12	1,384,164			1,:	384,164
000 JM J9720 AA DIRECTOR, OJD LEGAL COUNSEL D	)I 2	2.00	48.00	10,972.50	526,680			!	526,680
000 JM J9722 AA APPELLATE STAFF ATTORNEY	14	13.90	333.60	9,418.78	3,140,856			3,	140,856
000 JM J9731 AA OJD LAW LIBRARIAN	1	1.00	24.00	8,588.00		206,112		:	206,112
000 JM J9736 AA PRESIDING TAX MAGISTRATE	1	1.00	24.00	10,438.00	250,512				250,512
000 JM J9737 AA TAX MAGISTRATE	2	1.80	43.20	8,266.50	351,346			:	351,346

08/13/14 REPORT NO.: PPDPLAGYCL		DEPT	. OF ADMIN.	SVCS PPDB	PICS SYSTEM				PAGE
REPORT: SUMMARY LIST BY DKG BY AGENCY AGENCY:19800 JUDICIAL DEPARTMENT							PICS SYSTEM	2015-17 BUDGET PREPARA	PROD 1
PKG CLASS COMP DESCRIPTION	CNT	FTE	MOS	AVERAGE RATE	GF SAL	OF SAL	FF SAL	LF SAL	AF SAL
000 JM J9740 AA JUDICIAL SERVICES SPECIALIST 3	20	20.00	480.00	3,878.25	1,861,560				1,861,560
000 JM J9741 AA JUDICIAL SERVICES SPECIALIST 4	5	5.00	120.00	4,471.60	536,592				536,592
000 JM J9744 AA OJD PROGRAM COORDINATOR 3	2	2.00	48.00	5,594.00	268,512				268,512
000 JM J9745 AA OJD PROGRAM COORDINATOR 4	1	1.00	24.00	6,407.00	153,768				153,768
000 JMP J9560 AA OJD ELECTRONIC SERV LIBRARIAN	1	1.00	24.00	4,781.00		114,744			114,744
000 JMP J9645 AA OJD ANALYST 3	2	1.50	36.00	6,475.50	221,820				221,820
000 JMP J9646 AA OJD ANALYST 4	1	.59	14.27	5,534.00		78,970			78,970
000 JMP J9674 AA MANAGEMENT ASSISTANT 1	1	.50	12.00	3,081.00	36,972				36,972
000 JMP J9718 AA HEARINGS REFEREE	7	3.81	91.39	8,113.00	736,921				736,921
000 JMP J9722 AA APPELLATE STAFF ATTORNEY	1	.50	12.00	9,940.00	119,280				119,280
000 JMP J9723 AA OJD APP SETTLEMENT PROG MGR	1	.60	14.40	10,438.00	150,307				150,307
000 JUA J9551 AA OJD PROCUREMENT OFFICER 1	2	2.00	48.00	5,813.00	279,024				279,024
000 JUA J9552 AA OJD PROCUREMENT OFFICER 2	1	1.00	24.00	4,337.00	104,088				104,088
000 JUA J9609 AA INTERPRETER 2	5	5.00	120.00	6,247.40	749,688				749,688
000 JUA J9617 AA TECHNICAL SUPPORT SPEC 3	1	.80	19.20	3,935.00	75,552				75,552
000 JUA J9622 AA OJD RELEASE ASST OFFICER	10	10.00	240.00	4,362.30	821,304	225,648			1,046,952
000 JUA J9632 AA MANAGEMENT ASSISTANT 2	9	9.00	216.00	4,363.33	757,680	99,144	85,656		942,480
000 JUA J9636 AA PARALEGAL	10	10.00	240.00	4,324.80	1,037,952				1,037,952
302 JUA J9643 AA OJD ANALYST 1	7	6.39	153.40	4,569.42	667,040	44,226			711,266
000 JUA J9644 AA OJD ANALYST 2	5	5.00	120.00	5,341.20	640,944				640,944
000 JUA J9645 AA OJD ANALYST 3	6	6.00	144.00	5,999.00	537,300	206,076	120,480		863,856
000 JUA J9648 AA OJD CRB COORDINATOR 2	2	2.00	48.00	5,329.50		255,816			255,816
000 JUA J9649 AA OJD COLLECTIONS AGENT	3	3.00	72.00	3,579.33	246,971	10,741			257,712
000 JUA J9651 AA CUSTODIAN	1	1.00	24.00	3,081.00	73,944				73,944
000 JUA J9656 AA BUDGET & FINANCE SPECIALIST 1	1	1.00	24.00	3,935.00	94,440				94,440

08/13/14 REPORT NO.: PPDPLAGYCL		DEP	r. OF ADMIN.	SVCS PPDS	B PICS SYSTEM				PAGE
REPORT: SUMMARY LIST BY PKG BY AGENCY AGENCY:19800 JUDICIAL DEPARTMENT							PICS SYSTEM:	2015-17 BUDGET PREPARAT	PROD ION
PKG CLASS COMP DESCRIPTION	CNT	FTE	MOS	AVERAGE RATE	GF SAL	OF SAL	FF SAL	LF SAL	AF SAL
000 JUA J9663 AA OJD ACCOUNTANT 1	11	10.77	258.54	4,207.54	1,091,305			1	,091,305
307 JUA J9674 AA MANAGEMENT ASSISTANT 1	7	6.13	147.00	3,619.14	473,808	75,492			549,300
316 JUA J9700 AA JUDICIAL CLERK	42	41.70	1000.66	3,337.45	3,260,175	81,648		3	,341,823
000 JUA J9721 AA LAW CLERK	33	33.00	792.00	4,763.69	3,772,848			3	,772,848
000 JUA J9738 AA JUDICIAL SERVICES SPECIALIST 1	19	18.97	455.20	3,107.94	1,414,987			1	,414,987
309 JUA J9739 AA JUDICIAL SERVICES SPECIALIST 2	324	322.29	7734.92	3,390.62	25,114,292	1,115,062		26	,229,354
310 JUA J9740 AA JUDICIAL SERVICES SPECIALIST 3	579	568.43	13640.90	3,755.86	50,501,951	939,005		51	,440,956
000 JUA J9741 AA JUDICIAL SERVICES SPECIALIST 4	44	43.80	1051.20	4,425.11	4,523,750	130,282		4	,654,032
309 JUA J9742 AA OJD PROGRAM COORDINATOR 1	28	27.25	653.60	3,874.00	2,546,638			2	,546,638
308 JUA J9743 AA OJD PROGRAM COORDINATOR 2	13	13.00	312.00	4,526.53	1,412,280			1	,412,280
308 JUA J9744 AA OJD PROGRAM COORDINATOR 3	28	27.60	662.40	5,306.21	2,929,713	585,480		3	,515,193
308 JUA J9745 AA OJD PROGRAM COORDINATOR 4	14	14.00	336.00	5,481.14	703,128	1,138,536		1	,841,664
000 JUN J9622 AA OJD RELEASE ASST OFFICER	2	1.50	36.00	3,766.50	131,220				131,220
000 JUN J9643 AA OJD ANALYST 1	1	1.00	24.00	3,569.00	85,656				85,656
000 JUN J9663 AA OJD ACCOUNTANT 1	1	.86	20.64	5,271.00	108,793				108,793
000 JUN J9676 AA STENO COURT REPORTER	1	.50	12.00	4,554.00	54,648				54,648
000 JUN J9718 AA HEARINGS REFEREE	1	.50	12.00	9,468.00	113,616				113,616
000 JUN J9721 AA LAW CLERK	2	2.00	48.00	5,372.00	257,856				257,856
000 JUN J9722 AA APPELLATE STAFF ATTORNEY	1	1.00	24.00	6,727.00	161,448				161,448
000 JUN J9738 AA JUDICIAL SERVICES SPECIALIST 1	2	1.50	36.00	2,872.00	105,900				105,900
308 JUN J9739 AA JUDICIAL SERVICES SPECIALIST 2	18	11.02	264.31	3,280.55	858,505	7,394			865,899
000 JUN J9740 AA JUDICIAL SERVICES SPECIALIST 3	15	9.90	237.41	3,735.33	679,955	203,829			883,784
000 JUN J9741 AA JUDICIAL SERVICES SPECIALIST 4	5	3.04	72.80	4,154.80	299,654				299,654
308 JUN J9744 AA OJD PROGRAM COORDINATOR 3	1	1.00	24.00	4,554.00	109,296				109,296
000 JUN J9745 AA OJD PROGRAM COORDINATOR 4	2	1.50	36.00	6,345.00	231,300				231,300

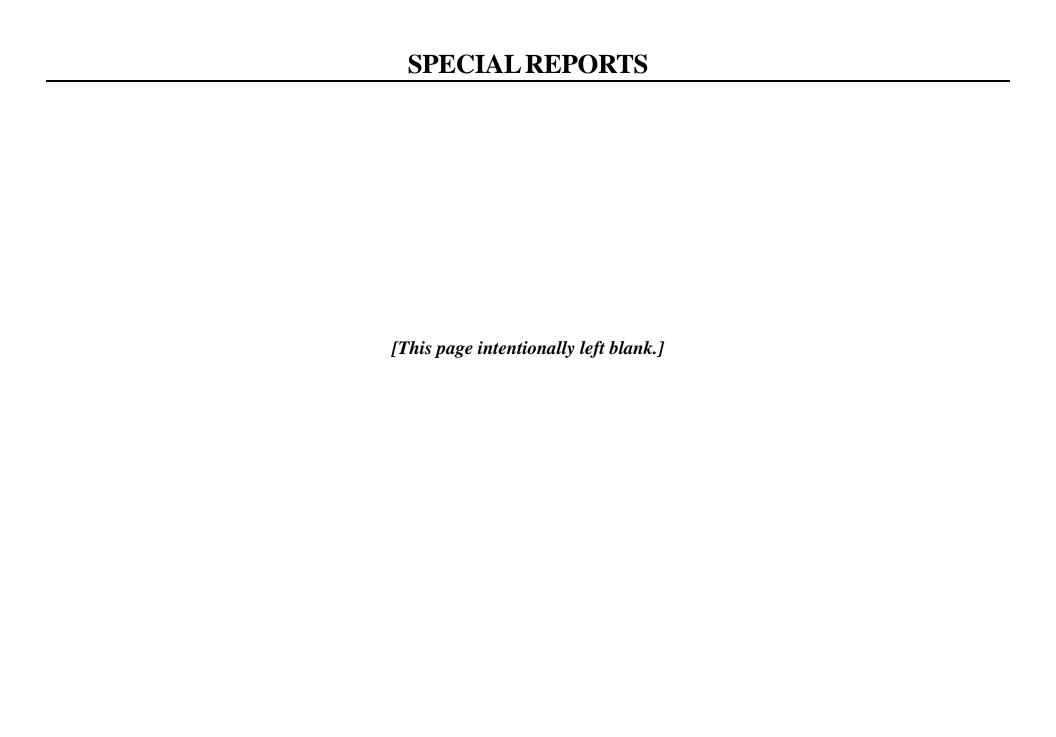
08/13/14 REPORT NO.: F REPORT: SUMMARY LIST B			DEPT	. OF ADMIN.	SVCS PPD	B DICS SYSTEM			2015-17		PROD :
AGENCY: 19800 JUDICIAL								PICS SYSTEM:			PROD .
		POS			AVERAGE	GF	OF	PP	LF	AF	
PKG CLASS COMP	DESCRIPTION		FTE	MOS	RATE	SAL	SAL	SAL	SAL	SAL	
		1777	1637.84	39303.55	4,788.97	164,939,338	12,391,568	206,136		177,537	,042

08/13/14 REPORT NO.: PPDP	LAGYCL		DEPT	OF ADMIN.	SVCS PPD	B PICS SYSTEM				I.	AGE	3
REPORT: SUMMARY LIST BY PE AGENCY:19800 JUDICIAL DEP								PICS SYSTEM:	2015-17 BUDGET PREPARA		ROD F	ILE
PKG CLASS COMP	DESCRIPTION	CNT	FTE	MOS	AVERAGE RATE	GF SAL	OF SAL	FF SAL	LF SAL	AF EAL		
		1974	1832.59	43977.55	5,351.62	213,812,720	12,391,568	206,136	22	26,410,4	24	

11/15/12 REPORT NO.: PPDPLAGYCL		DEPT	. OF ADMIN.	SVCS PPDB	PICS SYSTEM			0013.15	PAGE
REPORT: SUMMARY LIST BY PKG BY AGENCY AGENCY:19800 JUDICIAL DEPARTMENT							PICS SYSTEM:	2013-15 BUDGET PREPARATION	PROD FILE
	POS			AVERAGE	GF	OF	FF	LF A	
PKG CLASS COMP DESCRIPTION	CNT	FTE	MOS	RATE	SAL	SAL	SAL	SAL SAI	
000 JE Y1970 AB JUDGE PRO-TEM	82	.00	.00	9,539.00					
000 JM J9554 AA OJD FISCAL ANALYST 2	3	3.00	72.00	5,564.00	400,608			40	00,608
202 JM J9555 AA OJD FISCAL ANALYST 3	1	.50	12.00	6,498.00		77,976		7	77,976
000 JM J9557 AA OJD HUMAN RESOURCE MANAGER	4	4.00	96.00	7,942.75	762,504			76	52,504
000 JM J9558 AA OJD BENEFITS MANAGER	1	1.00	24.00	6,498.00	155,952			15	55,952
000 JM J9559 AA OJD LIBRARIAN	1	1.00	24.00	6,188.00		148,512		14	18,512
203 JM J9611 AA COURT OPERATIONS SUPERVISOR 1	11	10.88	261.00	4,723.18	1,237,062			1,23	37,062
205 JM J9612 AA COURT OPERATIONS SUPERVISOR 2	35	34.88	837.00	5,034.77	4,218,339			4,21	18,339
203 JM J9613 AA COURT OPER SUPV 3	22	21.88	525.00	5,655.59	2,974,182			2,97	74,182
000 JM J9614 AA APPELLATE COURT OFFICE MANAGER	1	1.00	24.00	4,399.00	105,576			10	5,576
203 JM J9618 AA TECHNICAL SUPPORT SPEC 4	1	.88	21.00	4,189.00	87,969			8	37,969
000 JM J9619 AA TECHNICAL SUPPORT SPEC SUPV	3	3.00	72.00	7,308.66	526,224			52	26,224
209 JM J9632 AA MANAGEMENT ASSISTANT 2	7	6.88	165.00	4,126.42	683,868			68	33,868
000 JM J9636 AA PARALEGAL	1	1.00	24.00	3,990.00	95,760			9	5,760
000 JM J9637 AA EXEC SERVICE SPEC	1	1.00	24.00	3,801.00	91,224			9	91,224
000 JM J9638 AA TRIAL COURT ADMINISTRATOR 1	3	3.00	72.00	6,942.66	499,872			4.9	99,872
000 JM J9639 AA TRIAL COURT ADMINISTRATOR 2	7	7.00	168.00	6,766.14	1,136,712			1,13	86,712
000 JM J9640 AA TRIAL COURT ADMINISTRATOR 3	10	10.00	240.00	8,447.27	2,030,976			2,03	30,976
000 JM J9641 AA TRIAL COURT ADMINISTRATOR 4	6	6.00	144.00	9,704.16	1,397,400			1,39	7,400
000 JM J9642 AA TRIAL COURT ADMINISTRATOR 5	1	1.00	24.00	11,668.00	280,032			28	80,032
202 JM J9643 AA OJD ANALYST 1	2	2.00	48.00	3,535.00	86,952	82,728		16	9,680
202 JM J9644 AA OJD ANALYST 2	7	7.00	168.00	4,973.57	735,024	100,536		83	35,560
202 JM J9645 AA OJD ANALYST 3	22	21.64	519.00	5,350.95	1,717,086	1,101,840		2,83	18,926
202 JM J9646 AA OJD ANALYST 4	17	16.39	393.00	6,184.44	2,161,475	301,750		2,46	3,225
000 JM J9648 AA OJD CRB COORDINATOR 2	12	11.95	286.80	6,166.00	1,166,880	601,502		1,76	8,382

#### **PPDPLWSBUD - Detail Listing by Summary XREF (Agency 197)**

08/13/14 REPORT NO.: PPDPLWSBUD	DEPT. OF ADMI	IN. SVCS PPDB PI	CS SYSTEM		PAGE
REPORT: DETAIL LISTING BY SUMMARY XREF AGENCY AGENCY: 19700 JUDICIAL DEPT-JUDGES IN PERS SUMMARY XREF: 010-00-00 306 Judicial Compansatio				PICS SYSTEM: BU	5-17 PROD DGBT PREPARATION
	s				
POSITION F POS NUMBER AUTH NO ORG STRUC PKG Y TYP CLASS COMP	T POS RNG P CNT	BUDGET FTE RATE	MOS SAL		FF LF SAL SAL
6001910 001247060 010-04-00-00000 306 0 PF JE Y9724 AB EST DATE: 2017/01/01 EXP DATE: 9999/01/01	38S 01 1	.25 10,372.33	6.00 62,234	4	
6001911 001247070 010-04-00-00000 306 0 PF JE Y9724 AB EST DATE: 2017/01/01 EXP DATE: 9999/01/01	38S 01 1	.25 10,372.33	6.00 62,234	4	
6001912 001247080 010-04-00-00000 306 0 PF JE Y9724 AB EST DATE: 2017/01/01 EXP DATE: 9999/01/01	38S 01 1	.25 10,372.33	6.00 62,23	4	
306	3	.75	18.00 186,70	2	
	3	.75	18.00 186,70	2	
	3	.75	18.00 186,70	2	
	_		10.00		



#### **PPDPLWSBUD - Detail Listing by Summary XREF (Agency 198)**

08/13/14 REPORT NO.: PPDPLWSBUD	DEPT. OF	ADMIN.	SVCS	- PPDB PICS	SYSTEM				PAGE
REPORT: DETAIL LISTING BY SUMMARY KREF AGENCY AGENCY: 19800 JUDICIAL DEPARTMENT SUMMARY KREF: 100-00-00 306 Trial Courts								2015-17 BUDGET PREPARAT:	PROD
Suppose Amer. 100-00-00 300 IIIEI COLLE	S								
POSITION F POS NUMBER AUTH NO ORG STRUC PKG Y TYP CLASS COMP		CNT		BUDGET RATE	MOS	GF SAL	OF SAL	FF SAL	LF SAL
6001913 001246760 100-04-01-00000 306 0 PF JUA J9740 AA EST DATE: 2016/12/01 EXP DATE: 9999/01/01	09 02	1	.29 2	2,796.00	7.00	19,572			
6001914 001246770 100-04-01-00000 306 0 PF JUA J9740 AA EST DATE: 2016/12/01 EXP DATE: 9999/01/01	09 02	1	.29 2	2,796.00	7.00	19,572			
6001915 001246780 100-04-01-00000 306 0 PF JUA J9740 AA EST DATE: 2016/12/01 EXP DATE: 9999/01/01	09 02	1	.29 2	2,796.00	7.00	19,572			
6001916 001246790 100-03-01-00000 306 0 PF JUA J9740 AA EST DATE: 2016/12/01 EXP DATE: 9999/01/01	09 02	1	.29 2	2,796.00	7.00	19,572			
6001917 001246800 100-03-01-00000 306 0 PF JUA J9740 AA EST DATE: 2016/12/01 EXP DATE: 9999/01/01	09 02	1	.29 2	2,796.00	7.00	19,572			
6001918 001246810 100-03-01-00000 306 0 PF JUA J9740 AA EST DATE: 2016/12/01 EXP DATE: 9999/01/01	09 02	1	.29 2	2,796.00	7.00	19,572			
6001919 001246820 100-20-01-00000 306 0 PF JUA J9740 AA EST DATE: 2016/12/01 EXP DATE: 9999/01/01	09 02	1	.29 2	2,796.00	7.00	19,572			
6001920 001246830 100-20-01-00000 306 0 PF JUA J9740 AA EST DATE: 2016/12/01 EXP DATE: 9999/01/01	09 02	1	.29 2	2,796.00	7.00	19,572			
6001921 001246840 100-20-01-00000 306 0 PF JUA J9740 AA	09 02	1	.29	2,796.00	7.00	19,572			
EST DATE: 2016/12/01 EXP DATE: 9999/01/01 306		9	2.61		63.00	176,148			

08/13/14 REPORT NO.: PPDPLWSBUD	DEPT. OF ADM	IN. SVCS PPDB	PICS SYSTEM			PAGE
REPORT: DETAIL LISTING BY SUMMARY XREF AGENCY AGENCY: 19800 JUDICIAL DEPARTMENT				PICS SYSTEM:	2015-17 BUDGET PREPARATION	DROD ON
SUMMARY KREF: 100-00-00 308 Trial Courts	s					
POSITION F POS NUMBER AUTH NO ORG STRUC PKG Y TYP CLASS COMP	T POS ENG P CNT	BUDGET FTE RATE	MOS SAL	OF SAL		LF SAL
0901058 000804310 100-11-01-00000 308 0 PP JUN J9745 AA EST DATE: 2015/07/01 EXP DATE: 9999/01/01	19 08 1-	.04- 6,105.0	0 1.05- 6,410	-		
0901058 000804310 100-11-01-00000 308 0 PF JUN J9745 AA EST DATE: 2015/07/01 EXP DATE: 9999/01/01	19 08 1	1.00 6,105.0	0 24.00 146,520			
6001112 001026910 100-01-01-00000 308 0 PP JUN J9739 AA EST DATE: 2015/07/01 EXP DATE: 9999/01/01	07 07 1-	.51- 3,234.0	0 12.18- 39,390	-		
6001112 001026910 100-01-01-00000 308 0 PF JUN J9739 AA EST DATE: 2015/07/01 EXP DATE: 9999/01/01	07 07 1	1.00 3,234.0	0 24.00 77,616			
6001132 001027110 100-23-01-00000 308 0 PP JUN J9744 AA EST DATE: 2015/07/01 EXP DATE: 9999/01/01	17 04 1-	.50- 4,554.0	0 12.00- 54,648	-		
6001132 001027110 100-23-01-00000 308 0 PF JUN J9744 AA EST DATE: 2015/07/01 EXP DATE: 9999/01/01	17 04 1	1.00 4,554.0	0 24.00 109,296			
6001868 001243630 100-01-01-00000 308 0 PF JUA J9744 AA EST DATE: 2015/07/01 EXP DATE: 9999/01/01	17 02 1	1.00 4,131.0	0 24.00 99,144			
6001869 001243640 100-03-01-00000 308 0 PF JUA J9745 AA EST DATE: 2015/07/01 EXP DATE: 9999/01/01	19 05 1	1.00 5,271.0	0 24.00 126,504			
6001870 001243650 100-03-01-00000 308 0 PF JUA J9745 AA EST DATE: 2015/07/01 EXP DATE: 9999/01/01	19 11 1	1.00 7,065.0	0 24.00 169,560			
6001871 001243660 100-03-01-00000 308 0 PF JUA J9745 AA EST DATE: 2015/07/01 EXP DATE: 9999/01/01	19 09 1	1.00 6,407.0	0 24.00 153,768			
6001872 001243670 100-05-01-00000 308 0 PF JUA J9744 AA EST DATE: 2015/07/01 EXP DATE: 9999/01/01	17 02 1	1.00 4,131.0	0 24.00 99,144			
6001873 001243680 100-14-01-00000 308 0 PF JUA J9739 AA EST DATE: 2015/07/01 EXP DATE: 9999/01/01	07 02 1	1.00 2,538.0	0 24.00 60,912			
6001874 001243690 100-16-01-00000 308 0 PF JUA J9744 AA EST DATE: 2015/07/01 EXP DATE: 9999/01/01	17 02 1	1.00 4,131.0	0 24.00 99,144			
6001875 001243700 100-17-01-00000 308 0 PF JUA J9744 AA EST DATE: 2015/07/01 EXP DATE: 9999/01/01	17 05 1	1.00 4,781.0	0 24.00 114,744			
6001876 001243710 100-19-01-00000 308 0 PF JUA J9742 AA EST DATE: 2015/07/01 EXP DATE: 9999/01/01	11 02 1	1.00 3,081.0	0 24.00 73,944			
6001877 001243720 100-20-01-00000 308 0 PF JUA J9743 AA EST DATE: 2015/07/01 EXP DATE: 9999/01/01	14 02 1	1.00 3,569.0	0 24.00 85,656			

08/13/14 REPORT NO.: PPDPLWSBUD			DRDT	. 0	P ADMIN	evce	PPDB PICS	CVCTRM				PAGE
REPORT: DETAIL LISTING BY SUMMARY AGENCY: 19800 JUDICIAL DEPARTMENT SUMMARY KREF: 100-00-00 308 Trial		t									2015-17 BUDGET PREPARA	PROD
				s								
POSITION NUMBER AUTH NO ORG STRUC	F POS PKG Y TYP	CLASS COMP			POS	FTE	BUDGET	MOS	GF SAL	OF SAL	FF SAL	LF SAL
6001878 001243730 100-21-01-00000 EST DATE: 2015/07/01 EXP DATE:		JUA J9744 AA	17	10	1	1.00	6,105.00	24.00	146,520			
6001879 001243740 100-22-02-00000 EST DATE: 2015/07/01 EXP DATE:		JUA J9744 AA	17	11	1	1.00	6,407.00	24.00	153,768			
6001880 001243750 100-24-01-00000 EST DATE: 2015/07/01 EXP DATE:	308 0 PF	JUA J9740 AA	09	06	1	1.00	3,402.00	24.00	81,648			
6001881 001243760 100-10-01-00000	308 O PP	JUA J9744 AA	17	02	1	.80	4,131.00	19.20	79,315			
EST DATE: 2015/07/01 EXP DATE:	308				14	15.75		377.97	1,776,755			

08/13/14 REPORT NO.: PPDPLWSBUD	DEPT. C	F ADMIN	. svcs.	PPDB PIC	S SYSTEM				PAGE
REPORT: DETAIL LISTING BY SUMMARY XREF AGENCY AGENCY: 19800 JUDICIAL DEPARTMENT SUMMARY XREF: 100-00-00 309 Trial Courts							PICS SYSTEM:	2015-17 BUDGET PREDJ	PROD ARATION
Direction and the second secon	s								
POSITION F POS NUMBER AUTH NO ORG STRUC PKG Y TYP CLASS COMP	T RNG P	POS	FTE	BUDGET	MOS	GF SAL	OF SAL	FF SAL	LF SAL
3402037 000061990 100-20-01-00000 309 0 PF JUA J9740 AA EST DATE: 2015/07/01 EXP DATE: 9999/01/01	09 08	1-	1.00-	3,751.00	24.00-	90,024-			
3402037 000061990 100-20-01-00000 309 0 PF JUA J9742 AA EST DATE: 2015/07/01 EXP DATE: 9999/01/01	11 07	1	1.00	3,935.00	24.00	94,440			
6001858 001243780 100-01-01-00000 309 0 PF JUA J9742 AA EST DATE: 2015/09/01 EXP DATE: 9999/01/01	11 02	1	. 92	3,081.00	22.00	67,782			
6001859 001243790 100-02-01-00000 309 0 PF JUA J9742 AA EST DATE: 2015/09/01 EXP DATE: 9999/01/01	11 02	1	. 92	3,081.00	22.00	67,782			
6001860 001243800 100-02-01-00000 309 0 PF JUA J9739 AA EST DATE: 2015/09/01 EXP DATE: 9999/01/01	07 02	1	.92	2,538.00	22.00	55,836			
6001861 001243810 100-05-01-00000 309 0 PF JUA J9742 AA EST DATE: 2015/09/01 EXP DATE: 9999/01/01	11 02	1	.92	3,081.00	22.00	67,782			
6001862 001243820 100-16-01-00000 309 0 PF JUA J9742 AA EST DATE: 2015/09/01 EXP DATE: 9999/01/01	11 02	1	. 92	3,081.00	22.00	67,782			
6001863 001243830 100-18-01-00000 309 0 PP JUA J9740 AA EST DATE: 2015/09/01 EXP DATE: 9999/01/01	09 02	1	.76	2,796.00	18.26	51,055			
6001864 001243840 100-19-01-00000 309 0 PF JUA J9740 AA EST DATE: 2015/09/01 EXP DATE: 9999/01/01	09 02	1	. 92	2,796.00	22.00	61,512			
6001865 001243850 100-20-01-00000 309 0 PF JUA J9742 AA EST DATE: 2015/09/01 EXP DATE: 9999/01/01	11 02	1	. 92	3,081.00	22.00	67,782			
6001866 001243860 100-21-01-00000 309 0 PF JUA J9742 AA EST DATE: 2015/09/01 EXP DATE: 9999/01/01	11 02	1	.92	3,081.00	22.00	67,782			
6001867 001243870 100-22-02-00000 309 0 PP JUA J9742 AA EST DATE: 2015/09/01 EXP DATE: 9999/01/01	11 02	1	.73	3,081.00	17.60	54,226			
309		10	8.85		211.86	633,737			

08/13/14 REPORT NO.: PPDPLWSBUD	DEPT. OF ADMIN. SVCS PPDB PICS SYSTEM	PAGE
REPORT: DETAIL LISTING BY SUMMARY KREF AGENCY AGENCY: 19800 JUDICIAL DEPARTMENT SUMMARY KREF: 100-00-00 310 Trial Courts		PROD : PICS SYSTEM: BUDGET PREPARATION
SUPPLIES AND STORES CONTRACTOR	65	
POSITION F POS NUMBER AUTH NO ORG STRUC PKG Y TYP CLASS COMP	T POS BUDGET GF	
6001922 001246850 100-99-01-00000 310 0 PF JUA J9740 AA EST DATE: 2015/09/01 EXP DATE: 9999/01/01	09 02 1 .92 2,796.00 22.00 6	1,512
6001923 001246860 100-99-01-00000 310 0 PF JUA J9740 AA EST DATE: 2015/09/01 EXP DATE: 9999/01/01	09 02 1 .92 2,796.00 22.00 6	1,512
6001924 001246870 100-99-01-00000 310 0 PF JUA J9740 AA EST DATE: 2015/09/01 EXP DATE: 9999/01/01	09 02 1 .92 2,796.00 22.00 6	1,512
6001925 001246880 100-99-01-00000 310 0 PF JUA J9740 AA EST DATE: 2015/09/01 EXP DATE: 9999/01/01	09 02 1 .92 2,796.00 22.00 6	1,512
6001926 001246890 100-99-01-00000 310 0 PF JUA J9740 AA EST DATE: 2015/09/01 EXP DATE: 9999/01/01	09 02 1 .92 2,796.00 22.00 6	1,512
6001927 001246900 100-99-01-00000 310 0 PF JUA J9740 AA EST DATE: 2015/09/01 EXP DATE: 9999/01/01	09 02 1 .92 2,796.00 22.00 6	1,512
6001928 001246910 100-99-01-00000 310 0 PF JUA J9740 AA EST DATE: 2015/09/01 EXP DATE: 9999/01/01	09 02 1 .92 2,796.00 22.00 6	1,512
6001929 001246920 100-99-01-00000 310 0 PF JUA J9740 AA EST DATE: 2015/09/01 EXP DATE: 9999/01/01	09 02 1 .92 2,796.00 22.00 6	1,512
6001930 001246930 100-99-01-00000 310 0 PF JUA J9740 AA EST DATE: 2015/09/01 EXP DATE: 9999/01/01	09 02 1 .92 2,796.00 22.00 6	1,512
6001931 001246940 100-99-01-00000 310 0 PF JUA J9740 AA EST DATE: 2015/09/01 EXP DATE: 9999/01/01	09 02 1 .92 2,796.00 22.00 6	1,512
6001932 001246950 100-99-01-00000 310 0 PF JUA J9740 AA EST DATE: 2015/09/01 EXP DATE: 9999/01/01	09 02 1 .92 2,796.00 22.00 6	1,512
6001933 001246960 100-99-01-00000 310 0 PF JUA J9740 AA EST DATE: 2015/09/01 EXP DATE: 9999/01/01	09 02 1 .92 2,796.00 22.00 6	1,512
6001934 001246970 100-99-01-00000 310 0 PF JUA J9740 AA EST DATE: 2015/09/01 EXP DATE: 9999/01/01	09 02 1 .92 2,796.00 22.00 6	1,512
6001935 001246980 100-99-01-00000 310 0 PF JUA J9740 AA EST DATE: 2015/09/01 EXP DATE: 9999/01/01	09 02 1 .92 2,796.00 22.00 6	1,512
6001936 001246990 100-99-01-00000 310 0 PF JUA J9740 AA EST DATE: 2015/09/01 EXP DATE: 9999/01/01	09 02 1 .92 2,796.00 22.00 6	1,512
6001937 001247000 100-99-01-00000 310 0 PF JUA J9740 AA	09 02 1 .92 2,796.00 22.00 6	1,512

08/13/14 REPORT NO.	: PPDPLWSBUD			DEPT	. oi	F ADMIN	. SVCS.	PPDB PIC	S SYSTEM				PAGE
REPORT: DETAIL LIST: AGENCY: 19800 JUDIC		XREF AGENC	ľ								PICS SYSTEM:	2015-17 BUDGET PREPARA	PROD
SUMMARY XREF: 100-0	0-00 310 Trial	Courts											
POSITION		F POS			S	POS		BUDGET		CF	OF	FF	LF
NUMBER AUTH NO	ORG STRUC		CLASS COMP				FTE	RATE	MOS	SAL	SAL	SAL	SAL
6001938 001247010 3 EST DATE: 2015/09			JUA J9740 AA	09	02	1	.92	2,796.00	22.00	61,512			
6001939 001247020 : EST DATE: 2015/09			JUA J9740 AA	09	02	1	. 92	2,796.00	22.00	61,512			
6001940 001247030 EST DATE: 2015/09			JUA J9740 AA	09	02	1	.92	2,796.00	22.00	61,512			
6001941 001247040 EST DATE: 2015/09			JUA J9740 AA	09	02	1	. 92	2,796.00	22.00	61,512			
		310				20	18.40		440.00	1,230,240			

08/13/14 REPORT NO.: PPDPLWSBUD	DEPT	r. o	F ADMIN.	SVCS.	PPDB PICS	SYSTEM					PAGE
REPORT: DETAIL LISTING BY SUMMARY KREF AGENCY AGENCY: 19800 JUDICIAL DEPARTMENT SUMMARY KREF: 100-00-00 312 Trial Courts								PICS SYSTEM:	2015-17 BUDGET I	PREPARATION	PROD
SUPPORT AREF: 100-00-00 312 111el COMILE		S									
POSITION F POS NUMBER AUTH NO ORG STRUC PKG Y TYP CLASS COMP			CNT	FTE	BUDGET	MOS	GF SAL	OF SAL	FF SAL	LF	
6001844 001242550 100-99-01-00000 312 0 LF JUA J9744 AA EST DATE: 2015/07/01 EXP DATE: 2017/06/30	17	07	1	1.00	5,271.00	24.00		126,504			
6001845 001242560 100-99-01-00000 312 0 LF JUA J9745 AA EST DATE: 2015/07/01 EXP DATE: 2017/06/30	19	05	1	1.00	5,271.00	24.00		126,504			
6001846 001242570 100-99-01-00000 312 0 LF JUA J9745 AA EST DATE: 2015/07/01 EXP DATE: 2017/06/30	19	05	1	1.00	5,271.00	24.00		126,504			
6001847 001242580 100-99-01-00000 312 0 LF JUA J9745 AA EST DATE: 2015/07/01 EXP DATE: 2017/06/30	19	05	1	1.00	5,271.00	24.00		126,504			
6001848 001242590 100-99-01-00000 312 0 LF JUA J9745 AA EST DATE: 2015/07/01 EXP DATE: 2017/06/30	19	05	1	1.00	5,271.00	24.00		126,504			
6001849 001242600 100-99-01-00000 312 0 LF JUA J9745 AA EST DATE: 2015/07/01 EXP DATE: 2017/06/30	19	05	1	1.00	5,271.00	24.00		126,504			
6001850 001242610 100-99-01-00000 312 0 LF JUA J9745 AA EST DATE: 2015/07/01 EXP DATE: 2017/06/30	19	05	1	1.00	5,271.00	24.00		126,504			
6001851 001242620 100-99-01-00000 312 0 LF JUA J9745 AA EST DATE: 2015/07/01 EXP DATE: 2017/06/30	19	05	1	1.00	5,271.00	24.00		126,504			
6001852 001242630 100-99-01-00000 312 0 LF JUA J9745 AA EST DATE: 2015/07/01 EXP DATE: 2017/06/30	19	05	1	1.00	5,271.00	24.00		126,504			
6001853 001242640 100-99-01-00000 312 0 LF JUA J9745 AA EST DATE: 2015/07/01 EXP DATE: 2017/06/30	19	05	1	1.00	5,271.00	24.00		126,504			
6001854 001242650 100-99-01-00000 312 0 LF JUA J9744 AA EST DATE: 2015/07/01 EXP DATE: 2017/06/30	17	05	1	1.00	4,781.00	24.00		114,744			
6001855 001242660 100-99-01-00000 312 0 LF JUA J9744 AA EST DATE: 2015/07/01 EXP DATE: 2017/06/30	17	05	1	1.00	4,781.00	24.00		114,744			
6001856 001242670 100-99-01-00000 312 0 LF JUA J9744 AA EST DATE: 2015/07/01 EXP DATE: 2017/06/30	17	05	1	1.00	4,781.00	24.00		114,744			
6001857 001242680 100-99-01-00000 312 0 LF JUA J9744 AA EST DATE: 2015/07/01 EXP DATE: 2017/06/30	17	05	1	1.00	4,781.00	24.00		114,744			
312			14	14.00		336.00		1,724,016			

0.012.014.020000000000000000000000000000	DRIVE O				a avamu				
08/13/14 REPORT NO.: PPDPLWSBUD REPORT: DETAIL LISTING BY SUMMARY KREF AGENCY AGENCY: 19800 JUDICIAL DEPARTMENT	DEPT. O	F ADMIN	. svcs.	PPDB PIC	S SYSTEM			2015-17 BUDGET PREPARAT	PAGE
SUMMARY XREF: 100-00-00 316 Trial Courts							FICE SISIEM:	BULGET PREPARE	TON
	S								
POSITION F POS NUMBER AUTH NO ORG STRUC PRG Y TYP CLASS COMP	RNG P	CNT	FTE	RATE	MOS	GF SAL	OF SAL	FF SAL	LF SAL
6001904 001246700 100-03-01-00000 316 0 PP JM J9718 AJ EST DATE: 2015/07/01 EXP DATE: 9999/01/01	A 25 02	1	.50	6,105.00	12.00	73,260			
6001905 001246710 100-11-01-00000 316 0 PP JM J9718 AJ EST DATE: 2015/07/01 EXP DATE: 9999/01/01	A 25 02	1	.92	6,105.00	22.00	134,310			
6001906 001246720 100-11-01-00000 316 0 PP JUA J9740 AJ EST DATE: 2015/07/01 EXP DATE: 9999/01/01	09 02	1	.69	2,796.00	16.50	46,134			
6001907 001246730 100-14-01-00000 316 0 PP JM J9718 AJ EST DATE: 2015/07/01 EXP DATE: 9999/01/01	A 25 02	1	.60	6,105.00	14.40	87,912			
6001908 001246740 100-23-01-00000 316 0 PP JM J9718 AJ EST DATE: 2015/07/01 EXP DATE: 9999/01/01	A 25 02	1	.92	6,105.00	22.00	134,310			
6001909 001246750 100-23-01-00000 316 0 PP JUA J9700 AJ EST DATE: 2015/07/01 EXP DATE: 9999/01/01	10 02	1	.92	2,938.00	22.00	64,636			
316		6	4.55		108.90	540,562			
		73	64.16		1537.73	4,357,442	1,724,016		

08/13/14 REPORT NO.: PPDPLWSBUD	DRPT	r 01	P ADMIN	sves	PPDB PICS	S SVSTRM					PAGE
REPORT: DETAIL LISTING BY SUMMARY KREF AGENCY AGENCY: 19800 JUDICIAL DEPARTMENT								PICS SYSTEM:	2015-17 BUDGET		PROD
SUMMARY XREF: 102-00-00 307 Administration and C											
POSITION F POS		S	POS		BUDGET		GF	OF	PF	LF	
NUMBER AUTH NO ORG STRUC PKG Y TYP CLASS COMP					RATE	MOS	SAL	SAL	SAL	SA	
6001901 001246670 102-83-02-00000 307 0 PF JM J9645 A EST DATE: 2015/07/01 EXP DATE: 9999/01/01	20	02	1	1.00	4,781.00	24.00	114,744				
6001902 001246680 102-83-02-00000 307 0 PF JM J9645 A EST DATE: 2015/07/01 EXP DATE: 9999/01/01	20	02	1	1.00	4,781.00	24.00	114,744				
6001903 001246690 102-83-02-00000 307 0 PF JUA J9674 A EST DATE: 2015/07/01 EXP DATE: 9999/01/01	. 09	02	1	1.00	2,796.00	24.00	67,104				
307			3	3.00		72.00	296,592				

08/13/14 REPORT NO.: PPDPLWSBUD	DEPT. OF ADMI	IN. SVCS PPDB PICS SYSTEM		PAGE
REPORT: DETAIL LISTING BY SUMMARY KREF AGENCY AGENCY: 19800 JUDICIAL DEPARTMENT			PICS SYSTEM:	2015-17 PROD BUDGET PREPARATION
SUMMARY XREF: 102-00-00 311 Administration and C				
	s			
POSITION F POS NUMBER AUTH NO ORG STRUC PKG Y TYP CLASS COMP	T POS RNG P CNT	BUDGET FTE RATE MOS	GF OF SAL SAL	FF LF SAL SAL
6001882 001246440 102-82-01-00000 311 0 PF JM J9663 AA EST DATE: 2015/07/01 EXP DATE: 9999/01/01	13 02 1	1.00 3,402.00 24.00	81,648	
6001883 001246450 102-82-01-00000 311 0 PF JM J9663 AA EST DATE: 2015/07/01 EXP DATE: 9999/01/01	13 02 1	1.00 3,402.00 24.00	81,648	
6001884 001246460 102-82-01-00000 311 0 PF JM J9663 AA EST DATE: 2015/07/01 EXP DATE: 9999/01/01	13 04 1	1.00 3,751.00 24.00	90,024	
6001885 001246470 102-82-01-00000 311 0 PP JM J9663 AA EST DATE: 2015/07/01 EXP DATE: 9999/01/01	13 09 1	.92 4,781.00 22.00	105,182	
6001886 001246480 102-82-01-00000 311 0 PP JM J9663 AA EST DATE: 2015/07/01 EXP DATE: 9999/01/01	13 09 1	.92 4,781.00 22.00	105,182	
6001887 001246490 102-84-01-00000 311 0 PF JM J9566 AA EST DATE: 2015/07/01 EXP DATE: 9999/01/01	24 02 1	1.00 5,813.00 24.00	139,512	
6001888 001246500 102-84-01-00000 311 0 PF JM J9564 AA EST DATE: 2015/07/01 EXP DATE: 9999/01/01	18 02 1	1.00 4,337.00 24.00	104,088	
6001889 001246650 102-90-01-00000 311 0 PP JM J9643 AA EST DATE: 2015/07/01 EXP DATE: 9999/01/01	13 02 1	.75 3,402.00 18.00	61,236	
6001890 001246560 102-90-01-00000 311 0 PP JM J9719 AA EST DATE: 2015/07/01 EXP DATE: 9999/01/01	26 02 1	.75 6,407.00 18.00	115,326	
6001891 001246570 102-90-01-00000 311 0 PP JM J9719 AA EST DATE: 2015/07/01 EXP DATE: 9999/01/01	26 02 1	.75 6,407.00 18.00	115,326	
6001892 001246580 102-90-01-00000 311 0 PP JM J9573 AA EST DATE: 2015/07/01 EXP DATE: 9999/01/01	26 02 1	.75 6,407.00 18.00	115,326	
6001893 001246590 102-90-01-00000 311 0 PP JM J9645 AA EST DATE: 2015/07/01 EXP DATE: 9999/01/01	20 02 1	.75 4,781.00 18.00	86,058	
6001894 001246600 102-90-01-00000 311 0 PP JM J9645 AA EST DATE: 2015/07/01 EXP DATE: 9999/01/01	20 02 1	.75 4,781.00 18.00	86,058	
6001895 001246610 102-90-01-00000 311 0 PP JM J9645 AA EST DATE: 2015/07/01 EXP DATE: 9999/01/01	20 02 1	.75 4,781.00 18.00	86,058	
6001896 001246620 102-90-01-00000 311 0 PP JM J9645 AA EST DATE: 2015/07/01 EXP DATE: 9999/01/01	20 02 1	.75 4,781.00 18.00	86,058	
6001897 001246630 102-90-01-00000 311 0 PP JM J9645 AA EST DATE: 2015/07/01 EXP DATE: 9999/01/01	20 02 1	.75 4,781.00 18.00	86,058	

08/13/14 REPORT NO.: PPDPLWSBUD			DEPT	. OF	ADMIN	. svcs.	PPDB PIC	S SYSTEM				PAGE
REPORT: DETAIL LISTING BY SUMMARY KRE AGENCY: 19800 JUDICIAL DEPARTMENT SUMMARY KREF: 102-00-00 311 Administr											2015-17 BUDGET PREPARATI	PROD
SUPPLIES 102-00-00 311 AURINISCI	racion and c			s								
POSITION NUMBER AUTH NO ORG STRUC PK	F POS KG Y TYP CL	ASS COMP	RNG	T D		FTE	BUDGET	MOS	GF SAL	OF SAL	FF SAL	LF SAL
6001898 001246640 102-90-01-00000 31 EST DATE: 2015/07/01 EXP DATE: 999		J9645 AA	20	02	1	.75	4,781.00	18.00	86,058			
6001899 001246510 102-84-01-00000 31 EST DATE: 2015/07/01 EXP DATE: 999		J9565 AA	21	06	1	1.00	6,105.00	24.00		146,520		
6001900 001246660 102-83-02-00000 31 EST DATE: 2015/07/01 EXP DATE: 999		J9645 AA	20	02	1	. 92	4,781.00	22.00	105,182			
8990166 001246520 102-84-01-00000 31 EST DATE: 2015/07/01 EXP DATE: 201		J9565 AA	21	02	1	1.00	5,020.00	24.00		120,480		
8990167 001246530 102-84-01-00000 31 EST DATE: 2015/07/01 EXP DATE: 201		J9565 AA	21	02	1	1.00	5,020.00	24.00		120,480		
8990168 001246540 102-84-01-00000 31 EST DATE: 2015/07/01 EXP DATE: 201		J9565 AA	21	02	1	1.00	5,020.00	24.00		120,480		
8990169 001246550 102-84-01-00000 31 EST DATE: 2015/07/01 EXP DATE: 201		J9565 AA	21	02	1	1.00	5,020.00	24.00		120,480		
31	11				23	20.26		486.00	1,492,428	872,040		
					26	23.26		558.00	1,789,020	872,040		

08/13/14 REPORT NO.: PPDPLWSBUD	DEPT. OF ADS	MIN. SVCS PPDB PICS	SYSTEM			PAGE
REPORT: DETAIL LISTING BY SUMMARY KREF AGENCY AGENCY: 19800 JUDICIAL DEPARTMENT					015-17 BUDGET PREPARATION	PROD
SUMMARY XREF: 500-00-00 302 eCourt Program				7100 010101		
	s					
POSITION F POS	T POS		GF	OF	FF L	-
NUMBER AUTH NO ORG STRUC PRG Y TYP CLASS CO	MP RNG P CNT	FTE RATE	MOS SAL	SAL	SAL S	AL
8990128 001242960 500-05-00-00000 302 0 LP JM J9560 EST DATE: 2015/07/01 EXP DATE: 2017/06/30	AA 24 02 1	.63 5,813.00	15.00	87,195		
8990129 001242970 500-05-00-00000 302 0 LP JM J9569	AA 21 02 1	.58 5,020.00	14.00	70,280		
EST DATE: 2015/07/01 EXP DATE: 2017/06/30						
8990130 001242980 500-11-00-00000 302 0 LP JM J9640	AA 23 02 1	.54 5,534.00	13.00	71,942		
EST DATE: 2015/07/01 EXP DATE: 2017/06/30						
8990131 001242990 500-11-00-00000 302 0 LP JM J9649	AA 20 02 1	.54 4,781.00	13.00	62,153		
EST DATE: 2015/07/01 EXP DATE: 2017/06/30						
8990132 001243000 500-11-00-00000 302 0 LP JM J9640	AA 23 02 1	.54 5,534.00	13.00	71,942		
EST DATE: 2015/07/01 EXP DATE: 2017/06/30						
8990133 001243010 500-11-00-00000 302 0 LP JM J9644	AA 16 02 1	.54 3,935.00	13.00	51,155		
EST DATE: 2015/07/01 EXP DATE: 2017/06/30						
8990134 001243020 500-11-00-00000 302 0 LP JM J964	AA 20 02 1	.54 4,781.00	13.00	62,153		
EST DATE: 2015/07/01 EXP DATE: 2017/06/30						
8990135 001243030 500-11-00-00000 302 0 LP JM J9649	AA 20 02 1	.54 4,781.00	13.00	62,153		
EST DATE: 2015/07/01 EXP DATE: 2017/06/30						
8990136 001243040 500-11-00-00000 302 0 LP JUA J9643	AA 13 02 1	.54 3,402.00	13.00	44,226		
EST DATE: 2015/07/01 EXP DATE: 2017/06/30						
8990137 001243050 500-11-00-00000 302 0 LP JM J9644 EST DATE: 2015/07/01 EXP DATE: 2017/06/30	AA 16 02 1	.54 3,935.00	13.00	51,155		
EDI DRIE: 2015/07/01 EAP DRIE: 2017/06/30						
8990138 001243060 500-11-00-00000 302 0 LP JM J9649 EST DATE: 2015/07/01 EXP DATE: 2017/06/30	AA 20 02 1	.54 4,781.00	13.00	62,153		
8990139 001243070 500-11-00-00000 302 0 LP JM J9643 EST DATE: 2015/07/01 EXP DATE: 2017/06/30	AA 20 02 1	.54 4,781.00	13.00	62,153		
8990140 001243080 500-11-00-00000 302 0 LP JM J9649 EST DATE: 2015/07/01 EXP DATE: 2017/06/30	AA 20 02 1	.54 4,781.00	13.00	62,153		
8990141 001243090 500-13-00-00000 302 0 LP JM J9690 EST DATE: 2015/07/01 EXP DATE: 2017/06/30	AA 27 02 1	63 6,727.00	15.00	100,905		
8990142 001243110 500-13-00-00000 302 0 LP JM J9569 EST DATE: 2015/07/01 EXP DATE: 2017/06/30	AA 21 02 1	63 5,020.00	15.00	75,300		
0000143 001343130 500 13 00 00000 303 0 75 777 7007	** ** **	63 0 706 00	15.00	47.040		
8990143 001243120 500-13-00-00000 302 0 LP JUA J9674 EST DATE: 2015/07/01 EXP DATE: 2017/06/30	304 09 02 1	63 2,796.00	15.00	41,940		

08/13/14 REPORT NO.: PPDPLWSBUD	DEPT. OF ADMIS	N. SVCS PPDB PICS S	YSTEM	DAGE
REPORT: DETAIL LISTING BY SUMMARY XREF AGENCY AGENCY: 19800 JUDICIAL DEPARTMENT			PICS SYSTEM	2015-17 PROD : BUDGET PREPARATION
SUMMARY KREF: 500-00-00 302 eCourt Program				
POSITION F POS	T POS	BUDGET	GF OF	FF LF
NUMBER AUTH NO ORG STRUC PKG Y TYP CLASS COMP	RNG D CNT	FTE RATE M	OS SAL SAL	EAL EAL
8990144 001243130 500-13-00-00000 302 0 LP JUA J9674 AA EST DATE: 2015/07/01 EXP DATE: 2017/06/30	09 02 1	.50 2,796.00	12.00 33,552	
8990145 001243140 500-13-00-00000 302 0 LP JM J9645 AA EST DATE: 2015/07/01 EXP DATE: 2017/06/30	20 02 1	.63 4,781.00	15.00 71,715	
8990146 001243160 500-13-00-00000 302 0 LP JM J9674 AA EST DATE: 2015/07/01 EXP DATE: 2017/06/30	09 02 1	.63 2,796.00	15.00 41,940	
		53 5 533 60		
8990147 001243170 500-13-00-00000 302 0 LP JM J9566 AA EST DATE: 2015/07/01 EXP DATE: 2017/06/30	24 02 1	.63 5,813.00	15.00 87,195	
8990148 001243180 500-13-00-00000 302 0 LP JM J9556 AA EST DATE: 2015/07/01 EXP DATE: 2017/06/30	28 02 1	.63 7,065.00	15.00 105,975	
8990149 001243190 500-15-00-00000 302 0 LP JM J9646 AA EST DATE: 2015/07/01 EXP DATE: 2017/06/30	23 02 1	.63 5,534.00	15.00 83,010	
8990150 001243200 500-16-00-00000 302 0 LP JM J9566 AA EST DATE: 2015/07/01 EXP DATE: 2017/06/30	24 02 1	.63 5,813.00	15.00 87,195	
8990151 001243210 500-16-00-00000 302 0 LP JM J9566 AA EST DATE: 2015/07/01 EXP DATE: 2017/06/30	24 02 1	.63 5,813.00	15.00 87,195	
8990152 001243230 500-16-00-00000 302 0 LP JM J9565 AA EST DATE: 2015/07/01 EXP DATE: 2017/06/30	21 02 1	.54 5,020.00	13.00 65,260	
8990153 001243240 500-22-00-00000 302 0 LP JM J9565 AA EST DATE: 2015/07/01 EXP DATE: 2017/06/30	21 02 1	.63 5,020.00	15.00 75,300	
8990154 001243250 500-22-00-00000 302 0 LP JM J9565 AA EST DATE: 2015/07/01 EXP DATE: 2017/06/30	21 02 1	.63 5,020.00	15.00 75,300	
8990155 001243260 500-23-00-00000 302 0 LP JM J9566 AA EST DATE: 2015/07/01 EXP DATE: 2017/06/30	24 02 1	.63 5,813.00	15.00 87,195	
8990156 001243280 500-23-00-00000 302 0 LP JM J9565 AA EST DATE: 2015/07/01 EXP DATE: 2017/06/30	21 02 1	.50 5,020.00	12.00 60,240	
8990157 001243290 500-23-00-00000 302 0 LP JM J9565 AA EST DATE: 2015/07/01 EXP DATE: 2017/06/30	21 02 1	.63 5,020.00	15.00 75,300	
8990158 001243300 500-25-00-00000 302 0 LP JM J9565 AA EST DATE: 2015/07/01 EXP DATE: 2017/06/30	21 02 1	.63 5,020.00	15.00 75,300	
B990159 001243310 500-25-00-00000 302 0 LP JM J9565 AA EST DATE: 2015/07/01 EXP DATE: 2017/06/30	21 02 1	.50 5,020.00	12.00 60,240	

08/13/14 REPORT NO.: PPDPLWSBUD	DEPT. OF ADM	MIN. SVCS PPDB PI	CS SYSTEM			PAGE
REPORT: DETAIL LISTING BY SUMMARY XREF AGENCY AGENCY: 19800 JUDICIAL DEPARTMENT SUMMARY XREF: 500-00-00 302 eCourt Program					015-17 BUDGET PREPARATION	PROD
	S					
POSITION F POS NUMBER AUTH NO ORG STRUC PRG Y TYP CLASS COMP	T POS RNG P CNT		MOS SAL	OF SAL	FF LF SAL SA	
8990160 001243320 500-25-00-00000 302 0 LP JM J9645 AA EST DATE: 2015/07/01 EXP DATE: 2017/06/30	20 02 1	.54 4,781.00	13.00	62,153		
8990161 001243330 500-25-00-00000 302 0 LP JM J9565 AA EST DATE: 2015/07/01 EXP DATE: 2017/06/30	21 02 1	.54 5,020.00	13.00	65,260		
8990162 001243340 500-25-00-00000 302 0 LP JM J9566 AA EST DATE: 2015/07/01 EXP DATE: 2017/06/30	24 02 1	.63 5,813.00	15.00	87,195		
8990163 001243350 500-25-00-00000 302 0 LP JM J9565 AA EST DATE: 2015/07/01 EXP DATE: 2017/06/30	21 02 1	.63 5,020.00	15.00	75,300		
8990164 001243360 500-26-00-00000 302 0 LP JM J9566 AA EST DATE: 2015/07/01 EXP DATE: 2017/06/30	24 02 1	.63 5,813.00	15.00	87,195		
8990165 001243370 500-28-00-00000 302 0 LP JM J9645 AA EST DATE: 2015/07/01 EXP DATE: 2017/06/30	20 02 1	.63 4,781.00	15.00	71,715		
302	38	22.24	532.00	2,659,688		
	38	22.24	532.00	2,659,688		
	137	109.66	2627.73 6,146,462	5,255,744		

09/13/14	REPORT NO.:	nnnnt wentm			neper /	OP ADMI	w oure	nnne ni	ICS SYSTEM					PAGE
		NG BY SUMMARY	XREF AGENCY		DEFT.	OF ALLOW	M. SYCS.	2200 21	CO DIDIEN			2015-17		PROD :
		AL DEPARTMENT	_								PICS SYSTEM:	BUDGET	PREPARATION	
SUMMARY X	CREF: 500-00	-00 302 eCourt	Program											
					S									
POSITION		ORG STRUC	F POS				CRITICA	BUDGET	MOS	GF SAL	OF SAL	FF	LF	
NOMBAR	AUIN NO	ORG BIRDS	PD//2 1 11P	CLINES COMP	DOMES IN	CHI	PIL	DALL	MUD			SALI	an.	_
						140	110.41		2645.73	6,333,164	5,255,744			

