Bias Crimes in Oregon State HB 3480

Tuesday April 16th, 2013

Hearing Room 343 Judiciary House Committee Jeff Barker, Chair, Chris Garrett, Vice-Chair, Wayne Krieger, Vice-Chair, Brent Barton, Kevin Cameron, Wally Hicks, Andy Olson, Carolyn Tomei, Jennifer Williamson



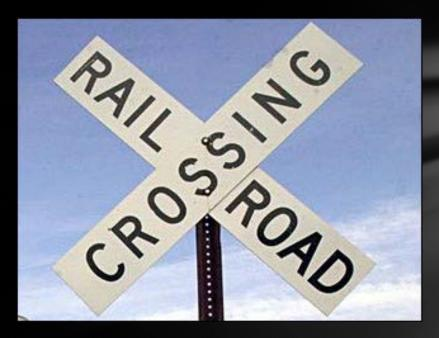
Federal Bureau of Investigation

Hate crimes add an element of bias to traditional crimes—and the mixture is toxic to our communities.

Crimes of hatred and prejudice—from lynchings to cross burnings to vandalism of synagogues—are a sad fact of American history, but the term "hate crime" did not enter the nation's vocabulary until the 1980s, when emerging hate groups like the Skinheads launched a wave of bias-related crime. The FBI began investigating what we now call hate crimes as far back as World War I, when the Ku Klux Klan first attracted our attention. Today, we remain dedicated to working with state and local partners to prevent these crimes and to bring to justice those who commit them.

July 11, 2007 Redmond Oregon

Lamarkus Petite



who was black, died July 11 on tracks that run through Redmond.

September 2011 Creswell Oregon

The assailant admitted he called X a "nigger". He said that he did it to anger X so he would fight. He said that he know that it makes "them" angry and said it for that reason



November 2012 Springfield Oregon

January, 2013 Salem, Oregon

Salem Hospital – Salem Oregon

A bullet placed on her desk and a crudely scrawled death threat, using the N-word, on her wall.

"Leave Nigger or die."



Dau Tucker, Human Resource Manger Wife Mother

4 face hate crime charges A Eugene man and three teens are accused of threatening and chasing a biracial teen in Springfield

Booster, 22, was driving a pickup that flew a Confederate flag as its occupants yelled racial slurs and threatened violence upon the **15-year-old**

boy.

The teen told investigators that the pickup's driver tried to run him over in a parking lot before the occupants — identified by police as Booster and three local teenagers — exited the vehicle and chased after him on foot.

The victim hid in a bush until his mother arrived and took him directly to the Springfield Police Department.

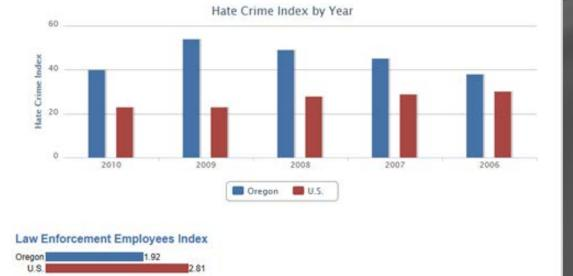
Hate Crime Index



The hate crime index value is calculated based on the data using USA.com algorithms. It is an indicator of the hate crime level in a region. Higher hate crime index value means more hate crime.

Oregon Hate Crime by Year

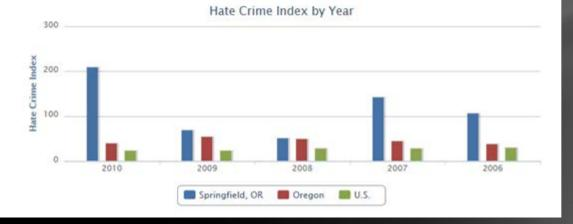
Year	Location	Description	Total	Race	Religion	Sexual Orientation	Ethnicity	Disability	Hate Crime Index
2010	Oregon	Count	134	57	18	33	25	1	
	Oregon	Per 100,000	4.1	1.7	0.5	1.0	0.8	0.0	40
	U.S.	Per 100,000	2.3	1.1	0.5	0.4	0.3	0.0	2
2009	Oregon	Count	130	64	18	24	22	2	
	Oregon	Per 100,000	5.5	2.7	0.8	1.0	0.9	0.1	5
	U.S.	Per 100,000	2.4	1.1	0.5	0.4	0.3	0.0	2
2008	Oregon	Count	187	89	40	35	22	1	
	Oregon	Per 100,000	5.0	2.4	1.1	0.9	0.6	0.0	4
	U.S.	Per 100,000	2.9	1.5	0.6	0.5	0.3	0.0	2
2007	Oregon	Count	170	77	28	37	27	1	
	Oregon	Per 100,000	4.5	2.1	0.7	1.0	0.7	0.0	4
	U.S.	Per 100,000	2.9	1.5	0.5	0.5	0.4	0.0	2
2006	Oregon	Count	141	66	27	25	23	0	
	Oregon	Per 100,000	3.8	1.8	0.7	0.7	0.6	0.0	3
	U.S.	Per 100.000	3.0	1.6	0.6	0.5	0.4	0.0	3



The <u>USA.com</u> website and domain are privately owned and are not operated by or affiliated with any government or municipal authority. © 2013 World Media Group, LLC.

Springfield, OR Hate Crime by Year

Year	Location	Description	Total	Race	Religion	Sexual Orientation	Ethnicity	Disability	Hate Crime Index
2010	Springfield, OR	Count	12	6	2	0	4	0	
	Springfield, OR	Per 100,000	21.0	10.5	3.5	0.0	7.0	0.0	210
	Oregon	Per 100,000	4.1	1.7	0.5	1.0	0.8	0.0	40
	U.S.	Per 100,000	2.3	1.1	0.5	0.4	0.3	0.0	23
2009	Springfield, OR	Count	4	4	0	0	0	0	
	Springfield, OR	Per 100,000	6.9	6.9	0.0	0.0	0.0	0.0	69
	Oregon	Per 100,000	5.5	2.7	0.8	1.0	0.9	0.1	54
	U.S.	Per 100,000	2.4	1.1	0.5	0.4	0.3	0.0	23
2008	Springfield, OR	Count	3	1	0	1	1	0	
	Springfield, OR	Per 100,000	5.3	1.8	0.0	1.8	1.8	0.0	52
	Oregon	Per 100,000	5.0	2.4	1.1	0.9	0.6	0.0	49
	U.S.	Per 100,000	2.9	1.5	0.6	0.5	0.3	0.0	28
2007	Springfield, OR	Count	8	4	0	2	2	0	
	Springfield, OR	Per 100,000	14.2	7.1	0.0	3.6	3.6	0.0	142
	Oregon	Per 100,000	4.5	2.1	0.7	1.0	0.7	0.0	45
	U.S.	Per 100,000	2.9	1.5	0.5	0.5	0.4	0.0	29
2006	Springfield, OR	Count	6	5	0	1	0	0	
	Springfield, OR	Per 100,000	10.6	8.8	0.0	1.8	0.0	0.0	106
	Oregon	Per 100,000	3.8	1.8	0.7	0.7	0.6	0.0	38
	U.S.	Per 100,000	3.0	1.6	0.6	0.5	0.4	0.0	30



The <u>USA.com</u> website and domain are privately owned and are not operated by or affiliated with any government or municipal authority. © 2013 World Media Group, LLC.

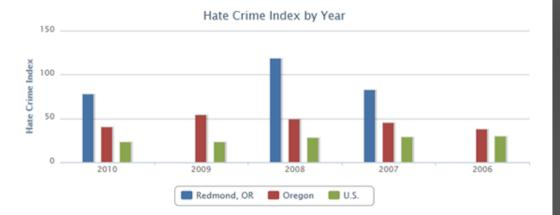
Hate Crime Index



The hate crime index value is calculated based on the data using USA.com algorithms. It is an indicator of the hate crime level in a region. Higher hate crime index value means more hate crime.

Redmond, OR Hate Crime by Year

Year	Location	Description	Total	Race	Religion	Sexual Orientation	Ethnicity	Disability	Hate Crime Inde:
2010	Redmond, OR	Count	2	0	0	1	1	0	
	Redmond, OR	Per 100,000	7.8	0.0	0.0	3.9	3.9	0.0	7
	Oregon	Per 100,000	4.1	1.7	0.5	1.0	0.8	0.0	4
	U.S.	Per 100,000	2.3	1.1	0.5	0.4	0.3	0.0	2
2009	Redmond, OR	Count	0	0	0	0	0	0	
	Redmond, OR	Per 100,000	0.0	0.0	0.0	0.0	0.0	0.0	
	Oregon	Per 100,000	5.5	2.7	0.8	1.0	0.9	0.1	5
	U.S.	Per 100,000	2.4	1.1	0.5	0.4	0.3	0.0	2
2008	Redmond, OR	Count	3	3	0	0	0	0	
	Redmond, OR	Per 100,000	12.0	12.0	0.0	0.0	0.0	0.0	11
	Oregon	Per 100,000	5.0	2.4	1.1	0.9	0.6	0.0	4
	U.S.	Per 100,000	2.9	1.5	0.6	0.5	0.3	0.0	:
2007	Redmond, OR	Count	2	2	0	0	0	0	
	Redmond, OR	Per 100,000	8.3	8.3	0.0	0.0	0.0	0.0	:
	Oregon	Per 100,000	4.5	2.1	0.7	1.0	0.7	0.0	
	U.S.	Per 100,000	2.9	1.5	0.5	0.5	0.4	0.0	1
2006	Redmond, OR	Count	0	0	0	0	0	0	
	Redmond, OR	Per 100,000	0.0	0.0	0.0	0.0	0.0	0.0	
	Oregon	Per 100,000	3.8	1.8	0.7	0.7	0.6	0.0	;
	U.S.	Per 100,000	3.0	1.6	0.6	0.5	0.4	0.0	:



Federal Bureau of Investigation Agency Hate Crime Reporting by State, 2010



Retrieved from the Federal Bureau of Investigation website: http://www.fbi.gov/about-us/cjis/ucr/hate-crime/2006

Thank You For you support of HB 3480